Highlights Massachusetts Births 2007

Massachusetts Department of Public Health Malena Hood, MPH

Bureau of Health Information, Statistics, Research, and Evaluation

Division of Research and Epidemiology Registry of Vital Records & Statistics MassCHIP

Bureau of Family Health and Nutrition

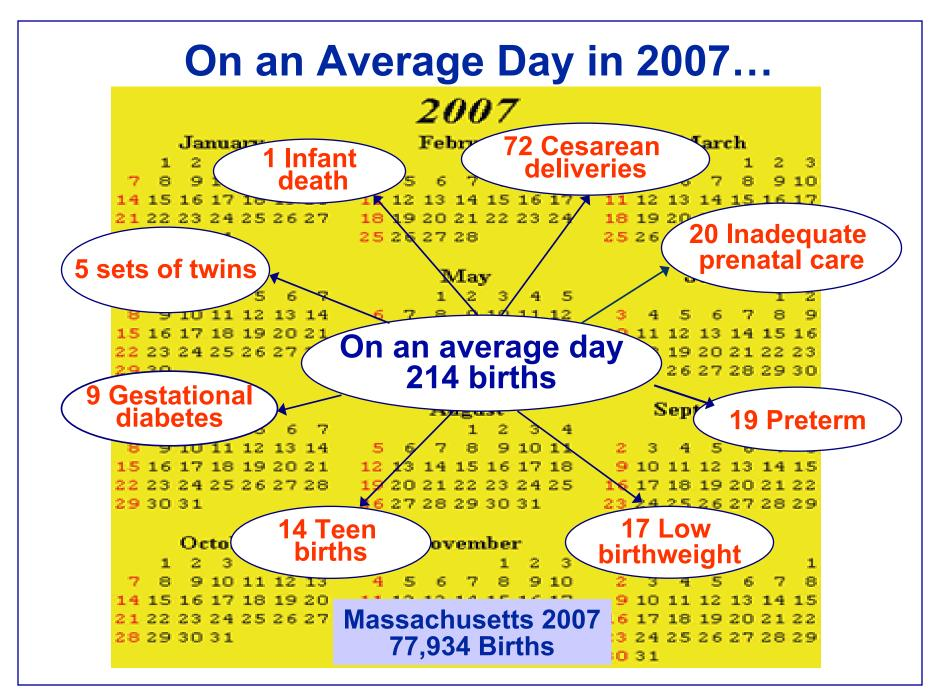


February 11, 2009

Outline

- Overview and Trends
- II. Changing Demographics
- III. Diversity and Disparities
- IV. Selected Topics:
 - A. Preterm infants
 - B. Smoking during pregnancy
 - C. Gestational Diabetes
 - D. Cesarean Deliveries
- V. Summary

Overview and Trends



Massachusetts Birth Indicators 2000 and 2007

Indicator	2000	2007	% Change
Number of Births	81,582	77,934	-5%*
% Foreign Born Mothers	20.8	27.2	+31%*
% Multiple Births	4.3	4.4	+2%
Teen Birth Rate (births/1000 women ages 15-19 years)	25.9	22.0	-15%*
Infant Mortality Rate (IMR) (deaths per 1,000 live births)	4.6	4.9	+6%
% Preterm (<37 weeks)	8.3	9.0	+8%*
% Low Birthweight (<2,500 g, 5.5 lbs)	7.1	7.9	+11%*
% Smoking During Pregnancy	9.7	7.5	-23%*
% Gestational Diabetes	2.8	4.2	+50%*
% Cesarean Deliveries	23.4	33.7	+44%*
* Statistically Significant (p≤.05)			•

A Comparison of 2007 Massachusetts Birth Indicators with Recent U.S.¹ Data

	MA	<u>US</u>
Fertility Rate (births /1000 females ages 15-44 yrs)	57.0*	68.5
Teen Birth Rate (births/1000 females ages 15-19 yrs)	22.0*	41.9
% Low Birthweight (< 2,500 g, 5.5 lbs)	7.9*	8.3
% Smoking during pregnancy	7.5*	13.2 ²
% Cesarean deliveries	33.7*	31.1
Infant Mortality Rate (IMR)	4.9*	6.6 ³

^{1.} National Vital Statistics Report, Births Final Data for 2006. Released on January 7, 2009. Data for 2007 have not yet been released.

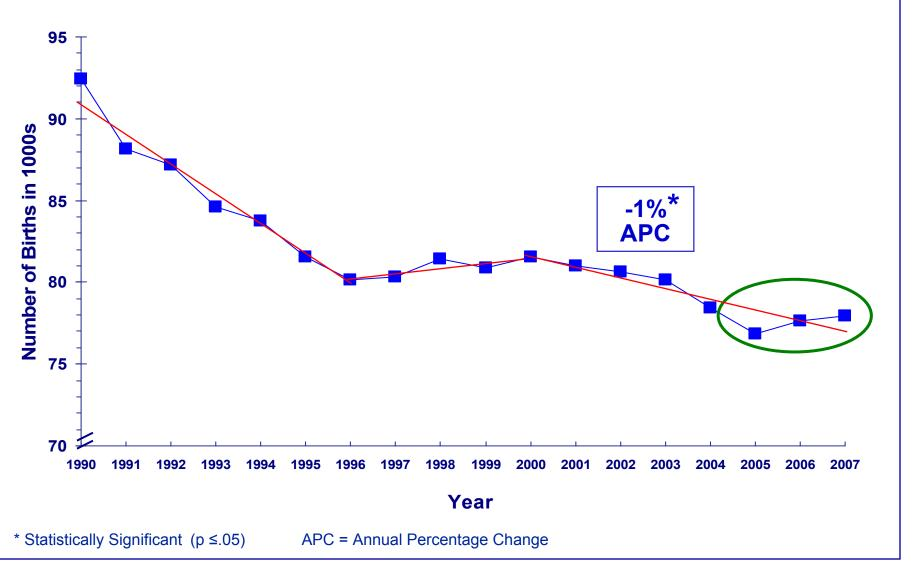
*Statistically Significant (p ≤ .05)

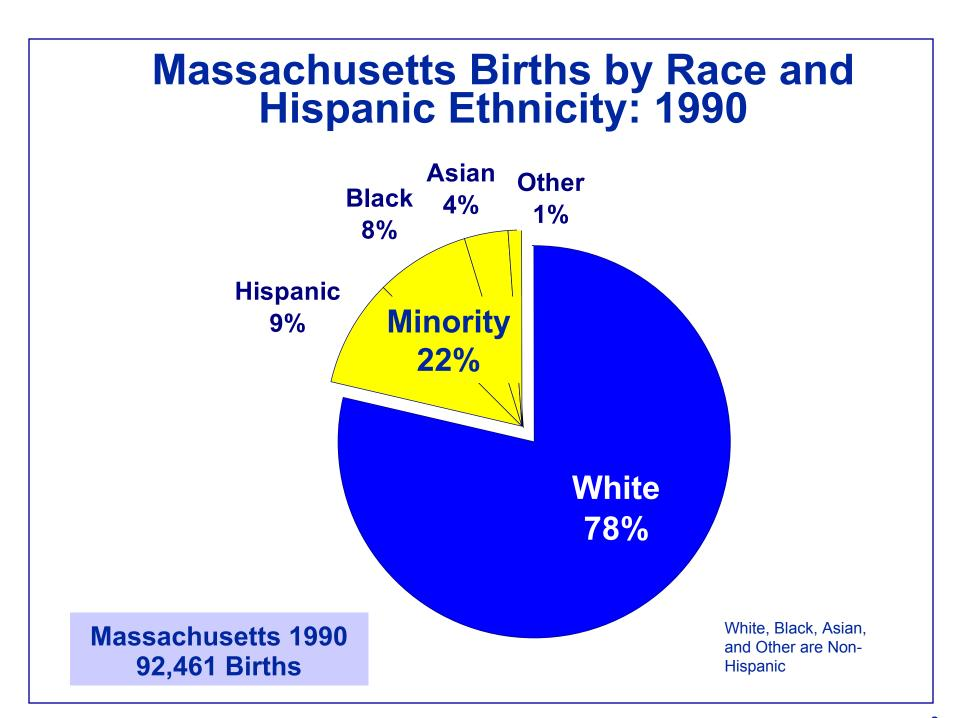
^{2. 2006} data for 17 states for which revised information on tobacco use is available for 2006.

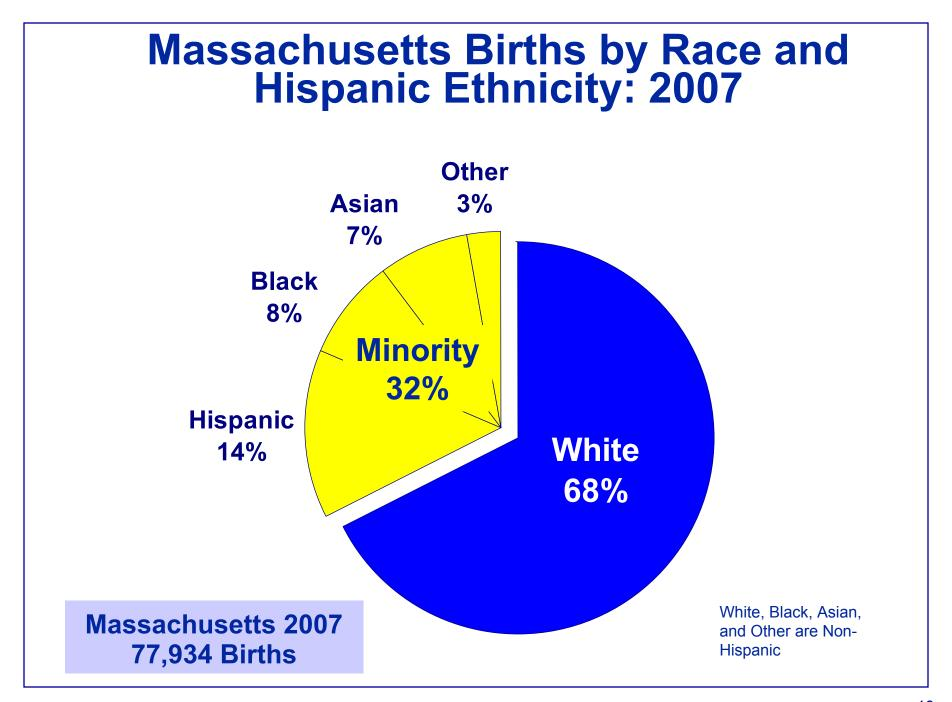
^{3.} Provisional estimates for 2007 US NCHS- NVRS Vol 56 , Number 21, July 14, 2008

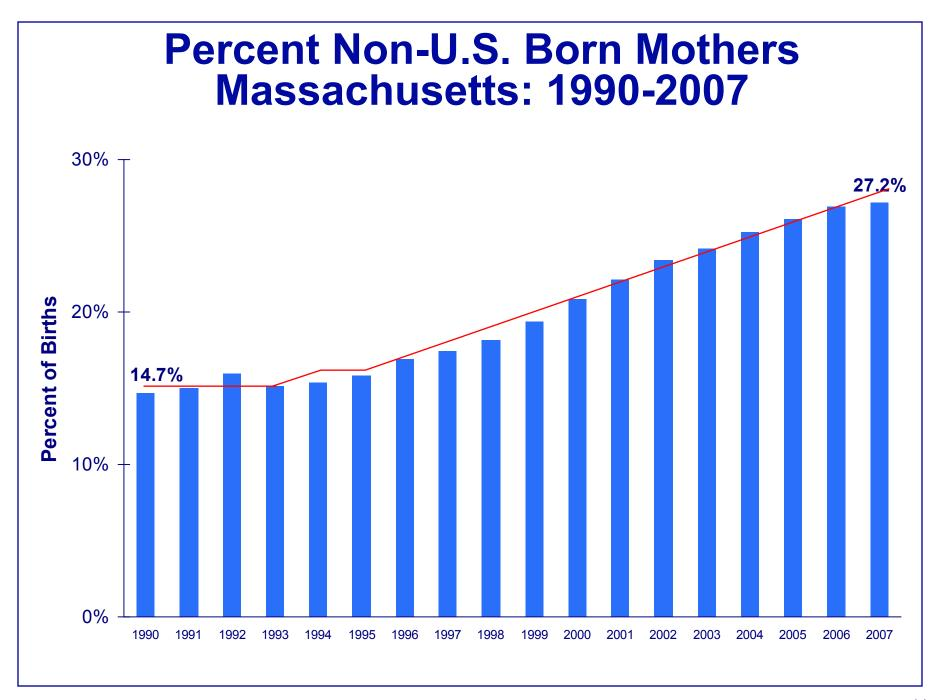
Changing Demographics

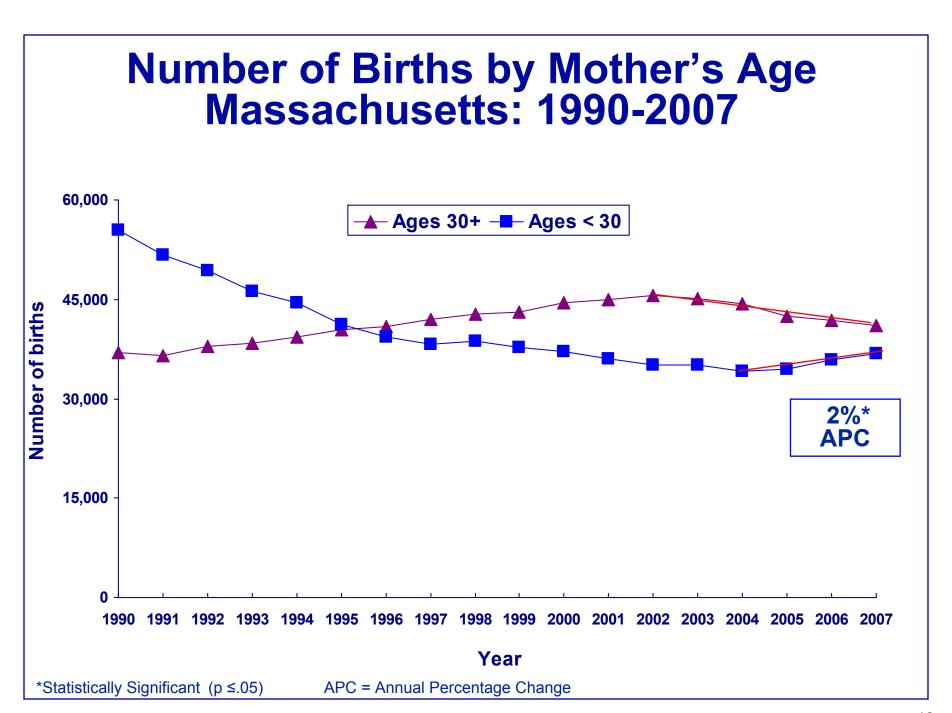


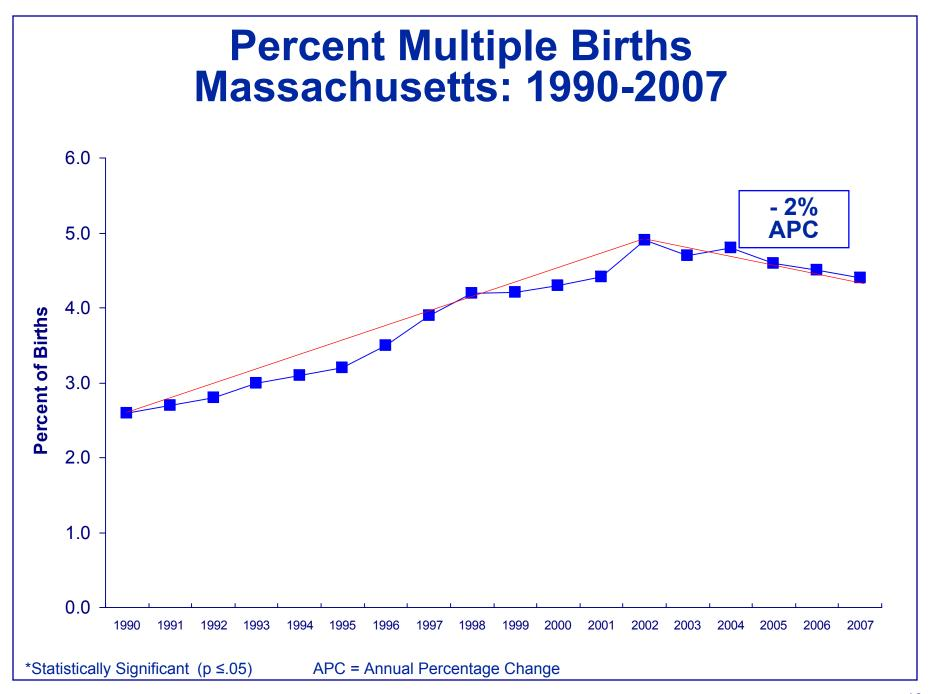






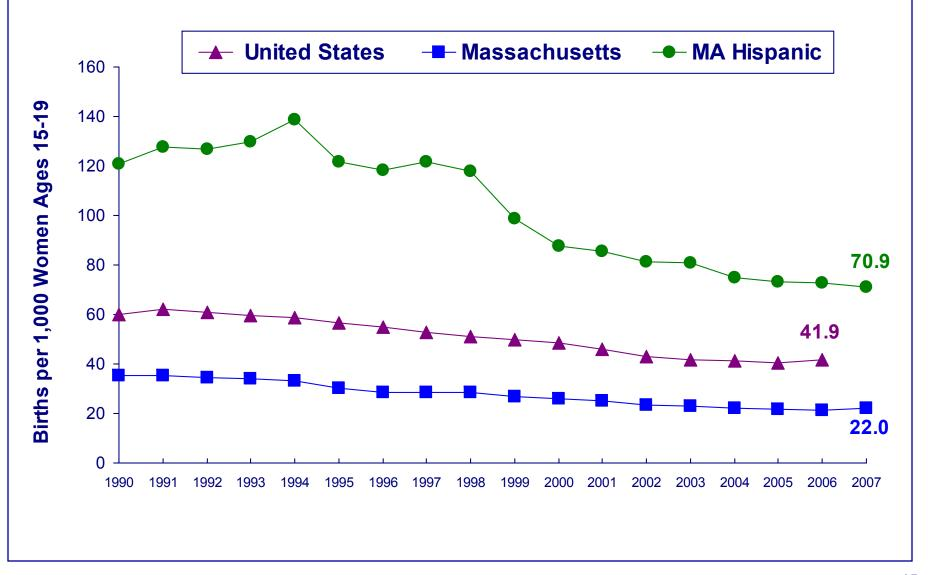


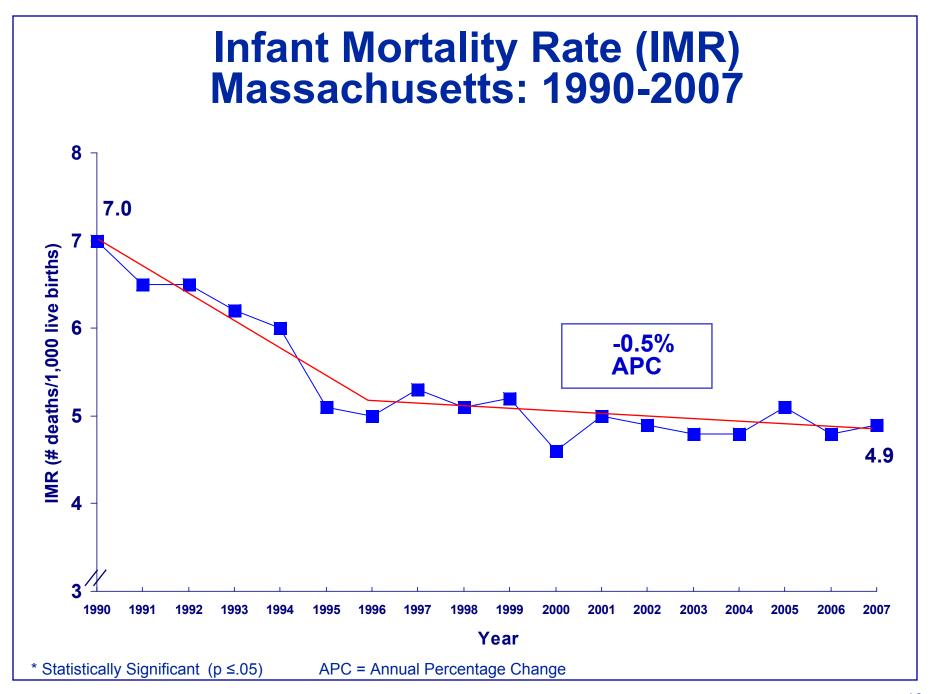




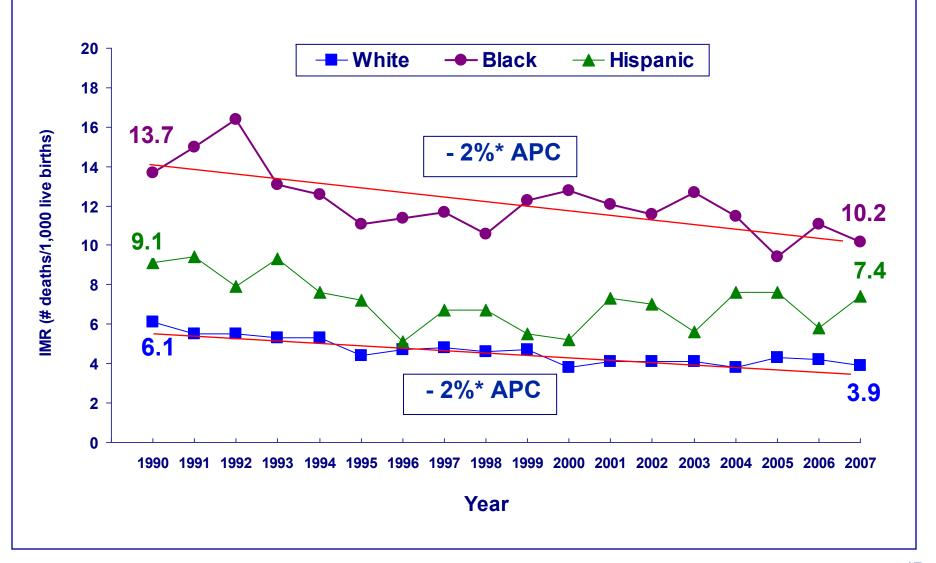
Diversity and Disparities

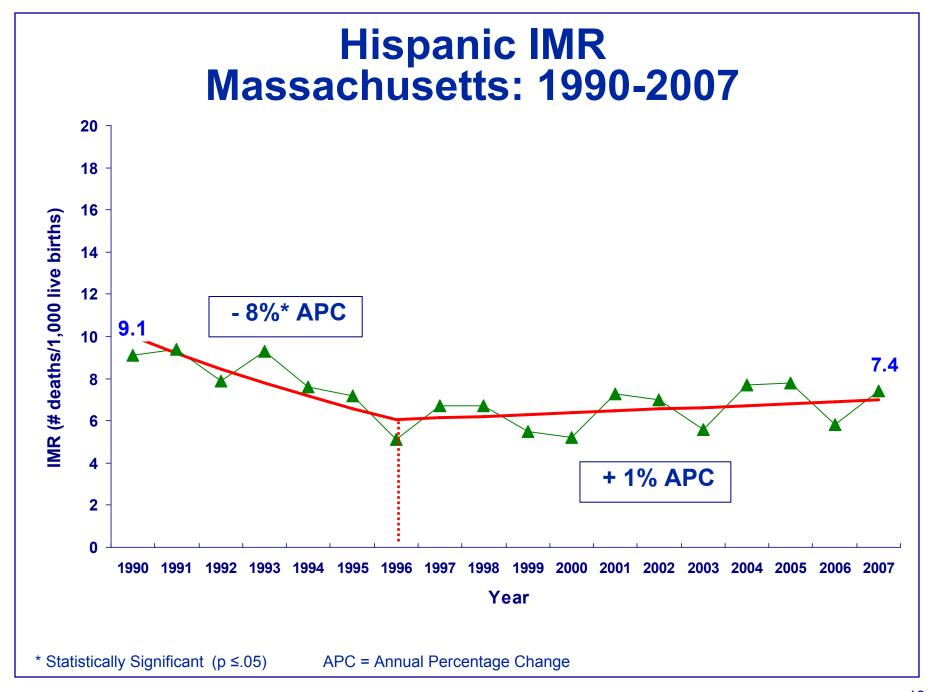












Highest Infant Mortality Rates Among the 30 Largest Communities in Massachusetts: 2007

	2007
Fall River	13.1* (n=16)
Revere	8.9 (n=7)
New Bedford	8.7 (n=12)
Somerville	8.3 (n=8)
Worcester	8.2 (n=21)
Springfield	7.9 (n=20)
MA Overall	4.9 (n=380)

^{*} Statistically Significantly higher from state rate (p ≤.05)

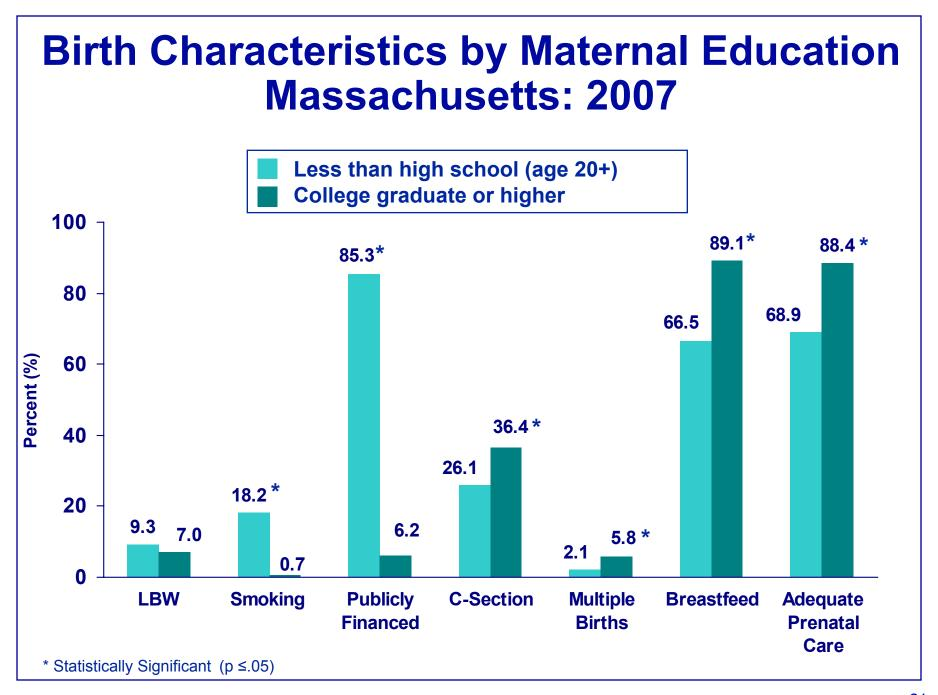
Rate = infant deaths per 1,000 live births

Highest Infant Mortality Rates Among the 30 Largest Communities in Massachusetts: 2005-2007

	2005-2007
Revere	10.4* (n=22)
Springfield	9.2* (n=68)
Worcester	9.0* (n=70)
New Bedford	8.7* (n=37)
Fall River	8.5* (n=31)
MA Overall	4.9 (n=1,152)

Rate = infant deaths per 1,000 live births

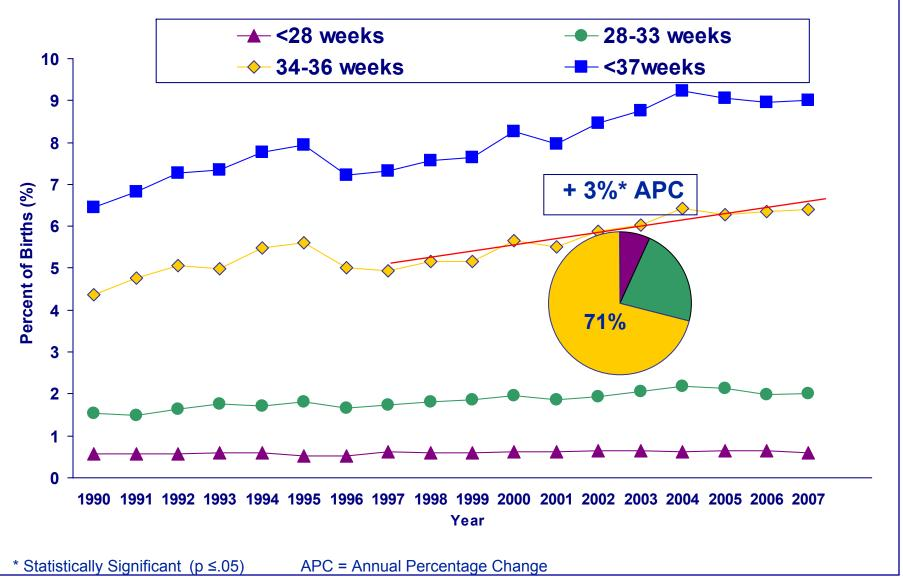
^{*} Statistically Significantly higher from state rate (p ≤.05)



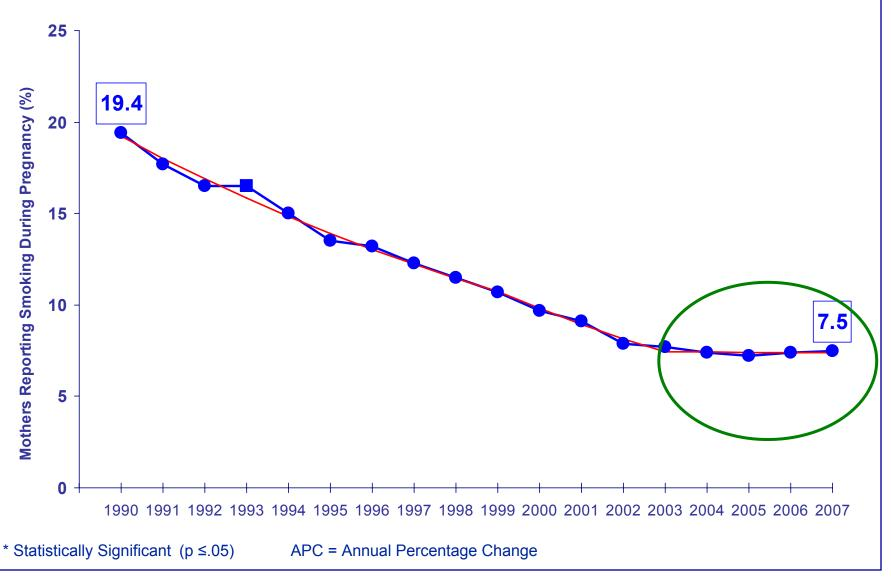
Selected Topics:

- A. Preterm
- B. Smoking during pregnancy
- C. Gestational Diabetes
- D. Cesarean Deliveries



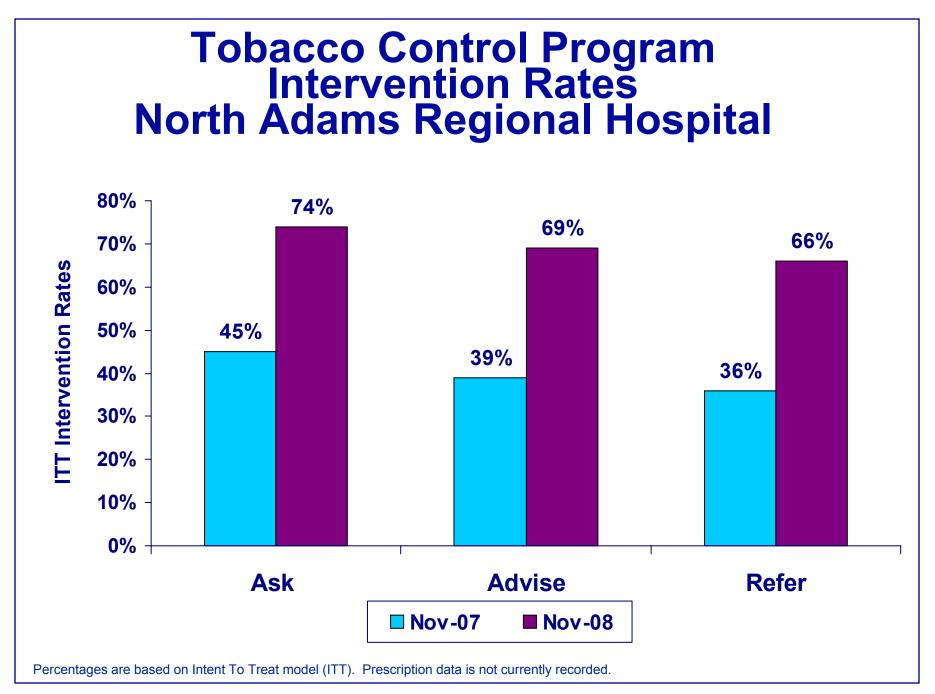


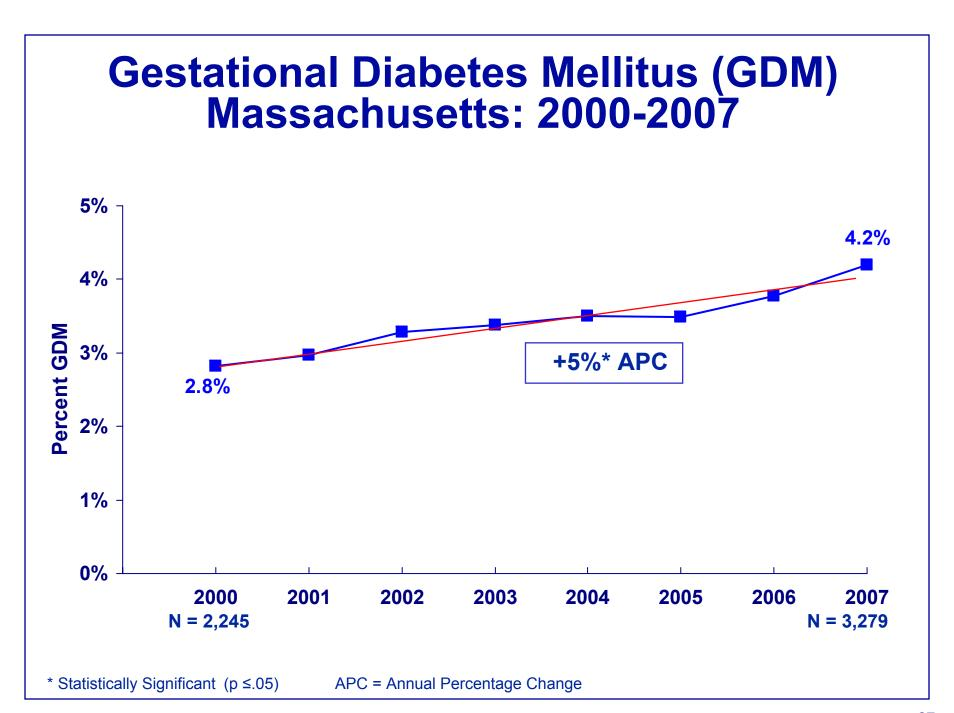


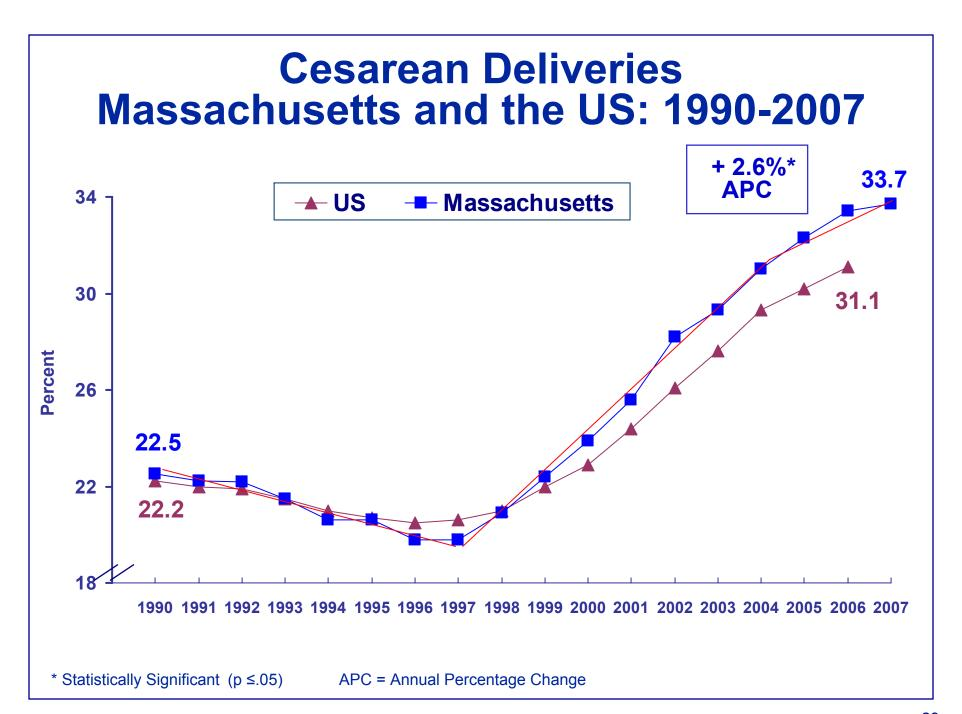


Tobacco Control Program Rural Birth Hospital – Pilot Program

- Areas with above average rates of smoking during pregnancy
- 3 Hospitals selected:
 - Berkshire Medical Center (Pittsfield)
 - North Adams Regional Hospital (North Adams)
 - Heywood Hospital (Gardner)
- Implement program of brief interventions (AARP model: <u>Ask</u>, <u>Advice</u>, <u>Refer</u>, <u>Prescribe</u>)
- Electronic tracking of interventions







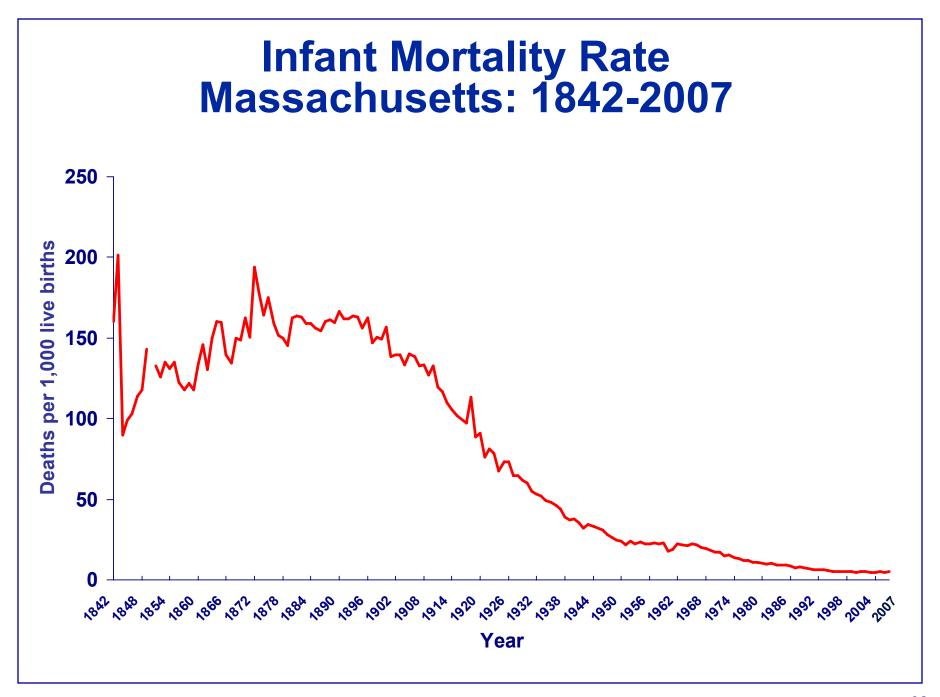
Summary

Summary

- Massachusetts perinatal health indicators are better than those of the U.S.
- One-third of all births are to non-white mothers
- Teen birth rates have continued to decline by about 3% per year since 1990
- Gestational diabetes has increased by 5% per year since 2000
- One-third of all births are delivered by Cesarean
- Continued increase in LBW and late preterm infants
- Smoking during pregnancy had been declining but has leveled off in recent years

Disparities Persist by Race, Ethnicity Geography, and SES

- Black IMR is more than twice as high as the White IMR
- Hispanic teen birth rate is almost 6 times that of Whites
- The percent of mothers who smoked during pregnancy varied by communities: from less than 1% to 28%
- Less educated mothers have poorer birth indicators than more educated mothers



How to Access the Births Report and Data

To access the 2007 Report:

•Hard Copies: (617) 740-2670

•TDD/TTY: (617) 624-6001

•DPH Website:

http:// mass.gov/dph/bhsre/resep/resep.htm#birth

 To access Birth data via MassCHIP (DPH's Internetbased public health information service):

•Website: http://masschip.state.ma.us

Telephone: 1-888-MASCHIP (Mass only)

(617) 624-5629

