

2024 Massachusetts Fire Fact Sheet

Massachusetts Department of Fire Services • Division of Fire Safety • www.mass.gov/dfs

26,638 Fires Overall: Up 3% from 2023

53 Civilian fatalities 0 Fire service fatalities 200 Civilian injuries 335 Fire service injuries \$312.5M in property damage 658 Reported arsons



15,485 Structure Fires: Up 1% from 2023

41 Civilian fatalities 0 Fire service fatalities 166 Civilian injuries 269 Fire service injuries \$277.7M in property damage 137 Reported arsons



2,205 Vehicle Fires: Down 5% from 2023

7 Civilian fatalities 0 Fire service fatalities 13 Civilian injuries 13 Fire service injuries \$30M in property damage 40 Reported arsons

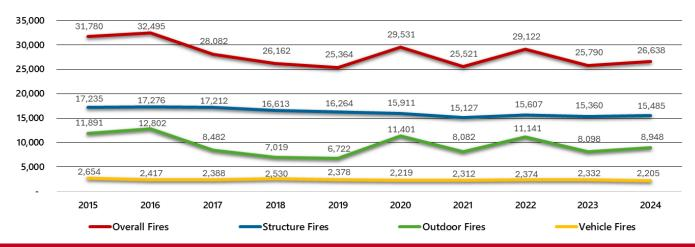


8,948 Outdoor Fires: Up 11% from 2023

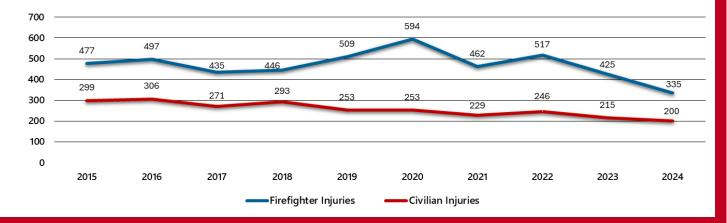
5 Civilian fatalities 0 Fire service fatalities 21 Civilian injuries 53 Fire service injuries \$5M in property damage 481 Reported arsons



Massachusetts Fire Incidents, 2015-2024



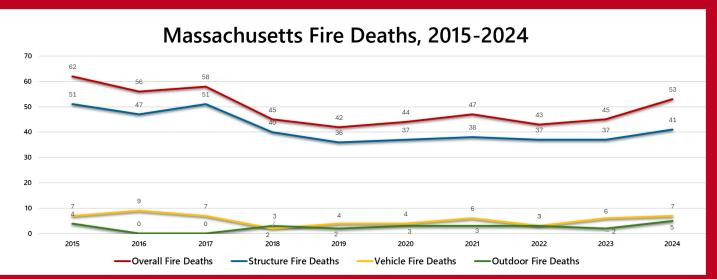
Massachusetts Fire-Related Injuries, 2015-2024



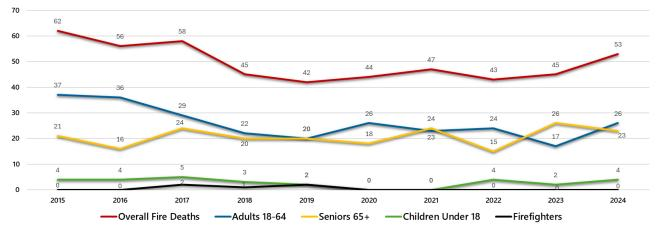


2024 Massachusetts Fire Fact Sheet

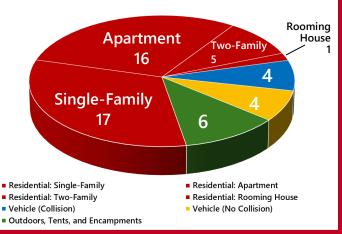
Massachusetts Department of Fire Services • Division of Fire Safety • www.mass.gov/dfs



Massachusetts Fire Deaths by Age Group, 2015-2024







2024 Residential Fire Deaths by Cause

