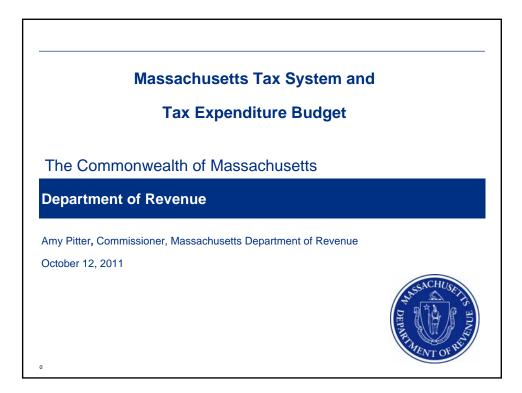
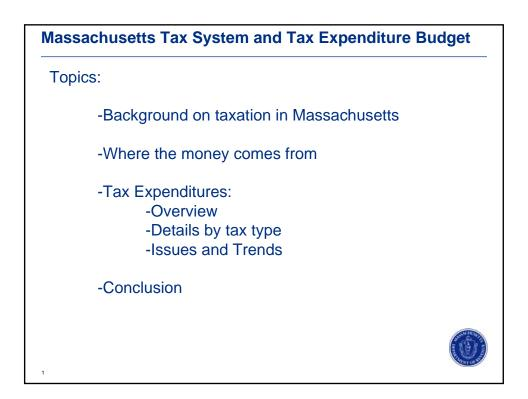
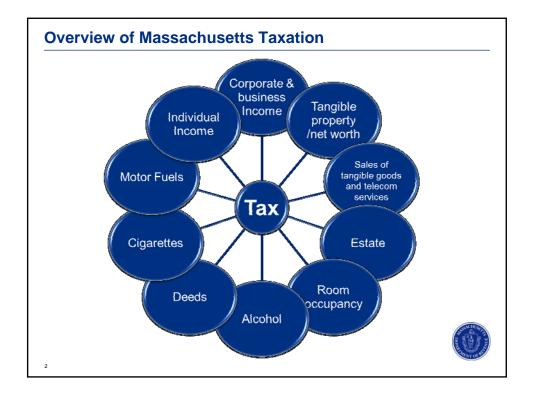
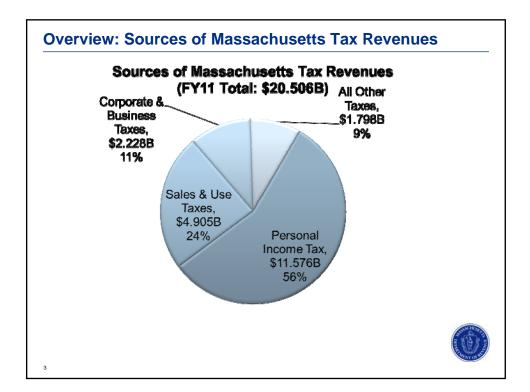
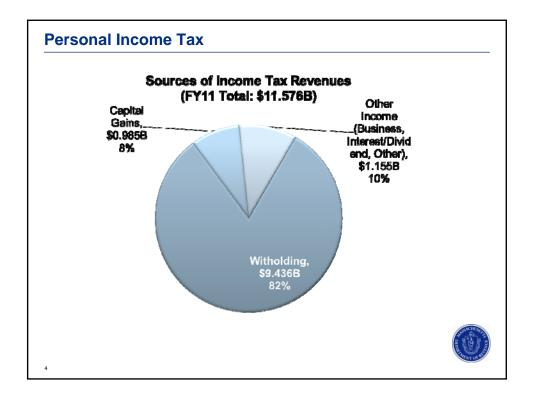
Appendix 4. Commissioner's Presentation on Tax Expenditure Budget

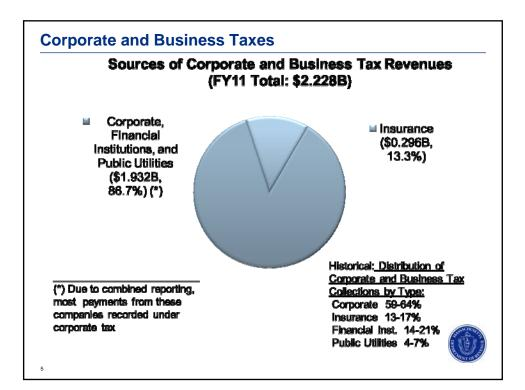


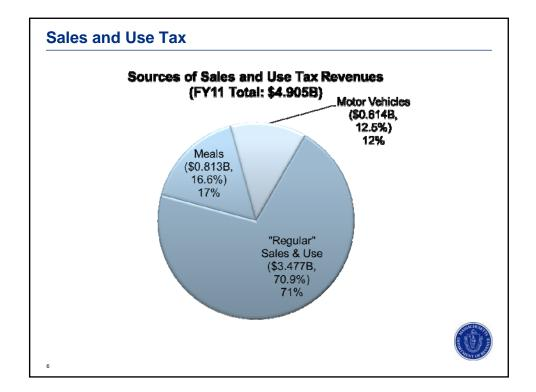







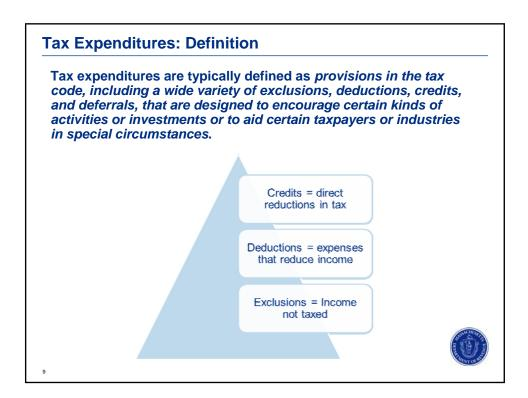


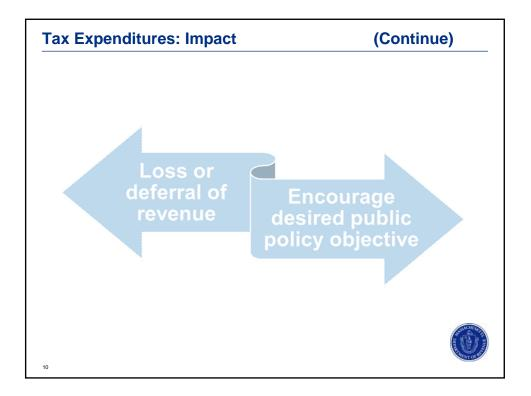


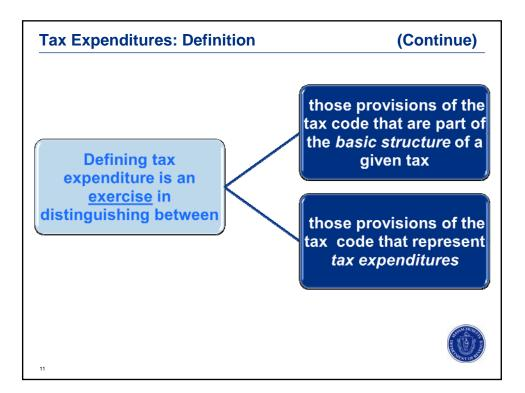


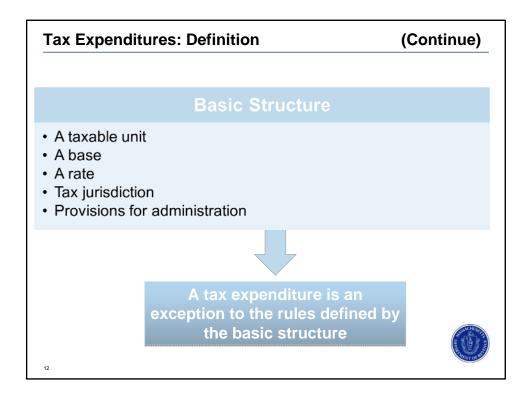
All Other Taxes (\$Millions)			\$1,7 <b>9</b> 8
Other Budgetary DOR collections		\$1,720	
Motor Fuels	\$661		
Cigarettes	\$454		
Estate	\$310		
Room Occupancy	\$110		
Deeds	\$99		
Alcoholic Beverages	\$73		
Miscellaneous	\$14		
Other Budgetary Non-DOR collections		\$78	
Deeds, Sec. of State	\$31		
Division of Insurance	\$24		
UI Surcharges	\$20		
Beano 3/5ths	\$1		
Raffles/Bazaars	\$1		











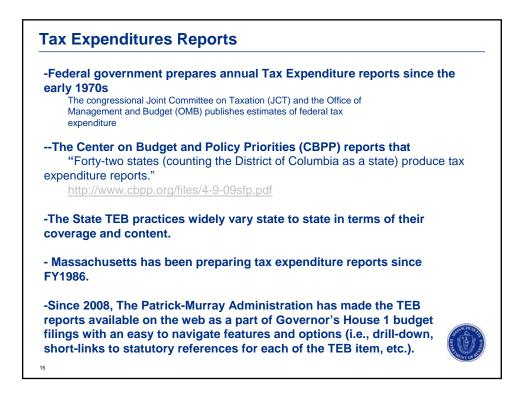
Tax Expenditur	es: Examples
Exclusions	<ul> <li>e.g., the personal income tax exemption for certain foster care payments, or the sales tax exemption for groceries</li> </ul>
Deductions	<ul> <li>e.g., special income tax deduction for abandoned building renovation costs, or the deduction for rent</li> </ul>
Credits	e.g., investment tax credit, film credit\
Deferrals	e.g., accelerated depreciation
13	
15	



.....and also many Massachusetts tax expenditures in the personal income tax and corporate tax derive from <u>federal income tax rules</u> and thus piggy back on many but not all, federal tax expenditures (e.g., accelerated depreciation of equipment)



(Continue)



Covernor's Budget FY2012 udget Home Budget Summary FY2011 Budget Governor's Sile Home A & F Home Find your line item:  CUCK LINKS Introduction Budget Development Financial Statements Tax Expenditure Budget > Summary Tax Expenditure Budget	Go: Text search:	Nass.Gov			
Find your line item:           UICK LINKS           Introduction           Budget Development	Go! Text search:	lass.gov			
UICK LINKS Introduction Home > Tax Expenditure Budget > Summary Budget Development	Go! Text search:	Go!			
Introduction Home > Tax Expenditure Budget > Summary Budget Development					
Budget Development		printer friendly			
Appropriation Recommendations					
Operating Transfers Local Ald - Section 3 Utistic Section 3 Tar Expenditure Budget Sections Tar Expenditure Budget	Fiscal Year 2012 Tax Expenditure Budget Summary (in Millions)				
Introduction TAX TYPE FY2010	FY2011	FY2012			
Summary Personal Income Tax 4,913.3     Personal Income Tax 1142.6	5,326.0	5,718.0			
Corporate Excise Tax	1,227.6	1,258.5			
Sales Tax 16,067.8	16,618.4	17,230.2			
Glossary Total 22,123.7 Capital Budget	23,172.0	24,206.7			
Resources <u>top of page</u>					
		olicies Contact Us			
© 2011 Commonwealth of Massachusetts	Site P				

