

Massachusetts Department of Public Health COVID-19 Dashboard -

Monday, May 18, 2020

Dashboard of Public Health Indicators

Starting on May 18, the COVID-19 Command Center will give updates on six key public health indicators. Before and during reopening, these metrics must continue to show progress.

Below is the status as of Monday, May 18, 2020

Indicator	Measure	Status
1	COVID-19 positive test rate	
2	Number of individuals who died from COVID-19	
3	Number of patients with COVID-19 in hospitals	
4	Healthcare system readiness	
5	Testing capacity	
6	Contact tracing capabilities	

Legend

- Positive trend
- In progress
- Negative trend

Newly Reported Cases Today

1,042

Confirmed Cases

87,052

Newly Reported Deaths Today

65

Deaths of Confirmed COVID-19 Cases

5.862

New Tests Reported Today

8,373

Total Tests Performed

469,199

1



Dashboard of Public Health Indicators

Percent Change Since
April 15th

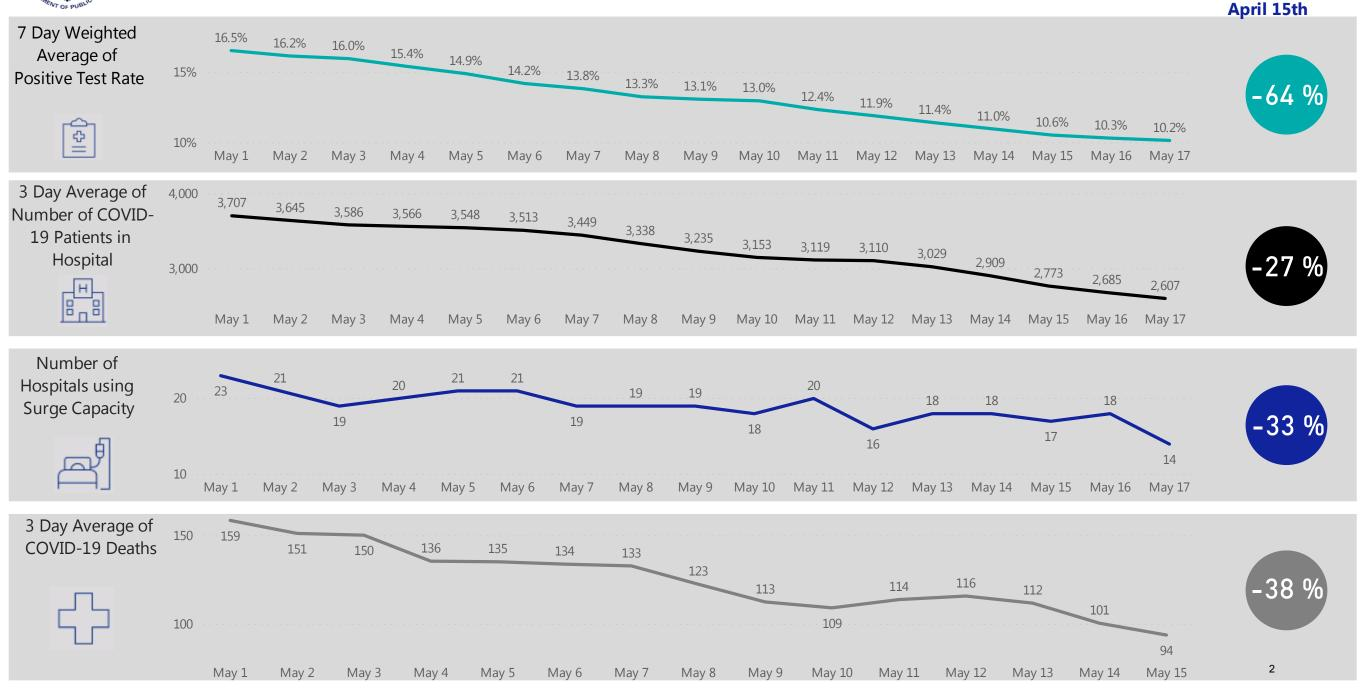




Table of Contents

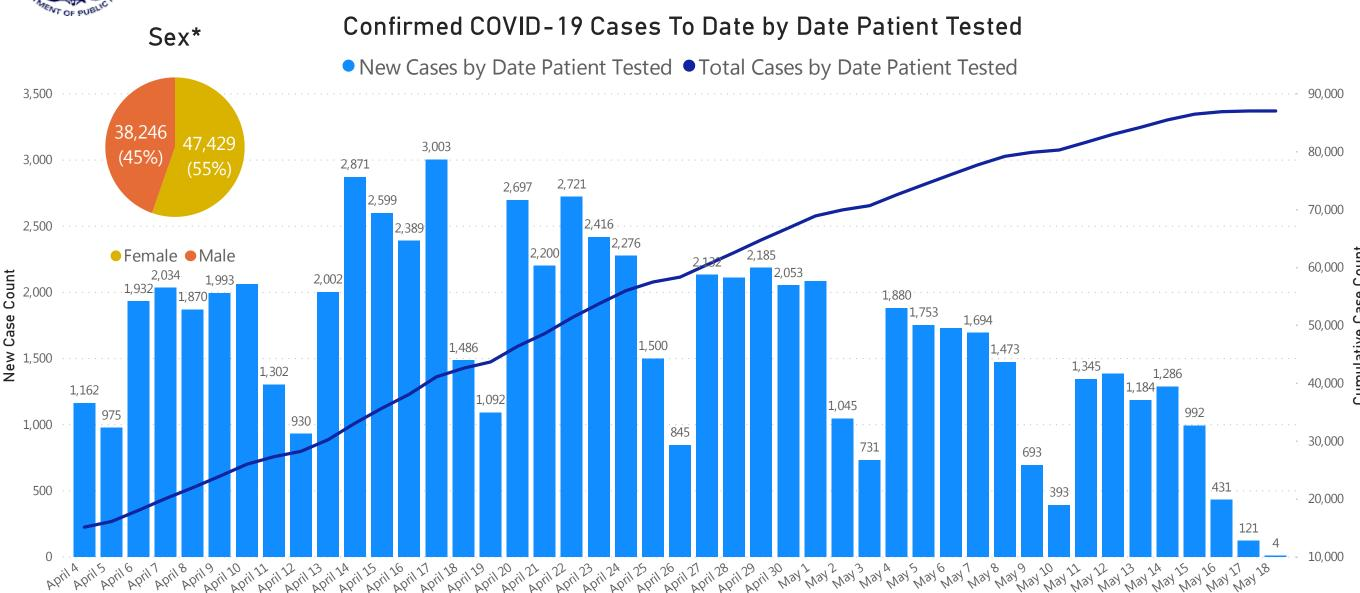
Daily and Cumulative Confirmed Cases	Page 4
Daily and Cumulative Confirmed Cases Testing by Date Cases and Case Growth by County Prevalence by County	Page 5
Cases and Case Growth by County	Page 6
Prevalence by County	Page 7
Daily and Cumulative COVID-19 Hospitalizations	Page 8
Daily and Cumulative Deaths	
Cases and Case Rate by Age Group	Page 10
Hospitalizations & Hospitalization Rate by Age Group	Page 11
Deaths and Death Rate by Age Group	Page 12
Deaths and Death Rate by Age Group Deaths and Death Rate by County	Page 13
Deaths by Sex, Previous Hospitalization, & Underlying Conditions	Page 14
Cases, Hospitalizations, & Deaths by Race/Ethnicity	Page 15
COVID-19 Cases in Long-Term Care (LTC) Facilities	Page 16
Total Hospital Capacity by Region	
COVID Patient Census by Hospital	Page 18
Nursing Homes, Rest Homes, and Skilled Nursing Facilities with 2+ Known COVID Cases	Page 20
Assisted Living Residences with 2+ Known COVID Cases	Page 26
Daily Nursing Home, Rest Home, Assisted Living Residence and EHS Testing Program	Page 29
PPE Distribution by Recipient Type and Geography	
Department of Corrections on-site testing program	



Massachusetts Department of Public Health COVID-19 Dashboard -

Monday, May 18, 2020

Daily and Cumulative Confirmed Cases



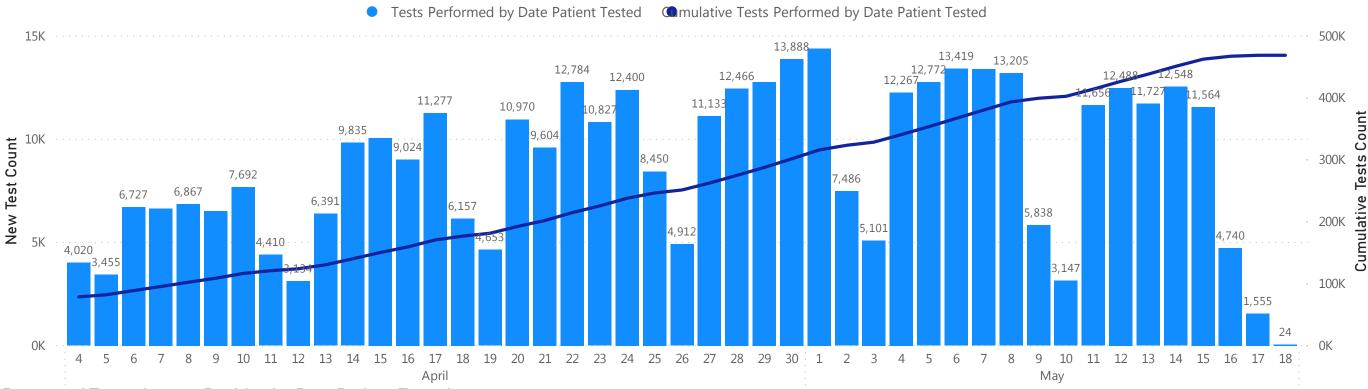
Data Sources: COVID-19 Data provided by the Bureau of Infectious Disease and Laboratory Sciences; Tables and Figures created by the Office of Population Health.

Note: all data are current as of 10:00am on the date at the top of the page; *Excludes unknown values. Data previously shown according to date report received; data now presented according to date the patient was tested. Due to lag in reporting by laboratories, counts for most recent dates are likely to be incomplete.



Testing by Date

Number of Tests Performed by Date Patient Tested New







Data Sources: COVID-19 Data provided by the Bureau of Infectious Disease and Laboratory Sciences; Tables and Figures created by the Office of Population Health.

Notes: all data are current as of 10:00am on the date at the top of the page; As of today, there is 1 test missing a specimen collection date and is excluded from the above charts.

Data previously shown according to date report received; data now presented according to date the patient was tested. Due to lag in reporting by laboratories, counts for most recent dates are likely to be incomplete.

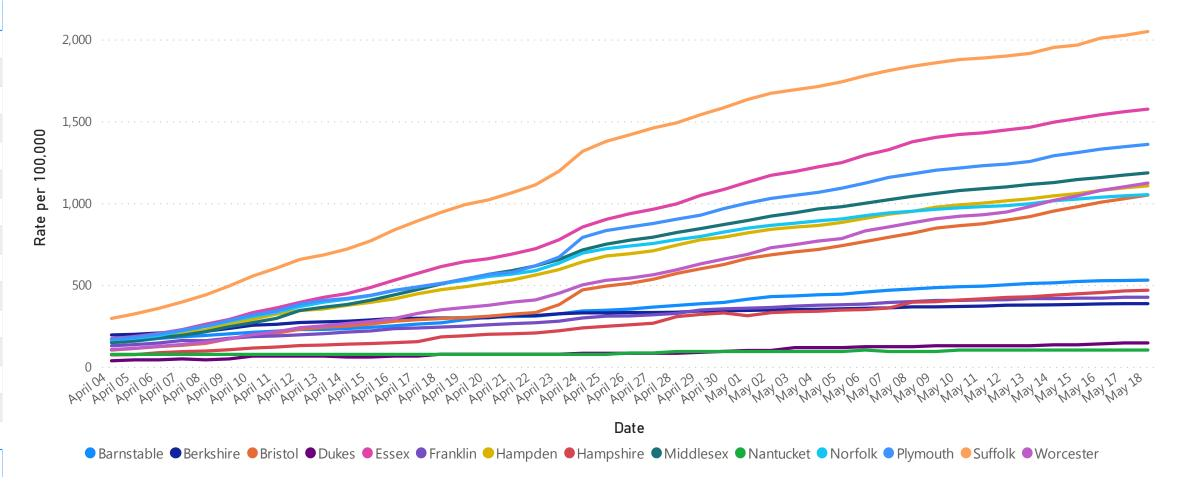


Cases and Case Growth by County

Count by County

o o a i i i b j	OGGII
County	Count
Middlesex	19,345
Suffolk	16,671
Essex	12,587
Worcester	9,442
Norfolk	7,524
Plymouth	7,139
Bristol	5,996
Hampden	5,264
Barnstable	1,155
Hampshire	774
Berkshire	497
Unknown	312
Franklin	308
Dukes	26
Nantucket	12
Total	87,052

Rate (per 100,000) of Confirmed COVID-19 Cases by Date and County

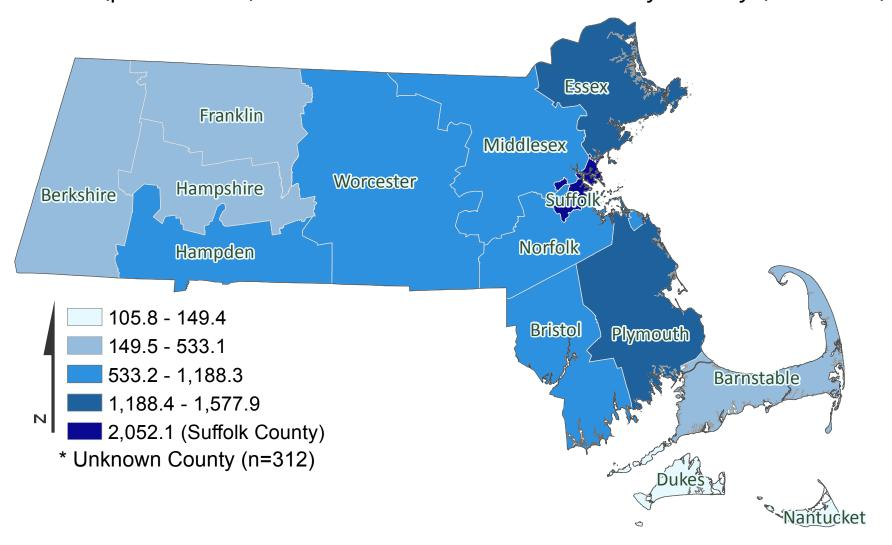


Data Sources: COVID-19 Data provided by the Bureau of Infectious Disease and Laboratory Sciences; County Population Estimates 2011-2018: Small Area Population Estimates 2011-2020, version 2018, Massachusetts Department of Public Health, Bureau of Environmental Health; Tables and Figures created by the Office of Population Health.



Massachusetts Department of Public Health COVID-19 Dashboard - Monday, May 18, 2020 **Prevalence by County**

Rate (per 100,000) of Confirmed COVID-19 Cases by County (n=87,052)*

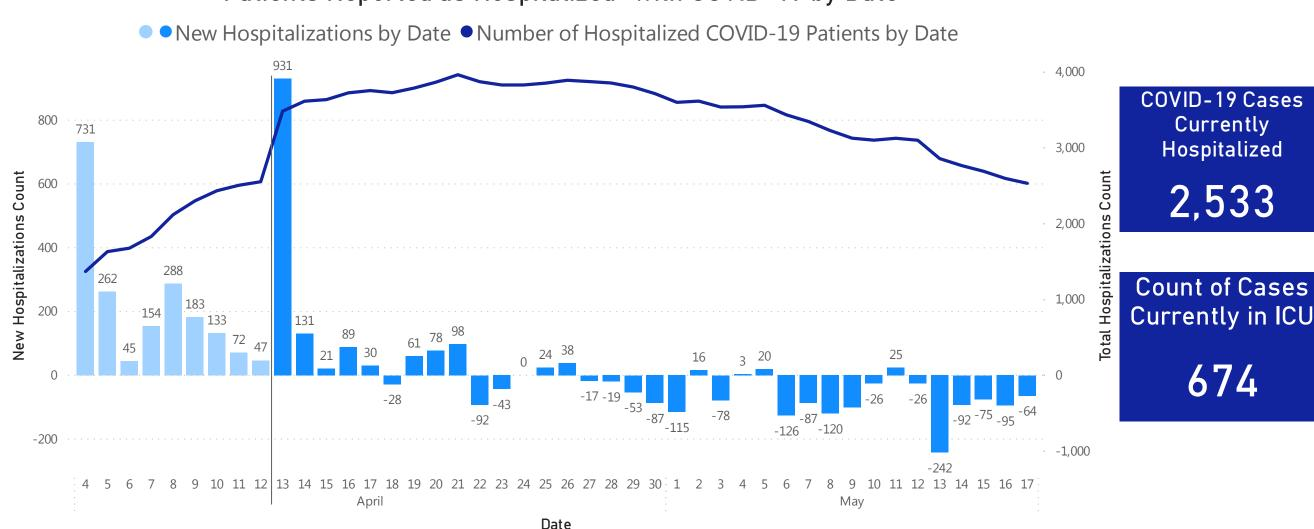


Data Sources: COVID-19 Data provided by the Bureau of Infectious Disease and Laboratory Sciences; Map created by the Office of Population Health; County Population Estimates 2011-2018: Small Area Population Estimates 2011-2020, version 2018, Massachusetts Department of Public Health, Bureau of Environmental Health; Note: All data are cumulative and current as of 10:00 am on the date at the top of the page.



Daily and Cumulative COVID-19 Hospitalizations

Patients Reported as Hospitalized* with COVID-19 by Date



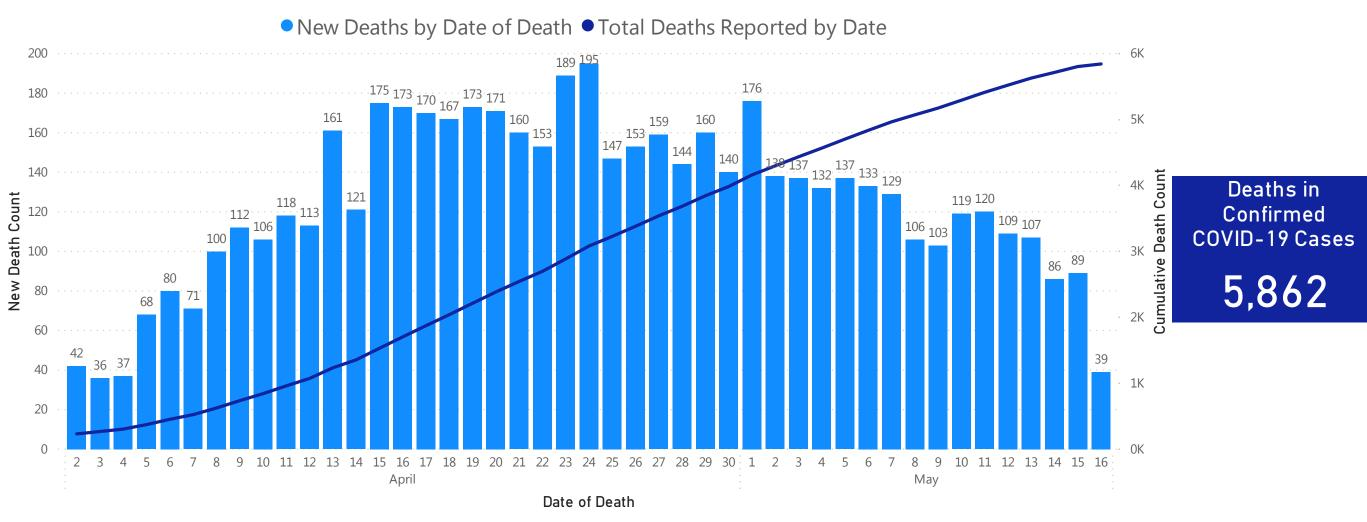
Data Sources: COVID-19 Data provided by the Bureau of Infectious Disease and Laboratory Sciences and MDPH survey of hospitals (hospital survey data are self-reported); Tables and Figures created by the Office of Population Health.

Notes: data are current as of 12:00pm on the date at the top of the page; *prior to 4/13 only confirmed cases were included in the hospitalization count data (light blue bars); starting 4/13 both confirmed and suspected cases are included (dark blue bars).



Daily and Cumulative Deaths

Deaths* in Confirmed COVID-19 Cases by Date of Death

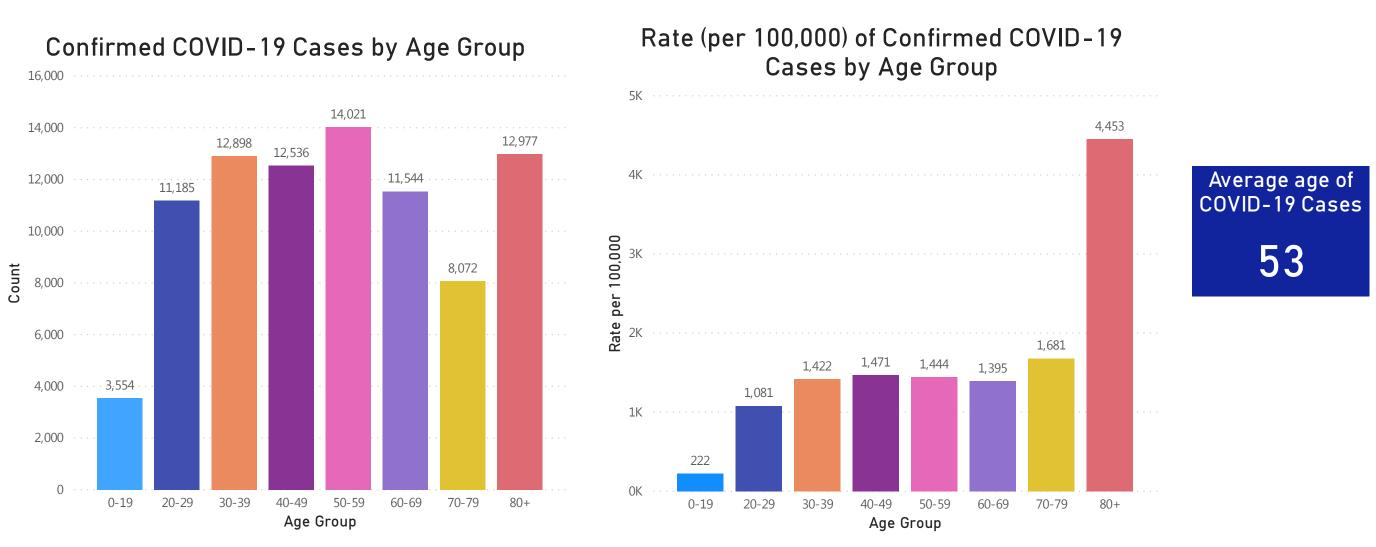


Data Sources: COVID-19 Data provided by the Bureau of Infectious Disease and Laboratory Sciences and the Registry of Vital Records and Statistics; Tables and Figures created by the Office of Population Health Note: all data are current as of 10:00am on the date at the top of the page; *Counts on the trend chart do not match total number of deaths reported, as there is a several day lag in reporting by date of death.



Monday, May 18, 2020 Massachusetts Department of Public Health COVID-19 Dashboard -

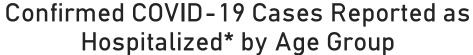
Cases and Case Rate by Age Group



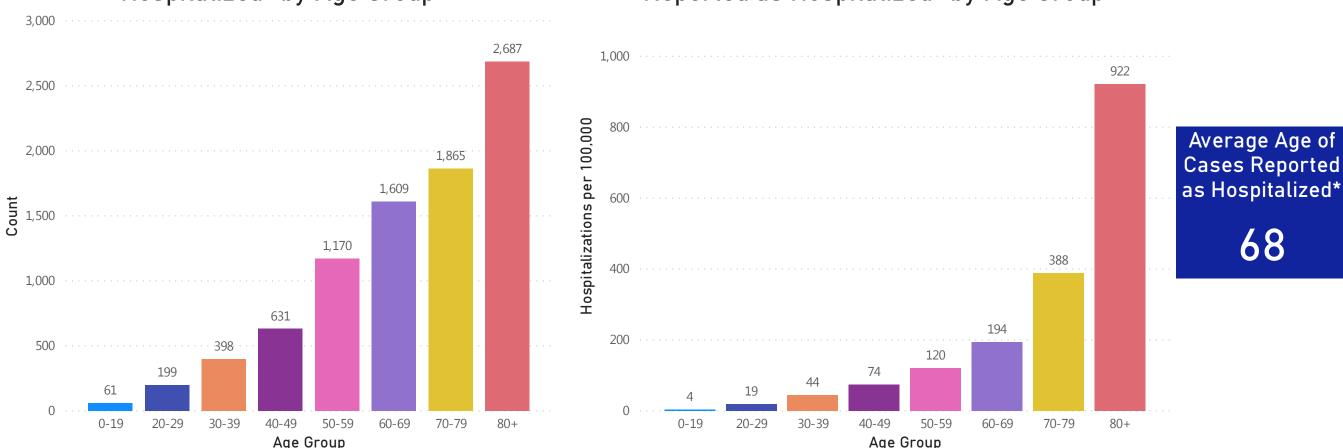
Data Sources: COVID-19 Data provided by the Bureau of Infectious Disease and Laboratory Sciences, Population Estimates 2011-2018: Small Area Population Estimates 2011-2020, version 2018; Tables and Figures created by the Office of Population Health. 10



Hospitalizations & Hospitalization Rate by Age Group



Rate (per 100,000) of Confirmed COVID-19 Cases Reported as Hospitalized* by Age Group



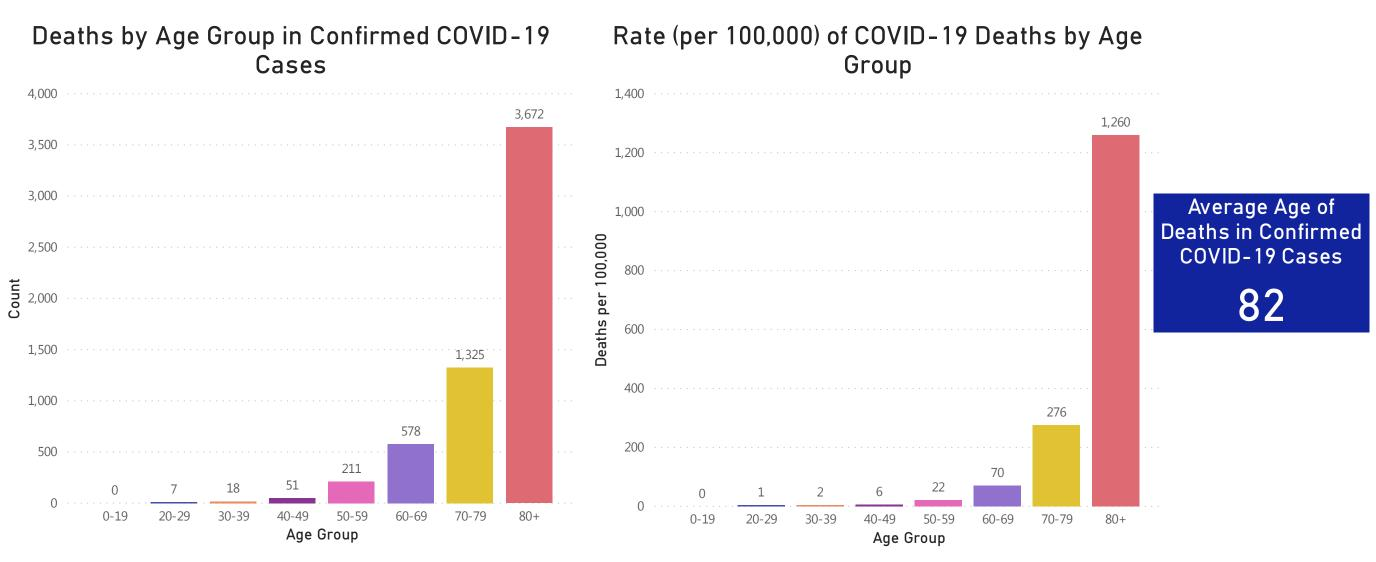
Data Sources: COVID-19 Data provided by the Bureau of Infectious Disease and Laboratory Sciences; Population Estimates 2011-2018: Small Area Population Estimates 2011-2020, version 2018; ; Tables and Figures created by the Office of Population Health.

Notes: all data are cumulative and current as of 10:00am on the date at the top of the page; *Hospitalization refers to status at any point in time, not necessarily the current status of the patient, demographic data on hospitalized patients collected retrospectively; analysis does not include all hospitalized patients and may not add up to data totals from hospital surveys



Monday, May 18, 2020 Massachusetts Department of Public Health COVID-19 Dashboard -

Deaths and Death Rate by Age Group

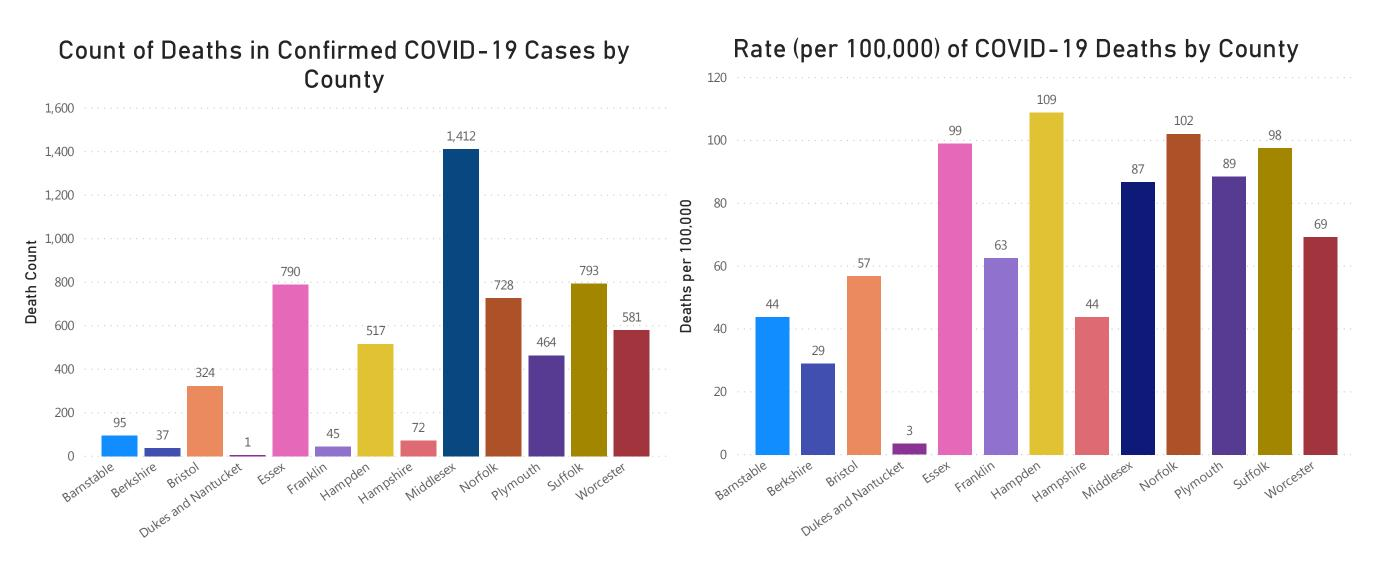


Data Sources: COVID-19 Data provided by the Bureau of Infectious Disease and Laboratory Sciences and the Registry of Vital Records and Statistics; Population Estimates 2011-2018: Small Area Population Estimates 2011-2020, version 2018; Tables and Figures created by the Office of Population Health. 12

Note: all data are cumulative and current as of 10:00am on the date at the top of the page



Deaths and Death Rate by County



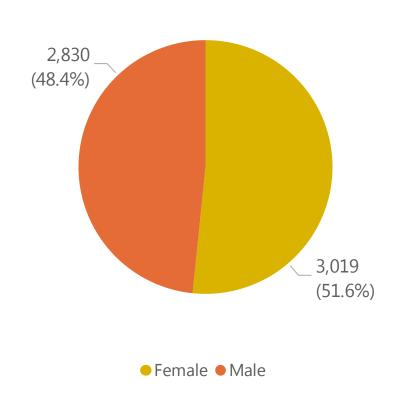
Data Sources: COVID-19 Data provided by the Bureau of Infectious Disease and Laboratory Sciences; County Population Estimates 2011-2018: Small Area Population Estimates 2011-2020, version 2018, Massachusetts Department of Public Health, Bureau of Environmental Health; Tables and Figures created by the Office of Population Health.

Note: all data are cumulative and current as of 10:00am on the date at the top of the page

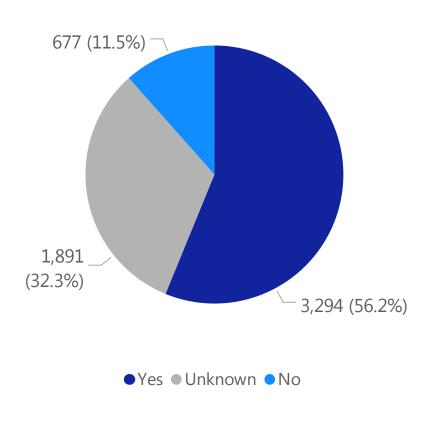


Deaths by Sex, Previous Hospitalization, & Underlying Conditions

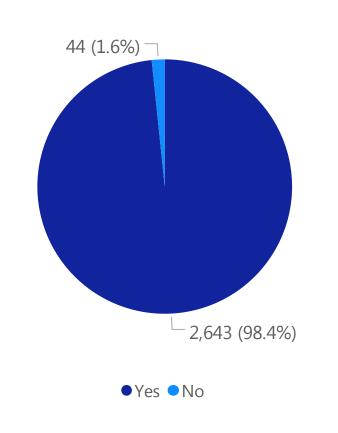
Deaths by Sex+



Deaths with a Previous Hospitalization*



Deaths** with Underlying Conditions



Data Sources: COVID-19 Data provided by the Bureau of Infectious Disease and Laboratory Sciences and the Registry of Vital Records and Statistics; Demographic data on hospitalized patients collected retrospectively; analysis does not include all hospitalized patients and may not add up to data totals from hospital survey; Tables and Figures created by the Office of Population Health.

Note: all data are cumulative and current as of 10:00am on the date at the top of the page; *Hospitalized at any point in time, not necessarily the current status; **Only includes data from deaths following completed investigation, figures are updates as additional investigations are completed; + Excludes unknown values

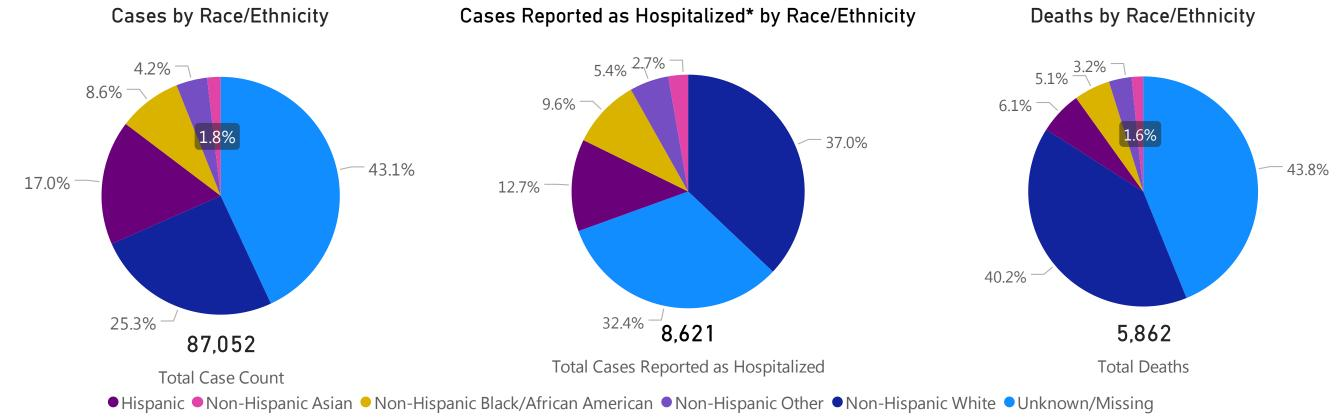


Cases, Hospitalizations, & Deaths by Race/Ethnicity

The following caveats apply to these data:

- 1. Information on race and ethnicity is collected and reported by laboratories, healthcare providers and local boards of health and may or may not reflect self-report by the individual case.
- 2. If no information is provided by any reporter on a case's race or ethnicity, DPH classifies it as missing.
- 3. A classification of unknown indicates the reporter did not know the race and ethnicity of the individual, the individual refused to provide information, or that the originating system does not capture the information.
- 4. Other indicates multiple races or that the originating system does not capture the information.

Note: COVID-19 testing is currently conducted by dozens of private labs, hospitals, and other partners and the Department of Public Health is working with these organizations and to improve data reporting by race and ethnicity, to better understand where, and on whom, the burden of illness is falling so the Commonwealth can respond more effectively. On 4/8, the Commissioner of Public Health issued an Order related to collecting complete demographic information for all confirmed and suspected COVID-19 patients.



Data Sources: COVID-19 Data provided by the Bureau of Infectious Disease and Laboratory Sciences and the Registry of Vital Records and Statistics; Demographic data on hospitalized patients collected retrospectively; analysis does not include all hospitalized patients and may not add up to data totals from hospital survey; Tables and Figures created by the Office of Population Health.

Note: all data are cumulative and current as of 10:00am on the date at the top of the page; *Hospitalization refers to status at any point in time, not necessarily the current status of the patient/demographic data on hospitalized patients collected retrospectively; analysis does not include all hospitalized patients and may not add up to data totals from hospital surveys



COVID-19 Cases in Long-Term Care (LTC) Facilities

Residents/Healthcare
Workers of Long-Term Care
Facilities with COVID-19

18.257

Long-Term Care Facilities
Reporting At Least One Case
of COVID-19

343

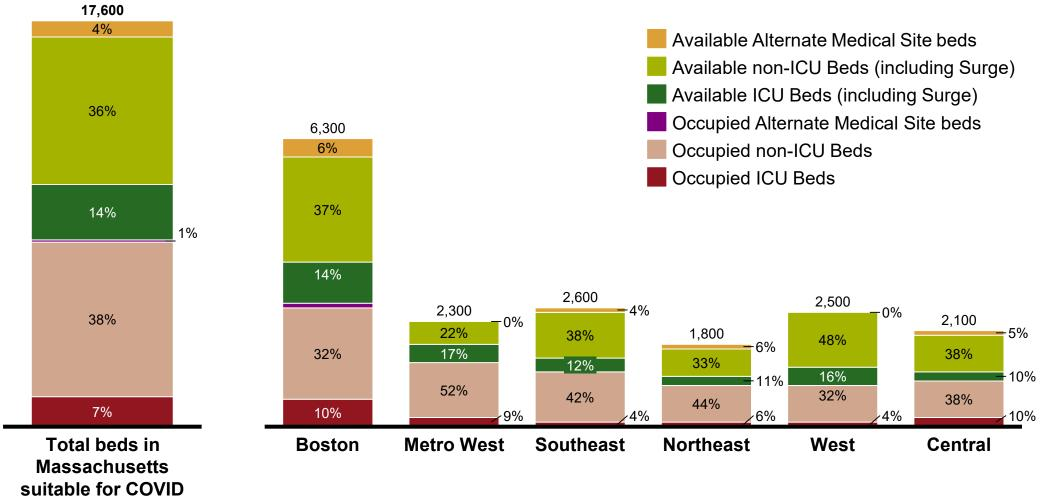
COVID-19 Deaths Reported in Long-Term Care Facilities

3,574



Total Hospital Capacity by Region

Data collected as of 5/17/2020 5:00pm



Occupancy/ availability as reported by hospitals to DPH.



COVID Patient Census by Hospital (1/2)

Data collected as of 5/17/2020 5:00pm

Hospital Name	Hospital county and zip code	Hospitalized Total COVID patients - suspected and confirmed (including ICU)	Hospitalized COVID Patients in ICU - suspected and confirmed
Addison Gilbert Hospital	Essex - 01930	0	0
Anna Jaques Hospital	Essex - 01950	17	4
Athol Memorial Hospital	Worcester - 01331	0	0
Baystate Franklin Medical Center	Franklin - 01301	5	0
Baystate Medical Center	Hampden - 01199	81	12
Baystate Noble Hospital	Hampden - 01085	3	0
Baystate Wing Hospital	Hampden - 01069	9	0
Berkshire Medical Center	Berkshire - 01201	3	2
Beth Israel Deaconess Hospital - Milton	Norfolk - 02186	14	3
Beth Israel Deaconess Hospital - Needham	Norfolk - 02492	23	3
Beth Israel Deaconess Hospital - Plymouth	Plymouth - 02360	65	8
Beth Israel Deaconess Medical Center	Suffolk - 02215	164	71
Beverly Hospital	Essex - 01915	38	6
Boston Childrens Hospital*	Suffolk - 02115	10	3
Boston Medical Center	Suffolk - 02118	122	31
Brigham and Womens - Faulkner	Suffolk - 02130	47	2
Brigham and Womens Hospital	Suffolk - 02115	121	52
Brockton Hospital	Plymouth - 02302	40	12
Cambridge Hospital	Middlesex - 02139	50	13
Cape Cod Hospital	Barnstable - 02601	17	6
Carney Hospital	Suffolk - 02124	49	12
Clinton Hospital	Worcester- 01510	1	0
Cooley Dickinson Hospital	Hampshire - 01060	26	4
Dana Farber Cancer Institute*	Suffolk - 02215	0	0
Emerson Hospital	Middlesex - 01742	35	4
Fairview Hospital	Berkshire - 01230	0	0
Falmouth Hospital	Barnstable - 02540	9	2
Good Samaritan Medical Center	Plymouth - 02301	52	7
Harrington Hospital	Worcester - 01550	9	2
Health Alliance-Leominster	Worcester - 01453	34	7
Heywood Hospital	Worcester - 01440	10	1
Holy Family Hospital	Essex - 01844	41	14
Holyoke Hospital	Hampden - 01040	16	2
Lahey Hospital Burlington	Middlesex - 01805	79	30



COVID Patient Census by Hospital (2/2)

Data collected as of 5/17/2020 5:00pm

Hospital Name	Hospital county and zip code	Hospitalized Total COVID patients - suspected and confirmed (including ICU)	Hospitalized COVID Patients in ICU - suspected and confirmed
Lahey Hospital Peabody	Essex - 01960	0	0
Lawrence General Hospital	Essex - 01841	51	13
Lowell General Hospital	Middlesex - 01854	74	21
Marlborough Hospital	Middlesex - 01752	23	8
Marthas Vineyard Hospital	Dukes - 02557	1	0
Massachusetts Eye and Ear Infirmary*	Suffolk - 02114	8	0
Massachusetts General Hospital	Suffolk - 02114	237	73
Melrose Wakefield Hospital	Middlesex - 02176	22	5
Mercy Medical Center	Hampden - 01104	29	9
Merrimack Valley Hospital	Essex - 01830	0	0
MetroWest Medical Center Framingham	Middlesex - 01702	51	15
MetroWest Medical Center Natick	Middlesex - 01760	10	2
Milford Regional Medical Center	Worcester - 01757	37	4
Morton Hospital	Bristol - 02780	40	7
Mount Auburn Hospital	Middlesex - 02138	35	7
Nantucket Cottage Hospital	Nantucket - 02554	0	0
Nashoba Valley Medical Center	Middlesex - 01432	0	0
New England Baptist Hospital	Suffolk - 02120	0	0
Newton-Wellesley Hospital	Middlesex - 02462	63	12
North Shore Medical Center Salem	Essex - 01970	99	17
Norwood Hospital	Norfolk - 02062	24	3
Saint Vincent Hospital	Worcester - 01608	66	13
Saints Memorial Medical Center	Middlesex - 01852	0	0
South Shore Hospital	Norfolk - 02190	69	13
Southcoast Charlton Memorial Hospital	Bristol - 02720	42	14
St Annes Hospital	Bristol - 02721	0	0
St Elizabeths Medical Center	Suffolk - 02135	37	15
St Lukes Hospital	Bristol - 02740	43	11
Sturdy Memorial Hospital	Bristol - 02703	31	4
Tobey Hospital	Plymouth - 02571	8	2
Tufts Medical Center	Suffolk - 02111	73	35
UMass Memorial-Memorial Campus	Worcester - 01605	62	15
UMass Memorial-University Campus	Worcester - 01655	82	42
Winchester Hospital	Middlesex - 01890	26	1



Nursing Homes, Rest Homes, and Skilled Nursing Facilities With 2+ Known COVID Cases (1/6)

		Total Licensed	Number of confirmed
Facility	County	Beds	cases ¹
16 Acres Healthcare Center	Hampden County	120	>30
Aberjona Nursing Center	Middlesex County	123	>30
Academy Manor	Essex County	174	>30
Advinia Care	Essex County	123	>30
Advinia Care at Wilmington	Middlesex County	142	>30
Advocate Health Care	Suffolk County	190	>30
Agawam Health Care	Hampden County	176	>30
Alden Court Nursing Care & Rehab	Bristol County	142	10-30
Alliance Health at Abbott	Essex County	55	10-30
Alliance Health at Baldwinville	Worcester County	94	>30
Alliance Health at Braintree	Norfolk County	101	>30
Alliance Health at Devereux	Essex County	64	>30
Alliance Health at Marina Bay	Norfolk County	167	>30
Alliance Health at Rosewood	Essex County	135	>30
Alliance Health at West Acres	Plymouth County	130	>30
Apple Valley Center	Middlesex County	123	<10
Armenian Nursing & Rehab Center	Suffolk County	83	>30
Attleboro Health Care	Bristol County	120	>30
Baker-Katz Skilled Nursing and Rehab	Essex County	77	>30
Bay Path	Plymouth County	120	10-30
Baypointe Rehab Center	Plymouth County	169	>30
Bear Hill Rehabilitation and Nursing Center	Middlesex County	169	>30
Bear Mountain Healthcare at Andover	Essex County	135	>30
Bear Mountain Healthcare at Reading	Middlesex County	123	>30
Bear Mountain Healthcare at Sudbury	Middlesex County	142	>30
Bear Mountain Healthcare at West Springfield	Hampden County	168	>30
Bear Mountain Healthcare at Worcester	Worcester County	173	10-30
Beaumont Rehab & Skilled Nursing Center - Natick	Middlesex County	53	>30
Beaumont Rehabilitation and Skilled Nursing Center - Northborough	Worcester County	96	>30
Beaumont Rehabilitation and Skilled Nursing Center - Northbridge	Worcester County	154	>30

		Total	Number of
		Licensed	confirmed
Facility	County	Beds	cases ¹
Beaumont Rehabilitation and Skilled Nursing Center - Westborough	Worcester County	152	>30
Beaumont at University Campus	Worcester County	164	10-30
Belmont Manor Nursing Home	Middlesex County	156	>30
Belvidere Health Center	Middlesex County	115	>30
Benchmark SNR Living at the Commons	Middlesex County	81	10-30
Benjamin Healthcare Center	Suffolk County	205	>30
Bethany Skilled Nursing Facility	Middlesex County	169	>30
Blair House of Milford	Worcester County	73	>30
Blaire House at Tewksbury	Middlesex County	131	>30
Blaire House of Worcester	Worcester County	75	10-30
Blue Hills Health and Rehab Stoughton	Norfolk County	92	>30
Blueberry Hill Rehabilitation and Healthcare Center	Essex County	132	>30
Bostonian Nursing and Rehab	Suffolk County	121	<10
Bourne Manor Extended Care Facility	Barnstable County	142	<10
Braintree Manor HealthCare	Norfolk County	177	>30
Brandon Woods Dartmouth	Bristol County	118	>30
Briarwood Rehabilitation & Healthcare Center	Norfolk County	120	>30
Brighton House Rehabiliation & Nursing Center	Suffolk County	78	>30
Brockton Health Center	Plymouth County	123	>30
Brush Hill Care Center	Norfolk County	160	>30
Buckley-Greenfield Healthcare Center	Franklin County	120	>30
Cambridge Rehab & Nursing Center	Middlesex County	83	>30
Campion Health & Wellness, Inc.	Middlesex County	70	10-30
Cape Heritage Rehab and Health Care Center	Barnstable County	123	<10
Cape Regency Rehabilitation & Health Care Center	Barnstable County	120	>30
Care One at New Bedford	Bristol County	154	<10
CareOne at Brookline	Norfolk County	120	>30
CareOne at Concord	Middlesex County	135	>30
CareOne at Essex Park	Essex County	202	>30
CareOne at Holyoke	Hampden County	164	>30

Source: MAVEN

Staff and residents



Nursing Homes, Rest Homes, and Skilled Nursing Facilities With 2+ Known COVID Cases (2/6)

Total Number of

		i Otai	Mullipel Of
		Licensed	confirmed
Facility	County	Beds	cases ¹
CareOne at Lexington	Middlesex County	211	>30
CareOne at Lowell	Middlesex County	160	>30
CareOne at Millbury	Worcester County	154	>30
CareOne at Newton	Middlesex County	202	>30
CareOne at Northampton	Hampshire County	125	>30
CareOne at Peabody	Essex County	150	>30
CareOne at Randolph	Norfolk County	168	>30
CareOne at Redstone	Hampden County	254	>30
CareOne at Weymouth	Norfolk County	154	>30
CareOne at Wilmington	Middlesex County	132	>30
Carleton-Willard Village	Middlesex County	179	10-30
Carlyle House	Middlesex County	55	>30
Carvalho Grove Health and Rehab Center	Bristol County	112	<10
Casa de Ramana Rehabiliation Center	Middlesex County	124	>30
Catholic Memorial Home	Bristol County	300	<10
Cedar View Rehabilitation and Healthcare Center	Essex County	106	>30
Center for Extended Care at Amherst	Hampshire County	134	>30
Chapin Center	Hampden County	160	>30
Charlene Manor & Extended Care Facility	Franklin County	123	10-30
Chestnut Woods Rehab	Essex County	88	>30
Chetwynde Healthcare	Middlesex County	75	>30
Chicopee Rehab and Nursing Center	Hampden County	68	<10
Christopher House of Worcester	Worcester County	156	>30
Clifton Rehab and Nursing Center	Bristol County	142	<10
Coleman House	Worcester County	22	>30
Colony Center for Health & Rehabilitation	Plymouth County	92	>30
Commons Residence at Orchard Cove	Norfolk County	45	>30
Copley at Stoughton	Norfolk County	123	10-30
Country Gardens Health and Rehab	Bristol County	86	<10
Countryside Health Care of Milford	Worcester County	109	10-30

		Total	Number of
		Licensed	confirmed
Facility	County	Beds	cases ¹
Courtyard Nursing Care Center	Middlesex County	224	>30
D'Youville Senior Care	Middlesex County	208	>30
Day Brook Village Senior Living	Hampden County	92	>30
Dedham Healthcare	Norfolk County	145	10-30
Den-Mar Health and Rehab Center	Essex County	76	>30
Dexter House Healthcare	Middlesex County	130	10-30
Dwyer Home	Norfolk County	50	<10
East Longmeadow Skilled Nursing Center	Hampden County	119	>30
Eastpointe Rehabilitation	Suffolk County	195	>30
Elaine Center at Hadley	Hampshire County	154	10-30
Eliot Center for Health and Rehab	Middlesex County	114	>30
Elizabeth Seton Residence	Norfolk County	84	>30
Elmhurst Healthcare	Middlesex County	45	10-30
Fairhaven Healthcare Center of Lowell	Middlesex County	169	>30
Fairview Commons Nursing & Rehabilitation	Berkshire County	146	<10
Fall River Healthcare	Bristol County	176	>30
Fitchburg HealthCare	Worcester County	160	>30
Garden Place Health Care	Bristol County	133	>30
German Centre for Extended Care	Suffolk County	133	>30
Glen Ridge Nursing Care Center	Middlesex County	164	>30
Gloucester HealthCare	Essex County	101	>30
Governor's Center	Hampden County	100	>30
Greenwood Nursing and Rehab Center	Middlesex County	36	10-30
Hancock Park Rehabilitation & Nursing Center	Norfolk County	142	>30
Hannah Duston Healthcare Center	Essex County	128	10-30
Harbor House Nursing & Rehab Center	Plymouth County	142	>30
Hathaway Manor Extended Care	Bristol County	142	>30
Hathorne Hill	Essex County	120	10-30
Heathwood Healthcare	Middlesex County	73	>30
Hellenic Nursing & Rehab Center	Norfolk County	154	>30

^{1.} Staff and residents



Nursing Homes, Rest Homes, and Skilled Nursing Facilities With 2+ Known COVID Cases (3/6)

Total Number of

		i Olai	number of
		Licensed	confirmed
Facility	County	Beds	cases ¹
Heritage Hall East	Hampden County	123	>30
Heritage Hall North	Hampden County	124	10-30
Heritage Hall South	Hampden County	122	<10
Heritage Hall West	Hampden County	164	>30
Hermitage Healthcare	Worcester County	101	<10
Highview of Northampton	Hampshire County	120	>30
Holden Rehabilitation & Nursing Center	Worcester County	123	<10
Holy Trinity Nursing and Rehabilitation Center	Worcester County	113	>30
Hunt Nursing and Rehab Center	Essex County	120	>30
JML Care Center Falmouth	Barnstable County	132	<10
Jeanne Jugan Residence - Little Sisters of the Poor	Middlesex County	84	10-30
Jeffrey and Susan Brudnick Center for Living	Essex County	180	>30
Jesmond Nursing Home	Essex County	57	10-30
Jewish Healthcare Center - Worcester	Worcester County	141	>30
John Adams Healthcare Center	Norfolk County	71	<10
John Scott House Nursing & Rehab	Norfolk County	138	>30
Julian J Levitt Family Nursing Home	Hampden County	200	>30
Katzman Family Center For Living	Suffolk County	120	>30
Keystone Center	Worcester County	106	<10
Knollwood Nursing Center	Worcester County	82	<10
Lafayette Rehab & Skilled Nursing	Essex County	65	>30
Laurel Ridge Rehab and Skilled Care Center	Suffolk County	120	10-30
Ledgewood Skilled Nursing and Rehabilitation Center	Essex County	123	>30
Leonard Florence Center for Living	Suffolk County	100	10-30
Liberty Commons	Barnstable County	132	<10
Life Care Center of Acton	Middlesex County	155	>30
Life Care Center of Attleboro	Bristol County	123	>30
Life Care Center of Leominster	Worcester County	133	>30
Life Care Center of Merrimack Valley	Middlesex County	124	>30
Life Care Center of Plymouth	Plymouth County	150	>30

		lotai	Number of
	_		confirmed
Facility	County	Beds	cases ¹
Life Care Center of Raynham	Bristol County	154	>30
Life Care Center of Stoneham	Middlesex County	94	>30
Life Care Center of Wilbraham	Hampden County	123	>30
Life Care Center of the North Shore	Essex County	123	>30
Life Care Center of the South Shore	Plymouth County	117	>30
LifeCare Center of Auburn	Worcester County	154	>30
LifeCare Center of West Bridgewater	Plymouth County	150	>30
Lifecare Center of Nashoba Valley	Middlesex County	120	>30
Lighthouse Nursing Care Center	Suffolk County	123	>30
Linden Ponds	Plymouth County	132	10-30
Longmeadow of Taunton	Bristol County	100	>30
Loomis Lakeside at Reeds Landing	Hampden County	42	10-30
Lutheran Rehabilitation and Skilled Care Center	Worcester County	150	>30
Lydia Taft House	Worcester County	53	<10
MI Nursing and Restorative Center	Essex County	250	>30
Madonna Mannor Nursing Home	Bristol County	129	>30
Maples Rehab & Nursing Center	Norfolk County	144	>30
Maplewood Rehab and Nursing	Essex County	120	<10
Marian Manor	Suffolk County	355	>30
Marion Manor of Taunton	Bristol County	116	10-30
Marist Hill Nursing & Rehabilitation Center	Middlesex County	123	>30
Marlborough Hills Rehab & Healthcare Center	Middlesex County	196	>30
Mary Ann Morse Nursing & Rehab Center	Middlesex County	124	>30
Mary's Meadow at Providence Place	Hampden County	40	<10
Masconomet Healthcare Center	Essex County	123	>30
Mattapan Health and Rehab	Suffolk County	85	10-30
Mayflower Place Nursing and Rehab West Yarmouth	Barnstable County	72	<10
Meadow Green Rehabilitation and Nursing Cente	Middlesex County	123	>30
Medford Rehabilitation & Nursing Center	Middlesex County	142	>30
Medway Country Manor Skilled Nursing & Rehab	Norfolk County	123	>30

Number of

^{1.} Staff and residents



Nursing Homes, Rest Homes, and Skilled Nursing Facilities With 2+ Known COVID Cases (4/6)

Total Number of

		iotai	Number of
		Licensed	confirmed
Facility	County	Beds	cases ¹
Melrose Healthcare	Middlesex County	106	10-30
Merrimack Valley Health Center	Essex County	203	>30
Milford Center	Worcester County	135	>30
Mont Marie Rehabilitation & Healthcare Center	Hampden County	84	10-30
Mt. St. Vincent Nursing Home	Hampden County	125	>30
Nemasket Healthcare Center	Plymouth County	102	>30
Neville Center	Middlesex County	112	>30
Nevins Nursing & Rehab Center	Essex County	153	>30
New England Homes for the Deaf, Inc	Essex County	81	>30
NewBridge on the Charles	Norfolk County	48	>30
Newfield House Convalescent Home	Plymouth County	100	10-30
North End Rehab and Healthcare	Suffolk County	100	<10
Northwood Rehabilitation and Healthcare Center	Middlesex County	123	>30
Norwood Healthcare	Norfolk County	170	>30
Notre Dame Long Term Care Center	Worcester County	123	>30
Oak Knoll Nursing Home	Middlesex County	123	>30
Oakhill Healthcare	Plymouth County	123	>30
Oaks Nursing Home	Bristol County	122	<10
Odd Fellows Home of Worcester	Worcester County	100	>30
Our Lady's Haven Skilled Nursing & Rehabilitative Care	Bristol County	117	>30
Oxford Rehab & Healthcare	Essex County	120	>30
Palm Skilled Nursing Center	Middlesex County	124	>30
Park Avenue Health Center	Middlesex County	89	>30
Park Place Nursing & Rehabilitation Center	Suffolk County	53	10-30
Parkway Health & Rehabilitation Center	Suffolk County	141	>30
Parsons Hill Rehab and Health Care Center	Worcester County	162	>30
Penacook Place	Essex County	160	>30
Phillips Manor Nursing Home	Essex County	29	10-30
Pilgrim Rehabilitation and Skilled Nursing Facility	Essex County	152	>30
Pine Knoll Nursing	Middlesex County	81	>30

		Total	Number of
		Licensed	confirmed
Facility	County	Beds	cases ¹
Pleasant Bay Nursing	Barnstable County	135	>30
Pleasant Street Rest Home	Bristol County	60	10-30
Plymouth Harborside Healthcare	Plymouth County	101	10-30
Poet's Seat	Franklin County	63	10-30
Pope Nursing home	Norfolk County	49	>30
Port Healthcare Center	Essex County	123	<10
Prescott House	Essex County	126	10-30
Presentation Rehabilitation & Skilled Care Center	Suffolk County	122	>30
Queen Anne Nursing Home	Plymouth County	106	>30
Quincy Health & Rehabilitation Center	Norfolk County	126	>30
Recuperative Services Unit - Hebrew Rehabiliation Center	Suffolk County	50	>30
Rehabilitation and Nursing Center at Everett	Middlesex County	183	>30
Renaissance Manor	Hampden County	61	<10
Reservoir Center for Health & Rehab	Middlesex County	144	>30
Revolution Charlwell	Norfolk County	124	>30
Revolution Kimwell	Bristol County	124	>30
River Terrace Rehab and Healthcare Center	Worcester County	82	>30
Riverbend of South Natick	Middlesex County	55	<10
Rivercrest Long Term Care	Middlesex County	42	>30
Royal Braintree Nursing and Rehab	Norfolk County	204	>30
Royal Cape Cod Nursing Center	Barnstable County	99	>30
Royal Meadow View Center	Middlesex County	113	>30
Royal Megansett Nursing Home	Barnstable County	90	<10
Royal Norwell Nursing and Rehabilitation	Plymouth County	86	>30
Royal Nursing, LLC	Barnstable County	121	10-30
Royal Wood Mill Center	Essex County	94	>30
Royal at Wayland Nursing and Rehab Center	Middlesex County	40	>30
Sachem Center for Health & Rehabilitation	Plymouth County	111	>30
Sacred Heart Nursing Home	Bristol County	217	>30
Sancta Maria Nursing Facility	Middlesex County	141	>30

Number of

^{1.} Staff and residents



Nursing Homes, Rest Homes, and Skilled Nursing Facilities With 2+ Known COVID Cases (5/6)

Number of

		ıotai	number of
		Licensed	confirmed
Facility	County	Beds	cases ¹
Sarah Brayton Nursing Center	Bristol County	183	10-30
Saugus Rehab and Nursing	Essex County	80	>30
Seacoast Nursing and Rehab Center	Essex County	142	<10
Serenity Hill Nursing Home	Norfolk County	44	>30
Seven Hills At Groton	Middlesex County	83	<10
Sherrill House	Suffolk County	196	>30
Shrewsbury Nursing & Rehab Center	Worcester County	99	10-30
Skilled Nursing Facility at North Hill	Norfolk County	72	>30
Soldiers' Home Chelsea	Suffolk County	88	>30
Soldiers' Home in Holyoke	Hampden County	247	>30
Somerset Ridge Center	Bristol County	135	<10
South Dennis Healthcare Center	Barnstable County	128	>30
South Shore Rehabilitation	Plymouth County	96	>30
Southbridge Rehabilitation and Health Center	Worcester County	144	10-30
Southeast Health Care Center	Bristol County	171	>30
Southpointe Rehab Center	Bristol County	152	>30
Southwood at Norwell Nursing	Plymouth County	142	10-30
Spaulding Nursing & Therapy Center - Brighton	Suffolk County	123	10-30
St. Camillus Health Center	Worcester County	123	>30
St. Francis Rehab and Nursing Center	Worcester County	137	10-30
St. Joseph Rehabilitation and Nursing	Suffolk County	123	>30
St. Joseph's Manor	Plymouth County	118	>30
St. Mary Health Care Center	Worcester County	172	>30
St. Patrick's Manor	Middlesex County	333	>30
Sterling Village	Worcester County	143	>30
Stone Rehabilitation & Senior Living	Middlesex County	82	>30
Stonehedge Rehab	Suffolk County	79	>30
Sudbury Pine Extended Care	Middlesex County	92	>30
Sunny Acres Nursing and Rehab	Middlesex County	93	10-30
Sutton Hill Center	Essex County	142	>30

		Total	Number of
			confirmed
Facility	County	Beds	cases ¹
The Boston Home	Suffolk County	96	<10
The Brentwood Rehabilitation and Healthcare Center	Essex County	159	>30
The Ellis Nursing and Rehabilitation Center	Norfolk County	191	>30
The Guardian Center	Plymouth County	123	>30
The Highlands	Worcester County	168	>30
The Meadows	Essex County	60	10-30
The Meadows of Central Massachusetts	Worcester County	135	>30
The Newton Wellesley Center for Alzheimers Care	Norfolk County	110	>30
The Pavilion	Barnstable County	82	<10
Thomas Upham House	Norfolk County	42	<10
Timberlyn Heights	Berkshire County	71	<10
Town & Country Health Care Center	Middlesex County	80	10-30
Tremont Rehabilitation	Plymouth County	104	>30
Twin Oaks Rehab	Essex County	101	>30
Vero Health & Rehab of South Hadley	Hampshire County	132	>30
Vero Health and Rehab of Hampden	Hampden County	100	10-30
Vero Health and Rehab of Wilbraham	Hampden County	135	>30
Wachusett Manor	Worcester County	96	>30
Wakefield Center	Middlesex County	149	>30
Walpole Healthcare Nursing Home	Norfolk County	90	>30
Watertown Health Center	Middlesex County	163	>30
Waterview Lodge	Middlesex County	103	>30
Webster Manor Rehabilitation & Health Care Center	Worcester County	135	<10
Webster Park Rehabilitation & Healthcare Center	Plymouth County	110	>30
Wedgemere Healthcare	Bristol County	94	10-30
West Newton HealthCare	Middlesex County	123	>30
West Revere Health Center	Suffolk County	119	>30
West Roxbury Health and Rehab Center	Suffolk County	76	>30
West Side House	Worcester County	91	>30
Westborough Healthcare	Worcester County	117	>30

Staff and residents



Nursing Homes, Rest Homes, and Skilled Nursing Facilities With 2+ Known COVID Cases (6/6)

Facility	County	Total N Licensed o Beds	lumber of confirmed cases ¹
Westfield Center	Hampden County	98	<10
Westford House	Middlesex County	123	>30
Williamstown Commons	Berkshire County	180	>30
Willow Manor	Middlesex County	90	<10

. aomity	Journey	Deas	Cases
Westfield Center	Hampden County	98	<10
Westford House	Middlesex County	123	>30
Williamstown Commons	Berkshire County	180	>30
Willow Manor	Middlesex County	90	<10
Winchester Nursing Center	Middlesex County	121	10-30
Windsor Nursing & Retirement Home	Barnstable County	120	<10
Wingate at Chestnut HIII	Norfolk County	135	>30
Wingate at Harwich	Barnstable County	135	>30
Wingate at Haverhill	Essex County	146	>30
Wingate at Needham	Norfolk County	142	>30
Wingate at Sharon	Norfolk County	66	10-30
Wingate at Silver Lake	Plymouth County	164	>30
Wingate at Weston	Middlesex County	160	>30
Woburn Nursing Center, Inc.	Middlesex County	140	>30
Worcester Health Center	Worcester County	160	>30
Worcester Rehabilitation	Worcester County	160	>30



Assisted Living Residences With 2+ Known COVID

Cases (1/3)

Data collected as of 5/18/2020 8:00am			Number of confirmed	
Facility	County		cases ¹	
Adelaide of Newton Centre	Middlesex County	61	<10	
All American Assisted Living at Hanson	Plymouth County	96	>30	
All American Assisted Living at Raynham	Bristol County	112	<10	
All American Assisted Living at Wareham	Plymouth County	112	<10	
All American Assisted Living at Wrentham	Norfolk County	122	10-30	
Allerton House at Harbor Park	Plymouth County	78	<10	
Allerton House at Proprietors Green	Plymouth County	110	<10	
Allerton House at The Village at Duxbury	Plymouth County	36	10-30	
Armbrook Assisted Living	Hampden County	84	>30	
Artis Senior Living of Reading	Middlesex County	64	<10	
Atria Fairhaven	Bristol County	91	10-30	
Atria Longmeadow Place	Middlesex County	114	10-30	
Atria Maplewood Place	Middlesex County	105	<10	
Atria Marina Place	Norfolk County	130	<10	
Atria Marland Place	Essex County	136	<10	
Atria Woodbriar Place	Barnstable County	149	<10	
Atrium at Faxon Woods	Norfolk County	60	10-30	
Atrium at Veronica Drive	Essex County	62	10-30	
Autumn Glen at Dartmouth	Bristol County	87	<10	
Avita of Needham	Norfolk County	70	10-30	
Bayberry at Emerald Court	Middlesex County	119	<10	
Benchmark Senior Living at Clapboardtree	Norfolk County	115	10-30	
Benchmark Senior Living at Forge Hill	Norfolk County	109	<10	
Benchmark Senior Living at Robbins Brook	Middlesex County	89	<10	
Benchmark Senior Living at The Commons in Lincoln	Middlesex County	81	<10	
Benchmark Senior Living at Woburn	Middlesex County	97	10-30	
Bertram House of Swampscott	Essex County	70	<10	
Billerica Crossings	Middlesex County	78	10-30	
Blaire House at Tewksbury Assisted Living	Middlesex County	35	<10	
Blaire House of Milford	Worcester County	50	<10	

		Maximum Capacity	Number of confirmed
Facility	County		cases ¹
Bridges by EPOCH at Andover	Essex County	72	<10
Bridges by EPOCH at Hingham	Plymouth County	54	<10
Bridges by EPOCH at Pembroke	Plymouth County	54	10-30
Bridges by EPOCH at Sudbury	Middlesex County	54	>30
Bridges by EPOCH at Westford	Middlesex County	56	10-30
Bridges by EPOCH at Westwood	Norfolk County	72	<10
Brigham House	Middlesex County	62	<10
Brightview Arlington	Middlesex County	93	10-30
Brightview Canton	Norfolk County	69	<10
Brightview Concord River	Middlesex County	93	<10
Brightview Danvers	Essex County	84	10-30
Brightview of North Andover	Essex County	123	>30
Brightview Wakefield	Middlesex County	117	<10
Broadview	Worcester County	63	10-30
Brookdale Cape Cod	Barnstable County	118	10-30
Brookdale Cushing Park	Middlesex County	116	10-30
Brookdale Eddy Pond West	Worcester County	111	<10
Brookdale Quincy Bay	Norfolk County	150	<10
Cadbury Commons	Middlesex County	80	>30
Cambridge Homes	Middlesex County	44	<10
Cape Cod Senior Residences at Pocasset	Barnstable County	60	10-30
Carmel Terrace	Middlesex County	76	<10
Carriage House at Lee's Farm	Middlesex County	63	10-30
Chestnut Knoll at Glenmeadow	Hampden County	34	<10
Chestnut Park at Cleveland Circle	Suffolk County	88	10-30
Christopher Heights of Attleboro	Bristol County	81	10-30
Christopher Heights of Belchertown	Hampshire County	95	<10
Christopher Heights of Worcester	Worcester County	80	10-30
Clifton Assisted Living Community	Bristol County	66	<10
Cohen Florence Levine Estates	Suffolk County	69	<10

^{1.} Staff and residents



Assisted Living Residences With 2+ Known COVID

Cases (2/3)

Data collected as of 5/18/2020 8:00am			Number of confirmed	
Facility	County		cases ¹	
Coleman House	Worcester County	22	10-30	
Compass on the Bay	Suffolk County	55	10-30	
Concord Park	Middlesex County	86	<10	
Connemara Senior Living Campello	Plymouth County	109	<10	
Cornerstone at Canton	Norfolk County	92	10-30	
Cornerstone at Milford	Worcester County	90	10-30	
Country Club Heights	Middlesex County	107	>30	
Du Charme Estates Ltd.	Worcester County	18	<10	
East Village Place	Hampden County	77	10-30	
Elizabeth Calsey House	Essex County	14	<10	
Elizabeth Calsey House at Lions Mouth Road	Essex County	26	10-30	
Evans Park at Newton Corner	Middlesex County	115	<10	
Florence & Chafetz Home for Specialized Care	Suffolk County	36	<10	
Forestdale Park Assisted Living	Middlesex County	59	<10	
Gabriel House of Fall River	Bristol County	110	<10	
Gery & Emil Eisenberg Residence	Worcester County	80	10-30	
Glen at Grove Manor	Norfolk County	20	<10	
Goddard House	Norfolk County	119	10-30	
Golden Pond Assisted Living	Middlesex County	173	>30	
Grove Manor Estates	Norfolk County	70	>30	
Hampton Suites at Southgate	Worcester County	117	<10	
Harbor Point at Centerville	Barnstable County	68	<10	
Harriett and Ralph Kaplan Estates	Essex County	133	10-30	
Haverhill Crossings	Essex County	109	10-30	
Hearthstone at Choate	Middlesex County	25	10-30	
Heights Crossing	Plymouth County	107	>30	
Heritage at Framingham	Middlesex County	102	<10	
Heritage Woods	Hampden County	1115	<10	
Herrick House	Essex County	90	10-30	
Heywood Wakefield Commons	Worcester County	80	<10	

John Bertram House Essex County 27 <10			Maximum Capacity	Number of confirmed
Landmark at Monastery Heights Hampden County 120 10-30 Landmark at Ocean View Essex County 91 >30 Laurelwood at The Pinehills Plymouth County 83 <10 Life Care Center of Stoneham Middlesex County 18 <10 Loomis Lakeside at Reeds Landing Hampden County 15 <10 Maplewood at Brewster Barnstable County 153 <10 Maplewood at Weston Middlesex County 106 <10 Mason Wright Assisted Living Hampden County 99 >30 Mason Wright Assisted Living Hampden County 95 10-30 Mason Wright Assisted Living Hampden County 99 >30 Methuen Village at Riverwalk Park Essex County 95 10-30 Neville Place Middlesex County 73 <10 New Horizons at Mariborough Middlesex County 40 <10 New Pond Village Norfolk County 34 <10 New Pond Village Norfolk County 34 <10	Facility	County		cases ¹
Landmark at Ocean View Essex County 91 >30 Laurelwood at The Pinehills Plymouth County 83 <10	John Bertram House	Essex County	27	<10
Laurelwood at The Pinehills Plymouth County 83 <10 Life Care Center of Stoneham Middlesex County 18 <10	Landmark at Monastery Heights	Hampden County	120	10-30
Life Care Center of Stoneham Middlesex County 18 <10 Loomis Lakeside at Reeds Landing Hampden County 15 <10	Landmark at Ocean View	Essex County	91	>30
Loomis Lakeside at Reeds Landing Hampden County 15 < <10 Maplewood at Brewster Barnstable County 153 < <10 Maplewood at Weston Middlesex County 130 10-30 Marguerite's House Essex County 106 < <10 Mason Wright Assisted Living Hampden County 99 > <30 Methuen Village at Riverwalk Park Essex County 73 < <10 Neville Place Middlesex County 40 < <10 New Horizons at Choate Middlesex County 40 < <10 New Horizons at Marlborough Middlesex County 200 < <10 New Pond Village Norfolk County 34 < <10 New Bridge on the Charles Norfolk County 34 < <10 Notre Dame du Lac Worcester County 166 > <30 Orchard Hill Middlesex County 80 10-30 Orchard Valley of Wilbraham Hampden County 70 > <30 Plymouth Crossings Plymouth County 70 > <30 Putnam Farm at Danvers Essex County 66 10-30 Robbie's Place Middlesex County 68 < <10 Ruggles Assisted Living Suffolk County 34 < <10 Ruggles Assisted Living Suffolk County 34 < <10 Ruggles Assisted Living Suffolk County 34 < <10 Ruggles Assisted Living Suffolk County 39 < <10 Ruggles Assisted Living Suffolk County 39 < <10 Ruggles Assisted Living Suffolk County 39 < <10 Rugdlesex County 68 < <10 Ruggles Assisted Living Suffolk County 43 < <10 Rugdles Assisted Living Suffolk County 43 < <10 Rugdles Assisted Living Suffolk County 40 10-30 Seasons of Danvers Essex County 40 10-30	Laurelwood at The Pinehills	Plymouth County	83	<10
Maplewood at Brewster Barnstable County 153 <10 Maplewood at Weston Middlesex County 130 10-30 Marguerite's House Essex County 106 <10	Life Care Center of Stoneham	Middlesex County	18	<10
Maplewood at Weston Middlesex County 130 10-30 Marguerite's House Essex County 106 <10	Loomis Lakeside at Reeds Landing	Hampden County	15	<10
Marguerite's House Essex County 106 <10 Mason Wright Assisted Living Hampden County 99 >30 Methuen Village at Riverwalk Park Essex County 95 10-30 Neville Place Middlesex County 73 <10	Maplewood at Brewster	Barnstable County	153	<10
Mason Wright Assisted Living Hampden County 99 >30 Methuen Village at Riverwalk Park Essex County 95 10-30 Neville Place Middlesex County 73 <10	Maplewood at Weston	Middlesex County	130	10-30
Methuen Village at Riverwalk Park Essex County 95 10-30 Neville Place Middlesex County 73 <10	Marguerite's House	Essex County	106	<10
Neville Place Middlesex County 73 <10 New Horizons at Choate Middlesex County 40 <10	Mason Wright Assisted Living	Hampden County	99	>30
New Horizons at Choate Middlesex County 40 <10 New Horizons at Marlborough Middlesex County 200 <10 New Pond Village Norfolk County 34 <10 NewBridge on the Charles Norfolk County 94 <10 Notre Dame du Lac Worcester County 166 >30 Orchard Hill Middlesex County 80 10-30 Orchard Valley of Wilbraham Hampden County 66 <10 Plymouth Crossings Plymouth County 70 >30 Providence House Suffolk County 139 >30 Putnam Farm at Danvers Essex County 84 >30 RiverCourt Residences Middlesex County 84 >30 Robbie's Place Middlesex County 84 >30 Robbie's Place Middlesex County 84 >30 Ruggles Assisted Living Suffolk County 39 Ruth's House Hampden County 68 <10 Ruth's House Hampden County 43 <10 Ruth's House Hampden County 82 <10 Scandinavian Living Center Middlesex County 40 10-30 Seasons of Danvers Essex County 40 10-30	Methuen Village at Riverwalk Park	Essex County	95	10-30
New Horizons at Marlborough Middlesex County 200 <10 New Pond Village Norfolk County 34 <10	Neville Place	Middlesex County	73	<10
New Pond Village Norfolk County 34 <10 NewBridge on the Charles Norfolk County 94 <10	New Horizons at Choate	Middlesex County	40	<10
NewBridge on the Charles Norfolk County 94 <10 Notre Dame du Lac Worcester County 166 >30 Orchard Hill Middlesex County 80 10-30 Orchard Valley of Wilbraham Hampden County 66 <10 Plymouth Crossings Plymouth County 70 >30 Providence House Suffolk County 139 >30 Putnam Farm at Danvers Essex County 84 >30 RiverCourt Residences Middlesex County 66 10-30 Robbie's Place Middlesex County 84 >30 Rogerson House Suffolk County 22 <10 Rogerson House Suffolk County 43 <10 Ruth's House Hampden County 82 <10 Scandinavian Living Center Middlesex County 40 10-30 Seasons of Danvers Essex County 55 <10	New Horizons at Marlborough	Middlesex County	200	<10
Notre Dame du Lac Worcester County 166 >30 Orchard Hill Middlesex County 80 10-30 Orchard Valley of Wilbraham Hampden County 66 <10	New Pond Village	Norfolk County	34	<10
Orchard Hill Middlesex County 80 10-30 Orchard Valley of Wilbraham Hampden County 66 <10	NewBridge on the Charles	Norfolk County	94	<10
Orchard Valley of Wilbraham Hampden County 66 <10 Plymouth Crossings Plymouth County 70 >30 Providence House Suffolk County 139 >30 Putnam Farm at Danvers Essex County 84 >30 RiverCourt Residences Middlesex County 66 10-30 Robbie's Place Middlesex County 22 <10 Rogerson House Suffolk County 68 <10 Ruggles Assisted Living Suffolk County 43 <10 Ruth's House Hampden County 82 <10 Scandinavian Living Center Middlesex County 40 10-30 Seasons of Danvers Essex County 55 <10	Notre Dame du Lac	Worcester County	166	>30
Plymouth Crossings Plymouth County 70 >30 Providence House Suffolk County 139 >30 Putnam Farm at Danvers Essex County 84 >30 RiverCourt Residences Middlesex County 66 10-30 Robbie's Place Middlesex County 22 <10	Orchard Hill	Middlesex County	80	10-30
Providence House Suffolk County 139 >30 Putnam Farm at Danvers Essex County 84 >30 RiverCourt Residences Middlesex County 66 10-30 Robbie's Place Middlesex County 22 <10	Orchard Valley of Wilbraham	Hampden County	66	<10
Putnam Farm at Danvers Essex County 84 >30 RiverCourt Residences Middlesex County 66 10-30 Robbie's Place Middlesex County 22 <10	Plymouth Crossings	Plymouth County	70	>30
RiverCourt Residences Middlesex County 66 10-30 Robbie's Place Middlesex County 22 <10 Rogerson House Suffolk County 68 <10 Ruggles Assisted Living Suffolk County 43 <10 Ruth's House Hampden County 82 <10 Scandinavian Living Center Middlesex County 40 10-30 Seasons of Danvers Essex County 55 <10	Providence House	Suffolk County	139	>30
Robbie's Place Middlesex County 22 <10 Rogerson House Suffolk County 68 <10	Putnam Farm at Danvers	Essex County	84	>30
Rogerson HouseSuffolk County68<10Ruggles Assisted LivingSuffolk County43<10	RiverCourt Residences	Middlesex County	66	10-30
Ruggles Assisted LivingSuffolk County43<10Ruth's HouseHampden County82<10	Robbie's Place	Middlesex County	22	<10
Ruth's HouseHampden County82<10Scandinavian Living CenterMiddlesex County4010-30Seasons of DanversEssex County55<10	Rogerson House	Suffolk County	68	<10
Scandinavian Living Center Middlesex County 40 10-30 Seasons of Danvers Essex County 55 <10	Ruggles Assisted Living	Suffolk County	43	<10
Seasons of Danvers Essex County 55 <10	Ruth's House	Hampden County	82	<10
200000000000000000000000000000000000000	Scandinavian Living Center	Middlesex County	40	10-30
Springhouse Suffolk County 85 10-30	Seasons of Danvers	Essex County	55	<10
	Springhouse	Suffolk County	85	10-30

^{1.} Staff and residents



Assisted Living Residences With 2+ Known COVID

Maximum Number of

Cases (3/3)

Data collected as of 5/18/2020 8:00am		Maximum Capacity	confirmed
Facility	County		cases ¹
Stafford Hill Assisted Living	Plymouth County	89	10-30
Standish Village at Lower Mills	Suffolk County	108	>30
Stone Hill at Andover	Essex County	109	<10
Sunrise at Gardner Park	Essex County	62	<10
Sunrise of Arlington	Middlesex County	95	>30
Sunrise of Braintree	Norfolk County	79	10-30
Sunrise of Burlington	Middlesex County	126	10-30
Sunrise of Leominster	Worcester County	85	<10
Sunrise of Lynnfield	Essex County	94	10-30
Sunrise of Norwood	Norfolk County	88	10-30
Sunrise of Wayland	Middlesex County	74	10-30
Sunrise of Weston	Middlesex County	34	<10
Susan Bailis Assisted Living Community	Suffolk County	136	<10
Tatnuck Park at Worcester	Worcester County	83	<10
The Arbors at Stoneham	Middlesex County	89	10-30
The Arbors at Stoughton	Norfolk County	91	>30
The Arbors at Taunton	Bristol County	87	>30
The Arbors at Westfield	Hampden County	90	10-30
The Branches of Framingham	Middlesex County	104	<10
The Branches of Marlboro	Middlesex County	104	10-30
The Branches of North Attleboro	Bristol County	104	<10
The Falls at Cordingly Dam	Middlesex County	93	>30
The Gables at Winchester	Middlesex County	141	<10
The Inn at Silver Lake	Plymouth County	93	10-30
The Linden at Danvers	Essex County	116	<10
The Linden at Dedham	Norfolk County	113	<10
The Parc at Harbor View Senior Living	Suffolk County	73	<10
The Reserve at East Longmeadow	Hampden County	126	<10
The Residence at Five Corners	Bristol County	90	<10
The Residence at Melrose Station	Middlesex County	92	<10

		Maximum Capacity	Number of confirmed
Facility	County		cases ¹
The Residence at Pearl Street	Middlesex County	89	10-30
The Residence at Vinnin Square	Essex County	88	<10
The Rubin Home Assisted Living	Essex County	16	<10
The Saab Residence	Middlesex County	62	10-30
The Woodlands Inn at Edgewood	Essex County	40	<10
Traditions of Wayland	Middlesex County	81	10-30
Village at Willow Crossings	Bristol County	118	>30
Waltham Crossings	Middlesex County	112	>30
Waterstone at Wellesley	Norfolk County	52	<10
White Oak Cottages	Norfolk County	24	<10
Whitney Place at Natick	Middlesex County	106	10-30
Whitney Place at Northborough	Worcester County	83	<10
Whitney Place at Northbridge	Worcester County	30	<10
Whitney Place at Sharon	Norfolk County	91	10-30
Windrose at Weymouth	Norfolk County	53	10-30
Windrose at Woburn	Middlesex County	33	10-30
Windsor Place of Wilmington	Middlesex County	101	10-30
Wingate Residences at Boylston Place	Norfolk County	48	<10
Wingate Residences at Haverhill	Essex County	69	10-30
Wingate Residences at Needham	Norfolk County	101	>30
Wood Haven Senior Living	Middlesex County	58	10-30
Youville House Assisted Living Residence, Inc.	Middlesex County	143	10-30
Youville Place	Middlesex County	101	>30
Zelma Lacey House	Suffolk County	83	<10

^{1.} Staff and residents



Day before

Today

Daily nursing home, rest home, assisted living residence and EHS testing program

Mobile Testing Program Key Metrics

			yesterday	resterday	(planned)
Mobile on-site testing for NH, RH, and ALRs EMS on-site testing at EHS facilities ¹		Daily facilities visited	11	0	6
		Total facilities visited to date	710	710	716
		Total unique facilities visited ¹	408	408	413
	I, and ALRs	Daily tests completed	955	0	711
		Total tests completed to date	44,453	44,453	45,164
		Daily facilities visited	16	3	
	I otal facilities visited to	Total facilities visited to date	1,503	1,506	
	_	Daily tests completed	109	24	
	Total tests completed to date	23,236	23,260		

¹ Data from prior days may change due to adjustments for data quality and data consistency



PPE Distribution by Recipient Type and Geography

PPE	Distr	ibution
Sun	nmary	_
By E	Entity	Type

PPE Distribution

Summary – By Region

Cumulative PPE distribution as of May 17, 2020 at 9:00am	N95s/KN95s	Masks	Gowns	Gloves	Ventilators
Nursing home/Senior living	347,045	777,700	78,499	705,000	-
Hospital	249,240	217,200	47,106	177,700	675
Community health center	68,610	92,050	11,609	82,500	-
Local Municipalities (e.g. Fire, Police, Public EMS)	289,968	369,296	144,077	1,328,122	-
Public safety (30-day supply)	167,325	-	-	-	-
EMS (Private)	35,020	38,300	2,388	52,400	-
Local BOH	13,025	41,100	1,166	49,000	-
State agency	82,795	394,086	73,906	2,094,080	-
Other (e.g. home and pediatric care)	200,439	959,648	96,217	1,922,892	-
Total distributions	1,453,467	2,889,380	454,968	6,411,694	675
Southeastern Massachusetts	305,519	602,235	99,129	1,069,508	79
Metro West	365,359	600,732	86,957	836,402	136
Western Massachusetts	221,413	427,997	67,879	421,530	60
Central Massachusetts	188,900	361,417	58,625	886,250	79
Metro Boston	130,981	202,200	36,646	614,992	204
Northeastern Massachusetts	163,473	314,363	34,474	539,532	117
State agency	77,822	380,436	71,258	2,043,480	-
Total distributions	1,453,467	2,889,380	454,968	6,411,694	675



PPE Distribution by Recipient Type and Geography

Region	Entity	N95s/KN95s	Masks	Gowns	Gloves	Ventilators	Region	Entity	N95s/KN95s	Masks	Gowns	Gloves	Ventilators
Massachusetts	Nursing home/Senior living	347,045	777,700	78,499	705,000	-	Central	Nursing home/Senior living	46,900	115,000	8,069	102,200	-
	Hospital	249,240	217,200	47,106	177,700	675	Massachusetts	Hospital	23,120	11,600	4,866	2,200	79
	Community health center	68,610	92,050	11,609	82,500	-	Massachasetts	Community health center	9,980	26,200	1,638	16,000	-
	Local municilapities ¹	289,968	369,296	144,077	1,328,122	-	Local municilapities ¹		59,015	50,934	28,554	238,650	
	Public safety (30 day supply)	167,325	-	-	-	-		Public safety (30 day supply)	14,450	-	-	. <u>-</u>	
	EMS (Private)	35,020	38,300	2,388	52,400	-		EMS (Private)	3,800	3,300	900	5,000	
	Local BOH	13,025	41,100	1,166	49,000	-		Local BOH	1,700	7,000	90	11,000	-
	State agency	82,795	394,086	73,906	2,094,080	-		State agency	-	2,300	-	400	-
	Other (e.g. home and pediatric care)	200,439	959,648	96,217	1,922,892	-		Other (e.g. home and pediatric care)	29,935	145,083	14,508	510,800	-
	Total	1,453,467	2,889,380	454,968	6,411,694	675		Total	188,900	361,417	58,625	886,250	79
Southeastern	Nursing home/Senior living	85,100	171,500	22,476	223,600	-	Metro Boston Nursing home/Senior living	Nursing home/Senior living	21,050	62,950	5,246	36,300	-
Massachusetts	Hospital	58,500	42,800	11,240	55,000	79		Hospital	39,110	38,300	9,580	89,700	204
	Community health center	11,150	17,400	285	11,200	-		Community health center	9,960	16,700	3,030	20,900	-
	Local municilapities ¹	56,456	87,755	35,412	269,020	-		Local municilapities ¹	31,676	19,200	12,970	261,120	-
	Public safety (30 day supply)	37,800	-	-	-	-		Public safety (30 day supply)	6,455	-	-		-
	EMS (Private)	3,860	4,600	186	8,000	-		EMS (Private)	5,000	-	-		-
	Local BOH	1,140	6,000	396	14,000	-		Local BOH	3,720	1,000	300	6,000	-
	State agency	1,770	4,200	800	12,100	-		State agency	1,200	1,050	108	22,400	_
	Other (e.g. home and pediatric care)	49,743	267,980	28,334	476,588	-	Other (e.g. home and	Other (e.g. home and pediatric care)	12,810	63,000	5,412	178,572	_
	Total	305,519	602,235	99,129	1,069,508	79		Total	130,981	202,200	36,646	614,992	204
Metro West	Nursing home/Senior living	97,290	182,000	17,680	154,700	-	Northeastern	Nursing home/Senior living	44,505	111,900	9,786	101,800	-
	Hospital	62,620	29,400	9,174	19,200	136	Massachusetts Hospital Community health center	29,730	32,800	2,242	11,600	117	
	Community health center	28,000	14,350	4,554	14,000			Community health center	2,640	3,300	396	5,000	
	Local municilapities ¹	59,810	83,152	25,428	176,852	<u>-</u>		Local municilapities ¹	27,113	45,558	13,201	233,300	
	Public safety (30 day supply)	42,785	-	-	-	<u>-</u>		Public safety (30 day supply)	32,820	-	-		
	EMS (Private)	11,320	16,600			<u>-</u>		EMS (Private)	2,000	6,900	120		
	Local BOH	1,560	11,500		0,000			Local BOH	2,220	6,000	80	7,000	
	State agency	2,003	3,800	1,590	15,500	-		State agency	-	-	-	· -	
	Other (e.g. home and pediatric care)	59,971	259,930	28,291	446,150			Other (e.g. home and pediatric care)	22,445	107,905	8,649	170,632	
	Total	365,359	600,732	86,957	836,402	136		Total	163,473	314,363	34,474	539,532	117
Western	Nursing home/Senior living	52,200	134,350		86,400		State agency	Nursing home/Senior living	-			<u> </u>	
Massachusetts	Hospital	36,160	62,300	10,004	-	60		Hospital	-	-	-	· -	-
	Community health center	6,880	14,100	1,706		-		Community health center	-	-	-	· -	-
	Local municilapities ¹	55,898	82,697	28,512	149,180	-		Local municilapities ¹	-	-	-	· -	-
	Public safety (30 day supply)	33,015	-	-	-	-		Public safety (30 day supply)	-	-	-	-	-
	EMS (Private)	9,040	6,900			<u>-</u>		EMS (Private)	-	-	-	<u>-</u>	
	Local BOH	2,685	9,600	300	5,000	<u>-</u>		Local BOH	-	-	-	· -	
	State agency	-	2,300		200	-		State agency	77,822	380,436	71,258	2,043,480	-
	Other (e.g. home and pediatric care)	25,535	115,750	11,023	140,150	_		Other (e.g. home and pediatric care)	-	-	-	<u>-</u>	
	Total	221,413	427,997	67,879	421,530	60		Total	77,822	380,436	71,258	2,043,480	- 31



Department of Corrections on-site testing program

Data as of 5/15/2020 2:00pm

Facility	Population	Positives	Negatives	Inconclusive	Total
Mobile Testing at Massachusetts Correctional Institution – Framingham (MCI-F)	MCI-F inmates	37	64	6	107
	Southern Middlesex Correctional Center (SMCC) inmates	0	40	1	41
	Department of Corrections Staff	2	109	0	111
	Wellpath Staff	1	8	0	9
Mobile Testing at MA Treatment Center (MTC)	MTC Civil and State Inmates	73	360	31	464
	Department of Corrections Staff	5	217	0	222
	Wellpath Staff	0	13	0	13
	Bridgewater State Hospital /CCRS Staff	1	37	0	38
Mobile Testing at Massachusetts Correctional Institution – Shirley (MCI-S)	MCI-S Inmates	91	742	0	833
	Department of Corrections Staff	6	295	0	301
	Wellpath Staff	0	20	0	20
Mobile Testing at MA Treatment Center (MTC)	OCCC Proper Inmates	0	592	0	592
	ISOU/RU Patients at OCCC	1	29	0	30
	Bridgewater State Hospital Civil Commit Patients	1	72	2	75
	OCCC-Minimum Security Inmates	0	84	0	84
	Department of Corrections Staff	2	65	0	67
	Wellpath Staff	0	10	0	10
	Bridgewater State Hospital /CCRS Staff	0	39	1	40