

## **Dashboard of Public Health Indicators**

Starting on May 18, the COVID-19 Command Center will give updates on six key public health indicators. Before and during reopening, these metrics must continue to show progress.

Below is the status as of May 18, 2020 Status will be updated as metrics indicate.

Indicator	Measure	Status
1	COVID-19 positive test rate	
2	Number of individuals who died from COVID-19	
3	Number of patients with COVID-19 in hospitals	
4	Healthcare system readiness	
5	Testing capacity	
6	Contact tracing capabilities	

Legend

- Positive trend
- In progress
- Negative trend

Newly Reported Cases Today

1,114

Newly Reported Deaths Today

82

New Tests Reported Today

11,533

**Confirmed Cases** 

90,084

Deaths of Confirmed COVID-19 Cases

6,148

Total Tests Performed

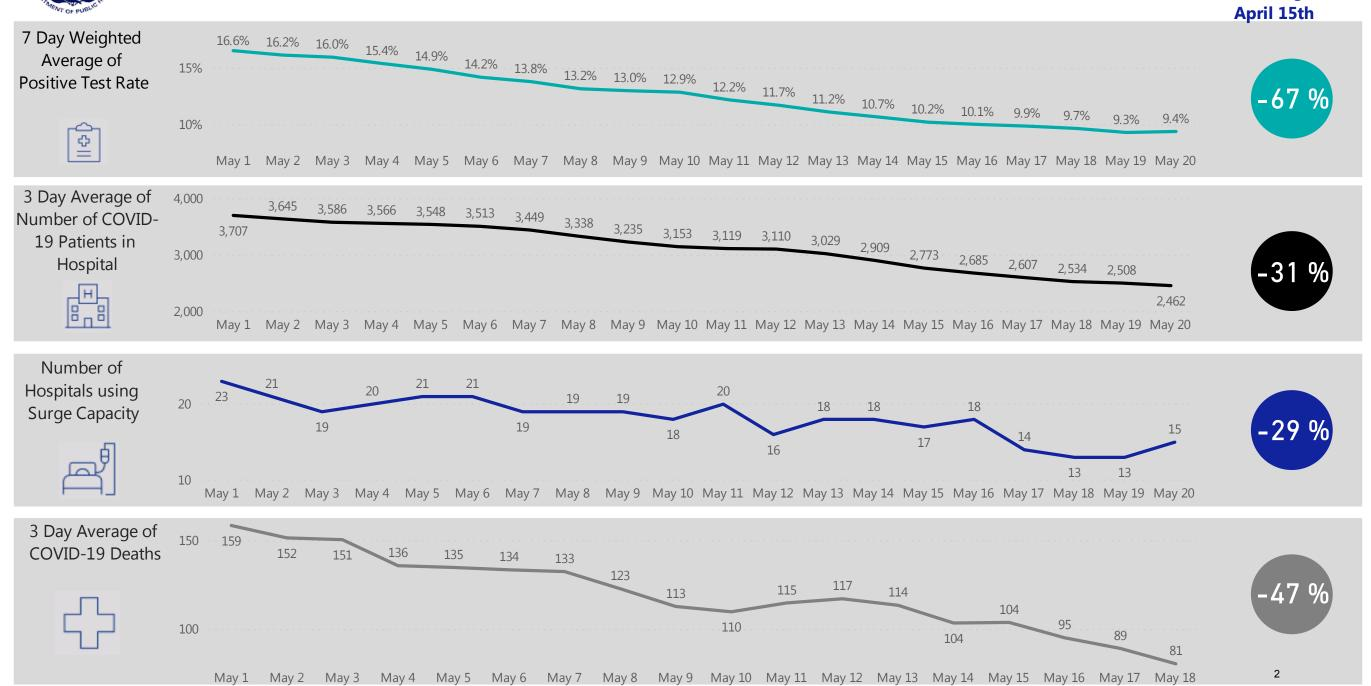
501,486

1



Dashboard of Public Health Indicators

Percent Change Since
April 15th



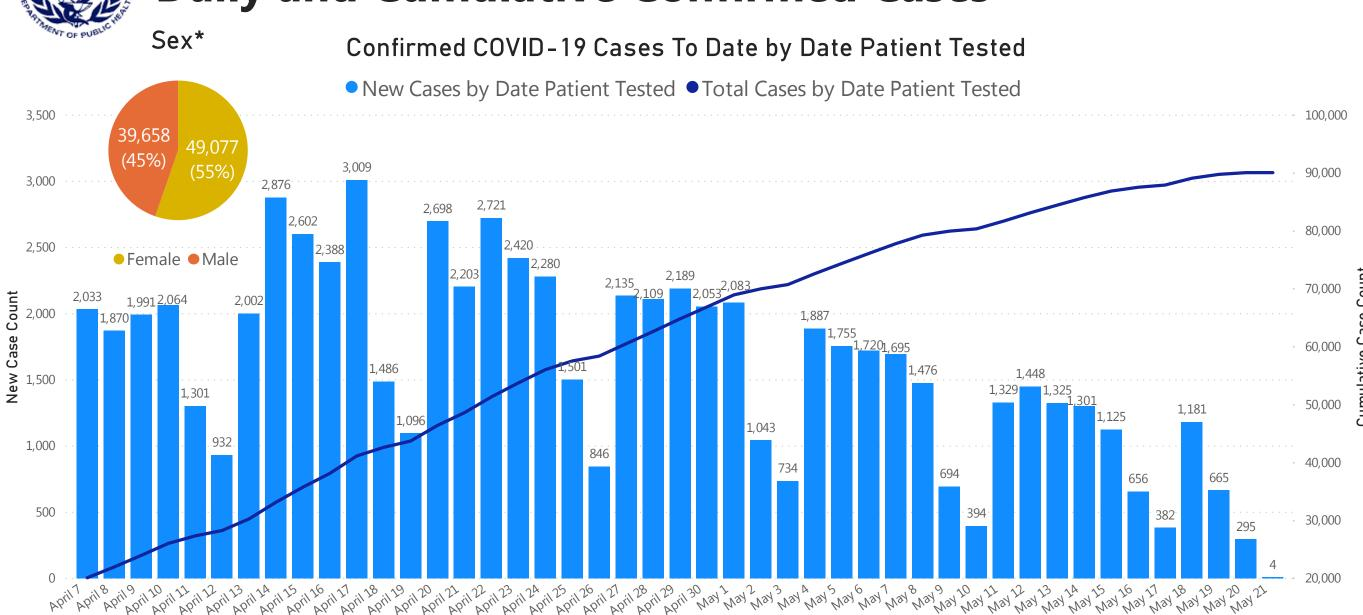


## **Table of Contents**

Daily and Cumulative Confirmed Cases	Page 4
Daily and Cumulative Confirmed Cases  Testing by Date  Cases and Case Growth by County  Prevalence by County	Page 5
Cases and Case Growth by County	Page 6
Prevalence by County	Page 7
Daily and Cumulative COVID-19 Hospitalizations	Page 8
Daily and Cumulative Deaths	
Cases and Case Rate by Age Group	Page 10
Hospitalizations & Hospitalization Rate by Age Group	Page 11
Hospitalizations & Hospitalization Rate by Age Group  Deaths and Death Rate by Age Group  Deaths and Death Rate by County	Page 12
Deaths and Death Rate by County	Page 13
Deaths by Sex, Previous Hospitalization, & Underlying Conditions	Page 14
Cases, Hospitalizations, & Deaths by Race/Ethnicity	Page 1
COVID-19 Cases in Long-Term Care (LTC) Facilities	Page 16
Total Hospital Capacity by Region	
COVID Patient Census by Hospital	Page 18
Nursing Homes, Rest Homes, and Skilled Nursing Facilities with 2+ Known COVID Cases	Page 20
Assisted Living Residences with 2+ Known COVID Cases	Page 20
Daily Nursing Home, Rest Home, Assisted Living Residence and EHS Testing ProgramProgram	Page 2
PPE Distribution by Recipient Type and Geography	Page 3
Department of Corrections on-site testing program	



## **Daily and Cumulative Confirmed Cases**



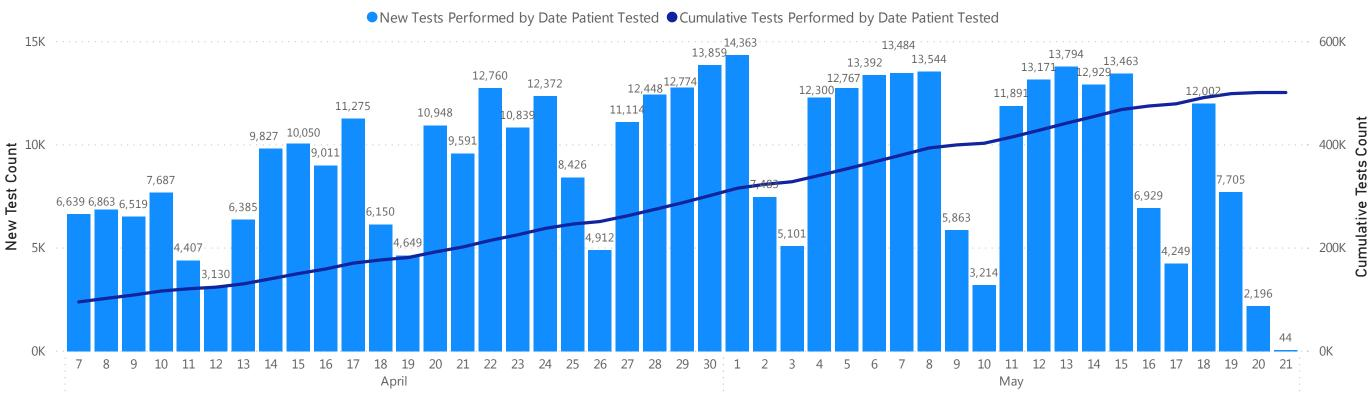
Data Sources: COVID-19 Data provided by the Bureau of Infectious Disease and Laboratory Sciences; Tables and Figures created by the Office of Population Health.

Note: all data are current as of 10:00am on the date at the top of the page; \*Excludes unknown values. Data previously shown according to date report received; data now presented according to date the patient was tested. Due to lag in reporting by laboratories, counts for most recent dates are likely to be incomplete.

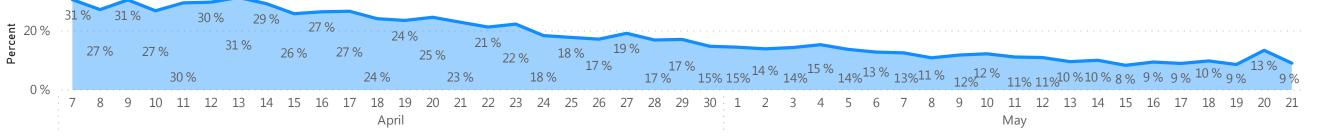


## **Testing by Date**

#### Number of Tests Performed by Date Patient Tested



Percent of Tests\* that are Positive by Date Patient Tested



Data Sources: COVID-19 Data provided by the Bureau of Infectious Disease and Laboratory Sciences; Tables and Figures created by the Office of Population Health.

Note: all data are current as of 10:00am on the date at the top of the page. Data previously shown according to date report received; data now presented according to date the patient was tested.

Due to lag in reporting by laboratories, counts for most recent dates are likely to be incomplete.

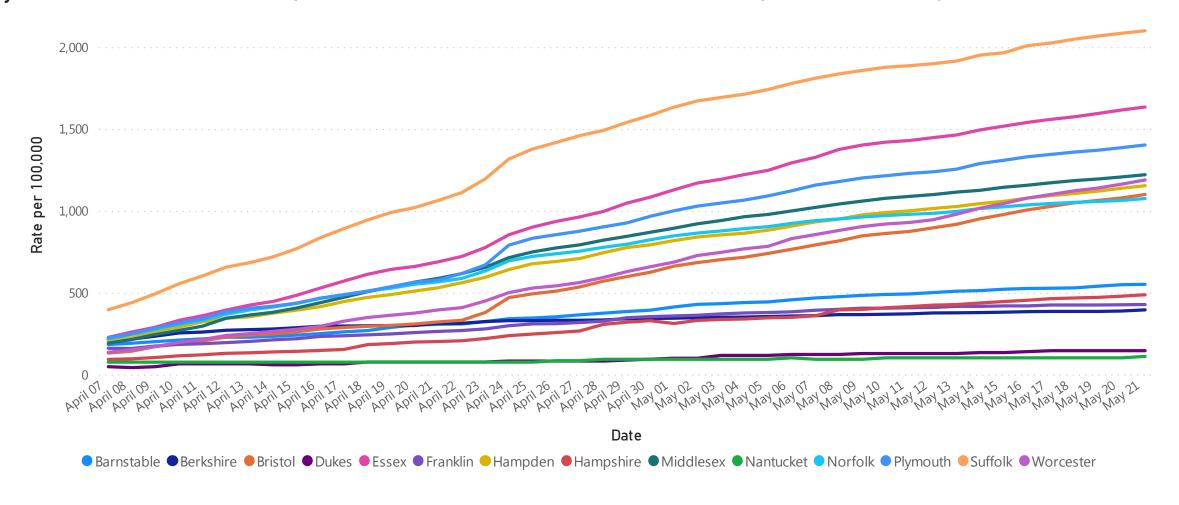


## Cases and Case Growth by County

#### Count by County

	<b>.</b>
County	Count
Middlesex	19,930
Suffolk	17,089
Essex	13,063
Worcester	9,997
Norfolk	7,691
Plymouth	7,366
Bristol	6,286
Hampden	5,492
Barnstable	1,202
Hampshire	806
Berkshire	509
Franklin	310
Unknown	304
Dukes	26
Nantucket	13
Total	90,084

Rate (per 100,000) of Confirmed COVID-19 Cases by Date and County



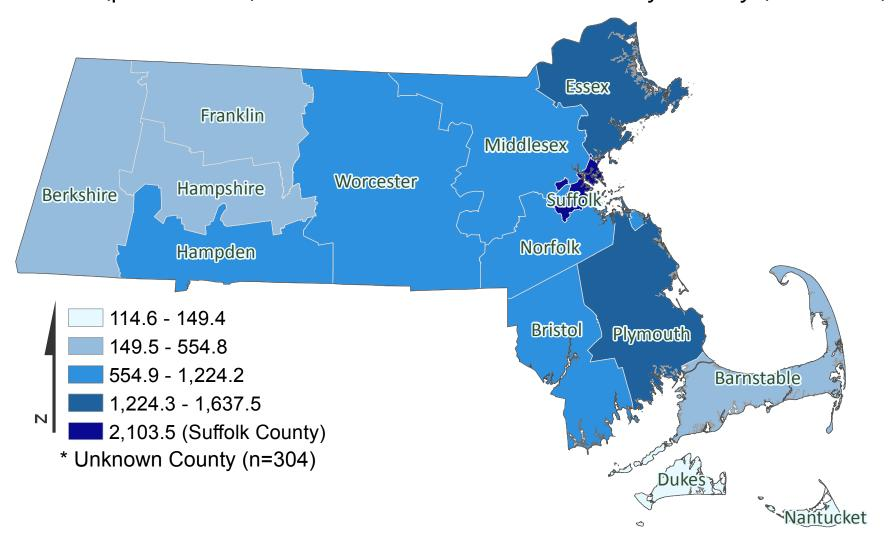
Data Sources: COVID-19 Data provided by the Bureau of Infectious Disease and Laboratory Sciences; County Population Estimates 2011-2018: Small Area Population Estimates 2011-2020, version 2018, Massachusetts Department of Public Health, Bureau of Environmental Health; Tables and Figures created by the Office of Population Health.

Note: all data are cumulative and current as of 10:00am on the date at the top of the page.



## Massachusetts Department of Public Health COVID-19 Dashboard - Thursday, May 21, 2020 **Prevalence by County**

Rate (per 100,000) of Confirmed COVID-19 Cases by County (n=90,084)\*

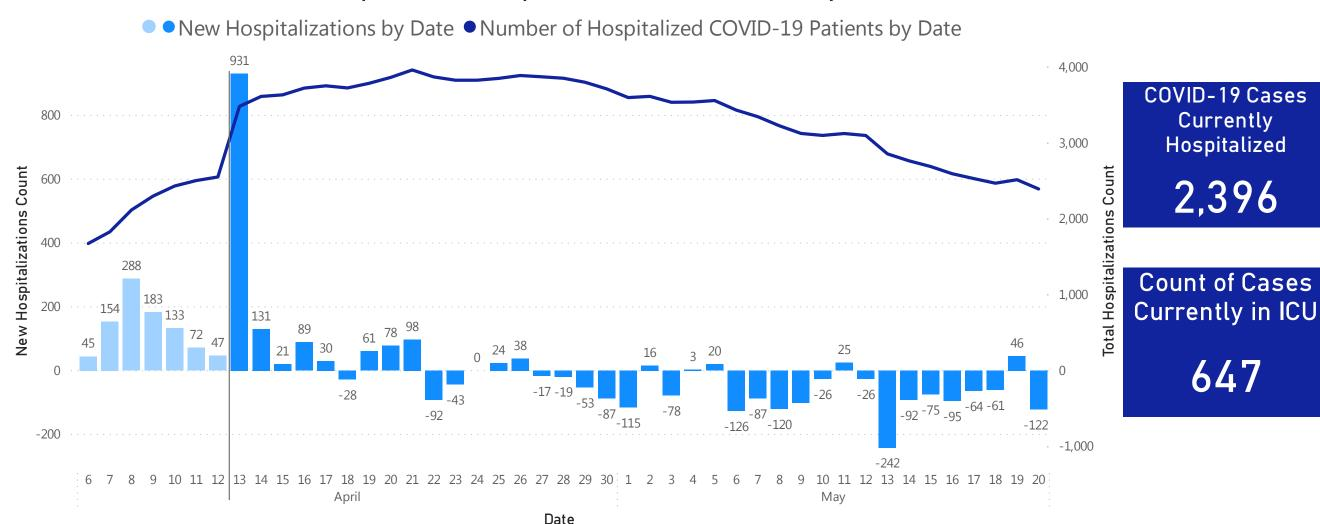


Data Sources: COVID-19 Data provided by the Bureau of Infectious Disease and Laboratory Sciences; Map created by the Office of Population Health; County Population Estimates 2011-2018: Small Area Population Estimates 2011-2020, version 2018, Massachusetts Department of Public Health, Bureau of Environmental Health; Note: All data are cumulative and current as of 10:00 am on the date at the top of the page.



## Daily and Cumulative COVID-19 Hospitalizations

#### Patients Reported as Hospitalized\* with COVID-19 by Date



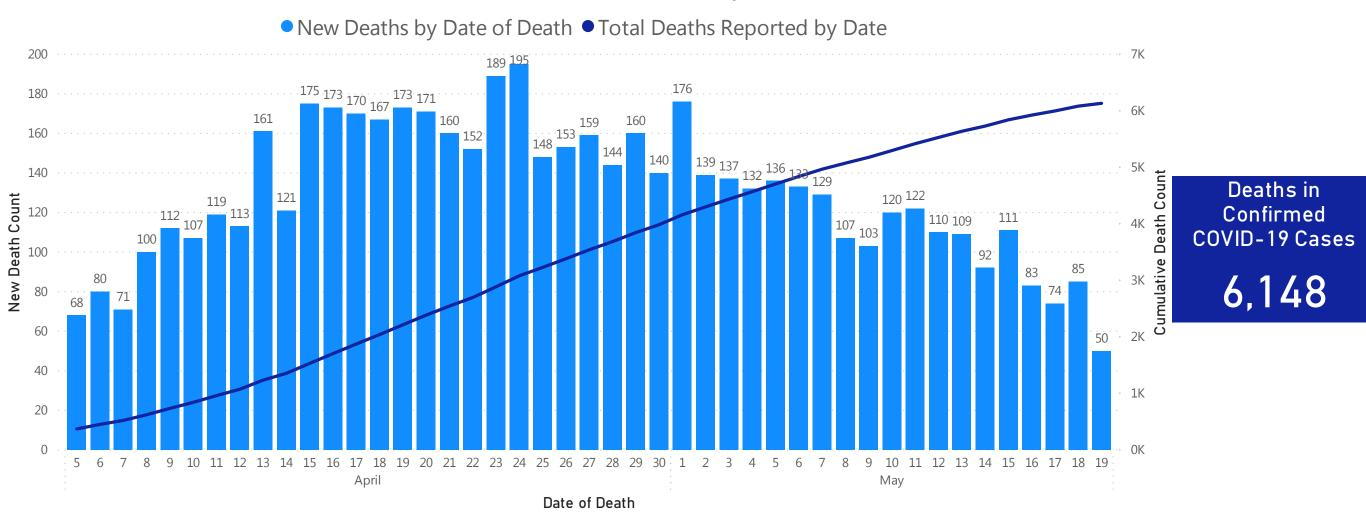
Data Sources: COVID-19 Data provided by the Bureau of Infectious Disease and Laboratory Sciences and MDPH survey of hospitals (hospital survey data are self-reported); Tables and Figures created by the Office of Population Health.

Notes: data are current as of 12:00pm on the date at the top of the page; \*prior to 4/13 only confirmed cases were included in the hospitalization count data (light blue bars); starting 4/13 both confirmed and suspected cases are included (dark blue bars).



## **Daily and Cumulative Deaths**

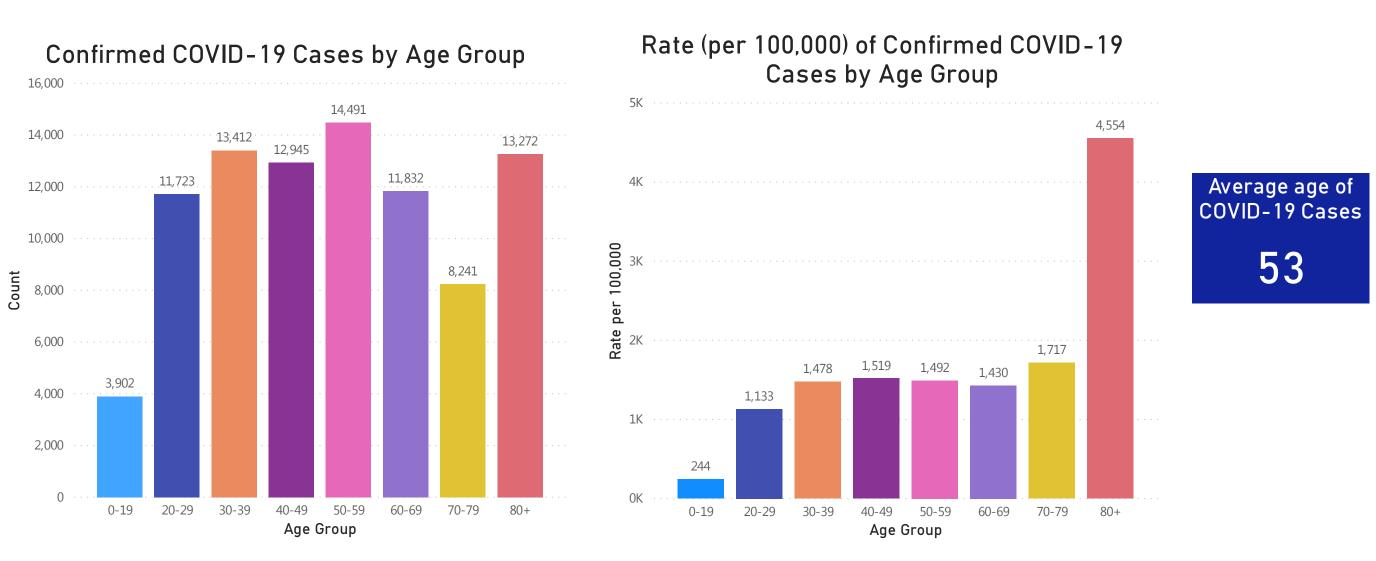
Deaths\* in Confirmed COVID-19 Cases by Date of Death



Data Sources: COVID-19 Data provided by the Bureau of Infectious Disease and Laboratory Sciences and the Registry of Vital Records and Statistics; Tables and Figures created by the Office of Population Health Note: all data are current as of 10:00am on the date at the top of the page; \*Counts on the trend chart do not match total number of deaths reported, as there is a several day lag in reporting by date of death.



## Cases and Case Rate by Age Group

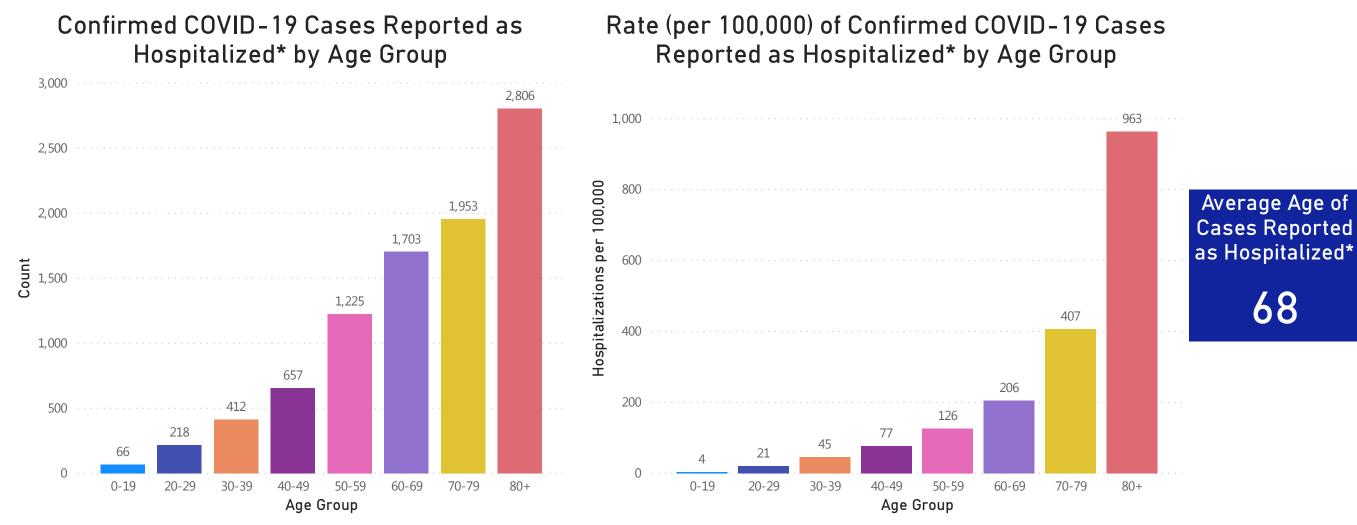


Data Sources: COVID-19 Data provided by the Bureau of Infectious Disease and Laboratory Sciences, Population Estimates 2011-2018: Small Area Population Estimates 2011-2020, version 2018; Tables and Figures created by the Office of Population Health. 10

Note: all data are cumulative and current as of 10:00am on the date at the top of the page



## Hospitalizations & Hospitalization Rate by Age Group

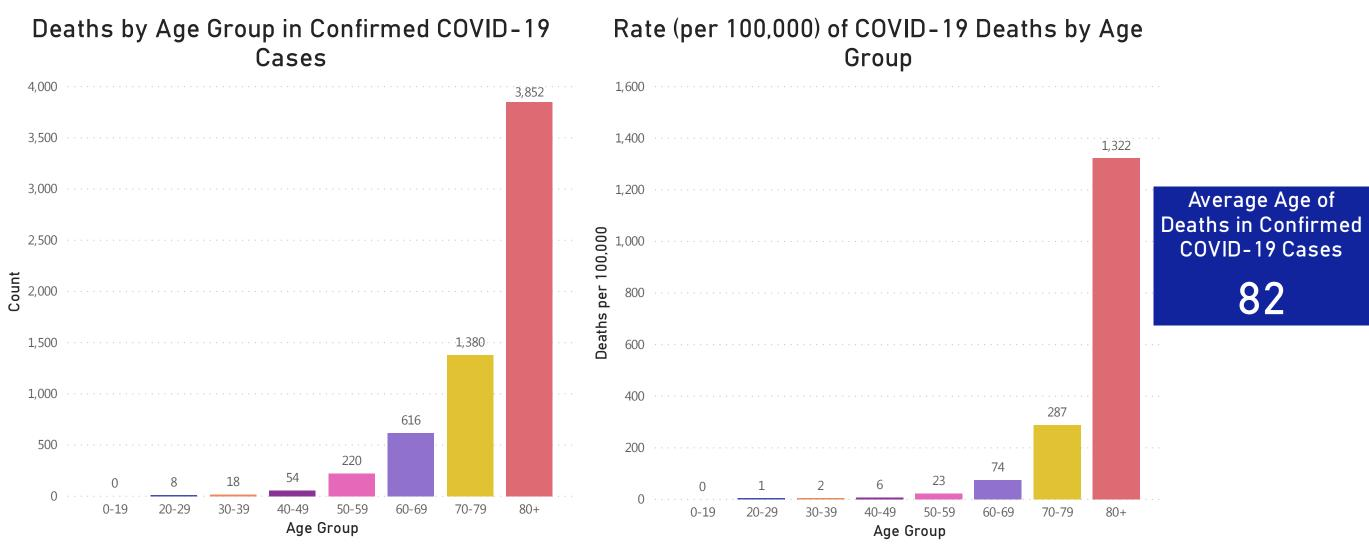


Data Sources: COVID-19 Data provided by the Bureau of Infectious Disease and Laboratory Sciences; Population Estimates 2011-2018: Small Area Population Estimates 2011-2020, version 2018; ; Tables and Figures created by the Office of Population Health.

Notes: all data are cumulative and current as of 10:00am on the date at the top of the page; \*Hospitalization refers to status at any point in time, not necessarily the current status of the patient, demographic data on hospitalized patients collected retrospectively; analysis does not include all hospitalized patients and may not add up to data totals from hospital surveys



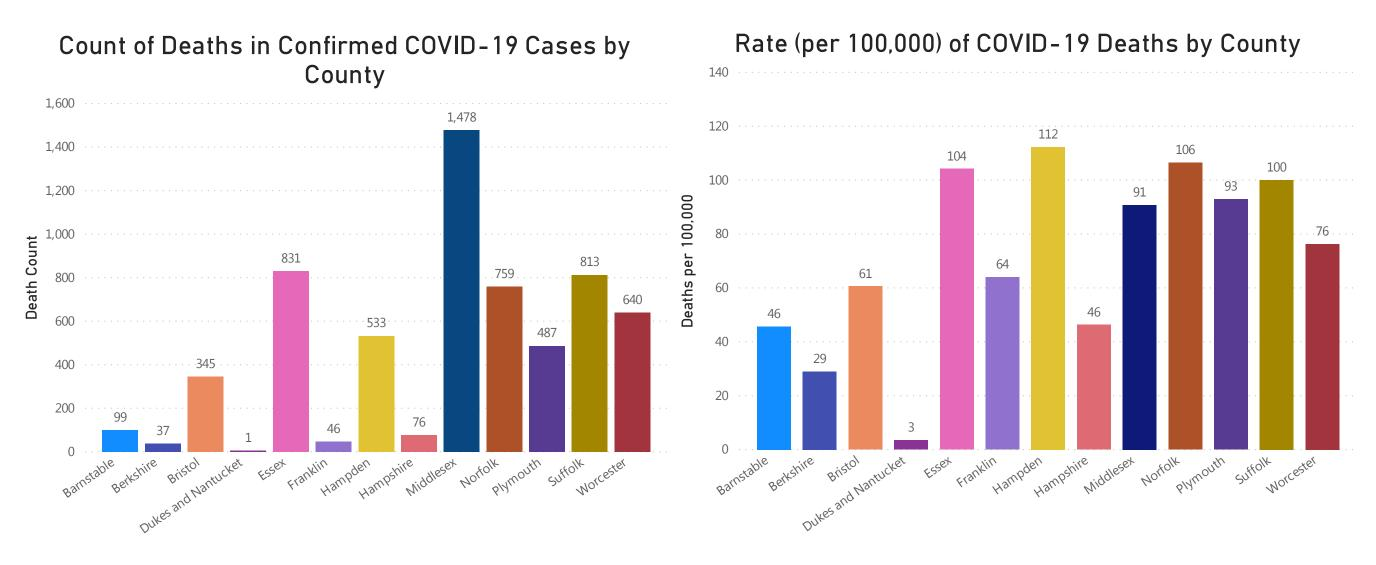
## **Deaths and Death Rate by Age Group**



Data Sources: COVID-19 Data provided by the Bureau of Infectious Disease and Laboratory Sciences and the Registry of Vital Records and Statistics; Population Estimates 2011-2018: Small Area Population Estimates 2011-2020, version 2018; Tables and Figures created by the Office of Population Health. 12 Note: all data are cumulative and current as of 10:00am on the date at the top of the page



## **Deaths and Death Rate by County**



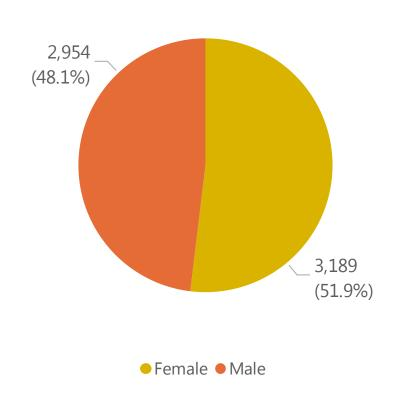
Data Sources: COVID-19 Data provided by the Bureau of Infectious Disease and Laboratory Sciences; County Population Estimates 2011-2018: Small Area Population Estimates 2011-2020, version 2018, Massachusetts Department of Public Health, Bureau of Environmental Health; Tables and Figures created by the Office of Population Health.

Note: all data are cumulative and current as of 10:00am on the date at the top of the page

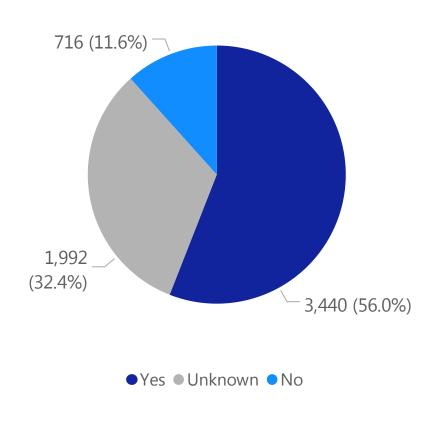


# Deaths by Sex, Previous Hospitalization, & Underlying Conditions

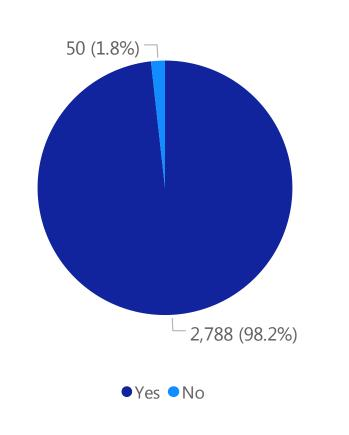
Deaths by Sex+



Deaths with a Previous Hospitalization\*



Deaths\*\* with Underlying Conditions



Data Sources: COVID-19 Data provided by the Bureau of Infectious Disease and Laboratory Sciences and the Registry of Vital Records and Statistics; Demographic data on hospitalized patients collected retrospectively; analysis does not include all hospitalized patients and may not add up to data totals from hospital survey; Tables and Figures created by the Office of Population Health.

Note: all data are cumulative and current as of 10:00am on the date at the top of the page; \*Hospitalized at any point in time, not necessarily the current status; \*\*Only includes data from deaths following completed investigation, figures are updates as additional investigations are completed; + Excludes unknown values

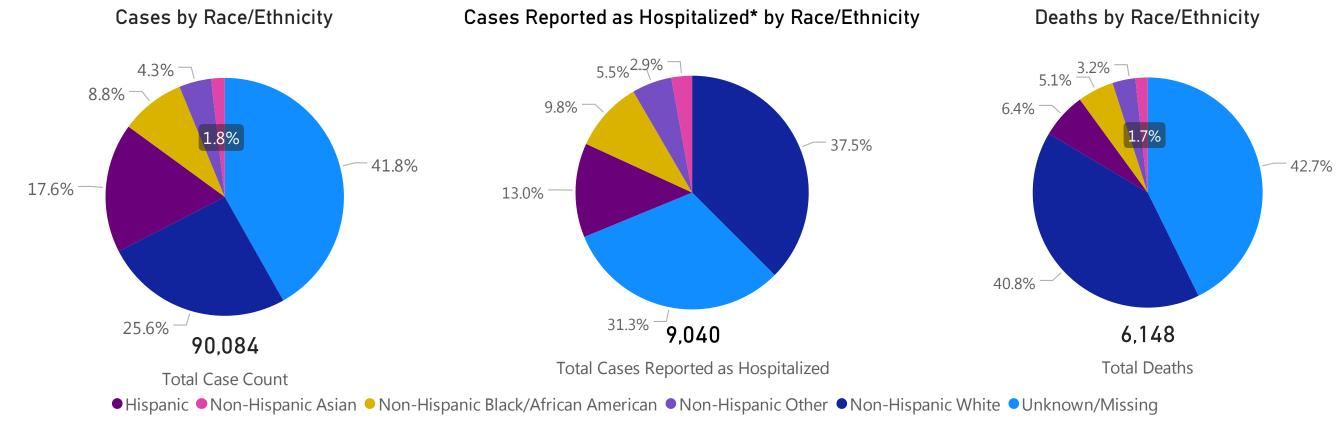


## Cases, Hospitalizations, & Deaths by Race/Ethnicity

The following caveats apply to these data:

- 1. Information on race and ethnicity is collected and reported by laboratories, healthcare providers and local boards of health and may or may not reflect self-report by the individual case.
- 2. If no information is provided by any reporter on a case's race or ethnicity, DPH classifies it as missing.
- 3. A classification of unknown indicates the reporter did not know the race and ethnicity of the individual, the individual refused to provide information, or that the originating system does not capture the information.
- 4. Other indicates multiple races or that the originating system does not capture the information.

**Note**: COVID-19 testing is currently conducted by dozens of private labs, hospitals, and other partners and the Department of Public Health is working with these organizations and to improve data reporting by race and ethnicity, to better understand where, and on whom, the burden of illness is falling so the Commonwealth can respond more effectively. On 4/8, the Commissioner of Public Health issued an Order related to collecting complete demographic information for all confirmed and suspected COVID-19 patients.



Data Sources: COVID-19 Data provided by the Bureau of Infectious Disease and Laboratory Sciences and the Registry of Vital Records and Statistics; Demographic data on hospitalized patients collected retrospectively; analysis does not include all hospitalized patients and may not add up to data totals from hospital survey; Tables and Figures created by the Office of Population Health.

Note: all data are cumulative and current as of 10:00am on the date at the top of the page; \*Hospitalization refers to status at any point in time, not necessarily the current status of the patient/demographic data on hospitalized patients collected retrospectively; analysis does not include all hospitalized patients and may not add up to data totals from hospital surveys



## **COVID-19 Cases in Long-Term Care (LTC) Facilities**

Residents/Healthcare
Workers of Long-Term Care
Facilities with COVID-19

19,106

Long-Term Care Facilities
Reporting At Least One Case
of COVID-19

344

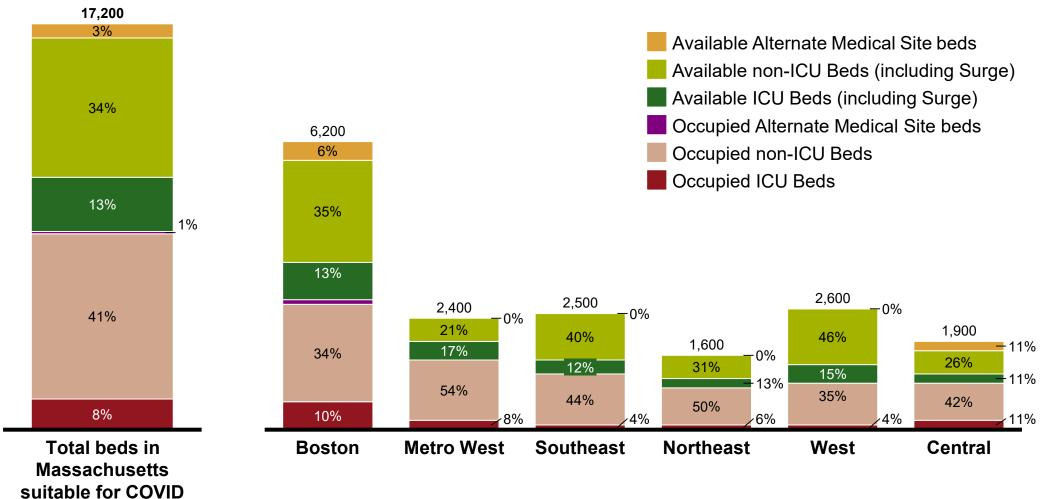
COVID-19 Deaths Reported in Long-Term Care Facilities

3,755



## **Total Hospital Capacity by Region**

Data collected as of 5/20/2020 5:00pm



Occupancy/ availability as reported by hospitals to DPH.



## **COVID Patient Census by Hospital (1/2)**

Data collected as of 5/20/2020 5:00pm

		Hospitalized Total COVID	
	Hospital county	patients - suspected and	Hospitalized COVID Patients in
Hospital Name	and zip code	confirmed (including ICU)	ICU - suspected and confirmed
Addison Gilbert Hospital	Essex - 01930	0	0
Anna Jaques Hospital	Essex - 01950	19	4
Athol Memorial Hospital	Worcester - 01331	0	0
Baystate Franklin Medical Center	Franklin - 01301	3	0
Baystate Medical Center	Hampden - 01199	68	17
Baystate Noble Hospital	Hampden - 01085	2	0
Baystate Wing Hospital	Hampden - 01069	6	0
Berkshire Medical Center	Berkshire - 01201	4	0
Beth Israel Deaconess Hospital - Milton	Norfolk - 02186	13	4
Beth Israel Deaconess Hospital - Needham	Norfolk - 02492	19	6
Beth Israel Deaconess Hospital - Plymouth	Plymouth - 02360	63	5
Beth Israel Deaconess Medical Center	Suffolk - 02215	156	65
Beverly Hospital	Essex - 01915	41	5
Boston Childrens Hospital*	Suffolk - 02115	11	4
Boston Medical Center	Suffolk - 02118	109	32
Brigham and Womens - Faulkner	Suffolk - 02130	37	0
Brigham and Womens Hospital	Suffolk - 02115	117	44
Brockton Hospital	Plymouth - 02302	31	9
Cambridge Hospital	Middlesex - 02139	48	13
Cape Cod Hospital	Barnstable - 02601	18	6
Carney Hospital	Suffolk - 02124	42	14
Clinton Hospital	Worcester- 01510	3	0
Cooley Dickinson Hospital	Hampshire - 01060	16	4
Dana Farber Cancer Institute*	Suffolk - 02215	0	0
Emerson Hospital	Middlesex - 01742	28	3
Fairview Hospital	Berkshire - 01230	0	0
Falmouth Hospital	Barnstable - 02540	12	4
Good Samaritan Medical Center	Plymouth - 02301	49	7
Harrington Hospital	Worcester - 01550	3	2
Health Alliance-Leominster	Worcester - 01453	32	9
Heywood Hospital	Worcester - 01440	7	2
Holy Family Hospital	Essex - 01844	26	8
Holyoke Hospital	Hampden - 01040	13	0
Lahey Hospital Burlington	Middlesex - 01805	72	25



## **COVID Patient Census by Hospital (2/2)**

Data collected as of 5/20/2020 5:00pm

·	spitalized COVID Patients in J - suspected and confirmed
Lahey Hospital Peabody         Essex - 01960         0           Lawrence General Hospital         Essex - 01841         51           Lowell General Hospital         Middlesex - 01854         64           Marlborough Hospital         Middlesex - 01752         25           Marthas Vineyard Hospital         Dukes - 02557         0           Massachusetts Eye and Ear Infirmary*         Suffolk - 02114         9	<b>!</b>
Lawrence General Hospital         Essex - 01841         51           Lowell General Hospital         Middlesex - 01854         64           Marlborough Hospital         Middlesex - 01752         25           Marthas Vineyard Hospital         Dukes - 02557         0           Massachusetts Eye and Ear Infirmary*         Suffolk - 02114         9	
Lowell General HospitalMiddlesex - 0185464Marlborough HospitalMiddlesex - 0175225Marthas Vineyard HospitalDukes - 025570Massachusetts Eye and Ear Infirmary*Suffolk - 021149	0
Marlborough HospitalMiddlesex - 0175225Marthas Vineyard HospitalDukes - 025570Massachusetts Eye and Ear Infirmary*Suffolk - 021149	11
Marthas Vineyard HospitalDukes - 025570Massachusetts Eye and Ear Infirmary*Suffolk - 021149	18
Massachusetts Eye and Ear Infirmary* Suffolk - 02114 9	6
, , , , , , , , , , , , , , , , , , , ,	0
Massachusetts General Hospital Suffolk - 02114 251	0
	75
Melrose Wakefield Hospital Middlesex - 02176 25	5
Mercy Medical Center Hampden - 01104 26	6
Merrimack Valley Hospital Essex - 01830 0	0
MetroWest Medical Center Framingham Middlesex - 01702 54	12
MetroWest Medical Center Natick Middlesex - 01760 13	3
Milford Regional Medical Center Worcester - 01757 31	4
Morton Hospital Bristol - 02780 30	7
Mount Auburn Hospital Middlesex - 02138 34	8
Nantucket Cottage Hospital Nantucket - 02554 0	0
Nashoba Valley Medical Center Middlesex - 01432 0	0
New England Baptist Hospital Suffolk - 02120 0	0
Newton-Wellesley Hospital Middlesex - 02462 45	10
North Shore Medical Center Salem Essex - 01970 79	17
Norwood Hospital Norfolk - 02062 27	4
Saint Vincent Hospital Worcester - 01608 56	18
Saints Memorial Medical Center Middlesex - 01852 0	0
South Shore Hospital Norfolk - 02190 74	13
Southcoast Charlton Memorial Hospital Bristol - 02720 48	14
St Annes Hospital Bristol - 02721 0	0
St Elizabeths Medical Center Suffolk - 02135 30	10
St Lukes Hospital Bristol - 02740 51	12
Sturdy Memorial Hospital Bristol - 02703 25	3
Tobey Hospital Plymouth - 02571 11	4
Tufts Medical Center Suffolk - 02111 71	35
UMass Memorial-Memorial Campus Worcester - 01605 66	14
UMass Memorial-University Campus Worcester - 01655 108	42
Winchester Hospital Middlesex - 01890 24	4



## Nursing Homes, Rest Homes, and Skilled Nursing Facilities With 2+ Known COVID Cases (1/6)

Number of

		ıotai	number of
		Licensed	confirmed
Facility	County	Beds	cases <sup>1</sup>
16 Acres Healthcare Center	Hampden County	120	>30
Aberjona Nursing Center	Middlesex County	123	>30
Academy Manor	Essex County	174	>30
Advinia Care	Essex County	123	>30
Advinia Care at Wilmington	Middlesex County	142	>30
Advocate Health Care	Suffolk County	190	>30
Agawam Health Care	Hampden County	176	>30
Alden Court Nursing Care & Rehab	Bristol County	142	10-30
Alliance Health at Abbott	Essex County	55	10-30
Alliance Health at Baldwinville	Worcester County	94	>30
Alliance Health at Braintree	Norfolk County	101	>30
Alliance Health at Devereux	Essex County	64	>30
Alliance Health at Marina Bay	Norfolk County	167	>30
Alliance Health at Rosewood	Essex County	135	>30
Alliance Health at West Acres	Plymouth County	130	>30
Apple Valley Center	Middlesex County	123	<10
Armenian Nursing & Rehab Center	Suffolk County	83	>30
Attleboro Health Care	Bristol County	120	>30
Baker-Katz Skilled Nursing and Rehab	Essex County	77	>30
Bay Path	Plymouth County	120	10-30
Baypointe Rehab Center	Plymouth County	169	>30
Bear Hill Rehabilitation and Nursing Center	Middlesex County	169	>30
Bear Mountain Healthcare at Andover	Essex County	135	>30
Bear Mountain Healthcare at Reading	Middlesex County	123	>30
Bear Mountain Healthcare at Sudbury	Middlesex County	142	>30
Bear Mountain Healthcare at West Springfield	Hampden County	168	>30
Bear Mountain Healthcare at Worcester	Worcester County	173	>30
Beaumont Rehab & Skilled Nursing Center - Natick	Middlesex County	53	>30
Beaumont Rehabilitation and Skilled Nursing Center - Northborough	Worcester County	96	>30
Beaumont Rehabilitation and Skilled Nursing Center - Northbridge	Worcester County	154	>30

		Total	Number of
		Licensed	confirmed
Facility	County	Beds	cases <sup>1</sup>
Beaumont Rehabilitation and Skilled Nursing Center - Westborough	Worcester County	152	>30
Beaumont at University Campus	Worcester County	164	10-30
Belmont Manor Nursing Home	Middlesex County	156	>30
Belvidere Health Center	Middlesex County	115	>30
Benchmark SNR Living at the Commons	Middlesex County	81	10-30
Benjamin Healthcare Center	Suffolk County	205	>30
Bethany Skilled Nursing Facility	Middlesex County	169	>30
Blair House of Milford	Worcester County	73	>30
Blaire House at Tewksbury	Middlesex County	131	>30
Blaire House of Worcester	Worcester County	75	10-30
Blue Hills Health and Rehab Stoughton	Norfolk County	92	>30
Blueberry Hill Rehabilitation and Healthcare Center	Essex County	132	>30
Bostonian Nursing and Rehab	Suffolk County	121	<10
Bourne Manor Extended Care Facility	Barnstable County	142	<10
Braintree Manor HealthCare	Norfolk County	177	>30
Brandon Woods Dartmouth	Bristol County	118	>30
Briarwood Rehabilitation & Healthcare Center	Norfolk County	120	>30
Brighton House Rehabiliation & Nursing Center	Suffolk County	78	>30
Brockton Health Center	Plymouth County	123	>30
Brush Hill Care Center	Norfolk County	160	>30
Buckley-Greenfield Healthcare Center	Franklin County	120	>30
Cambridge Rehab & Nursing Center	Middlesex County	83	>30
Campion Health & Wellness, Inc.	Middlesex County	70	10-30
Cape Heritage Rehab and Health Care Center	Barnstable County	123	<10
Cape Regency Rehabilitation & Health Care Center	Barnstable County	120	>30
Care One at New Bedford	Bristol County	154	<10
CareOne at Brookline	Norfolk County	120	>30
CareOne at Concord	Middlesex County	135	>30
CareOne at Essex Park	Essex County	202	>30
CareOne at Holyoke	Hampden County	164	>30

Source: MAVEN

<sup>1.</sup> Staff and residents



## Nursing Homes, Rest Homes, and Skilled Nursing Facilities With 2+ Known COVID Cases (2/6)

Facility	County	Total Licensed Beds	Number of confirmed cases <sup>1</sup>
CareOne at Lexington	Middlesex County	211	>30
CareOne at Lowell	Middlesex County	160	>30
CareOne at Millbury	Worcester County	154	>30
CareOne at Newton	Middlesex County	202	>30
CareOne at Northampton	Hampshire County	125	>30
CareOne at Peabody	Essex County	150	>30
CareOne at Randolph	Norfolk County	168	>30
CareOne at Redstone	Hampden County	254	>30
CareOne at Weymouth	Norfolk County	154	>30
CareOne at Wilmington	Middlesex County	132	>30
Carleton-Willard Village	Middlesex County	179	10-30
Carlyle House	Middlesex County	55	>30
Carvalho Grove Health and Rehab Center	Bristol County	112	<10
Casa de Ramana Rehabiliation Center	Middlesex County	124	>30
Catholic Memorial Home	Bristol County	300	<10
Cedar View Rehabilitation and Healthcare Center	Essex County	106	>30
Center for Extended Care at Amherst	Hampshire County	134	>30
Chapin Center	Hampden County	160	>30
Charlene Manor & Extended Care Facility	Franklin County	123	10-30
Chestnut Woods Rehab	Essex County	88	>30
Chetwynde Healthcare	Middlesex County	75	>30
Chicopee Rehab and Nursing Center	Hampden County	68	<10
Christopher House of Worcester	Worcester County	156	>30
Clifton Rehab and Nursing Center	Bristol County	142	<10
Coleman House	Worcester County	22	>30
Colony Center for Health & Rehabilitation	Plymouth County	92	>30
Commons Residence at Orchard Cove	Norfolk County	45	>30
Copley at Stoughton	Norfolk County	123	10-30
Country Gardens Health and Rehab	Bristol County	86	<10
Countryside Health Care of Milford	Worcester County	109	10-30

Facility	County	Total Licensed Beds	Number of confirmed cases <sup>1</sup>
Courtyard Nursing Care Center	Middlesex County	224	>30
D'Youville Senior Care	Middlesex County	208	>30
Day Brook Village Senior Living	Hampden County	92	>30
Dedham Healthcare	Norfolk County	145	>30
Den-Mar Health and Rehab Center	Essex County	76	>30
Dexter House Healthcare	Middlesex County	130	10-30
Dwyer Home	Norfolk County	50	<10
East Longmeadow Skilled Nursing Center	Hampden County	119	>30
Eastpointe Rehabilitation	Suffolk County	195	>30
Elaine Center at Hadley	Hampshire County	154	10-30
Eliot Center for Health and Rehab	Middlesex County	114	>30
Elizabeth Seton Residence	Norfolk County	84	>30
Elmhurst Healthcare	Middlesex County	45	10-30
Fairhaven Healthcare Center of Lowell	Middlesex County	169	>30
Fairview Commons Nursing & Rehabilitation	Berkshire County	146	<10
Fall River Healthcare	Bristol County	176	>30
Fitchburg HealthCare	Worcester County	160	>30
Garden Place Health Care	Bristol County	133	>30
German Centre for Extended Care	Suffolk County	133	>30
Glen Ridge Nursing Care Center	Middlesex County	164	>30
Gloucester HealthCare	Essex County	101	>30
Governor's Center	Hampden County	100	>30
Greenwood Nursing and Rehab Center	Middlesex County	36	10-30
Hancock Park Rehabilitation & Nursing Center	Norfolk County	142	>30
Hannah Duston Healthcare Center	Essex County	128	10-30
Harbor House Nursing & Rehab Center	Plymouth County	142	>30
Hathaway Manor Extended Care	Bristol County	142	>30
Hathorne Hill	Essex County	120	10-30
Heathwood Healthcare	Middlesex County	73	>30
Hellenic Nursing & Rehab Center	Norfolk County	154	>30

<sup>1.</sup> Staff and residents



## Nursing Homes, Rest Homes, and Skilled Nursing Facilities With 2+ Known COVID Cases (3/6)

Total Number of

		TOLAT	number of
		Licensed	confirmed
Facility	County	Beds	cases <sup>1</sup>
Heritage Hall East	Hampden County	123	>30
Heritage Hall North	Hampden County	124	10-30
Heritage Hall South	Hampden County	122	10-30
Heritage Hall West	Hampden County	164	>30
Hermitage Healthcare	Worcester County	101	10-30
Highview of Northampton	Hampshire County	120	>30
Holden Rehabilitation & Nursing Center	Worcester County	123	<10
Holy Trinity Nursing and Rehabilitation Center	Worcester County	113	>30
Hunt Nursing and Rehab Center	Essex County	120	>30
JML Care Center Falmouth	Barnstable County	132	<10
Jeanne Jugan Residence - Little Sisters of the Poor	Middlesex County	84	10-30
Jeffrey and Susan Brudnick Center for Living	Essex County	180	>30
Jesmond Nursing Home	Essex County	57	10-30
Jewish Healthcare Center - Worcester	Worcester County	141	>30
John Adams Healthcare Center	Norfolk County	71	<10
John Scott House Nursing & Rehab	Norfolk County	138	>30
Julian J Levitt Family Nursing Home	Hampden County	200	>30
Katzman Family Center For Living	Suffolk County	120	>30
Keystone Center	Worcester County	106	<10
Knollwood Nursing Center	Worcester County	82	<10
Lafayette Rehab & Skilled Nursing	Essex County	65	>30
Lanessa Extended Care	Worcester County	96	<10
Laurel Ridge Rehab and Skilled Care Center	Suffolk County	120	10-30
Ledgewood Skilled Nursing and Rehabilitation Center	Essex County	123	>30
Leonard Florence Center for Living	Suffolk County	100	10-30
Liberty Commons	Barnstable County	132	<10
Life Care Center of Acton	Middlesex County	155	>30
Life Care Center of Attleboro	Bristol County	123	>30
Life Care Center of Leominster	Worcester County	133	>30
Life Care Center of Merrimack Valley	Middlesex County	124	>30

		Total	Number of
		Licensed	confirmed
Facility	County	Beds	cases <sup>1</sup>
Life Care Center of Plymouth	Plymouth County	150	>30
Life Care Center of Raynham	Bristol County	154	>30
Life Care Center of Stoneham	Middlesex County	94	>30
Life Care Center of Wilbraham	Hampden County	123	>30
Life Care Center of the North Shore	Essex County	123	>30
Life Care Center of the South Shore	Plymouth County	117	>30
LifeCare Center of Auburn	Worcester County	154	>30
LifeCare Center of West Bridgewater	Plymouth County	150	>30
Lifecare Center of Nashoba Valley	Middlesex County	120	>30
Lighthouse Nursing Care Center	Suffolk County	123	>30
Linden Ponds	Plymouth County	132	10-30
Longmeadow of Taunton	Bristol County	100	>30
Loomis Lakeside at Reeds Landing	Hampden County	42	10-30
Lutheran Rehabilitation and Skilled Care Center	Worcester County	150	>30
Lydia Taft House	Worcester County	53	<10
MI Nursing and Restorative Center	Essex County	250	>30
Madonna Mannor Nursing Home	Bristol County	129	>30
Maples Rehab & Nursing Center	Norfolk County	144	>30
Maplewood Rehab and Nursing	Essex County	120	<10
Marian Manor	Suffolk County	355	>30
Marion Manor of Taunton	Bristol County	116	10-30
Marist Hill Nursing & Rehabilitation Center	Middlesex County	123	>30
Marlborough Hills Rehab & Healthcare Center	Middlesex County	196	>30
Mary Ann Morse Nursing & Rehab Center	Middlesex County	124	>30
Mary's Meadow at Providence Place	Hampden County	40	<10
Masconomet Healthcare Center	Essex County	123	>30
Mattapan Health and Rehab	Suffolk County	85	10-30
Mayflower Place Nursing and Rehab West Yarmouth	Barnstable County	72	<10
Meadow Green Rehabilitation and Nursing Cente	Middlesex County	123	>30
Medford Rehabilitation & Nursing Center	Middlesex County	142	>30

Number of

Staff and residents



## Nursing Homes, Rest Homes, and Skilled Nursing Facilities With 2+ Known COVID Cases (4/6)

Facility	County	Total Licensed Beds	Number of confirmed cases <sup>1</sup>
Medway Country Manor Skilled Nursing & Rehab	Norfolk County	123	>30
Melrose Healthcare	Middlesex County	106	10-30
Merrimack Valley Health Center	Essex County	203	>30
Milford Center	Worcester County	135	>30
Mont Marie Rehabilitation & Healthcare Center	Hampden County	84	10-30
Mt. St. Vincent Nursing Home	Hampden County	125	>30
Nemasket Healthcare Center	Plymouth County	102	>30
Neville Center	Middlesex County	112	>30
Nevins Nursing & Rehab Center	Essex County	153	>30
New England Homes for the Deaf, Inc	Essex County	81	>30
NewBridge on the Charles	Norfolk County	48	>30
Newfield House Convalescent Home	Plymouth County	100	10-30
North End Rehab and Healthcare	Suffolk County	100	<10
Northwood Rehabilitation and Healthcare Center	Middlesex County	123	>30
Norwood Healthcare	Norfolk County	170	>30
Notre Dame Long Term Care Center	Worcester County	123	>30
Oak Knoll Nursing Home	Middlesex County	123	>30
Oakhill Healthcare	Plymouth County	123	>30
Oaks Nursing Home	Bristol County	122	<10
Odd Fellows Home of Worcester	Worcester County	100	>30
Our Lady's Haven Skilled Nursing & Rehabilitative Care	Bristol County	117	>30
Oxford Rehab & Healthcare	Essex County	120	>30
Palm Skilled Nursing Center	Middlesex County	124	>30
Park Avenue Health Center	Middlesex County	89	>30
Park Place Nursing & Rehabilitation Center	Suffolk County	53	10-30
Parkway Health & Rehabilitation Center	Suffolk County	141	>30
Parsons Hill Rehab and Health Care Center	Worcester County	162	>30
Penacook Place	Essex County	160	>30
Phillips Manor Nursing Home	Essex County	29	10-30
Pilgrim Rehabilitation and Skilled Nursing Facility	Essex County	152	>30

		Total	Number of
		Licensed	confirmed
Facility	County	Beds	cases <sup>1</sup>
Pine Knoll Nursing	Middlesex County	81	>30
Pleasant Bay Nursing	Barnstable County	135	>30
Pleasant Street Rest Home	Bristol County	60	10-30
Plymouth Harborside Healthcare	Plymouth County	101	10-30
Poet's Seat	Franklin County	63	10-30
Pope Nursing home	Norfolk County	49	>30
Port Healthcare Center	Essex County	123	<10
Prescott House	Essex County	126	10-30
Presentation Rehabilitation & Skilled Care Center	Suffolk County	122	>30
Queen Anne Nursing Home	Plymouth County	106	>30
Quincy Health & Rehabilitation Center	Norfolk County	126	>30
Recuperative Services Unit - Hebrew Rehabiliation Center	Suffolk County	50	>30
Rehabilitation and Nursing Center at Everett	Middlesex County	183	>30
Renaissance Manor	Hampden County	61	<10
Reservoir Center for Health & Rehab	Middlesex County	144	>30
Revolution Charlwell	Norfolk County	124	>30
Revolution Kimwell	Bristol County	124	>30
River Terrace Rehab and Healthcare Center	Worcester County	82	>30
Riverbend of South Natick	Middlesex County	55	<10
Rivercrest Long Term Care	Middlesex County	42	>30
Royal Braintree Nursing and Rehab	Norfolk County	204	>30
Royal Cape Cod Nursing Center	Barnstable County	99	>30
Royal Meadow View Center	Middlesex County	113	>30
Royal Megansett Nursing Home	Barnstable County	90	<10
Royal Norwell Nursing and Rehabilitation	Plymouth County	86	>30
Royal Nursing, LLC	Barnstable County	121	10-30
Royal Wood Mill Center	Essex County	94	>30
Royal at Wayland Nursing and Rehab Center	Middlesex County	40	>30
Royal of Fairhaven Nursing Home	Bristol County	107	<10
Sachem Center for Health & Rehabilitation	Plymouth County	111	>30

Number of

<sup>1.</sup> Staff and residents



## Nursing Homes, Rest Homes, and Skilled Nursing Facilities With 2+ Known COVID Cases (5/6)

Total Number of

		i Otai	Nullibel Of
		Licensed	confirmed
Facility	County	Beds	cases <sup>1</sup>
Sacred Heart Nursing Home	Bristol County	217	>30
Sancta Maria Nursing Facility	Middlesex County	141	>30
Sarah Brayton Nursing Center	Bristol County	183	>30
Saugus Rehab and Nursing	Essex County	80	>30
Seacoast Nursing and Rehab Center	Essex County	142	<10
Serenity Hill Nursing Home	Norfolk County	44	10-30
Seven Hills At Groton	Middlesex County	83	<10
Sherrill House	Suffolk County	196	>30
Shrewsbury Nursing & Rehab Center	Worcester County	99	10-30
Sippican Health Care Center	Plymouth County	123	<10
Skilled Nursing Facility at North Hill	Norfolk County	72	>30
Soldiers' Home Chelsea	Suffolk County	88	>30
Soldiers' Home in Holyoke	Hampden County	247	>30
Somerset Ridge Center	Bristol County	135	10-30
South Dennis Healthcare Center	Barnstable County	128	>30
South Shore Rehabilitation	Plymouth County	96	>30
Southbridge Rehabilitation and Health Center	Worcester County	144	>30
Southeast Health Care Center	Bristol County	171	>30
Southpointe Rehab Center	Bristol County	152	>30
Southwood at Norwell Nursing	Plymouth County	142	10-30
Spaulding Nursing & Therapy Center - Brighton	Suffolk County	123	10-30
St. Camillus Health Center	Worcester County	123	>30
St. Francis Rehab and Nursing Center	Worcester County	137	>30
St. Joseph Rehabilitation and Nursing	Suffolk County	123	>30
St. Joseph's Manor	Plymouth County	118	>30
St. Mary Health Care Center	Worcester County	172	>30
St. Patrick's Manor	Middlesex County	333	>30
Sterling Village	Worcester County	143	>30
Stone Rehabilitation & Senior Living	Middlesex County	82	>30
Stonehedge Rehab	Suffolk County	79	>30
toff and residents			

		Total	Number of
		Licensed	confirmed
Facility	County	Beds	cases <sup>1</sup>
Sudbury Pine Extended Care	Middlesex County	92	>30
Sunny Acres Nursing and Rehab	Middlesex County	93	10-30
Sutton Hill Center	Essex County	142	>30
The Boston Home	Suffolk County	96	<10
The Brentwood Rehabilitation and Healthcare Center	Essex County	159	>30
The Ellis Nursing and Rehabilitation Center	Norfolk County	191	>30
The Guardian Center	Plymouth County	123	>30
The Highlands	Worcester County	168	>30
The Meadows	Essex County	60	10-30
The Meadows of Central Massachusetts	Worcester County	135	>30
The Newton Wellesley Center for Alzheimers Care	Norfolk County	110	>30
The Pavilion	Barnstable County	82	<10
Thomas Upham House	Norfolk County	42	<10
Timberlyn Heights	Berkshire County	71	<10
Town & Country Health Care Center	Middlesex County	80	10-30
Tremont Rehabilitation	Plymouth County	104	>30
Twin Oaks Rehab	Essex County	101	>30
Vero Health & Rehab of South Hadley	Hampshire County	132	>30
Vero Health and Rehab of Hampden	Hampden County	100	10-30
Vero Health and Rehab of Wilbraham	Hampden County	135	>30
Wachusett Manor	Worcester County	96	>30
Wakefield Center	Middlesex County	149	>30
Walpole Healthcare Nursing Home	Norfolk County	90	>30
Wareham Healthcare	Plymouth County	175	<10
Watertown Health Center	Middlesex County	163	>30
Waterview Lodge	Middlesex County	103	>30
Webster Manor Rehabilitation & Health Care Center	Worcester County	135	<10
Webster Park Rehabilitation & Healthcare Center	Plymouth County	110	>30
Wedgemere Healthcare	Bristol County	94	10-30
West Newton HealthCare	Middlesex County	123	>30

Source: MAVEN

Staff and residents



## Nursing Homes, Rest Homes, and Skilled Nursing Facilities With 2+ Known COVID Cases (6/6)

		Total Number of
		Licensed confirmed
Facility	County	Beds cases <sup>1</sup>
West Revere Health Center	Suffolk County	119 >30
West Roxbury Health and Rehab Center	Suffolk County	76 >30
West Side House	Worcester County	91 >30
Westborough Healthcare	Worcester County	117 >30
Westfield Center	Hampden County	98 <10
Westford House	Middlesex County	123 >30
Williamstown Commons	Berkshire County	180 >30
Willow Manor	Middlesex County	90 <10
Winchester Nursing Center	Middlesex County	121 10-30
Windsor Nursing & Retirement Home	Barnstable County	120 10-30
Wingate at Chestnut HIII	Norfolk County	135 >30
Wingate at Harwich	Barnstable County	135 >30
Wingate at Haverhill	Essex County	146 >30
Wingate at Needham	Norfolk County	142 >30
Wingate at Sharon	Norfolk County	66 10-30
Wingate at Silver Lake	Plymouth County	164 >30
Wingate at Weston	Middlesex County	160 >30
Woburn Nursing Center, Inc.	Middlesex County	140 >30
Worcester Health Center	Worcester County	160 >30
Worcester Rehabilitation	Worcester County	160 >30



## **Assisted Living Residences With 2+ Known COVID**

**Cases** (1/3)

Data collected as of 5/21/2020 8:00am		Maximum Capacity	Number of confirmed	
Facility	County		cases <sup>1</sup>	
Adelaide of Newton Centre	Middlesex County	61	<10	
All American Assisted Living at Hanson	Plymouth County	96	>30	
All American Assisted Living at Raynham	Bristol County	112	<10	
All American Assisted Living at Wareham	Plymouth County	112	<10	
All American Assisted Living at Wrentham	Norfolk County	122	10-30	
Allerton House at Harbor Park	Plymouth County	78	<10	
Allerton House at Proprietors Green	Plymouth County	110	<10	
Allerton House at The Village at Duxbury	Plymouth County	36	10-30	
Armbrook Assisted Living	Hampden County	84	>30	
Artis Senior Living of Reading	Middlesex County	64	<10	
Atria Fairhaven	Bristol County	91	10-30	
Atria Longmeadow Place	Middlesex County	114	10-30	
Atria Maplewood Place	Middlesex County	105	<10	
Atria Marina Place	Norfolk County	130	<10	
Atria Marland Place	Essex County	136	<10	
Atria Merrimack Place	Essex County	139	<10	
Atria Woodbriar Place	Barnstable County	149	<10	
Atrium at Faxon Woods	Norfolk County	60	10-30	
Atrium at Veronica Drive	Essex County	62	10-30	
Autumn Glen at Dartmouth	Bristol County	87	<10	
Avita of Needham	Norfolk County	70	10-30	
Bayberry at Emerald Court	Middlesex County	119	<10	
Benchmark Senior Living at Clapboardtree	Norfolk County	115	10-30	
Benchmark Senior Living at Forge Hill	Norfolk County	109	<10	
Benchmark Senior Living at Robbins Brook	Middlesex County	89	10-30	
Benchmark Senior Living at The Commons in Lincoln	Middlesex County	81	<10	
Benchmark Senior Living at Woburn	Middlesex County	97	10-30	
Bertram House of Swampscott	Essex County	70	<10	
Billerica Crossings	Middlesex County	78	10-30	
Blaire House at Tewksbury Assisted Living	Middlesex County	35	<10	

Facility	County	Maximum Capacity	Number of confirmed cases <sup>1</sup>
Blaire House of Milford	Worcester County	50	<10
Bridges by EPOCH at Andover	Essex County	72	<10
Bridges by EPOCH at Hingham	Plymouth County	54	<10
Bridges by EPOCH at Pembroke	Plymouth County	54	10-30
Bridges by EPOCH at Sudbury	Middlesex County	54	>30
Bridges by EPOCH at Westford	Middlesex County	56	10-30
Bridges by EPOCH at Westwood	Norfolk County	72	<10
Brigham House	Middlesex County	62	<10
Brightview Arlington	Middlesex County	93	10-30
Brightview Canton	Norfolk County	69	<10
Brightview Concord River	Middlesex County	93	<10
Brightview Danvers	Essex County	84	10-30
Brightview of North Andover	Essex County	123	>30
Brightview Wakefield	Middlesex County	117	<10
Broadview	Worcester County	63	10-30
Brookdale Cape Cod	Barnstable County	118	10-30
Brookdale Cushing Park	Middlesex County	116	10-30
Brookdale Eddy Pond West	Worcester County	111	<10
Brookdale Quincy Bay	Norfolk County	150	<10
Cadbury Commons	Middlesex County	80	>30
Cambridge Homes	Middlesex County	44	<10
Cape Cod Senior Residences at Pocasset	Barnstable County	60	10-30
Carmel Terrace	Middlesex County	76	<10
Carriage House at Lee's Farm	Middlesex County	63	10-30
Chestnut Knoll at Glenmeadow	Hampden County	34	<10
Chestnut Park at Cleveland Circle	Suffolk County	88	10-30
Christopher Heights of Attleboro	Bristol County	81	10-30
Christopher Heights of Belchertown	Hampshire County	95	<10
Christopher Heights of Worcester	Worcester County	80	10-30
Clifton Assisted Living Community	Bristol County	66	10-30

<sup>1.</sup> Staff and residents



## **Assisted Living Residences With 2+ Known COVID**

**Cases** (2/3)

Data collected as of 5/21/2020 8:00am		Maximum Capacity	Number of confirmed
Facility	County		cases1
Cohen Florence Levine Estates	Suffolk County	69	<10
Coleman House	Worcester County	22	10-30
Compass on the Bay	Suffolk County	55	10-30
Concord Park	Middlesex County	86	<10
Connemara Senior Living Campello	Plymouth County	109	<10
Cornerstone at Canton	Norfolk County	92	10-30
Cornerstone at Milford	Worcester County	90	10-30
Country Club Heights	Middlesex County	107	>30
Du Charme Estates Ltd.	Worcester County	18	<10
East Village Place	Hampden County	77	10-30
Elizabeth Calsey House	Essex County	14	<10
Elizabeth Calsey House at Lions Mouth Road	Essex County	26	10-30
Evans Park at Newton Corner	Middlesex County	115	<10
Florence & Chafetz Home for Specialized Care	Suffolk County	36	<10
Forestdale Park Assisted Living	Middlesex County	59	<10
Gabriel House of Fall River	Bristol County	110	<10
Gery & Emil Eisenberg Residence	Worcester County	80	10-30
Glen at Grove Manor	Norfolk County	20	<10
Goddard House	Norfolk County	119	10-30
Golden Pond Assisted Living	Middlesex County	173	>30
Grove Manor Estates	Norfolk County	70	>30
Hampton Suites at Southgate	Worcester County	117	<10
Harbor Point at Centerville	Barnstable County	68	10-30
Harriett and Ralph Kaplan Estates	Essex County	133	10-30
Haverhill Crossings	Essex County	109	10-30
Hearthstone at Choate	Middlesex County	25	10-30
Hearthstone at New Horizons	Middlesex County	45	<10
Heights Crossing	Plymouth County	107	>30
Heritage at Framingham	Middlesex County	102	<10
Heritage Woods	Hampden County	1115	<10

Facility	County	Maximum Capacity	Number of confirmed cases <sup>1</sup>
Herrick House	Essex County	90	10-30
Heywood Wakefield Commons	Worcester County	80	<10
John Bertram House	Essex County	27	<10
Landmark at Longwood	Suffolk County	107	<10
Landmark at Monastery Heights	Hampden County	120	10-30
Landmark at Ocean View	Essex County	91	>30
Laurelwood at The Pinehills	Plymouth County	83	<10
Life Care Center of Stoneham	Middlesex County	18	<10
Loomis Lakeside at Reeds Landing	Hampden County	15	<10
Maplewood at Brewster	Barnstable County	153	<10
Maplewood at Weston	Middlesex County	130	10-30
Marguerite's House	Essex County	106	<10
Mason Wright Assisted Living	Hampden County	99	>30
Methuen Village at Riverwalk Park	Essex County	95	10-30
Neville Place	Middlesex County	73	<10
New Horizons at Choate	Middlesex County	40	<10
New Horizons at Marlborough	Middlesex County	200	<10
New Pond Village	Norfolk County	34	<10
NewBridge on the Charles	Norfolk County	94	<10
Notre Dame du Lac	Worcester County	166	>30
Orchard Hill	Middlesex County	80	10-30
Orchard Valley of Wilbraham	Hampden County	66	<10
Plymouth Crossings	Plymouth County	70	>30
Providence House	Suffolk County	139	>30
Putnam Farm at Danvers	Essex County	84	>30
RiverCourt Residences	Middlesex County	66	10-30
Robbie's Place	Middlesex County	22	<10
Rogerson House	Suffolk County	68	<10
Ruggles Assisted Living	Suffolk County	43	<10
Ruth's House	Hampden County	82	<10

<sup>1.</sup> Staff and residents



## **Assisted Living Residences With 2+ Known COVID**

**Cases (3/3)** 

Data collected as of 5/21/2020 8:00am		Maximum Capacity	Number of confirmed
Facility	County		cases <sup>1</sup>
Scandinavian Living Center	Middlesex County	40	10-30
Seasons of Danvers	Essex County	55	<10
Shrewsbury Crossings	Worcester County	74	<10
Springhouse	Suffolk County	85	10-30
Stafford Hill Assisted Living	Plymouth County	89	10-30
Standish Village at Lower Mills	Suffolk County	108	>30
Stone Hill at Andover	Essex County	109	<10
Sunrise at Gardner Park	Essex County	62	<10
Sunrise of Arlington	Middlesex County	95	>30
Sunrise of Braintree	Norfolk County	79	10-30
Sunrise of Burlington	Middlesex County	126	10-30
Sunrise of Leominster	Worcester County	85	10-30
Sunrise of Lynnfield	Essex County	94	10-30
Sunrise of Norwood	Norfolk County	88	10-30
Sunrise of Wayland	Middlesex County	74	10-30
Sunrise of Weston	Middlesex County	34	<10
Susan Bailis Assisted Living Community	Suffolk County	136	<10
Tatnuck Park at Worcester	Worcester County	83	<10
The Arbors at Stoneham	Middlesex County	89	10-30
The Arbors at Stoughton	Norfolk County	91	>30
The Arbors at Taunton	Bristol County	87	>30
The Arbors at Westfield	Hampden County	90	10-30
The Branches of Framingham	Middlesex County	104	<10
The Branches of Marlboro	Middlesex County	104	10-30
The Branches of North Attleboro	Bristol County	104	<10
The Falls at Cordingly Dam	Middlesex County	93	>30
The Gables at Winchester	Middlesex County	141	<10
The Inn at Silver Lake	Plymouth County	93	10-30
The Linden at Danvers	Essex County	116	<10
The Linden at Dedham	Norfolk County	113	<10

Fooility	County	Maximum Capacity	Number of confirmed cases <sup>1</sup>
Facility The Parc at Harbor View Senior Living	County Suffolk County	73	<10
The Reserve at East Longmeadow	Hampden County	126	<10
The Residence at Five Corners	Bristol County	90	<10
The Residence at Melrose Station	Middlesex County	92	<10
The Residence at Pearl Street	Middlesex County	89	10-30
The Residence at Valley Farm	Middlesex County	82	10-30
The Residence at Vinnin Square	Essex County	82 88	<10
· · · · · · · · · · · · · · · · · · ·	<b>-</b>		
The Rubin Home Assisted Living	Essex County	16	<10
The Saab Residence	Middlesex County	62	10-30
The Woodlands Inn at Edgewood	Essex County	40	<10
Traditions of Wayland	Middlesex County	81	10-30
Village at Willow Crossings	Bristol County	118	>30
Waltham Crossings	Middlesex County	112	>30
Waterstone at Wellesley	Norfolk County	52	<10
White Oak Cottages	Norfolk County	24	<10
Whitney Place at Natick	Middlesex County	106	10-30
Whitney Place at Northborough	Worcester County	83	<10
Whitney Place at Northbridge	Worcester County	30	<10
Whitney Place at Sharon	Norfolk County	91	10-30
Whitney Suites at Westborough	Worcester County	43	<10
Windrose at Weymouth	Norfolk County	53	10-30
Windrose at Woburn	Middlesex County	33	10-30
Windsor Place of Wilmington	Middlesex County	101	10-30
Wingate Residences at Boylston Place	Norfolk County	48	<10
Wingate Residences at Haverhill	Essex County	69	10-30
Wingate Residences at Needham	Norfolk County	101	>30
Wood Haven Senior Living	Middlesex County	58	10-30
Youville House Assisted Living Residence, Inc.	Middlesex County	143	10-30
Youville Place	Middlesex County	101	>30
Zelma Lacey House	Suffolk County	83	<10

Staff and residents



Day boforo

Today

## Daily nursing home, rest home, assisted living residence and EHS testing program

**Mobile Testing Program Key Metrics** 

		yesterday	Yesterday	(planned)
Mobile on-site testing for NH, RH, and ALRs	Daily facilities visited	6	10	6
	Total facilities visited to date	723	733	739
	Total unique facilities visited <sup>1</sup>	423	430	434
	Daily tests completed	287	535	510
	Total tests completed to date	45,587	46,122	46,632
EMS on-site testing at EHS facilities <sup>1</sup>	Daily facilities visited	24	39	
	Total facilities visited to date	1,559	1,598	
	Daily tests completed	316	365	
	Total tests completed to date	24,192	24,557	

<sup>1</sup> Data from prior days may change due to adjustments for data quality and data consistency



## **PPE Distribution by Recipient Type and Geography**

PPE	Distr	ibution
Sun	nmary	_
Ву	Entity	Type

**PPE Distribution** 

Summary – By Region

**Cumulative PPE distribution as of May 21, 2020** 

at 9:00am	N95s/KN95s	Masks	Gowns	Gloves	Ventilators
Nursing home/Senior living	355,805	811,700	90,564	725,000	-
Hospital	249,540	224,400	47,106	177,700	675
Community health center	70,810	92,050	11,609	82,500	-
Local Municipalities (e.g. Fire, Police, Public EMS)	377,588	375,996	146,057	1,364,822	-
Public safety (30-day supply)	167,325	-	-	-	-
EMS (Private)	35,020	38,300	2,388	52,400	-
Local BOH	14,845	43,100	1,166	53,600	-
State agency	87,485	406,386	88,986	2,223,880	-
Other (e.g. home and pediatric care)	229,103	1,021,348	105,922	2,060,892	-
Total distributions	1,587,521	3,013,280	493,798	6,740,794	675
Southeastern Massachusetts	326,197	617,485	104,314	1,145,208	79
Metro West	408,431	626,032	94,057	882,302	136
Western Massachusetts	247,447	453,347	71,939	450,930	60
Central Massachusetts	204,960	368,717	61,820	896,850	79
Metro Boston	145,775	226,400	40,486	628,592	204
Northeastern Massachusetts	174,839	328,563	36,284	574,632	117
State agency	79,872	392,736	84,898	2,162,280	-
Total distributions	1,587,521	3,013,280	493,798	6,740,794	675



## PPE Distribution by Recipient Type and Geography

Region	Entity	N95s/KN95s	Masks	Gowns	Gloves	Ventilators	Region	Entity	N95s/KN95s	Masks	Gowns	Gloves	Ventilators
Massachusetts	Nursing home/Senior living	355,805	811,700	90,564	725,000	-	Central Massachusetts	Nursing home/Senior living	49,500	119,000	10,154	102,200	-
	Hospital	249,540	224,400	47,106	177,700	675		Hospital	23,120	11,600	4,866	2,200	79
	Community health center	70,810	92,050	11,609	82,500	-		Community health center	9,980	26,200	1,638	16,000	
	Local municilapities <sup>1</sup>	377,588	375,996	146,057	1,364,822	-		Local municilapities <sup>1</sup>	70,055	50,934	28,954	244,450	
	Public safety (30 day supply)	167,325	-	-	-	-		Public safety (30 day supply)	14,450	-	-	-	
	EMS (Private)	35,020	38,300	2,388	52,400	-		EMS (Private)	3,800	3,300	900	5,000	-
	Local BOH	14,845	43,100	1,166	53,600	-		Local BOH	1,700	7,000	90	11,000	-
	State agency	87,485	406,386	88,986	2,223,880	-		State agency	-	2,300	-	400	-
	Other (e.g. home and pediatric care)	229,103	1,021,348	105,922	2,060,892	-		Other (e.g. home and pediatric care)	32,355	148,383	15,218	515,600	-
	Total	1,587,521	3,013,280	493,798	6,740,794	675		Total	204,960	368,717	61,820	896,850	79
Southeastern	Nursing home/Senior living	85,820	175,500	23,676	224,600	-	Metro Boston	Nursing home/Senior living	21,170	72,950	6,646	40,300	-
Massachusetts	Hospital	58,800	42,800	11,240	55,000	79		Hospital	39,110	45,500	9,580	89,700	204
	Community health center	11,150	17,400	285	11,200	-		Community health center	9,960	16,700	3,030	20,900	-
	Local municilapities <sup>1</sup>	70,904	89,355	35,992	285,820	-		Local municilapities <sup>1</sup>	39,870	19,200	12,970	261,120	-
	Public safety (30 day supply)	37,800	-	-	-	-		Public safety (30 day supply)	6,455	-	-	-	-
	EMS (Private)	3,860	4,600	186	8,000	-		EMS (Private)	5,000	-	-	-	-
	Local BOH	2,460	6,000	396	16,400	-		Local BOH	3,720	1,000	300	6,000	-
	State agency	3,870	4,200	2,240	18,100	-		State agency	1,200	1,050	348	22,400	-
	Other (e.g. home and pediatric care)	51,533	277,630	30,299	526,088	-		Other (e.g. home and pediatric care)	19,290	70,000	7,612	188,172	-
	Total	326,197	617,485	104,314	1,145,208	79		Total	145,775	226,400	40,486	628,592	204
Metro West	Nursing home/Senior living	188,000	21,270	158,900	-	-	Northeastern Massachusetts	Nursing home/Senior living	44,745	113,900	10,576	108,400	_
	Hospital	62,620	29,400	9,174	19,200	136		Hospital	29,730	32,800	2,242	11,600	117
	Community health center	30,200	14,350	4,554	14,000	-		Community health center	2,640	3,300	396	5,000	-
	Local municilapities <sup>1</sup>	83,222	84,952	25,828	181,152	-		Local municilapities <sup>1</sup>	35,459	46,858	13,701	239,300	-
	Public safety (30 day supply)	42,785	-	-	-	-		Public safety (30 day supply)	32,820	-	-	-	-
	EMS (Private)	11,320	16,600	240	4,000	-		EMS (Private)	2,000	6,900	120	10,200	-
	Local BOH	1,560	13,500		6,000	-		Local BOH	2,720	6,000	80	9,200	<u>-</u>
	State agency	2,303	5,800	1,590	18,500	-		State agency	-	-	-	-	-
	Other (e.g. home and pediatric care)	73,091	273,430	31,401	480,550	-		Other (e.g. home and pediatric care)	24,725	118,805	9,169	190,932	-
	Total	408,431	626,032	94,057	882,302	136		Total	174,839	328,563	36,284	574,632	117
Western	Nursing home/Senior living	53,240	142,350	18,242	90,600	-	State agency	Nursing home/Senior living	-	-	-	-	-
Massachusetts	Hospital	36,160	62,300	10,004	-	60	Ğ ,	Hospital	-	-	-	-	-
	Community health center	6,880	14,100	1,706	15,400	-		Community health center	-	-	-	-	-
	Local municilapities <sup>1</sup>	78,078	84,697	28,612	152,980	-		Local municilapities <sup>1</sup>	-	-	-	-	-
	Public safety (30 day supply)	33,015	-	-	-	-		Public safety (30 day supply)	-	-	-	-	-
	EMS (Private)	9,040	6,900	942	25,200	-		EMS (Private)	-	-	-	-	-
	Local BOH	2,685	9,600	300	5,000	-		Local BOH	-	-	-	-	-
	State agency	240	2,300	150	2,200	-		State agency	79,872	390,736	84,658	2,162,280	
	Other (e.g. home and pediatric care)	28,109	131,100	11,983	159,550	-		Other (e.g. home and pediatric care)	-	2,000	240	-	
	Total	247,447	453,347	71,939	450,930	60		Total	79,872	392,736	84,898	2,162,280	31

Note: Total distributions include those from DPH and MEMA. Those state agencies which are not linked to specific geographies are tagged as state agencies. The "other" category includes all entities that cannot be classified as one of the 8 entity types 1. Includes police, fire, EMS



## Department of Corrections on-site testing program

Data as of 5/20/2020 2:00pm

Facility	Population	Positives	Negatives	Inconclusive	Total
Mobile Testing at Massachusetts Correctional Institution – Framingham (MCI-F)	MCI-F inmates	37	64	6	107
	Southern Middlesex Correctional Center (SMCC) inmates	0	40	1	41
	Department of Corrections Staff	2	109	0	111
	Wellpath Staff	1	8	0	g
Mobile Testing at MA Treatment Center (MTC)	MTC Civil and State Inmates	73	360	31	464
	Department of Corrections Staff	5	217	0	222
	Wellpath Staff	0	13	0	13
	Bridgewater State Hospital /CCRS Staff	1	37	0	38
Mobile Testing at Massachusetts Correctional Institution – Shirley (MCI-S)	MCI-S Inmates	91	742	0	833
	Department of Corrections Staff	6	295	0	301
Correctional institution – Sinney (MOI-O)	Wellpath Staff	0	20	0	20
Mobile Testing at MA Treatment Center (MTC)	OCCC Proper Inmates	0	592	0	592
	ISOU/RU Patients at OCCC	1	29	0	30
	Bridgewater State Hospital Civil Commit Patients	1	72	2	75
	OCCC-Minimum Security Inmates	0	84	0	84
	Department of Corrections Staff	2	65	0	67
	Wellpath Staff	0	10	0	10
	Bridgewater State Hospital /CCRS Staff	0	39	1	40
Mobile testing at North Central Correctional Institution(NCCI) - Gardner	NCCI - Gardner Inmates	0	682	0	682
	Department of Corrections Staff	0	55	0	55
	Wellpath Staff	0	3	0	3
Mobile Testing at Massachusetts Correctional Institution – Concord (MCI-C)	MCI-Concord Inmates	0	193	0	193
Mobile Testing at Northeast Correctional Center (NECC)	NECC Inmates	0	148	0	148

Source: Executive Office of Public Safety and Security