Community Service Agency Monthly Report

Explanation of Report

This report provides information on all youth who are members of any of the six MassHealth managed care entities and served by a community service agency.

Data is self reported by the community service agencies and may be slightly different than reports based on billed services.

All data is reported as of the end of the month for each month.

General Acronyms:

CSA: Community Service Agency **ICC:** Intensive Care Coordination

FP: Family Partner

FTE: Full Time Equivalent

YTD: Year to Date LOS: Length of Stay

Referrals:

Referrals are defined as calls to the CSA requesting ICC services on behalf of a member, where the referral source (if not the family/youth themselves) has spoken with the family and believes the member is appropriate for and interested in the ICC service. Referrals exclude calls regarding people who are out of the age range for the service, or who do not have MassHealth Standard or MassHealth CommonHealth. Date for referral is considered date referral made, even if just a message.

Keys to Referral Sources:

Family/Youth: This is a self referral by family or youth

DCF: Department of Children and Families

DMH: Department of Mental Health **DYS:** Department of Youth Services

Page 2

Community Service Agency Monthly Report

Probation:

DDS: Department of Developmental Services

School: Includes pre-school or Headstart **MCI:** Mobile Crisis Intervention Services

In-Home: In-Home Therapy Services

Outpatient: Includes any outpatient behavioral health provider

PCP: Primary Care Provider

Hospital: Only psychiatric hospitals

TCU/CBAT: Transitional Care Units and Community Based Acute Treatment facilities

Referral Status (Based on status at end of month):

Service Started: Youth/family has provided written consent to participate and has met with a care coordinator, not a family partner.

Initial Appointment Offered: Youth for whom an appointment has been offered but the care coordinator, or family partner has not yet met face to face with the family, or the family has not yet accepted the offered appointment time.

Family Not Yet Reached: Youth for whom a referral has been made, but CSA staff are still attempting to reach the youth/family.

Not MassHealth Eligible: Youth who is no longer eligible for Masshealth Standard or CommonHealth.

Referred to Other Service: Youth/family who are referred to more clinically appropriate service, such as MCI, IHT, or outpatient, and who are not interested in ICC at this provider at this time. This includes youth who choose to go to another ICC provider, or another service and who are not added to the wait list for ICC.

Family Declines Service: Youth/family indicates that they are not interested in ICC services at this time, either verbally or in writing to the CSA, OR by not responding to outreach attempts.

Waiting for Preferred Staff: Youth/family who choose to wait to schedule a first appointment in order to work with a particular family partner or care coordinator, or person with particular characteristic (e.g. gender, etc.).

Waiting to Schedule 1st Appointment: Youth/family is waiting for future appointment that is not yet scheduled, due to CSA capacity.

Discharge Reasons

Goals Met: Youth who no longer meets medical necessity criteria because goals has been met and continued services are not required in preventing worsening of behavioral health condition.

Consent withdrawn: Youth/family who indicate they who no longer want services, either by formally withdrawing consent, or by no longer engaging in or participating in services.

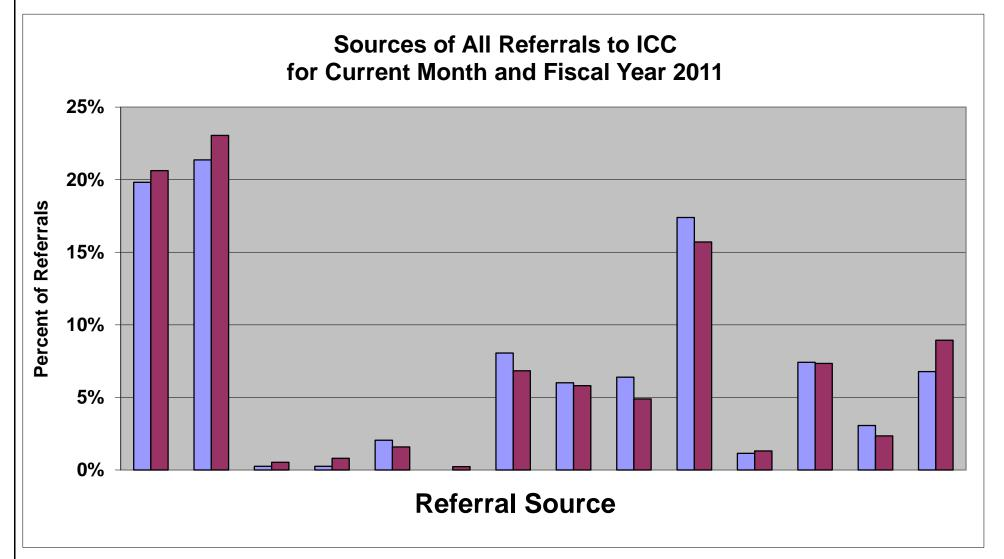
Not SED: Youth who no longer meets medical necessity criteria due to SED criteria no longer being met.

Family Moved: Includes youth/family who move too far away for the current CSA or move out of the CSA area because of a change in caretaker.

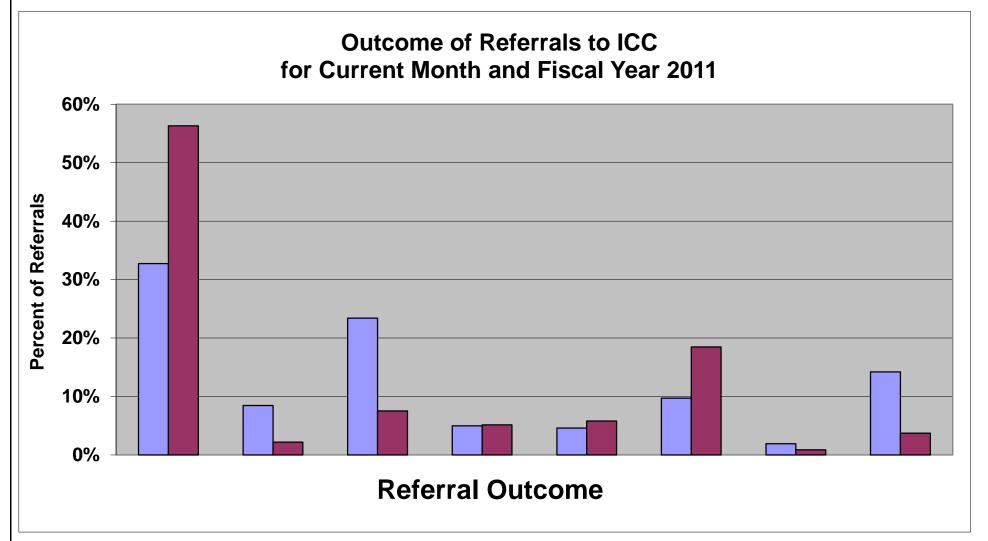
Disenrolled MH: Includes youth disenrolled from MassHealth and youth still enrolled in MassHealth but disenrolled from an ICC eligible benefit category. Does not include youth changing to a different MCE.

Out of home: Includes youth who are placed out of home and unable to return to community even with ICC supports.

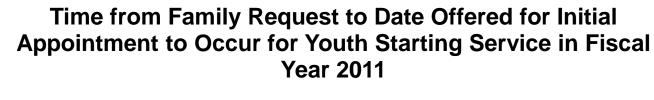
Youth 21: Youth who has aged out because he/she is now 21.

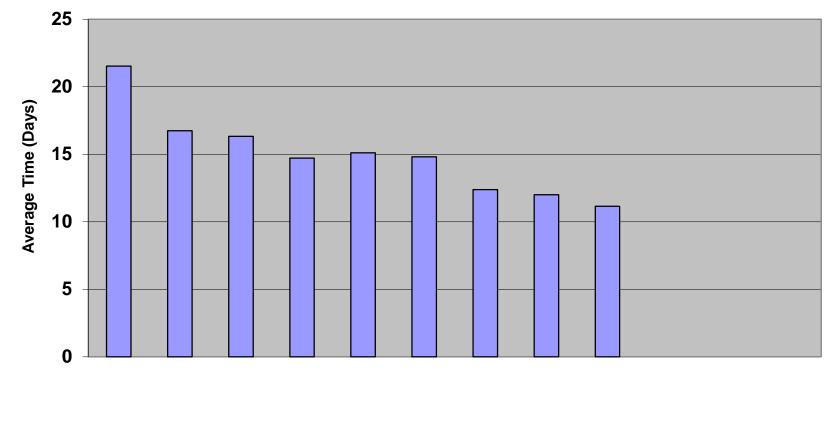


	Family/ Youth	DCF	DMH	DYS	Probation	DDS	School	MCI	In-Home	Out- patient	PCP	Hospital	TCU/ CBAT	Other	
Mar-11 (%)	20%	21%	0%	0%	2%	0%	8%	6%	6%	17%	1%	7%	3%	7%	
YTD (%)	21%	23%	1%	1%	2%	0%	7%	6%	5%	16%	1%	7%	2%	9%	Total
Youth	155	167	2	2	16	0	63	47	50	136	9	58	24	53	782
YTD (N)	1158	1294	30	45	89	13	384	326	275	882	74	412	132	502	5616



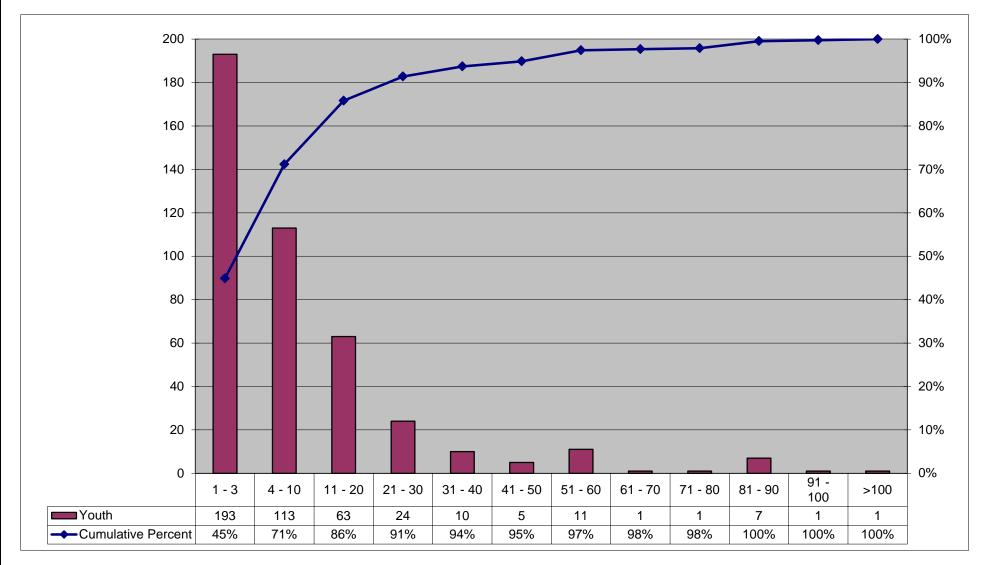
		Initial Appt	Family Not Yet		Referred to	Family Declines	Waiting for	Waiting to Schedule 1st	
	Service Started	Offered	Reached	Not MH Eligible	Other Service	Service	Preferred Staff	Appt	
Mar-11 (%)	33%	8%	23%	5%	5%	10%	2%	14%	
YTD (%)	56%	2%	8%	5%	6%	18%	1%	4%	Total
Youth	256	66	183	39	36	76	15	111	782
YTD (N)	3162	123	422	288	326	1038	49	208	5616





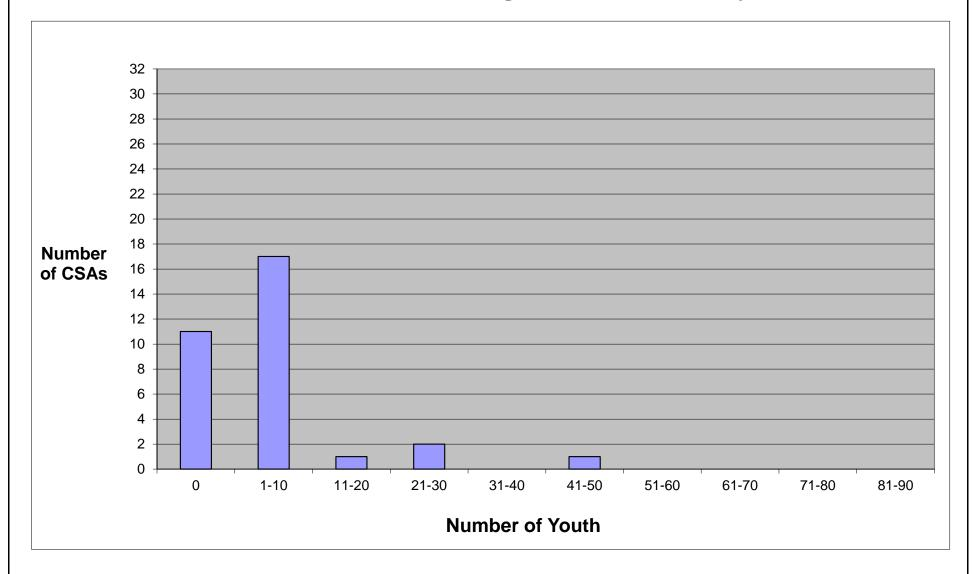
	Jul-10	Aug-10	Sep-10	Oct-10	Nov-10	Dec-10	Jan-11	Feb-11	Mar-11	Apr-11	May-11	Jun-11
Average Time (Days)	21.5	16.7	16.3	14.7	15.1	14.8	12.4	12.0	11.1			
Youth	367	357	348	379	363	362	371	358	430			

Distribution of Time from Family Request to Date Offered for Initial Appointment to Occur for Youth Starting Service in Current Month



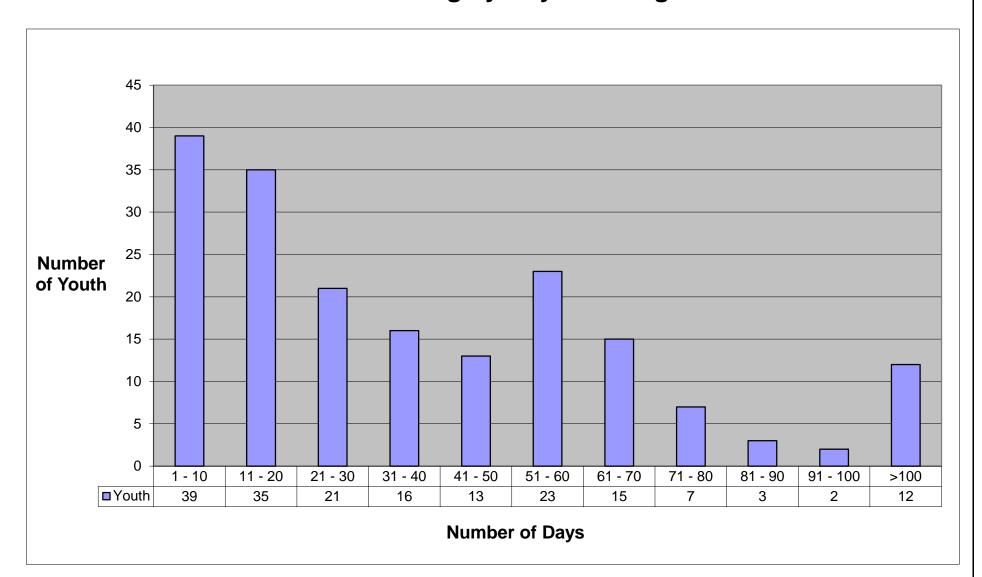
Total youth starting services at end of current month:

Distribution of Youth Waiting at End of Month by CSA



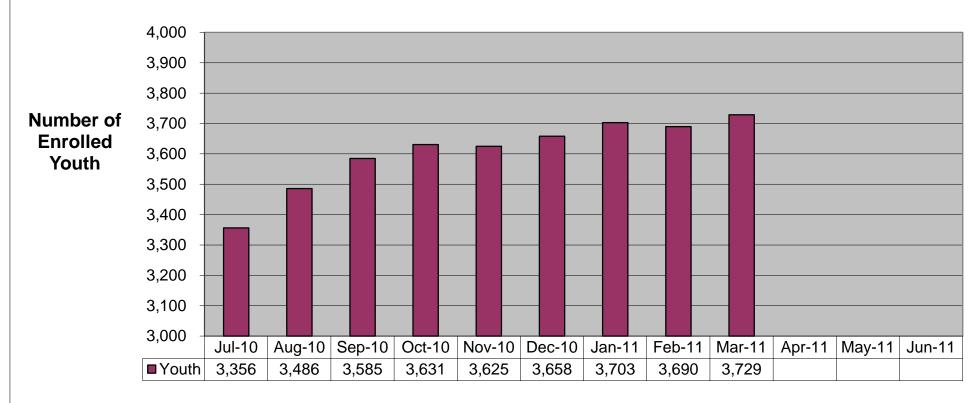
Total youth waiting at end of current month: 186

CSA Monthly Report for March 2011, Report 6 Distribution of Youth Waiting by Days Waiting for Current Month

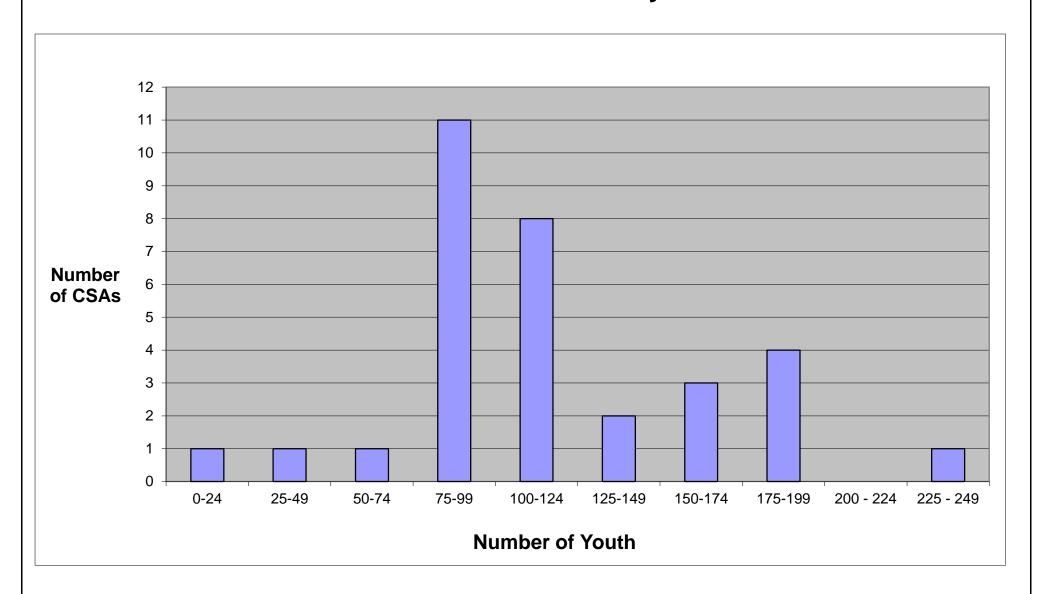


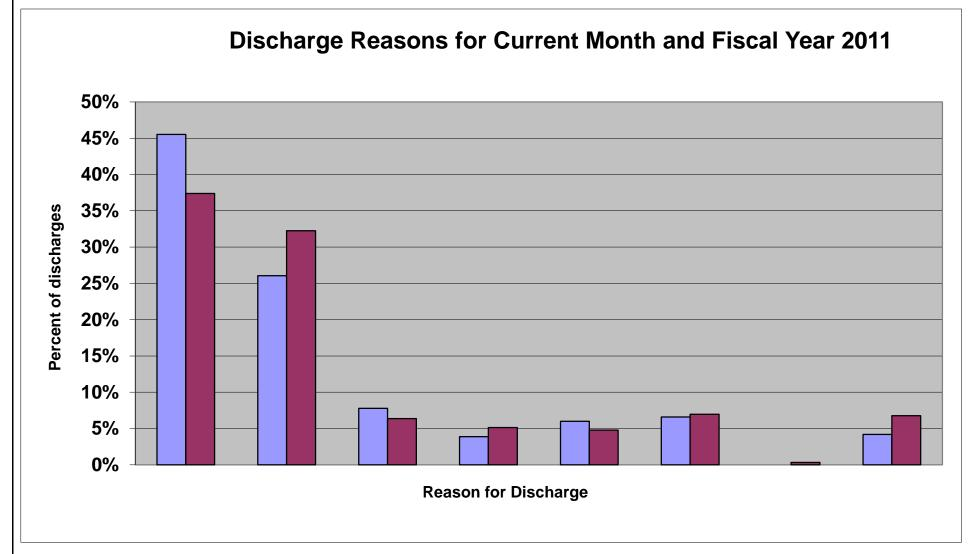
Total youth waiting at end of current month: 186



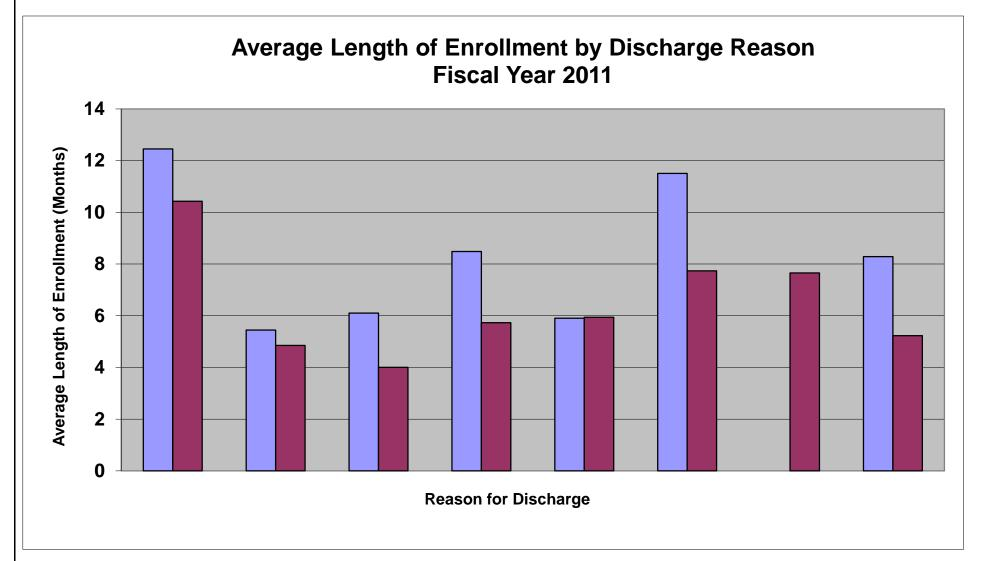


CSA Monthly Report for March 2011, Report 8 Distribution of ICC Youth At End of Month by CSA for Current Month

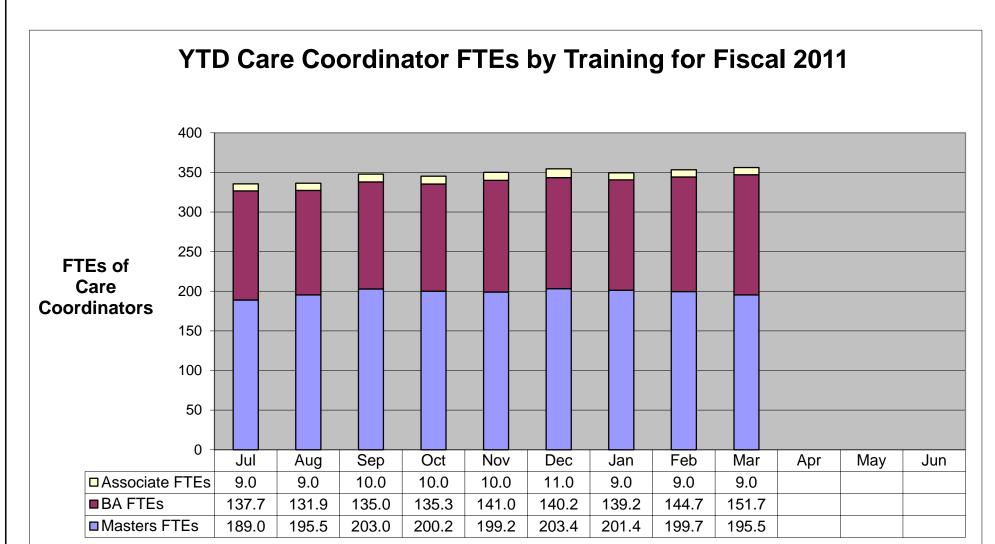




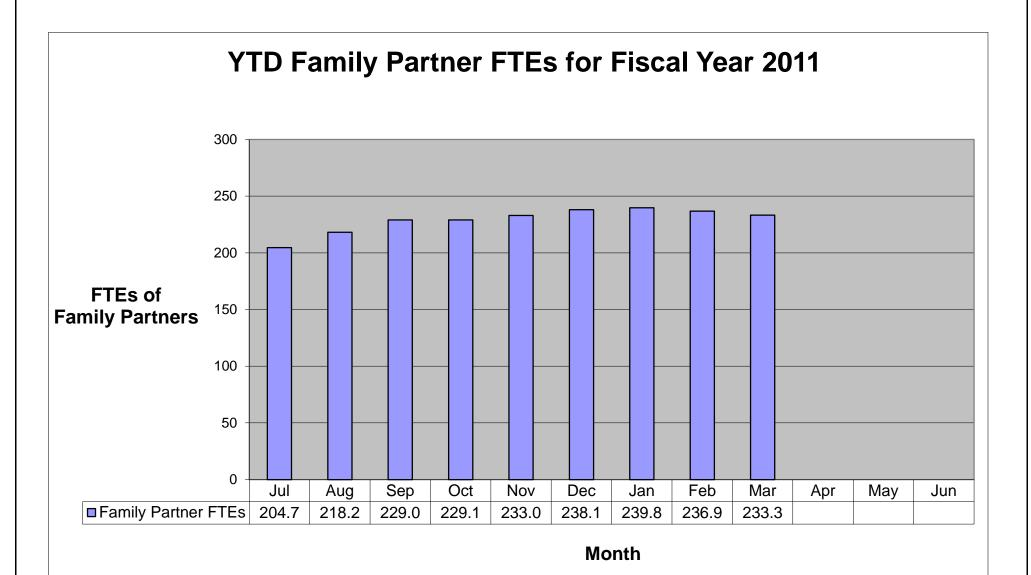
		Consent							
	Goals Met	Withdrawn	Not SED	Family Moved	Disenrolled MH	Out of Home	Youth 21	Other	
Mar-11 (%)	46%	26%	8%	4%	6%	7%	0%	4%	
YTD (%)	37%	32%	6%	5%	5%	7%	0%	7%	Total
 Youth	152	87	26	13	20	22	0	14	334
YTD (N)	1127	972	192	155	144	210	10	204	3014



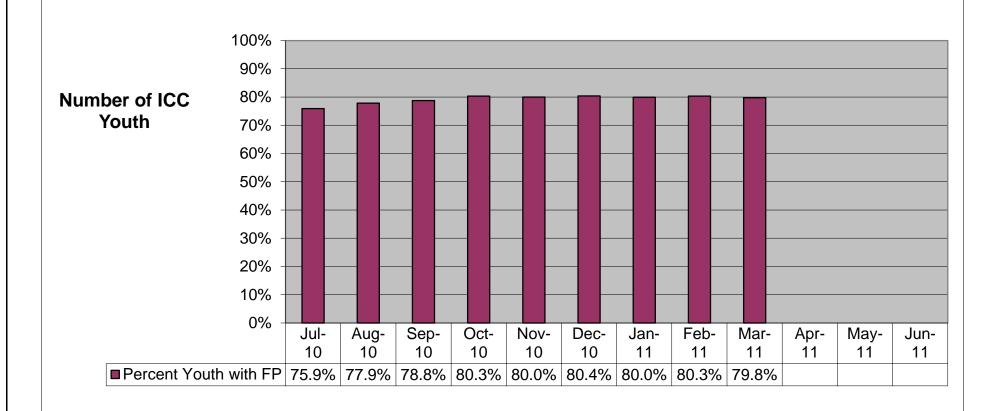
		Consent							1
	Goals Met	Withdrawn	Not SED	Family Moved	Disenrolled MH	Out of Home	Youth 21	Other	
Mar-11 (LOS)	12.4	5.4	6.1	8.5	5.9	11.5	0.0	8.3	
YTD (LOS)	10.4	4.9	4.0	5.7	5.9	7.7	7.7	5.2	Total
Youth	152	87	26	13	20	22	0	14	334
YTD (N)	1127	972	192	155	144	210	10	204	3014



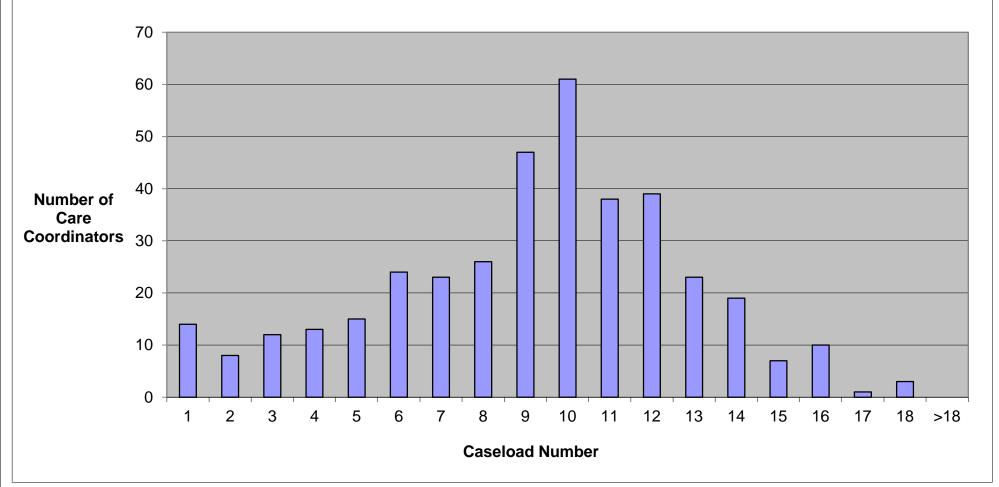
Month











Average Caseload = 9.9

Base on caseload per FTE rounded to nearest whole number.

Does not include Senior Care Coordinator caseloads.