#### **Optimizing Health for All:**

Science, Systems, Sanity

Massachusetts Department of Public Health Partnership Summit January 16, 2014

Eduardo Sanchez, MD,MPH,FAAFP
Deputy Chief Medical Officer
American Heart Association



### Shorter Lives, Poorer Health

- Obesity and diabetes: US has the highest obesity rate among highincome countries. U.S. adults have among the highest prevalence rates of diabetes among peer countries.
- Heart disease: The US death rate from ischemic heart disease is 2nd highest among peer countries. Americans reach age 50 with a less favorable cardiovascular risk profile than their peers in Europe, and adults over age 50 are more likely to develop and die from CVD than are older adults in other high-income countries.
- Chronic lung disease: Lung disease is more prevalent and associated with higher mortality in the US than in the United Kingdom and other European countries.
- **Disability:** Older U.S. adults report a higher prevalence of arthritis and activity limitations than their counterparts in the United Kingdom, other European countries, and Japan.

American

Stroke

Association | Association

American

### 10 most costly medical conditions

| Condition        | National Cost |  |
|------------------|---------------|--|
| Heart disease    | \$90.9 B      |  |
| Cancer           | 71.4          |  |
| Trauma-related   | 67.3          |  |
| Mental disorders | 59.9          |  |
| Osteoarthritis   | 56.2          |  |
| Hypertension     | 47.3          |  |
| Diabetes         | 45.5          |  |
| COPD, Asthma     | 44.5          |  |
| Hyperlipidemia   | 38.5          |  |
| Back problems    | 34.6          |  |




# Top 10 risk factors for health loss in 2010 and the number of deaths attributable to each

| 1.  | Dietary risks          | 678,282 |
|-----|------------------------|---------|
| 2.  | Smoking                | 465,651 |
| 3.  | High blood pressure    | 442,656 |
| 4.  | High body mass index   | 363,991 |
| 5.  | Physical inactivity    | 234,022 |
| 6.  | High blood sugar       | 213,669 |
| 7.  | High total cholesterol | 158,431 |
| 8.  | Ambient air pollution  | 103,027 |
| 9.  | Alcohol use            | 88,587  |
| 10. | Drug use               | 25,430  |

Institute for Health Metrics and Evaluation (IHME),2013





"Insanity: doing the same thing over and over again and expecting different results." - Albert Einstein



# Patient Protection and Affordable Care Act of 2010



# Public Health Spending Linked to Declines in Preventable Deaths

| Mortality rate                     | Percent decrease per 10% spending increase |
|------------------------------------|--|
| Infant deaths per 1000 live births | 6.85                                       |
| Heart disease deaths per 100,000   | 3.22                                       |
| Diabetes deaths per 100,000        | 1.44                                       |
| Cancer deaths per 100,000          | 1.13                                       |
| Influenza deaths per 100,000       | 0.25                                       |

1;30(8).


American American

Heart Stroke

**Association**®

Association

# The Health System



#### Prevention and Public Health Fund

- Improve health and help restrain the rate of growth in private and public sector health care costs
- Expand and sustain national investment in prevention and public health programs
- First year \$500m to \$2b annually
- Prevention, wellness, and public health activities including prevention research, Health screenings, Immunizations



#### The incredible shrinking Prevention Fund

- **2010:** \$250 million to increase the number of clinicians and strengthen the primary care workforce. (hhs.gov)
- 2012: The US Congress cut \$6.5 billion (37%) of Prevention fund and used the funds as part of fixing SGR
- 2013: The administration announces that it will use \$454 million of the \$1 billion 2013 the Prevention Fund for the federal health insurance exchange

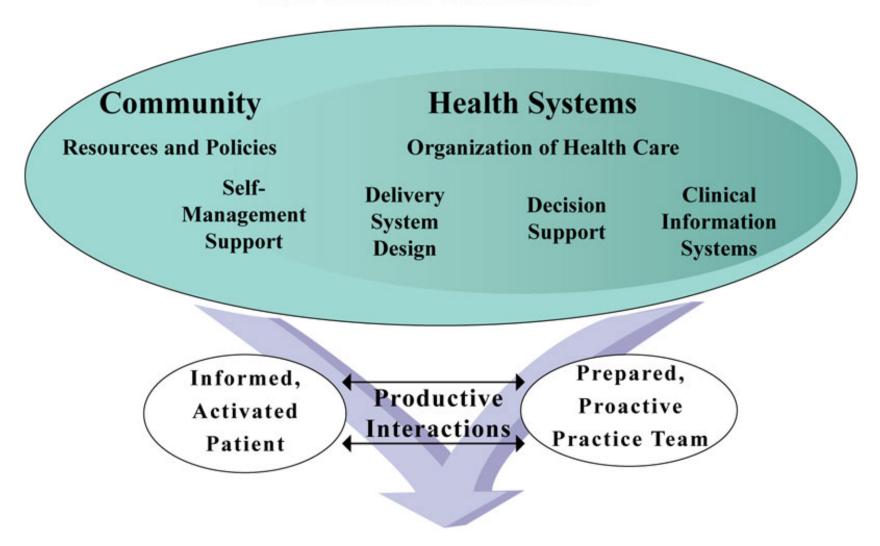


# Challenges Associated with Establishing and Maintaining Population Health Initiatives

- Public health benefits are dispersed and delayed, and success is when "nothing happens"
- Unlike Meredith Grey or Dr. Oz, public health practitioners are not well known and public health programs are taken for granted (think indoor plumbing, water quality, food safety)
- Approaches can involve regulation or fees or taxes and can generate fierce opposition
- Public health sometimes clashes with moral values (think HPV or needle exchange)
- Population health improvement requires actions and resources outside of public health

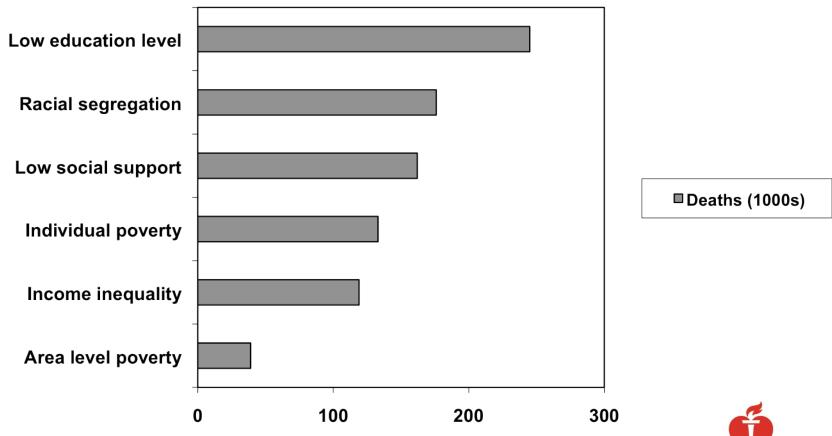


#### The Chronic Care Model



#### **Improved Outcomes**

# Relationship between Social Determinants and Mortality (2000)



#### Place Matters

#### Neighborhood Effects on the Long-Term Well-Being of Low-Income Adults

- •Moving from a high-poverty to lower-poverty neighborhood leads to long-term (10- to 15-year) improvements in adult physical and mental health and subjective well-being, despite not affecting economic self-sufficiency.
  - Lower levels of obesity, diabetes, and depression
- •A decline in neighborhood poverty (13 percentage points) increases subjective well-being by an amount equal to the gap in subjective well-being between people whose annual incomes differ by \$13,000—a large amount given that the average control group income is \$20,000.



#### Place Matters

#### Predictors of upward mobility

- Metropolitan areas where poor families were more dispersed in mixed income neighborhoods
- More two-parent households
- Better elementary and high schools
- More civic engagement, including membership in religious and community groups



#### The American Healthcare Paradox

- Experts puzzle over why the U.S. spends more on health care but suffers poorer outcomes than other industrialized nations.
- In the US, health is conceived of quite narrowly as an output of health care services and medical care. The US invests aggressively and spends exorbitantly in health care services to build hospitals and pay physicians, buy medical technology, under the assumption that this will create health for the population.
- The authors get to the root of this paradox: We've left out of our tally the most impactful expenditures countries can make to improve their citizens' health—investments in social services.
- Narrow definitions of "health care," archaic divisions in the distribution of health and social services, and the US's allergy to government programs combine to create preventable suffering and cost.
- There are health status problems the ACA of 2010 won't solve.



# The Massachusetts Prevention & Wellness Trust Fund

- Passed into law in August 2012 as a part of health care cost containment legislation (Chapter 224)
- Will invest \$60 million over 4 years in evidence-based community prevention activities through competitive grants.
- The Department of Public Health (DPH) with Wellness and Prevention Advisory Board input, will administer the funds, 75% will be spent on competitive grants to reduce rates of preventable health conditions, reduce health disparities, increase healthy behaviors, increase the adoption of workplace-based wellness programs, build the evidence-base of effective prevention programs



# The Massachusetts Partnership for Health Promotion and Chronic Disease Prevention

Massachusetts Coordinated Health Promotion and Chronic Disease Prevention Plan – Communities of Practice

- Healthy eating
- Physical Activity
- Built environment
- Tobacco-free living
- Clinical preventive services and population health management
- Community and healthcare linkages
- Access to state and local data



#### **AHA 2020 Impact Goal**

By 2020, to improve the cardiovascular health of all Americans by 20%, while reducing deaths from cardiovascular disease and stroke by 20%.





### Health at 50: Predictive of Healthy Aging

- The absence of established risk factors at 50 years of age is associated with very low lifetime risk for CVD... and markedly longer survival. These results should promote efforts aimed at preventing development of risk factors in young individuals.
- Given the high lifetime risks and lower survival in those with intermediate or high risk factor burden at 50 years of age, these data may be useful in communicating risks and supporting intensive preventive therapy.

Vol 120, No 13, September 29, 2009 ISSN 0009-7322 http://circ.ahajournals.org



# Circulation

JOURNAL OF THE AMERICAN HEART

# AHA Special Report

Defining and Setting National Goals for Cardiovascular The American Heart Association's Strategic Impact Goal Through 2020

Vuling Hong, MD, MSc, PhD, FAHA\*; Darwin Labarthe, MD, MPH, PhD, FAHA\*; Darwin Labarthe, MD, MDH, FAHA. Lawrence LAgrel MD, MDH, FAHA. Lawrence LAgrel Tuing Hong, MD, MOC, PHD, PAHA"; Darwin Labarne, MD, MPH, FAHA;

Dariush Mozaffarian, MD, DrPH, FAHA; Lawrence J. Appel, MD, MD DID EAHA. Root Crossland Did. Storber Doniels MD DID EAHA. Root Crossland Did. Storber Doniels 

Linda Van Horn, PhD, RD, FAHA; Kurt Greenlund, PhD\*; Stephen Daniels, MD, PhD, FAHA; Arnett, PhD, FAHA; Donna K. Arnett, PhD, FAHA; Onna FAHA; Onna PhD: Michael S. Lauer, MD, FAHA; Onna PhD; Michael S. Lauer, MD, FAHA; Onna n Nichol, MD, MPH, FAHA; Gordon F. Tomaselli, MD, PhD; Michael S. Lauer, MD, FAHA; Ordon F. Tomaselli, MD, PhD; Michael S. Lauer, MD, EAHA; Gregg C. Fonarow, MD, FAHA; P. Michael Ho, MD, EAHA; Váronique Roper MD FAHA; Váronique Roper MD FAHA; Váronique Roper Marie Robertson MD FAHA; Váronique Roper MD FAHA; Váronique Roper Marie Robertson MD FAHA; Váronique Roper MD FA Gregg C. Fonarow, MD, FAHA; P. Michael Ho, MD, PhD; Michael S. Lauer, MD, FAHA; Véronique Roger, MD, FAHA; Véronique Roger, MD, FAHA; Véronique Roger, MD, FAHA.

Frederick A. Masoudi, MD, MPH; Rose Marie Robertson, MD, Clyde W, Vancy MD, FAHA.

Frederick A. Masoudi, MD, MD, FAHA. Paul Sorlie PhD. Clyde W, Vancy MD, FAHA. Lee H. Schwamm, MD, FAHA; Paul Sorlie, PhD; Clyde W. Yancy, MD, FAHA; Task Force Wayne D. Rosamond, PhD, FAHA; on behalf of the American Heart Association Strategic Planning Task Force Wayne D. Rosamond, PhD, FAHA; on behalf of the American Heart Association Strategic Planning Task Force



#### AHA 2020 Strategic Impact Goals

Defining cardiovascular health

| HEALTH BEHAVIORS   | HEALTH FACTORS   |
|--|--|
| <ul><li>Smoking</li><li>Diet</li><li>Physical Activity</li><li>Body Weight</li></ul> | <ul><li>Glucose</li><li>Cholesterol</li><li>Blood Pressure</li></ul> |

- 39% of Americans think they are in ideal CV health
- Prevalence of ideal cardiovascular health in adults is actually less than 1%!

American

Association |

American Stroke

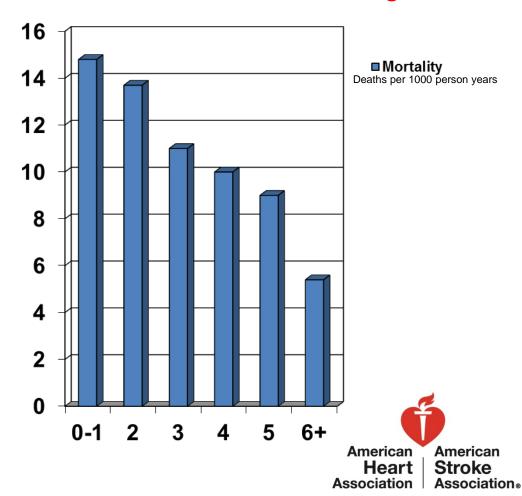
Association<sub>®</sub>

#### Cardiovascular Health Definitions

|            | LIFE'S SIMPLE 7  | POOR                                      | INTERMEDIATE   | IDEAL   |
|------------|--|---|--|---|
|            | Smoking Status  Adults >20 years of age Children (12–19)               | Current Smoker<br>Tried prior 30 days     | Former ≤ 12 mos  | Never /quit ≥ 12 mos  |
| *          | Physical Activity Adults > 20 years of age Children 12-19 years of age | None<br>None                              | 1-149 min/wk mod or<br>1-74 min/wk vig<br>or 1-149 min/wk mod + vig<br>>0 and <60 min of mod or vig every<br>day | 150+ min/wk mod or 75+ min/wk vig or 150+ min/wk mod + vig  60+ min of mod or vig every day |
| <b>₩</b> K | Healthy Diet  Adults >20 years of age Children 5-19 years of age       | 0-1 components<br>0-1 components          | 2-3 components 2-3 components  | 4-5 components<br>4-5 components  |
| 9          | Healthy Weight  Adults > 20 years of age Children 2-19 years of age    | ≥30 kg/m²<br>>95 <sup>th</sup> percentile | 25-29.9 kg/m2<br>85th-95th percentile  | <25 kg/m²<br><85 <sup>th</sup> percentile   |
|            | Blood Glucose  Adults >20 years of age Children 12-19 years of age     | 126 mg/dL or more<br>126 mg/dL or more    | 100-125 mg/dL or treated to goal<br>100-125 mg/dL  | Less than 100 mg/dL<br>Less than 100 mg/dL  |
|            | Cholesterol  Adults >20 years of age Children 6-19 years of age        | ≥240 mg/dL<br>≥200 mg/dL                  | 200-239 mg/dL or treated to goal<br>170-199 mg/dL  | <170 mg/dL  |
|            | Blood Pressure Adults >20 years of age                                 | SBP ≥140 or DBP ≥90 mm Hg                 | SBP120-139 or DBP 80-89 mm Hg or<br>treated to goal  | <120/<80 mm Hg  |
| ,          | Children 8-19 years of age   | >95th percentile                          | 90th-95th percentile or SBP ≥120 or<br>DBP ≥80 mm Hg   | <90th percentile  |

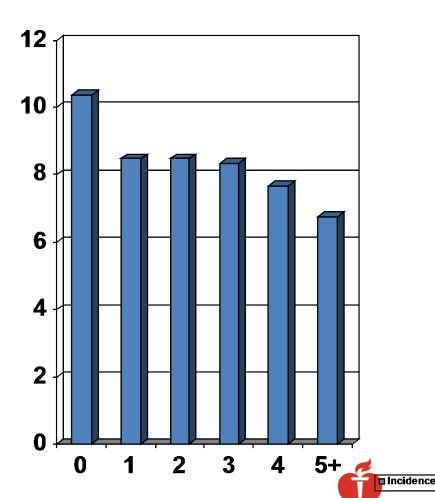
# More Means Less: Heart Health Factors and Mortality

- No Tobacco use
- Physical activity
- Healthy eating
- Healthy Weight
- Normal Blood pressure
- Normal Cholesterol
- Normal Hemoglobin A1c (normal blood glucose levels)



#### More heart health means less cancer

- Risk of cancer dropped in stepwise fashion as a greater number heart health factors were met
- Persons with 5-7 factors had an adjusted risk 38% less than that of individuals with no factors.
- Among 4 major cancers lung, colon, prostate, breast,– the inverse relationship between the number of heart health factors and cancer risk was strongest for lung cancer, significant for colon and prostate cancer, but not breast cancer.



American

Association

American

Association<sub>®</sub>

Stroke

### Diabetes Prevention Program (DPP)

|  | Placebo | Metformin | Lifestyle |
|--|---------|-----------|-----------|
| Incidence of diabetes (percent per year)               | 11.0%   | 7.8%      | 4.8%      |
| Reduction in incidence compared with placebo           | _       | 31%       | 58%       |
| Number needed to treat<br>to prevent 1 case in 3 years | _       | 13.9      | 6.9       |



#### **Heart Health**

#### **Action Strategies**

- **Activate** stakeholders to advance the **health environment** of communities through alignment of **public policy** and **systems** change efforts.
- **Activate** individuals in the health of their communities, the conversation about health, and changing their own health.

#### **GOAL**

Increase the percentage of all Americans who live in environments that support healthy eating, active lifestyles, smoke-free air, quality care and emergency response.

Increase the percentage of all Americans who optimize their cardiovascular and brain health.

#### **EMPHASIS**

Emphasize no smoking, healthy diet and physical activity in children and younger adults.





Emphasize no smoking, control of blood pressure and cholesterol in adults.



- Optimize outcomes and quality of life for those with chronic disease.
- Optimize early detection, acute event treatment, post-event outcomes and quality of life.





## Community-Clinical Linkages

- A clinical system initiative to improve blood pressure control
- A community-based blood pressure control awareness and activation initiative
- A communications strategy to link the two



#### Blue Zones

#### Five zones

- Okinawa, Japan
- Sardinia, Italy
- Nicoya, Costa Rica
- Ikaria, Greece
- Loma Linda, California

#### 9 principles

- Move naturally
- Know your purpose
- Down shift
- 80 percent rule
- Plant slant
- Wine at 5
- Family first
- Belong
- Right tribe



## Community-Clinical Linkages

- Texas Health Resources (THR)
- Healthways: Blue Zone




### The Right to Health

- •The right of every person to enjoy the highest attainable standard of physical and mental health is an established international legal precept whose origins date back to 1946 in the constitution of the World Health Organization (WHO), which identified the "enjoyment of the highest attainable standard of health" as "one of the fundamental rights of every human being."
- In 1948, the United Nations (UN) General Assembly adopted the Universal Declaration of Human Rights (UDHR), article 25 of which guarantees the right to "a standard of living adequate for the health and well-being . . . including food, clothing, housing and medical care."



# The Health System



# Sanity

Redefine health and healthcare.



### Science

Apply evidence-based community health, population health, and patient-centered clinical care



## Systems

#### It is rocket science! Systems Engineering

- An interdisciplinary approach and means to enable the realization of successful systems, that
  - focuses on defining customer needs and required functionality, documents requirements,
  - proceeds with design synthesis and system validation while considering the complete problem
  - integrates all the disciplines and specialty groups into a team effort forming a structured development process that proceeds from concept to production to operation.



#### 6 Solutions for Changing Communities

