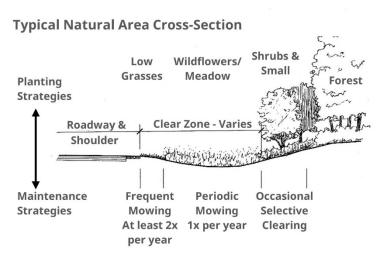
Project Development and Design Guide



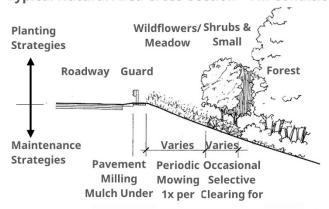
THIS IS A PART OF:

Chapter 13: Landscape Design

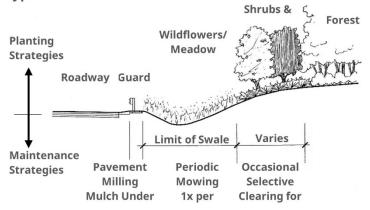
Figure 13-3: Typical Landscape Areas at Natural Sites



Typical Natural Area Cross-Section - Fill Condition



Typical Natural Area Cross-Section - Cut Condition



Source: MassDOT