

## **Highway Administrator's Report**

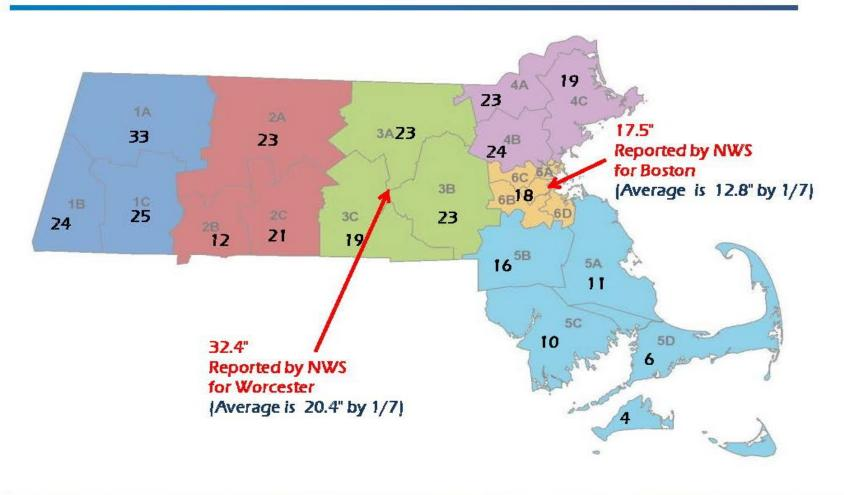
Jonathan L. Gulliver January 2021

## Snow & Ice Update





FY21 Snow Fall Amounts by District Sub-Areas (inches) of 1/7/2021 Amounts are area averages reported by MassDOT personnel at depots throughout the season.

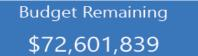


## **S&I Budget Update**

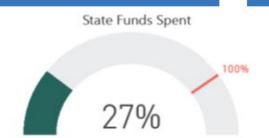




Total YTD Expenditures 25,140,358



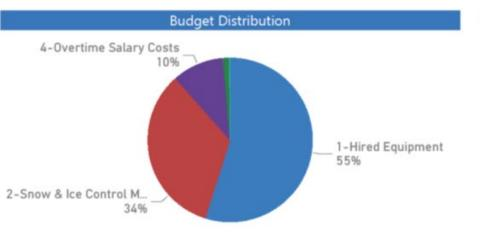
Toll Funds Spent

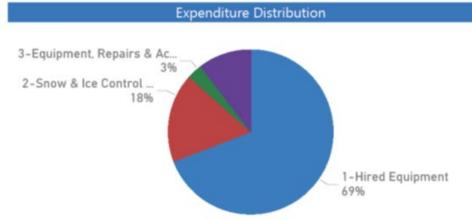


125%

**Expenditues from SIMS** 

\$17,388,213 Equipment Cost





"This report is real time data. It consists of expenditure transactions entered and accepted into the accounting system (MMARS) as well as incurred Hired Equipment expenses that are not reflected in MMARS due to timing."

## Snow & Ice Update

#### Snow & Ice Staff and Equipment

 850 MassDOT employees (includes seasonal support staff and temporary S&I drivers)

Snow and Ice Control Equipment					
Equipment Type	<u>Hired</u>	<u>State</u>	<u>Total</u>		
Front End Loaders	316	136	452		
Combos (Spreaders with Plows)	1,263	256	1,519		
Plows	1,629	142	1,771		
Tow-Plows	0	19	19		
Tankers	47	3	50		
Other	216	20	236		
Totals	3,471	576	4,047		



#### Snow & Ice Technologies

GPS devices on all hired combos.



- 25 new Mobile Road Weather Information Sensors for District Area Supervisors.
  - Monitors road and air temperature, relative humidity, dew/frost point, surface condition and most importantly, grip.

X air temperature	♥ \$ ¥  #	ad 100% ■ 12:39
26.0₅	0.82	=
road temperature	surface state	
27.0₅	dry	•




# Exit Renumbering Construction Update

#### **Work Completed to date:**

- Route 140
- Interstate 195
- Route 25
- Route 3
- Route 6

## Massachusetts Department of Transportation Highway Division



#### **Upcoming work:**

- I-90 (MA Turnpike) West of I-95 complete
- Interstate 295
- Route 24

All work is weather dependent and start dates may be adjusted accordingly.

www.newmassexits.com
Project/Schedule Updates
Interactive Map

### Chapter 90 Program





- Chapter 90 entitles cities and towns to reimbursements on eligible projects
- Apportionments are determined based on a formula of lane miles, population, and employment
- Eligible project elements include things such as:
  - Highway construction, preservation and improvement projects
  - Pedestrian and bicycle facilities
  - Road building machinery, equipment and tools
- Program updates are underway:
  - Integration into MaPIT
  - Development of new resource documents



## Municipal Small Bridge Program

- This five-year, \$50M program provided cities and towns with financial support for small bridge replacement, preservation, and rehabilitation projects
  - These small bridges are not eligible for federal aid under existing programs
- Each municipality qualifies for up to \$500,000 per year
  - Any overages are the responsibility of the municipality

Round	Grants Awarded	Total Funding Awarded
1	33	\$16.5M
2	11	\$4.8M
3/4/5	41	\$19.6
6/7	27	\$6.45M
Emergency	5	\$2.5M
<b>Grand Total</b>	117	\$49.9M





## Small Bridge Program Funding Distribution

