

Agenda

Project Updates

- Project/Schedule Update
- Work in Progress
- Project MBE/WBE Participation Plan
- Project VBE Participation Plan
- Business Participation Payment Report
- Workforce Hours Report
- Ongoing Outreach
- Questions







Phase 1 Milestone Schedule

Scope	Planned
Temp Weather Tight (Level 2-5)	2/21/2025
Temp Weather Tight (Level 2 & Above)	7/10/2025
Permanent Power Available	9/16/2025
Building Weather Tight	1/30/2026
MDFs and IDFs Turned over to Owner	5/8/2026
Owner's Network Availability	7/8/2026
Complete Fire Alarm Testing	7/28/2026
Start FF&E	9/8/2026
Certificate of Occupancy	11/2/2026
Phase 1 Substantial Completion	11/9/2026







Work in Progress – Overall Site









Work in Progress – Window installation unitized and stick built curtainwall










Work in Progress – MEP Installation ongoing (B, L1 and L2)









Work in Progress – Roof well and anchors










Window Installation – Masonry installation at the South facade









Project MBE/WBE Participation Plan

Total GMP \$401,558,505

Contract Goals

MBE \$18,873,250

WBE \$30,920,005

MBE

4.7%

WBE

7.7%

Current Awards

MBE \$17,942,041

WBE \$32,006,370

MBE

4.5%

WBE

8.0%







Project VBE Participation Plan

Total GMP \$401,558,505

Contract Goals

VBE \$12,046,755

Current Awards

VBE \$15,197,900

VBE

3.0%

VBE

3.8%







MBE Participation – Paid through DCMS January Audit 2025

Bid Package Description	Prime / Filed Sub		Current Subcontract Value	MBE Paid to Date	Percent to Full Subcontract	Percent to Goal	
Prime Contracts							
Demolition & Abatement - Dorm & Chiller	American Environmental, Inc.		\$ 610,776.00	\$ 601,298.20	98.4%	0.1%	
Demolition & Abatement - Main	*Not yet identified		\$ -	\$ -	0.0%	0.0%	
Roofing and Flashing	Titan Roofing, Inc.		\$ 3,383,129.00	\$ 81,700.00	2.4%	0.0%	
Tier Packages (Trade-Description)	Tier Subcontractor						
Concrete Prime - Tier 2 Installation of Reinforcing	Regis Steel Corp		\$ 1,215,000.00	\$ 881,566.15	72.6%	0.2%	
Structural Steel - Tier 3 Welding	Trident Production Welding		\$ 850,000.00	\$ 705,000.00	82.9%	0.2%	
Fireproofing Prime - Tier 2 Labor for Carpentry Fireproofing Support	Triple J Drywall & Carpentry, Inc.		\$ 90,000.00	\$ 90,000.00	100.0%	0.0%	
Drywall Prime - Tier 2 Fumishing Labor For Taping/Carpentry Support	Scorpions Contracting, Inc.		\$ 23,650.00	\$ 23,650.00	100.0%	100.0%	
Drywall Prime - Tier 2 Fumishing Labor For Taping	American Finish Systems, Inc.		\$ 1,480,000.00	\$ -	0.0%	0.0%	
Acoustical Tile Prime - Tier 2 Furnishing Labor For Carpentry Support	Triple J Drywall & Carpentry, Inc.		\$ 72,000.00	\$ -	0.0%	0.0%	
Food Service Equipment Prime - Tier 2 Sheetmetal installation	Titan Roofing, Inc.		\$ 100,000.00	\$ -	0.0%	0.0%	
Plumbing Prime - Tier 2 Fumish & Installation of Plumbing Insulation	Kim Industries, Inc.		\$ 1,116,000.00	\$ -	0.0%	0.0%	
HVAC Prime - Tier 2 Material and Field Labor	Kim Industries, Inc.		\$ 3,975,000.00	\$ 28,500.00	0.7%	0.0%	
Electrical Prime - Tier 2 Fumish & Install Systems	KB-Mac, Inc.		\$ 3,032,664.00	\$ -	0.0%	0.0%	
Earthwork Prime - Tier 2 Trucking of Materials To & From the Site	C&C Contractors, LLC		\$ 1,162,000.00	\$ 840,851.25	72.4%	0.2%	
Earthwork Prime - Tier 2 Installation of Reinforcing	Regis Steel Corp		\$ 100,000.00	\$ 45,318.56	45.3%	0.0%	
Earthwork Prime - Tier 2 Fumish & Install Asphalt Paving	Don Martin Corp		\$ 300,000.00	\$ 369,437.57	123.1%	0.1%	
Material Only (Prime Trade-Description)	Material Supplier	Current Subcontract	15% of Subcontract				
		Value	ollar value for credit				
Ceramic Tile Prime - Tier 2 Fumishing Materials	ST Materials & Equipment, LLC	\$ 150,000.00	\$ 22,500.00	\$ -	0.0%	0.0%	
Plumbing Prime - Tier 2 Fumish Only Plumbing Materials	JHP Industrial Supply Company, Inc.	\$ 986,483.00	\$ 147,972.45	\$ 32,701.92	22.1%	0.0%	
HVAC Prime -Tier 2 Fumish Only HVAC Materials	Carl-Louis & Co., Inc.	\$ 900,000.00	\$ 135,000.00	\$ 49,109.29	36.4%	0.0%	
Electrical Prime - Tier 2 Fumish Low Voltage Materials	Certified Connections, Inc.	\$ 1,000,000.00	\$ 150,000.00	\$ •	0.0%	0.0%	
					Percent to Full Subcontract	Percent to Projected Goal	Pı (







11 March 2025

20.4%

0.9%

4.5%

17,965,691.45 \$ 3,667,321.73

WBE Participation – Paid through DCMS January Audit 2025

Bid Package Description	Prime / Filed Sub		Current Subcontract Value	WBE Paid to Date	Percent to Full Subcontract	Percent to Goal
Prime Contracts						
Final Cleaning	Front Line, Inc.		\$ 701,550.00	\$ -	0.0%	0.0%
Doors, Frames, and Hardware	Thompson Company, Inc.		\$ 5,631,924.00	\$ 101,868.50	1.8%	0.0%
Carpet	Ayotte & King for Tile, Inc.		\$ 103,478.00	\$ 3,304.00	3.2%	0.0%
Window Treatments	Contexture		\$ 2,470,093.00	\$ 251,462.48	10.2%	0.1%
Resilient Flooring	Ayotte & King for Tile, Inc.		\$ 3,575,000.00	\$ 41,572.00	1.2%	0.0%
Tier Packages (Trade-Description)	Tier Subcontractor					
Concrete Prime - Tier 2 Furnishing Reinforcing	Rebars & Mesh, Inc.		\$ 1,400,000.00	\$ 1,249,162.50	89.2%	0.3%
Steel Prime - Tier 3 Install Shear Connectors	Composite Co., Inc.		\$ 187,610.00	\$ 162,992.60	86.9%	0.0%
Millwork Prime - Tier 2 Installation of Millwork	J. Thibert Architectural Woodwork Installation		\$ 1,924,092.00	\$ -	0.0%	0.0%
Millwork Prime - Tier 2 Labor for loading of materials and clean up	Front Line, Inc.		\$ 937,500.00	\$ -	0.0%	0.0%
Drywall Prime - Tier 2 Labor For Carpentry Support	Adams and Ruxton Construction Company		\$ 725,000.00	\$ -	0.0%	0.0%
Drywall Prime - Tier 2 Labor For Carpentry Support	Advanced Scaffold Services of N.E. LLC		\$ 39,250.00	\$ 6,498.00	16.6%	0.0%
Plumbing Prime - Tier 2 Furnish & Installation of Plumbing Materials	413 Plumbing & Heating, Inc.		\$ 1,620,000.00	\$ 497,929.11	30.7%	0.1%
HVAC Prime - Tier 2 Furnish & Installation of Sheetmetal Ductwork	L.K. Sheet Metal, Inc.		\$ 5,500,000.00	\$ 707,852.60	12.9%	0.2%
Electrical Prime - Tier 2 Furnish & Install Site Lighting	Chapman Construction Group, Inc.		\$ 1,308,394.00	\$ -	0.0%	0.0%
Electrical Prime - Tier 2 Material and Install Gear and Lighting Package	Seaport Energy Co., Inc.		\$ 2,811,675.00	\$ 1,534,692.34	54.6%	0.4%
Earthwork Prime - Tier 2 Furnishing & Installing/ReloTemporary Site Fence	Guardrail Solutions, LLC		\$ 494,875.00	\$ 290,615.92	58.7%	0.1%
Earthwork Prime - Tier 2 Silt Fence, jute mesh & temp seeding	CSL, Inc.		\$ 142,038.00	\$ 128,664.20	90.6%	0.0%
Landscaping Prime - Tier 2 Labor and site clean up	Front Line, Inc.		\$ 900,000.00	\$ -	0.0%	0.0%
Material Only (Prime Trade-Description)	Material Supplier	Contract Value	15% of Subcontract dollar value for credit			
Masonry Prime - Tier 2 Furnish only masonry materials	Architectural Products, Inc.	\$ 750,000.00	\$ 112,500.00	\$ 12,676.03	11.3%	0.0%
Steel Prime - Tier 3 Furnish only of Safety Screening System	Essential Perimeter	\$1,972,250.00	\$ 295,837.50	\$ 275,924.40	93.3%	0.1%
Curtain Wall, Windows & Panels Prime -Tier 2 Furnish Louvers & Vents	Architectural Products, Inc.	\$ 3,907,941.00	\$ 586,191.15	\$ 432,429.02	73.8%	0.1%
Painting Prime -Tier 2 Furnish Only Painting Supplies	Heritage Construction & Supply	\$ 156,059.00	\$ 23,408.85	\$ -	0.0%	0.0%
HVAC Prime - Tier 2 Furnish Only Controls Material	Northeast Controls Panel Fabrication. Inc.	\$ 600,000.00	\$ 90,000.00	\$ 3,000.00	3.3%	0.0%
					Percent to Full Subcontract	Percent to Projected Goal





12 March 2025

32,006,369.50 \$ 6,176,291.16

8.0%

1.5%

VBE Participation – Paid through DCMS January Audit 2025

Bid Package Description	Prime / Filed Sub	Curre	ent Subcontract Value		VBE Paid toDate	Percent to Full Subcontract	Percent to Goal	
Management	Commodore Builders	\$	12,000,000.00)	\$ 4,765,305.64	39.7%	1.2%	
Prime - Waterproofing and Dampproofing	Superior Caulking & Waterproofing Co., Inc.	\$	3,188,000.00)	\$ 643,720.00	20.2%	0.2%	
						Percent to Full Subcontract	Percent to Projected Goal	Projected GOAL
		\$ 15	5,188,000.00	\$	5,052,712.78	36.6%	1.3%	3.8%



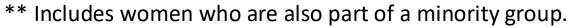


Workforce Participation - *Percentages as of 03-09-2025

Goal	All Workers	Minority 15.3%	Women 6.9%	Veterans 7%
Reported Hours	285,361.09	67,245.78	29,603.13	24,688.25
	N/A			

Goal	Apprentice 20%	** Minority, Women, Veteran Apprentices. 40% of 20% Apprentices
Reported Hours	56,456.50	39,908.25.00
% percent	20%	More than 40%

Goal – 40% of 20% Apprentices	Minority Apprentices	*Women Apprentices	• •	Minority & Women Apprentices
Reported Hours	20,614.50	16,897.25	2,486.50	5,764.00
% percent	37%	30%	4%	10%



^{*} Percentages are based on hours reported in DCMS LCPtracker







Workforce Participation February

					Apprentice	Goal 20%	Minority	Goal 15.3%	Women	Goal 6.9%	Veteran	Goal 7%
Division	Description	Tier 1 Contractor	Tier 2 or 3 Contractor	Total Hours	Hours	%	Hours	%	Hours	%	Hours	%
Division 01	Scaffolding	BrandSafway Services LLC, Inc.	TICLE OF S CONTRACTOR	1,673.50	455.50	27.2%	836.50	50.0%	151.00	9.0%	-	0%
Division 06	Rough Carpentry + Progress Cleaning	Charles Services & Equipment		1,788.00	634.00	35.5%	746.00	41.7%	488.00	27.3%	114.00	6%
Division 03	Cast-In-Place Concrete	Manafort-Precision, LLC		-	-	0.0%	-	0.0%	-	0.0%	-	0%
Division 04	Masonry	Capasso Enterprises Inc.		497.50	-	0.0%	240.50	48.3%	-	0.0%	-	0%
Division 05	Structural Steel	Les Constructions Beauce Atlas, Inc.	Prime Steel Erecting, Inc.	1,805.00	361.00	20.0%	133.00	7.4%	-	0.0%	54.00	3%
Division 05	Structural Steel	Les Constructions Beauce Atlas, Inc. / Prime Steel Erecting, Inc.	Trident Production Welding, Inc.	186.00	-	0.0%	186.00	100.0%	-	0.0%	-	0%
Division 05	Structural Steel		Beauce + Tiers Aggregate:	1,991.00	361.00	18.1%	319.00	16.0%	0.00	0.0%	54.00	3%
Division 07/09	ACT + Fireproofing	H Carr & Sons, Inc		-	-	0.0%	-	0.0%	-	0.0%	-	0%
Division 07	Waterproofing and Dampproofing	Superior Caulking & Waterproofing Co., Inc.		262.00	-	0.0%	50.00	19.1%	-	0.0%	-	0%
Division 07	Roofing and Flashing	Titan Roofing, Inc.		3.75	-	0.0%	-	0.0%	-	0.0%	-	0%
Division 08	Glass & Glazing	Chandler Architectural Products, Inc.		2,486.50	490.50	19.7%	440.50	17.7%	265.50	10.7%	632.50	25%
Division 09	Drywall	Professional Drywall Construction, Inc.		3,765.50	978.00	26.0%	1,512.50	40.2%	405.50	10.8%	347.50	9%
Division 09	Window Blocking/Clean Up	Professional Drywall Construction, Inc.	Adams & Ruxton Construction Co.	212.50	24.00	11.3%	48.00	22.6%	16.00	7.5%	-	0%
Division 09	Taping	Professional Drywall Construction, Inc.	Scorpions Contracting, Inc.	80.00	-	0.0%	80.00	100.0%	-	0.0%	-	0%
Division 09	Taping	Professional Drywall Construction, Inc.	Connecticut Drywall Finishing	16.00	-	0.0%	-	0.0%	-	0.0%	-	0%
Division 09	Dry wall		PDC + Tiers Aggregate:	4,074.00	1,002.00	24.6%	1,640.50	40.3%	421.50	10.3%	347.50	9%
Division 21/22	Plumbing + Fire Protection	Arden Engineering Constructors, LLC		4,867.00	972.00	20.0%	468.00	9.6%	330.00	6.8%	192.00	4%
Division 22	Plumbing	Arden Engineering Constructors, LLC	M.J.Daly LLC	156.00	-	0.0%	156.00	100.0%	-	0.0%	-	0%
Division 21/22	Plumbing + Fire Protection		Arden + Tiers Aggregate:	5,023.00	972.00	19.4%	624.00	12.4%	330.00	6.6%	192.00	4%
Division 23	HVAC	Harry Grodsky & Co., Inc.		2,770.00	750.50	27.1%	381.50	13.8%	168.00	6.1%	120.00	4%
Division 23	HVAC Sheetmetal Work	Harry Grodsky & Co., Inc.	LK Sheetmetal	2,417.50	697.50	28.9%	895.50	37.0%	406.00	16.8%	-	0%
Division 23	HVAC	Harry Grodsky & Co., Inc. / Automated Logic Contracting Services	William Roberts Electric Co., Inc	309.00	125.00	40.5%	125.00	40.5%	-	0.0%	-	0%
Division 23	HVAC		Grodsky + Tiers Aggregate:	5,496.50	1,573.00	28.6%	1,402.00	25.5%	574.00	10.4%	120.00	2%
Division 26	Electrical / Low Voltage	Collins Electric Co., Inc.		2,806.50	944.50	33.7%	537.00	19.1%	663.00	23.6%	434.50	15%
Division 26	Electrical / Low Voltage		Collins + Tiers Aggregate:	2,806.50	944.50	33.7%	537.00	19.1%	663.00	23.6%	434.50	15%
Division 31	Earthwork	Northern Construction Service, LLC		18.00	-	0.0%	-	0.0%	-	0.0%	-	0%
Division 31	Earthwork	Northern Construction Service, LLC	Northern General Contractors, Inc.	721.00	200.00	27.7%	-	0.0%	-	0.0%	-	0%
Division 31	Earthwork		Northern + Tiers Aggregate:	739.00	200.00	27.1%	0.00	0.0%	0.00	0.0%	0.00	0%
Division 41	Cranes	Marr Crane & Rigging		351.00	-	0.0%	105.50	30.1%	292.50	83.3%	-	0%
			Total:	26,694.75	6,632.50	24.8%	6,701.00	0 25.1%	3,185.5	11.9%	1,894.50	0 7.1%





Workforce Participation as of 03-09-2025 (1 of 3)

					Apprentice	Goal 20%	Minority	Goal 15.3%	Women	Goal 6.9%	Veteran	Goal 7%
Division	Description	Tier 1 Contractor	Tier 2 or 3 Contractor	Total Hours	Hours	%	Hours	%	Hours	%	Hours	%
Division 01	Scaffolding	BrandSafway Services LLC, Inc.		9,724.50	1,932.50	19.9%	4,209.50	43.3%	687.00	7.1%	-	0%
Division 06	Rough Carpentry + Progress Cleaning	Charles Services & Equipment		8,815.50	2,597.00	29.5%	3,958.00	44.9%	1,634.00	18.5%	914.50	10%
Division 03	Cast-In-Place Concrete	Manafort-Precision, LLC		32,354.50	4,450.50	13.8%	6,283.50	19.4%	2,282.00	7.1%	3,264.50	10%
Division 03	Concrete Reinforcing	Manafort-Precision, LLC	Regis Steel Corporation	9,019.00	1,509.00	16.7%	1,820.00	20.2%	1,929.00	21.4%	1,727.00	19%
Division 03	Cast-In-Place Concrete		Manafort + Tiers Aggregate:	41,373.50	5,959.50	14.4%	8,103.50	19.6%	4,211.00	10.2%	4,991.50	12%
Division 04	Masonry	Capasso Enterprises Inc.		497.50	-	0.0%	240.50	48.3%	-	0.0%	-	0%
Division 05	Structural Steel	Les Constructions Beauce Atlas, Inc.	McGregor Industries Inc	1,176.00	-	0.0%	328.00	27.9%	328.00	27.9%	-	0%
Division 05	Structural Steel	Les Constructions Beauce Atlas, Inc.	Prime Steel Erecting, Inc.	48,939.00	10,395.50	21.2%	10,587.00	21.6%	2,782.50	5.7%	6,196.00	13%
Division 41	Cranes	Les Constructions Beauce Atlas, Inc. / Prime Steel Erecting, Inc.	Morrow Equipment Company, LLC	4,302.50	1,143.00	26.6%	-	0.0%	2,021.50	47.0%	-	0%
Division 05	Structural Steel	Les Constructions Beauce Atlas, Inc. / Prime Steel Erecting, Inc.	Composite Company, Inc.	1,021.00	136.00	13.3%	-	0.0%	-	0.0%	136.00	13%
Division 05	Structural Steel	Les Constructions Beauce Atlas, Inc. / Prime Steel Erecting, Inc.	Trident Production Welding, Inc.	5,993.00	-	0.0%	5,462.00	91.1%	-	0.0%	-	0%
Division 05	Structural Steel		Beauce + Tiers Aggregate:	61,431.50	11,674.50	19.0%	16,377.00	26.7%	5,132.00	8.4%	6,332.00	10%
Division 07/09	ACT + Fireproofing	H Carr & Sons, Inc		2,832.50	89.00	3.1%	1,709.00	60.3%	-	0.0%	32.00	1%
Division 07/09	Fireproofing + ACT	H Carr & Sons, Inc	Triple J Drywall and Carpentry, Inc.	659.50	510.00	77.3%	-	0.0%	40.00	6.1%	-	0%
Division 07/09	Fireproofing and ACT		H Carr + Tiers Aggregate:	3,492.00	599.00	17.2%	1,709.00	48.9%	40.00	1.1%	32.00	1%
Division 07	Waterproofing and Dampproofing	Superior Caulking & Waterproofing Co., Inc.		2,594.50	-	0.0%	624.50	24.1%	-	0.0%	-	0%
Division 07	Roofing and Flashing	Titan Roofing, Inc.		81.75	30.00	36.7%	63.00	77.1%	2.00	2.4%	-	0%
Division 08	Glass & Glazing	Chandler Architectural Products, Inc.		5,002.50	768.50	15.4%	903.50	18.1%	461.50	9.2%	1,499.50	30%
Division 09	Drywall	Professional Drywall Construction, Inc.		19,672.00	3,885.00	19.7%	6,201.00	31.5%	2,588.50	13.2%	2,220.50	11%
Division 09	Window Blocking/Clean Up	Professional Drywall Construction, Inc.	Adams & Ruxton Construction Co.	845.00	223.00	26.4%	315.00	37.3%	55.00	6.5%	-	0%
Division 09	Taping	Professional Drywall Construction, Inc.	Scorpions Contracting, Inc.	268.00	-	0.0%	224.00	83.6%	-	0.0%	-	0%
Division 09	Taping	Professional Drywall Construction, Inc.	American Finish Systems	-	-	0.0%	-	0.0%	-	0.0%	-	0%
Division 09	Taping	Professional Drywall Construction, Inc.	Connecticut Drywall Finishing	24.00	-	0.0%	-	0.0%	-	0.0%	-	0%
Division 09	Drywall/Insulation	Professional Drywall Construction, Inc.	Acoustical Thermal Insulators, Inc.	-	-	0.0%	-	0.0%	-	0.0%	-	0%
Division 01	Scaffolding	Professional Drywall Construction, Inc.	Advanced Scaffold Services of NE	82.00	-	0.0%	41.00	50.0%	-	0.0%	-	0%
Division 09	Drywall		PDC + Tiers Aggregate:	20,891.00	4,108.00	19.7%	6,781.00	32.5%	2,643.50	12.7%	2,220.50	11%





Workforce Participation as of 03-09-2025 (2 of 3)

					Apprentice	Goal 20%	Minority	Goal 15.3%	Women	Goal 6.9%	Veteran	Goal 7%
Division	Description	Tier 1 Contractor	Tier 2 or 3 Contractor	Total Hours	Hours	%	Hours	%	Hours	%	Hours	%
Division 21/22	Plumbing + Fire Protection	Arden Engineering Constructors, LLC		20,812.50	4,856.00	23.3%	2,347.00	11.3%	872.50	4.2%	1,577.00	8%
Division 22	Plumbing	Arden Engineering Constructors, LLC	413 Plumbing & Heating Inc.	1,187.50	431.00	36.3%	114.00	9.6%	-	0.0%	32.00	3%
Division 22	Plumbing	Arden Engineering Constructors, LLC	M.J.Daly LLC	1,237.50	-	0.0%	1,229.50	99.4%	-	0.0%	-	0%
Division 22	Plumbing Insulation	Arden Engineering Constructors, LLC	Kim Industries Inc	-	-	0.0%	-	0.0%	-	0.0%	-	0%
Division 21/22	Plumbing + Fire Protection		Arden + Tiers Aggregate:	23,237.50	5,287.00	22.8%	3,690.50	15.9%	872.50	3.8%	1,609.00	7%
Division 23	HVAC	Harry Grodsky & Co., Inc.		14,368.00	3,331.50	23.2%	2,830.50	19.7%	753.00	5.2%	977.00	7%
Division 23	HVAC Insulation	Harry Grodsky & Co., Inc.	Kim Industries Inc	-	-	0.0%	-	0.0%	-	0.0%	-	0%
Division 23	HVAC Sheetmetal Work	Harry Grodsky & Co., Inc.	LK Sheetmetal	10,416.50	3,572.50	34.3%	3,945.50	37.9%	1,707.00	16.4%	-	0%
Division 07	Firestopping	Harry Grodsky & Co., Inc.	Barber Firestop Systems LLC	-	-	0.0%	-	0.0%	-	0.0%	-	0%
Division 41	Cranes	Harry Grodsky & Co., Inc.	Central Mass Crane Service Inc.	24.00	-	0.0%	-	0.0%	-	0.0%	-	0%
Division 23	HVAC	Harry Grodsky & Co., Inc.	Automated Logic Contracting Services	77.00	-	0.0%	-	0.0%	-	0.0%	-	0%
Division 23	HVAC	Harry Grodsky & Co., Inc. / Automated Logic Contracting Services	William Roberts Electric Co., Inc	979.00	307.00	31.4%	274.00	28.0%	-	0.0%	-	0%
Division 23	HVAC		Grodsky + Tiers Aggregate:	25,864.50	7,211.00	27.9%	7,050.00	27.3%	2,460.00	9.5%	977.00	4%
Division 26	Electrical / Low Voltage	Collins Electric Co., Inc.		18,992.00	5,023.50	26.5%	2,094.00	11.0%	4,545.75	23.9%	2,229.25	12%
Division 26	Electrical / Low Voltage	Collins Electric Co., Inc.	Chapman Construction Group, Inc.	-	-	0.0%	-	0.0%	-	0.0%	-	0%
Division 26	Electrical / Low Voltage	Collins Electric Co., Inc.	Seaport Energy Co., Inc.	-	-	0.0%	-	0.0%	-	0.0%	-	0%
Division 26	Electrical / Low Voltage	Collins Electric Co., Inc.	KB-Mac, Inc.	-	-	0.0%	-	0.0%	-	0.0%	-	0%
Division 26	Electrical / Low Voltage		Collins + Tiers Aggregate:	18,992.00	5,023.50	26.5%	2,094.00	11.0%	4,545.75	23.9%	2,229.25	12%





Workforce Participation as of 03-09-2025 (3 of 3)

					Apprentice	Goal 20%	Minority	Goal 15.3%	Women	Goal 6.9%	Veteran	Goal 7%
Division	Description	Tier 1 Contractor	Tier 2 or 3 Contractor	Total Hours	Hours	%	Hours	%	Hours	%	Hours	%
Division 31	Earthwork	Northern Construction Service, LLC		675.50	-	0.0%	-	0.0%	263.00	38.9%	3.50	1%
Division 31	Earthwork	Northern Construction Service, LLC	Northern General Contractors, Inc.	46,045.50	10,153.50	22.1%	8,692.00	18.9%	3,716.50	8.1%	3,008.00	7%
Division 31	Earthwork	Northern Construction Service, LLC	Northern Land Clearance LLC	332.50	-	0.0%	-	0.0%	-	0.0%	-	0%
Division 03	Concrete cutting	Northern Construction Service, LLC	Ace Concrete Cutting, LLC	4.00	-	0.0%	-	0.0%	-	0.0%	-	0%
Division 31	Erosion and sediment control	Northern Construction Service, LLC	CSL, Inc.	376.00	-	0.0%	108.00	28.7%	-	0.0%	-	0%
Division 01	Fence and gates	Northern Construction Service, LLC	Guardrail Solutions LLC	938.00	-	0.0%	332.50	35.4%	-	0.0%	47.50	5%
Division 31	Earthwork	Northern Construction Service, LLC	Keller North America	4,239.00	704.50	16.6%	179.00	4.2%	-	0.0%	281.00	7%
Division 32	Asphalt Paving	Northern Construction Service, LLC	Don Martin Corporation	95.00	-	0.0%	38.00	40.0%	-	0.0%	19.00	20%
Division 31	Geothermal	Northern Construction Service, LLC	Skillings & Sons, Inc.	2,206.25	-	0.0%	416.25	18.9%	-	0.0%	344.00	16%
Division 31	Geothermal	Northern Construction Service, LLC / Skillings & Sons, Inc.	Ground Source Drilling LLC	136.00	-	0.0%	-	0.0%	-	0.0%	-	0%
Division 31	Geothermal	Northern Construction Service, LLC / Skillings & Sons, Inc.	Wragg Well Company LLC	319.00	-	0.0%	-	0.0%	-	0.0%	-	0%
Division 31	Earthwork		Northern + Tiers Aggregate:	55,366.75	10,858.00	19.6%	9,765.75	17.6%	3,979.50	7.2%	3,703.00	7%
Division 32	Landscaping	Brightview Landscape		586.78	-	0.0%	-	0.0%	147.88	25.2%	-	0%
Division 32	Landscaping	Brightview Landscape	Front Line, Inc.	-	-	0.0%	-	0.0%	-	0.0%	-	0%
Division 32	Landscaping		Brightview + Tiers Aggregate:	586.78	0.00	0.0%	0.00	0.0%	147.88	25.2%	0.00	0%
Division 41	Cranes	Marr Crane & Rigging		2,481.00	-	0.0%	909.00	36.6%	1,964.50	79.2%	-	0%
			Total:	285,361.09	56,456.50	19.8%	67,245.78	23.6%	29,603.13	10.4%	24,688.2	5 8.7%





Apprentice Workforce Participation as of 03-03-2025

Tier 1 Contractor															
Tier 2 Contrator	Apprenti	ce 20	% Goal	Minority	1	Women					1		Minority Wome		
Tier 3 Contrator	Hours	Count	%	Hours	Count	%	Hours	Count	%	Hours	Count	%	Hours	Count	%
Arden Engineering Constructors, LLC	4,856.00	11	23.3%	114.5	2	2.4%	720.50	2	14.8%	0.00	0	0.0%	0.00	0	0.0%
413 Plumbing & Heating Inc.	431.00	3	36.3%	0	0	0.0%	•	0	0.0%	0.00	0	0.0%	0.00	0	0.0%
B-G Mechanical Contractors, Inc.	303.00	1	30.0%	0.2	0	0.0%	-	0	0.0%	0.00	0	0.0%	0.00	0	0.0%
BrandSafway Services LLC, Inc.	1,932.50	3	19.9%	1070.5	2	55.4%	687.00	1	35.5%	0.00	0	0.0%	687.00	1	35.5%
Chandler Architectural Products, Inc.	808.50	5	15.4%	120.5	1	14.9%	160.50	2	19.9%	421.50	1	52.1%	120.50	1	14.9%
Charles Services & Equipment	2,597.00	4	29.5%	1973	3	76.0%	1,090.00	2	42.0%	0.00	0	0.0%	1,090.00	2	42.0%
Collins Electric Co., Inc.	5,023.50	19	26.5%	680	5	13.5%	3,066.75	4	61.0%	261.00	2	5.2%	0.00	0	0.0%
Edward F. Corcoran Plumbing & Heating	48.00	1	32.0%	0.2	0	0.0%	-	0	0.0%	0.00	0	0.0%	0.00	0	0.0%
H Carr & Sons, Inc	89.00	2	3.1%	0	0	0.0%	-	0	0.0%	0.00	0	0.0%	0.00	0	0.0%
Triple J Drywall and Carpentry, Inc.	510.00	1	77.3%	0	0	0.0%	-	0	0.0%	0.00	0	0.0%	0.00	0	0.0%
Harry Grodsky & Co., Inc.	3,331.50	5	23.2%	1254.5	1	37.7%	753.00	1	22.6%	0.00	0	0.0%	0.00	0	0.0%
LK Sheetmetal	3,572.50	6	34.3%	1350.5	2	37.8%	1,076.00	2	30.1%	0.00	0	0.0%	0.00	0	0.0%
Manafort-Precision, LLC	4,450.50	8	13.8%	2207	3	49.6%	2,282.00	4	51.3%	78.00	1	1.8%	1,644.00	1	36.9%
Regis Steel Corporation	1,509.00	6	17.1%	631	2	41.8%	584.00	2	38.7%	436.00	1	28.9%	431.00	1	28.6%
Moran Sheet Metal, Inc.	7.00	1	54.0%	0.2	0	0.0%	-	0	0.0%	0.00	0	0.0%	0.00	0	0.0%
Northern General Contractors, Inc.	10,153.50	12	22.1%	7345.5	7	72.3%	2,870.00	3	28.3%	0.00	0	0.0%	1,315.00	1	13.0%
Keller North America	704.50	2	17.0%	0	0	0.0%	-	0	0.0%	0.00	0	0.0%	0.00	0	0.0%
Power Line Contractors, Inc.	10.00	1	1.0%	0.2	0	0.0%	-	0	0.0%	0.00	0	0.0%	0.00	0	0.0%
Les Constructions Beauce-Atlas, Inc.															
Prime Steel Erecting, Inc.	10,395.50	16	21.2%	2299.5	6	22.1%	1,239.50	3	11.9%	1,154.00	2	11.1%	277.50	1	2.7%
Composite Company, Inc.	136.00	1	13.3%	0	0	0.0%	-	0	0.0%	136.00	1	100.0%	0.00	0	0.0%
Morrow Equipment Company, LLC	1,143.00	2	26.6%	0	0	0.0%	1,112.00	1	97.3%	0.00	0	0.0%	0.00	0	0.0%
Professional Drywall Construction, Inc.	3,885.00	10	19.7%	1209	4	31.1%	1,111.00	2	28.6%	0.00	0	0.0%	144.00	1	3.7%
Adams & Ruxton Construction Company	223.00	3	26.4%	55	1	24.7%	55.00	1	24.7%	0.00	0	0.0%	55.00	1	24.7%
William Roberts Electric Co., Inc	307.00	2	31.4%	274	1	89.3%	-	0	0.0%	0.00	0	0.0%	0.00	0	0.0%
Titan Roofing, Inc.	30.00	1	47.6%	30	1	100.0%	-	0	0.0%	0.00	0	0.0%	0.00	0	0.0%
Total for Project (Chiller & Main):	56,456.50	126	100.0%	20614.5	41	36.5%	16,807.25	30	29.8%	2,486.50	8	4.4%	5,764.00	10	10.2%







Women in Construction Week – Trades Women at the Veterans Home







Career Exploration Tour - 3/20: New North Citizens Council YouthBuild CT







Future Career Exploration Tours

3/27: Putnam Senior Electrical Class

5/08: AGC MA High School Mentorship Program





Outreach Events – Upcoming Events for DCAMM Contractor Certification

Monthly: 8:00 A.M. – 9:00 A.M. Have questions about Certification? Stop by and ask us.

3/19 Certification's March Zoom Meeting

4/16 Certification's April Zoom Meeting







MA Construction Opportunities Event

Join us to learn about upcoming opportunities for subcontractors, vendors, and suppliers to participate in construction projects on publicly owned buildings.

April 2, 2025, 10:00-11:30 A.M.

Published on 2/9/2025

https://www.eventbrite.com/e/1143292862729?aff=oddtdtcreator

June 12, 2025, 1:00-2:30 P.M.

Published on 4/6/2025

https://www.eventbrite.com/e/1143295279959?aff=oddtdtcreator

October 8, 2025, 10:00-11:30 A.M.

Published on 6/8/2025

https://www.eventbrite.com/e/1143296333109?aff=oddtdtcreator





Questions







