

Kung Paano Maghahanda para sa Iyong Appointment para sa Permit ng Nag-aaral

Ang Permit ng Nag-aaral ang unang hakbang patungo sa Lisensya sa Pagmamaneho sa Massachusetts

Bakit kailangan mo ng Permit ng Nag-aaral?

- Ang permit ng nag-aaral ay nagbibigay sa iyo ng pahintulot na legal na magmaneho sa Massachusetts habang sinasanay mo ang iyong mga kasanayan sa pagmamaneho at naghahanda para sa iyong road test.

Kakailanganin mo ang mga sumusunod para mag-apply para sa Permit ng Nag-aaral:

- ☒ Isang nakumpletong form ng ***Aplikasyon sa Lisensya sa Pagmamaneho, Permit ng Nag-aaral o ID Card***
- ☒ Hindi bababa sa 16 taong gulang
- ☒ Patunay ng Massachusetts Residency (2 para sa Mga TOTOONG Permit/Lisensya sa Pagmamaneho o 1 para sa Mga Karaniwang Permit/Lisensya sa Pagmamaneho)
- ☒ Patunay ng Legal na Presensiya (lahat ng TOTOONG ID Permit/Lisensya o Karaniwang komersyal na mga lisensya) o Patunay ng Pagkakakilanlan at Petsa ng Kapanganakan (Karaniwang pasahero (Class D) o motorsiklo (Class M) na mga permit/lisensya sa pagmamaneho)
- ☒ Patunay ng Numero ng Panlipunang Seguridad o Katayuan

Pakisuyong Tandaan:

- Dapat orihinal ang lahat ng dokumento; hindi tatanggapin ang mga kopya. Maaaring hindi naka-laminate ang mga dokumento. Ang anumang mga dokumento na hindi Ingles ay DAPAT na samahan ng isang sertipikadong dokumento ng pagsasalin.
- Ang Permit ng Nag-aaral ay balido sa loob ng 2 taon. Kung mag-expire ang iyong permit, kakailanganin mong muling mag-apply at magsagawa ng pagsusulit sa kaalaman.

Mahalagang Impormasyon

First-time driver ka ba?

- Ang website na [Mass.Gov/RMV](https://www.mass.gov/RMV) ay naglalaman ng sunud-sunod na gabay na nagpapaliwanag sa proseso ng pag-apply para sa isang pasahero (Class D) na permit ng nag-aaral at lisensya sa pagmamaneho. Kasama ang mga hakbang upang makakuha ng lisensya sa pagmamaneho, impormasyon ng magulang/tagapag-alaga, mga tip sa ligtas na pagmamaneho, pati na rin ang mga materyales sa pag-aaral. Bisitahin ang <https://www.mass.gov/guides/first-time-driver-start-here>

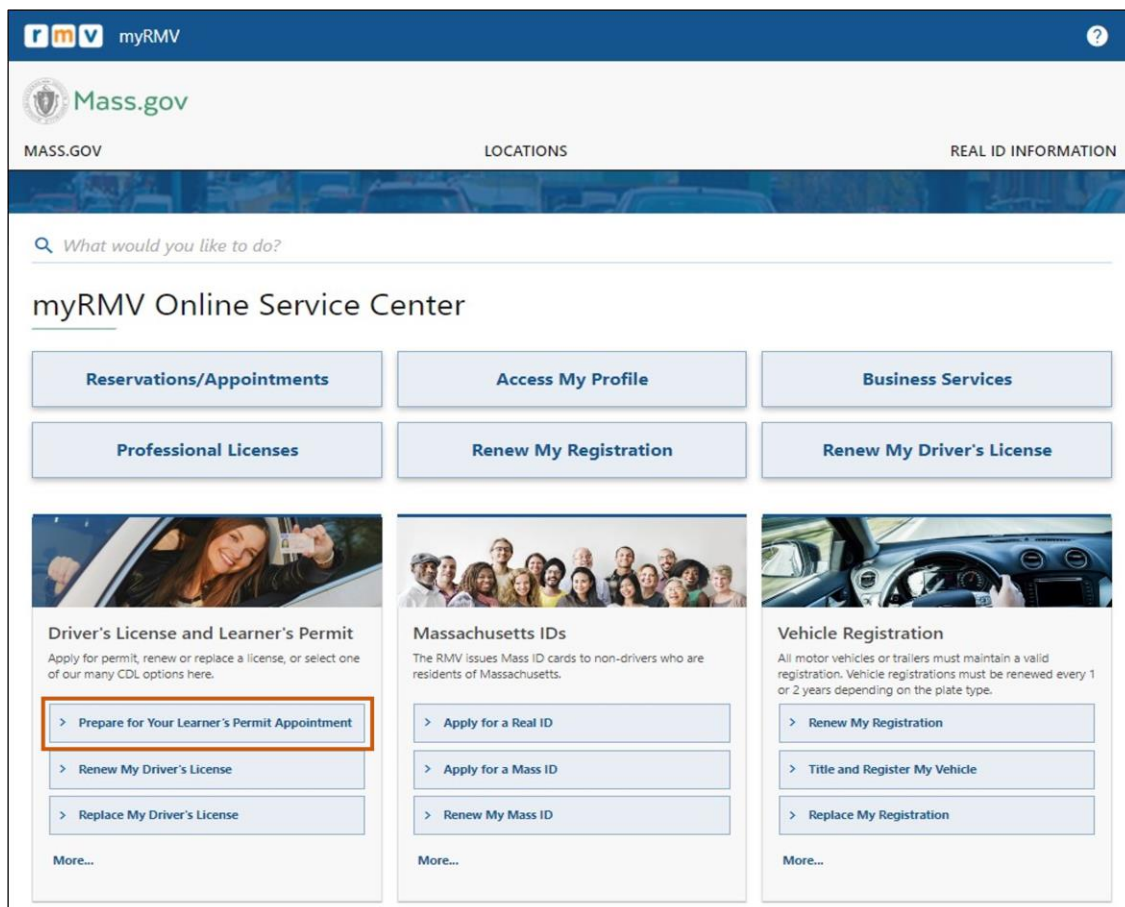
Sundan ang mga hakbang sa ibaba upang maghanda para sa iyong appointment para sa permit ng nag-aaral:

Hakbang #1: Mag-navigate sa webpage ng myRMV na Online Service Center.

Piliin ang [Mass.Gov/MyRMV](https://www.mass.gov/myRMV) na hyperlink na ito upang direktang pumunta sa webpage o magbukas ng bagong browser window at i-type ang [mass.gov/myRMV](https://www.mass.gov/myRMV) sa address bar.

- **TANDAAN:** Para sa pangunahing webpage ng Rehistro ng Mga Sasakyang De-motor (Registry of Motor Vehicles, RMV) ng Massachusetts, bisitahin ang [Mass.Gov/RMV](https://www.mass.gov/RMV).

Hakbang #2: Piliin ang Prepare for a Learner's Permit sa panel na Driver's License and Learner's Permit.



Hakbang #3: Piliin ang uri ng permit na gusto mong aplayan.

- Halimbawa, piliin ang **Class D Passenger Permit**.

What permit type are you applying for?

Class A Commercial Permit ☐

Class B Commercial Permit ☐

Class C Commercial Permit ☐

Class D Passenger Permit ☒

Class M Motorcycle Permit ☐

Any single motor vehicle or motor vehicle and trailer weighing not more than 26,000 lbs. such as passenger cars, station wagons, pick-up trucks, etc., and two-wheel vehicles meeting the legal definition of a "motorized bicycle".

Have you ever had Massachusetts credential?

Hakbang #4: Sagutin ang mga tanong sa *Massachusetts Credential*. Piliin ang *Continue*.

- Kung dati ka nang may Lisensya, Permit, o ID card sa Massachusetts, sagutin ng Yes ang unang tanong.
- Kung kasalukuyan kang mayroong Lisensya, Permit, o ID card sa labas ng estado, sagutin ng Yes ang pangalawang tanong.

Have you ever had Massachusetts credential?

Have you ever been issued a Massachusetts License, Permit or Identification Card?

Yes ☐ No ☒

Do you currently have an out of state License, Permit or Identification Card?

Yes ☐ No ☒

Continue

Hakbang #5: Suriin ang *Transaction Information* sa page na *Get Ready*. Piliin ang *Next*.

Learner's Permit Application

Permit Application

Get Ready

Transaction Information

This interactive questionnaire will help you complete the Passenger Learner's Permit application form and create a list of required documents that you will need to bring with you to a RMV Full Service Center.

To begin, you will need to enter your name, date of birth, Social Security number or non-U.S. Passport number.

You will need to answer questions about what type of identity documents you will present. Based on your answers, you will learn if you are eligible for a Learner's Permit.

If you are eligible for a learner's permit, you will be asked a few more questions and be able to download and print your completed application and list of required documents. Sign the application and visit any RMV Full Service Center.

To begin your application for a Passenger permit, please click "Next".

Cancel **Previous** **Next**

Hakbang #6: Piliin ang toggle na *REAL ID* o *Standard ID* sa page na *Federally Compliant ID*. Piliin ang *Next* upang magpatuloy.

- Halimbawa, piliin ang **Standard Massachusetts License/ID**.

Learner's Permit Application

Permit Application

Get Ready

Federally Compliant ID

Federally Compliant ID Selection

Customers must choose between a **Standard Massachusetts Driver's License/ID card** (which is not valid for federal identification) OR a **REAL ID Massachusetts Driver's License/ID card** (which is an acceptable form of federal identification). Massachusetts residents do not need a REAL ID driver's license or ID card until May 7th, 2025. After May 7th, 2025, Massachusetts residents will need a REAL ID or a passport in order to board a plane in the United States or enter certain federal facilities. If you have a passport, and don't mind carrying it, you never need a REAL ID.

NOTE: Customers selecting the REAL ID or the Standard Massachusetts License/ID will be charged the same fees. The type of card you apply for is your choice, there is no difference in price.

REAL ID Massachusetts License/ID ☐

Standard Massachusetts License/ID ☒

Cancel Previous **Next**

Hakbang #7: Kumpletuhin ang lahat ng field sa page na *Identification Information*. Piliin ang *Next*.

- Piliin ang **ID Type** na naaangkop sa iyo mula sa drop-down list. Ilagay ang numero sa patlang sa ibaba.
 - TANDAAN:** Ang mga aplikante na may social security number (SSN) ay dapat magbigay ng kanilang SSN para sa online verification.

Learner's Permit Application

Permit Application

Get Ready

Federally Compliant ID

Identification Information

ID Type

Social Security Number

Social Security Number *

Required

Date of Birth (MM/DD/YY) *

Required

First Name

Middle Name

Last Name *

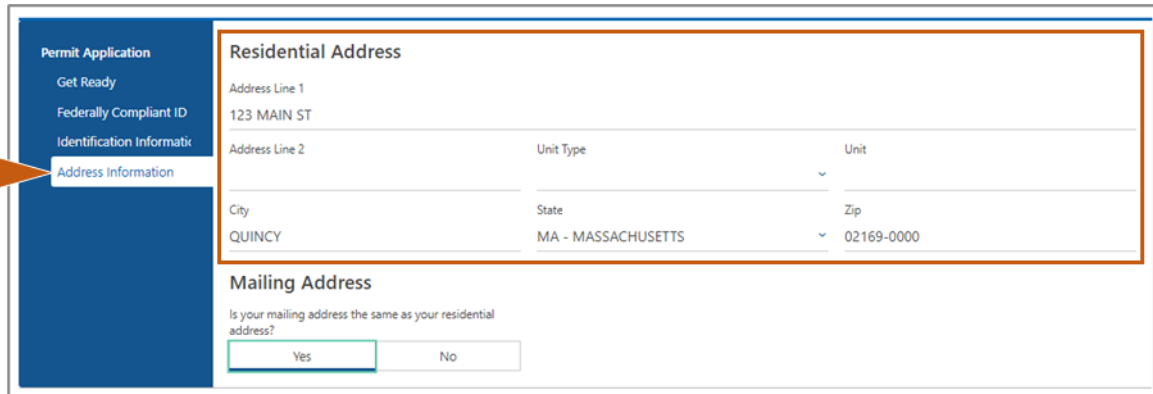
Required

Suffix

Cancel Previous **Next**

Hakbang #8: Ilagay ang iyong Residential Address sa itaas ng page na *Address Information*.

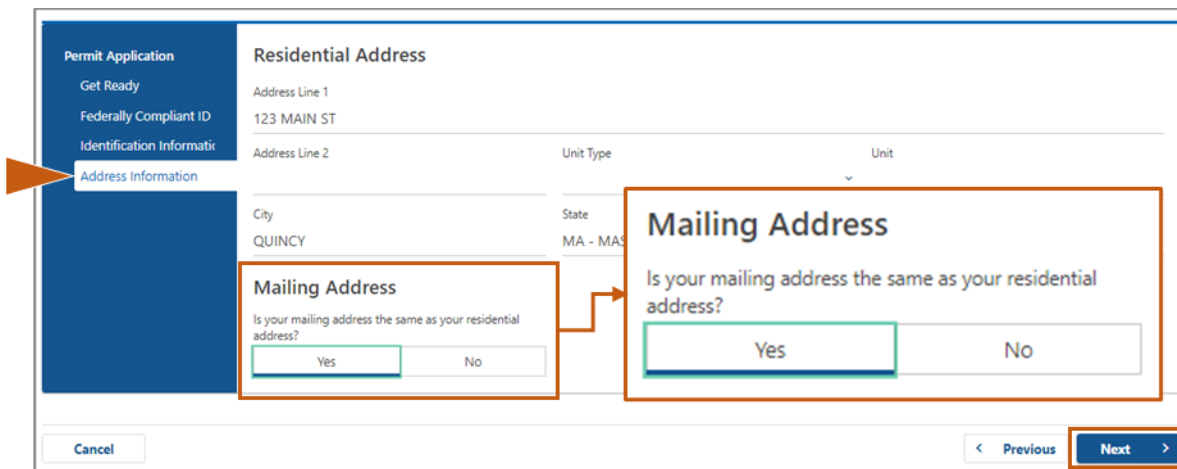
- Dapat mong ilagay ang street address bilang iyong residential address. Ang Post Office Box o "in care of" na address ay hindi maaaring gamitin para sa residential address.



Hakbang #9: Ilagay ang iyong Mailing Address. Piliin ang *Next* upang magpatuloy.

Sagutin ang tanong na *"Is your mailing address the same as your residential address?"*

- Piliin ang **Yes** kung ang iyong mailing address ay kapareho ng iyong residential address.



- Piliin ang **No** kung ang iyong mailing address ay iba sa iyong residential address.
 - Ilagay ang iyong kasalukuyang mailing address sa mga patlang na ipinapakita.
 - Maaaring gamitin ang Post Office Box bilang mailing address.

Hakbang #10: I-verify at piliin ang iyong USPS-standardized na address. Piliin ang *Next* upang magpatuloy.

Hakbang #11: Ilagay ang iyong email address at numero ng telepono sa page na *Contact Information*. Piliin ang *Next* upang magpatuloy.

Panel na Primary Contact Information:

- Piliin ang **Add Another Contact** upang maglagay ng pangalawang email address.

Panel na Emergency Contact Information:

- Piliin ang **Yes** upang maglagay ng pangalan, email address, at numero ng telepono ng emergency contact.

Mag-apply para sa Permit ng Nag-aaral

Piliin ang **No** kung ayaw mong maglagay ng emergency contact.

Learner's Permit Application

Permit Application

- Get Ready
- Federally Compliant ID
- Identification Informatic
- Address Information
- Address Verification
- Contact Information**

Primary Contact Information

Email addresses are not case sensitive so when entered, your email will default to all UPPER case.

Email Address ^{*} Required Confirm Email Address ^{*} Required Phone Type ^{*}

Area Code Phone Number

+ Add Additional Contact

Emergency Contact Information

Would you like to add emergency contact information?

☐ Yes ☒ No

The Registry of Motor Vehicles will not provide email or phone number information to the public and is for internal use only.

Cancel Previous **Next**

Hakbang #12: Kumpletuhin ang lahat ng kinakailangang field sa page na *Demographic Information*. Piliin ang *Next* upang magpatuloy.

Panel na **Demographic Information**:

- Piliin ang mga arrow upang buksan ang dropdown list para sa **Gender** at **Eye Color**. Piliin ang tamang opsiyon mula sa bawat listahan.
- Ilagay ang iyong taas sa mga patlang na **Height (feet)** at **Height (inches)**.

Panel na **Military Information**:

- Piliin ang **Yes** kung ikaw ay aktibo sa tungkulin na miyembro ng U.S. Armed Forces.
 - Piliin ang mga arrow upang pumili ng mga sagot sa mga karagdagang tanong na ipinapakita.
- Piliin ang **No** kung hindi ka aktibo sa tungkulin na miyembro ng U.S. Armed Forces.

Panel na **Organ and Tissue Donor**:

- Piliin ang **Yes** o **No** sa prompt na **Register me as an Organ and Tissue Donor**.

Learner's Permit Application

Demographic Information

Gender ^{*} Eye Color ^{*}

Height (Feet) ^{*} Height (Inches)

Military Information

If you are military stationed overseas, answering YES to either the Veteran indicator or Active military questions will force this transaction to a Massachusetts RMV Service Center. Please call 857-368-8110 between the hours of 9:00 AM and 5:00 PM Eastern standard or daylight savings time.

Are you an active duty member of the U.S. Armed Forces? ^{*}

Organ and Tissue Donor

If you select YES, your name will remain on the Massachusetts Donor Registry, which is legal consent for donation. If you select NO, you will no longer be registered as an Organ and Tissue Donor with the Massachusetts Donor Registry.

Register me as an Organ and Tissue Donor: ^{*}

For more information on organ and tissue donation, visit: [NEDS.org](https://neds.org).

Hakbang #13: Tukuyin ang mga dokumentong ibibigay mo sa page na *Proof Documents*.

Tinutukoy ng page na ito kung aling mga dokumento ang tinatanggap at kinakailangan batay sa napili mong Karaniwan o TOTOONG ID na lisensya sa pagmamaneho.

- Piliin ang arrow para sa bawat kinakailangan upang buksan ang drop-down list ng mga tinatanggap na opsiyon; piliin ang dokumentong ibibigay mo.

Kung nag-a-apply ka para sa TOTOONG ID na Permit ng Nag-aaral o Karaniwang Komersiyal na Permit ng Nag-aaral:

- Ibigay ang mga sumusunod na dokumento:
 - Patunay ng Numero ng Panlipunang Seguridad (Social Security Number, SSN)
 - TANDAAN:** Para sa mga Standard CDL permit, kailangan lamang ng mga aplikante na magbigay ng isang nabe-verify na SSN (walang kinakailangang dokumento ng SSN).
 - Unang Patunay ng Paninirahan at Pangalawang Patunay ng Paninirahan
 - Pareho ang listahan ng mga tinatanggap na dokumento para sa parehong mga kinakailangan sa paninirahan.
 - Ang ilang mga dokumento ay may tinatanggap na takdang panahon (hal., sa loob ng 60 araw).
 - TANDAAN:** Para sa Karaniwang CDL na mga permit, 1 Patunay ng Paninirahan lang ang kinakailangan.
 - Patunay ng Legal na Presensya
 - TANDAAN:** Kung ang kasalukuyan mong pangalan ay hindi tumutugma sa pangalan sa iyong legal na presensya na dokumento, dapat ka ring magbigay ng legal na dokumento sa pagpapalit ng pangalan (marriage

Mag-apply para sa Permit ng Nag-aaral

certificate, divorce decree o dokumento ng korte) upang maging kuwalipikado para sa isang kredensyal ng TOTOONG ID.

- Kumpletuhin ang mga karagdagang kinakailangang field batay sa napiling dokumento.
- Kapag nailagay nang tama ang lahat ng impormasyon, piliin ang hyperlink na **Verify My Lawful Presence** na nagpapakita sa ibaba ng page.
 - Maaaring magpakita ang isang mensaheng nagsasaad na ang pag-verify ay isinasagawa o ang impormasyon ng legal na presensya ay hindi nahanap.
- Piliin ang **Next** upang magpatuloy.

Permit Application

- Get Ready
- Federally Compliant ID
- Identification Information
- Address Information
- Address Verification
- Contact Information
- Demographic Information
- Proof Documents**

Documentation

You must produce documentation to confirm your identity. Please select a valid document below for each requirement. **You cannot use the same document to prove more than one requirement.** You will need to present the required documents when you visit the RMV office.

All documents must be originals, photocopies will not be accepted.

Proof of SSN

Which document will you use that displays your full 9 digit Social Security Number?

* Document Type Required

1st Proof of Residency

Which document will you use to prove your Massachusetts residency?

* Document Type

2nd Proof of Residency

Which document will you use to prove your Massachusetts residency?

* Document Type

Proof of Lawful Presence

Please review that your information matches **exactly what is on your document**. You do not get to re-submit during this online transaction.

If your current name does not match the one that appears on your lawful presence document, you must prove the legal name change with an acceptable document in order to qualify for a REAL ID credential. A marriage certificate, divorce decree, or court document all qualify. When you are confident that your information is correct, then please click **Verify My Lawful Presence**.

Which document will you use to prove your United States Lawful Presence?

Required

Cancel < Previous **Next** >

Kung nag-a-apply ka para sa Karaniwang Class D o M na Permit ng Nag-aaral:

- Ibigay ang mga sumusunod na dokumento:
 - Patunay ng Paninirahan (isang dokumento)
 - Ang ilang mga dokumento ay may tinatanggap na takdang panahon (hal., sa loob ng 60 araw).
 - Patunay ng Walang SSN
 - Magbigay ng Affidavit ng Walang SSN o SSN Denial Letter.
 - **TANDAAN:** Kung nagbigay ka ng Numero ng Panlipunang Seguridad (Social Security Number, SSN) sa Hakbang #7 hindi ipapakita ang opsiyong ito. Ang Affidavit ng Walang SSN ay magagamit lamang sa mga customer na nagpapakita ng ilang patunay na dokumento para sa Patunay ng Pagkakakilanlan at Petsa ng Kapanganakan.

Mag-apply para sa Permit ng Nag-aaral

- Patunay ng Pagkakakilanlan at Petsa ng Kapanganakan
- **TANDAAN:** Ang **Pangalawang Patunay ng Pagkakakilanlan at Petsa ng Kapanganakan** ay kinakailangan kung ang isang Hindi Expired na Foreign Passport o Consular ID Card ay ibinigay bilang **Patunay ng Pagkakakilanlan at Petsa ng Kapanganakan**.

Permit Application

- Get Ready
- Federally Compliant ID
- Identification Information
- Address Information
- Address Verification
- Contact Information
- Demographic Information
- Proof Documents**

Documentation

You must produce documentation to confirm your identity. Please select a valid document below for each requirement. **You cannot use the same document to prove more than one requirement.** You will need to present the required documents when you visit the RMV office.

All documents must be originals, photocopies will not be accepted.

Proof of Residency

Which document will you use to prove your Massachusetts residency?

* Document Type

Proof of No SSN

Your SSA Denial Letter or Affidavit must be provided at the service center in order to complete your transaction.

* Document Type

Proof of Identity and Date of Birth

Which document will you use to prove your identity and date of birth?

* Document Type

Cancel Previous **Next**

Hakbang #14: Tumugon sa lahat ng kinakailangang katanungan sa page na *Voter Registration/Information*. Piliin ang *Next* upang magpatuloy.

Learner's Permit Application

Permit Application

- Get Ready
- Federally Compliant ID
- Identification Informatic
- Address Information
- Address Verification
- Contact Information
- Demographic Informati
- Proof Documents
- Voter Registration (AVR)**

Voter Information

We will use your information to update your voter registration or register you to vote.

To register to vote you must be:

- A U.S. citizen, and
- A Massachusetts resident, and
- At least 16 years old, and
- Not under guardianship that prohibits registering to vote, and
- Not temporarily or permanently disqualified by law from voting, and
- Not currently incarcerated for a felony conviction.

Are you a citizen of the United States?

Yes No

Are you a resident of Massachusetts?

Yes No

If you do not meet the above conditions, you will not be registered to vote. If you are under age 16, you will not be registered to vote. If you are at least age 16, you will be pre-registered to vote. You must be at least 18 to vote.

Affirmation for Applicants Registering To Vote (signed under the penalty of perjury)

I hereby swear (affirm) that I meet the qualifications listed above and that I consider the residence address on this form to be my home.

Penalty for illegal voter registration: Fine of not more than \$10,000 or imprisonment for not more than five years or both (M.G.L., Chap. 56, Section 8).

Cancel Previous **Next**

Hakbang #15: Sagutin ang lahat ng *Mandatory Questions*. Piliin ang *Next* upang magpatuloy.

Learner's Permit Application

Permit Application

- Get Ready
- Federally Compliant ID
- Identification Informatic
- Address Information
- Address Verification
- Contact Information
- Demographic Informati
- Proof Documents
- Voter Registration (AVR)
- Mandatory Questions**

Mandatory Questions

In the past 10 years, have you held any class of license, in any other state, country or jurisdiction? (Please list any current licenses or permits)

Yes No

An out of state driver's license or identification card is subject to cancellation upon issuance of a Massachusetts driver's license or identification card.

Do you need to wear glasses or contact lenses to drive?

Yes No

Do you currently have at least 20/40 central vision (with or without corrective lenses) and at least 120 degrees peripheral vision?

Yes No

Do you have a cognitive, neurologic, physical or any other impairment that may affect your functional ability to operate a motor vehicle safely?

Yes No

The Commonwealth's medical standards for safe operation of a motor vehicle can be found on the [Medical Qualification Policy Statements](#) page.

Are you currently taking any medication that may affect your ability to safely operate a motor vehicle?

Yes No

Is your license or RIGHT to operate currently suspended, revoked, canceled, withdrawn, or disqualified here or in another state, country or jurisdiction?

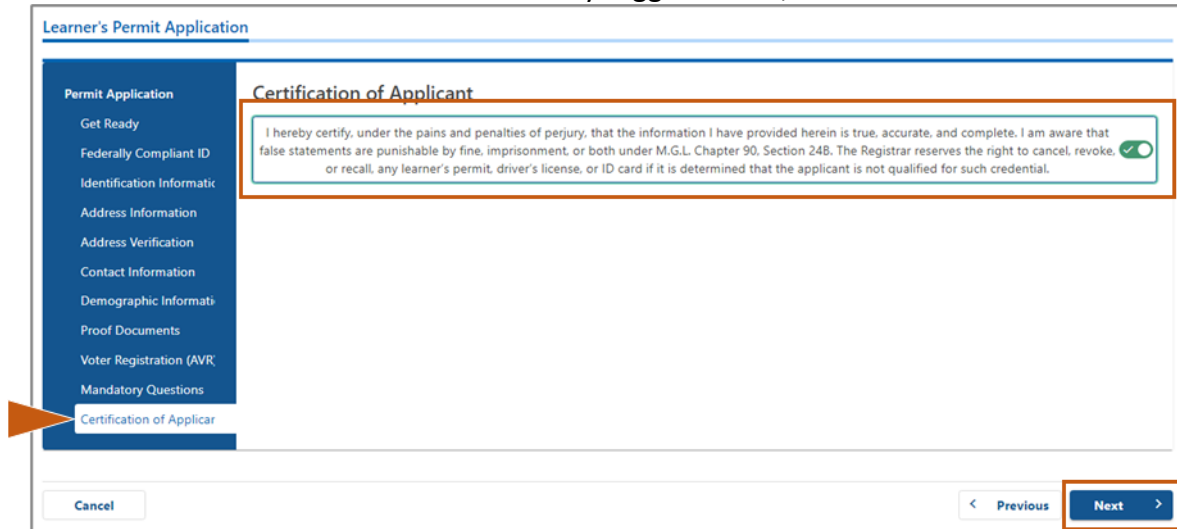
Yes No

Massachusetts is self-reporting state. Commonwealth drivers are responsible for self-reporting of any medical conditions that may impact one's ability to safely operate a motor vehicle.

Cancel Previous **Next**

Hakbang #16: Piliin ang toggle button sa page na *Certification of Applicant*. Piliin ang *Next* upang magpatuloy.

Hakbang 16 - myRMV Certification of Applicant page na nagpapakita ng lokasyon ng certification statement na may toggle button, at Next button.



Hakbang #17: Suriin ang halagang dapat bayaran sa page na *Fees Summary*. Piliin ang *Next*.

- Ang mga bayarin sa **License** at **Road Test** na nakalista sa panel na **PrePay (Optional)** ay maaaring bayaran kasama ng bayad sa Permit Application o pagkatapos mong makapasa sa road test.
 - Hindi maibibigay ang iyong lisensya hanggang sa mabayaran ang mga bayarin na ito.
- Ang bayad sa **Permit Application** na nakalista sa panel na **Fees Due** ay dapat bayaran bago maisagawa ang pagsusulit sa kaalaman.

Learner's Permit Application

Below are the estimated fees due upon completion at an RMV Service Center or AAA. Prepay fees are optional fees that if you choose to pay you may pay at the time of your service center visit.

Fee Type	Total Amount
PrePay (Optional)	
Class D License Fee	50.00
Class D Road Test Fee	35.00
Fees Due	
Class D Permit Application Fee	30.00
Total Fees	115.00

Cancel < Previous Next >

Hakbang #18: Suriin ang *Next Steps at Required Documents and Actions* na ipinapakita sa page na Service Center Information. Piliin ang *Next* upang magpatuloy.

Next Steps View Backend Checks (Testing Only)

Thank you for starting your RMV transaction online. You selected Learner's Permit Application which must be completed in person.

Required Documents And Actions

- If you choose to complete this transaction in person, you must bring these documents with you to your appointment in order to complete your transaction:
 - Cellphone Bill (within 60 days) for Proof of Residency Requirement
 - SSN Affidavit for Proof of No SSN Requirement
 - Consular ID for Proof of Identity and Date of Birth Requirement
 - Foreign Driver's License for Secondary Proof of Identity and/or Date of Birth Requirement Requirement

Please note that, if you visit us, we cannot accept laminated documents. All documents must be originals, photocopies will not be accepted.

If you wish to continue with this transaction, please select NEXT and we will save your information.

Cancel < Previous Next >

Hakbang #19: Suriin ang lahat ng impormasyon sa page na *Summary*. Piliin ang *Submit* upang magpatuloy.

- Kung may mali o kailangang baguhin, piliin ang naaangkop na hyperlink sa kaliwang navigation panel.
 - Gawin ang mga kinakailangang pag-edit.
 - Piliin ang **Next** upang magpatuloy sa bawat page at bumalik sa page na **Summary**.

Permit Application	Credential Type : Class D Passenger Permit
Get Ready	Email Address : JEN@EMAIL.COM
Federally Compliant ID	Phone Number : (781) 555-1234
Identification Information	Date Of Birth : 6/1/1975
Address Information	Name : JENNIFER ANNE PETERS
Address Verification	Residential Address : 123 MAIN ST QUINCY MA 02169-6923
Contact Information	Mailing Address : Same as Residential Address
Demographic Information	Registering to vote? : No
Proof Documents	Gender : Female
Voter Registration (AVR)	Eye Color : Blue
Mandatory Questions	Height : 5 Feet 7 Inches
Certification of Applicant	Military : N/A
Fee Summary	Organ and Tissue Donor? : Yes
Service Center Information	REAL ID Compliant? : No
Summary	Proof of Residency : Cellphone Bill (within 60 days)
	Proof of No SSN : SSN Affidavit
	Proof of Identity and Date of : Consular ID
	Birth
	Secondary Proof of ID and/or : Foreign Driver's License
	DOB

Cancel Previous **Submit**

Hakbang #20: Tingnan at i-print ang page na *Application/Confirmation*.

- Piliin ang **Printable View** sa page na **Confirmation** upang buksan ito sa isa pang browser tab.

Confirmation

r m v
REGISTRY OF MOTOR VEHICLES

May 01, 2022, 9:57 AM
Confirmation Number: 0-676-214-366

Dear ALICE JANE HARTE,

Thank you for applying for a permit. You must scroll down to the bottom of the page and select Printable View. In order to print, you must have a printer connected to your computer.




Follow us on Twitter @MassRMV

MassDOT is currently working to develop its Statewide Long Range Transportation Plan. Please visit <https://www.mass.gov/beyond-mobility> for more information, to learn more, leave comments, and participate in other opportunities for input.

Printable View
OK

- I-print ang page na **Application/Confirmation**.
 - Ipinapakita ang QR code at Numero ng Kumpirmasyon sa kanang sulok sa itaas; ipinapakita ang bar code sa kanang ibaba ng page.
 - Kung wala kang access sa isang printer, ipi-print ng isang kawani ng RMV ang page na ito para sa iyo kapag dumating ka para sa appointment mo sa Service Center.
- Lagdaan at lagyan ng petsa ang mga patlang na ibinigay at dalhin sa appointment mo sa Service Center. Ang naka-print na dokumentong ito ay magsisilbing nakumpletong aplikasyon mo sa Permit ng Nag-aaral.

Mag-apply para sa Permit ng Nag-aaral




May 10, 2023 9:27 AM
Confirmation Number: 0-085-696-512

I affirm under the penalties of perjury that the information provided is true and accurate. Further, any false statements or information is punishable and subject to both imprisonment and a civil driver's license suspension pursuant to c.90, §24B.

Applicant Signature _____ Applicant SSN _____ Date _____

Thank you for choosing mass.gov/rmv as your Service Center of choice.
Keep up to date with RMV updates by following us at www.twitter.com/massrmv

Clerk Initials _____ Date _____



Massachusetts Registry of Motor Vehicles | P.O. Box 55889, Boston, MA 02205-5889 | mass.gov/rmv

Binabati kita! Matagumpay mong nasimulan ang iyong aplikasyon para sa MA na Permit ng Nag-aaral.

- Gumawa ng appointment sa Service Center upang kumpletuhin ang iyong aplikasyon sa Permit ng Nag-aaral.