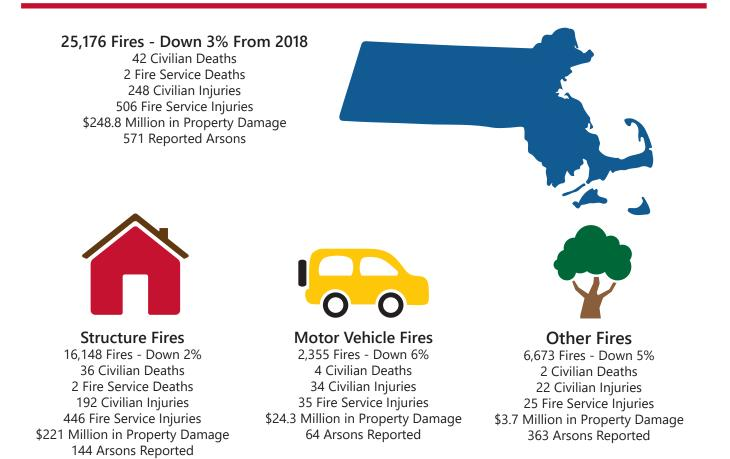
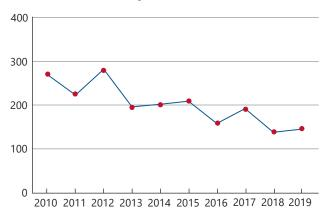
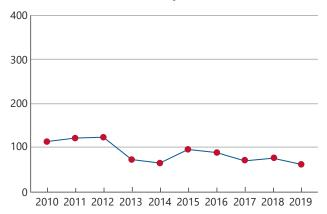
Massachusetts Fires in 2019



Structure Arson by Year



Motor Vehicle Arson by Year

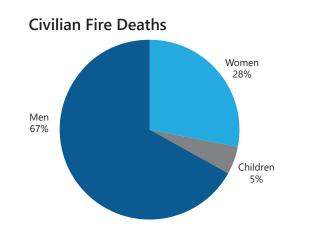


Structure arson increased by 5% and motor vehicle arson decreased 18% from 2018 to 2019. Since 1986, motor vehicle arson has fallen 98.9%. For statistical purposes, a fire is considered arson when the cause is listed as intentional and age is not a factor or the person involved was over 18. This definition excludes undetermined and youth-set fires.

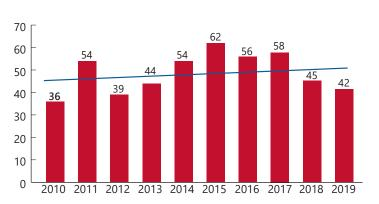
Department of Fire Services

Division of Fire Safety • www.mass.gov/dfs • (978) 567-3380

Massachusetts Fire Deaths in 2019



Fire Deaths by Year



- 35 fatal fires killed 42 civilians 28 men, 12 women and 2 people under age 18.
- 2 firefighters died in fire-related incidents.
- Forty-eight percent (48%) of fatal fire victims were older adults (over 65).
- Fire deaths decreased by 7% from the 45 in 2018.
- Eighty-one percent (81%) of the civilian fire victims died in their homes.
- In 2019, smoking fires were the leading cause of residential fire deaths; smoking fires caused 7, or 21% of home fire deaths.
- One civilian died in an explosion.

Causes of Residential Structure Fire Deaths

