| Closed Network | | | | | | | |
|--|--|---|---|---|---|--|--|
| COMPARISON OF 1ST QUARTER MEMBERSHIP TO THOSE OF PRIOR THREE QUARTERS | 2nd Quarter 2018 Members at End of Quarter | 3rd Quarter 2018 Members at End of Quarter ² | 4th Quarter 2018 Members at End of Quarter ² | 1st Quarter 2019 Members at End of Quarter ² | Member Change from 4th Qtr. 18 to 1st Qtr. 19 ² | Percent Change from 4th Qtr. 18 to 1st Qtr. 19 ² | 1st Quarter 2019 Share of Massachusetts Closed Network Market |
| Aetna Health Inc. ³ | 1,944 | 1,627 | 1,398 | 966 | (432) | -30.9% | 0.0% |
| AllWays Health Partners, Inc. (formerly Neighborhood Health Plan, Inc.) ⁶ | 136,874 | 117,136 | 116,869 | 111,509 | (5,360) | -4.6% | 5.7% |
| Blue Cross and Blue Shield of Massachusetts HMO Blue, Inc. | 445,402 | 448,037 | 441,896 | 421,524 | (20,372) | -4.6% | 21.6% |
| Boston Medical Center Health Plan, Inc. | 336,912 | 334,055 | 327,691 | 321,018 | (6,673) | -2.0% | 16.5% |
| CeltiCare Health Plan of Massachusetts, Inc. 4 | 0 | 0 | 0 | 0 | 0 | 0.0% | 0.0% |
| ConnectiCare of Massachusetts, Inc. | 283 | 241 | 232 | 206 | (26) | -11.2% | 0.0% |
| Fallon Community Health Plan, Inc. | 183,077 | 155,144 | 166,673 | 163,454 | (3,219) | -1.9% | 8.4% |
| Harvard Pilgrim Health Care, Inc. | 144,788 | 142,893 | 140,042 | 129,081 | (10,961) | -7.8% | 6.6% |
| Health New England, Inc. | 123,351 | 100,162 | 99,372 | 100,272 | 900 | 0.9% | 5.1% |
| Minuteman Health, Inc. ⁵ | 0 | 0 | 0 | 0 | 0 | 0.0% | 0.0% |
| Tufts Associated HMO, Inc. 7 | 271,015 | 263,015 | 263,994 | 263,482 | (512) | -0.2% | 13.5% |
| Tufts Health Public Plans, Inc. (formerly Network Health, LLC) ⁷ | 440,507 | 435,443 | 425,400 | 439,802 | 14,402 | 3.4% | 22.5% |
| Totals | 2,084,153 | 1,997,753 | 1,983,567 | 1,951,314 | (32,253) | -1.6% | 100.0% |

Preferred Network

| COMPARISON OF 1ST QUARTER MEMBERSHIP TO THOSE OF PRIOR THREE QUARTERS | 2nd Quarter 2018 Members at End of Quarter | 3rd Quarter 2018 Members at End of Quarter | 4th Quarter 2018 Members at End of Quarter | 1st Quarter 2019 Members at End of Quarter | Member Change 4th Qtr. 18 to 1st Qtr. 19 ² | Percent Change 4th Qtr. 18 to 1st Qtr. 19 ² | 1st Quarter 2019 Share of Massachusetts PPO Market |
|--|--|--|--|--|--|---|---|
| Aetna Health Inc. ³ | 31 | 23 | 0 | 0 | 0 | 0.0% | 0.0% |
| AllWays Health Partners, Inc. (formerly Neighborhood Health Plan, Inc.) ⁶ | 524 | 696 | 845 | 927 | 82 | 9.7% | 0.5% |
| Blue Cross and Blue Shield of Massachusetts HMO Blue, Inc. | 179,436 | 182,416 | 182,321 | 182,712 | 391 | 0.2% | 88.7% |
| ConnectiCare of Massachusetts, Inc. | 39 | 36 | 33 | 32 | (1) | -3.0% | 0.0% |
| Harvard Pilgrim Health Care, Inc. | 18,062 | 17,992 | 18,598 | 18,260 | (338) | -1.8% | 8.9% |
| Health New England, Inc. | 3,151 | 3,105 | 3,261 | 3,466 | 205 | 6.3% | 1.7% |
| Tufts Associated HMO, Inc. 7 | 595 | 592 | 587 | 499 | (88) | -15.0% | 0.2% |
| Totals | 201.838 | 204.860 | 205.645 | 205.896 | 251 | 0.1% | 100.0% |

Information reported by HMOs as of the end of the first quarter of 2019 is based upon the Massachusetts Division of Insurance's "Guidelines for Reporting Membership & Utilization Statistics - Version 6.1"

¹ that instructs HIVOs to exclude members for whom the HINO did not bear any financial risk. Starting with the first quarter of 2017, carriers no longer submit data for this report directly to the Division. Instead, the data shown in this report was produced

by the Center for Health Information and Analysis using data submissions by the HMOs to the All-Payer Claims Database.

Reported membership declined for Fallon Community Health Plan, Inc., Health New England, inc. and Allways Health Plartners, Inc. primarily due to Massachusetts Group Insurance Commission members switching on July 1, 2018 from insured coverage (which is reported in this table) to self-funded ² coverage that is not reported to the Division of Insurance.

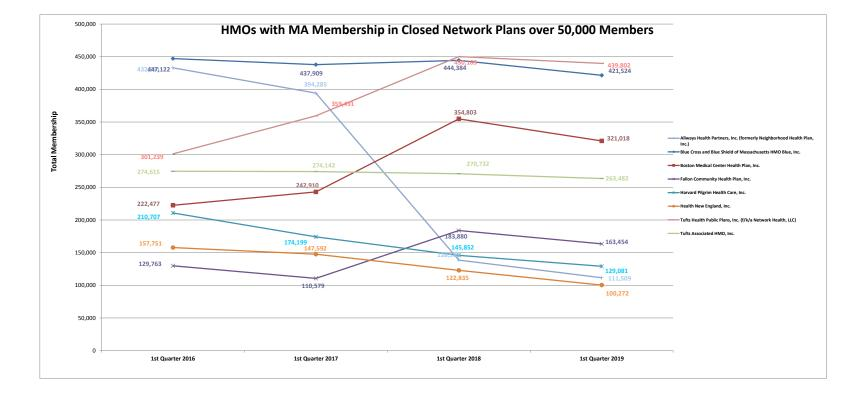
³ Effective September 1, 2010, Aetna Health Inc. ceased offering small group health plans in Massachusetts and began nonrenewing all small group health business as of April 1, 2011.

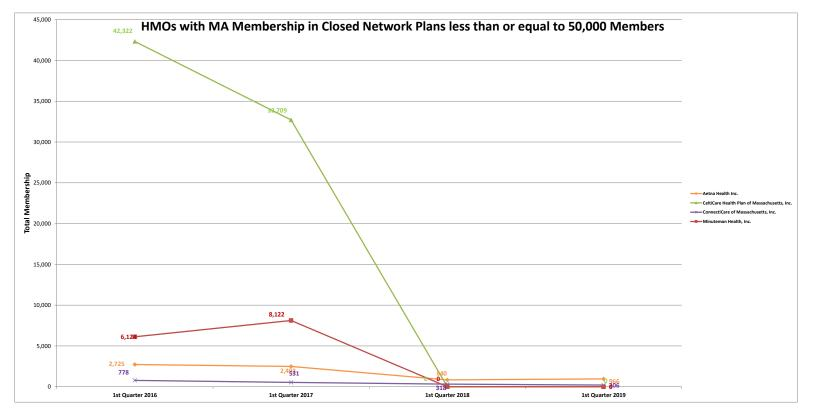
⁴ Effective December 31, 2017, CeltiCare Health Plan of Massachusetts, Inc. ceased offering plans in Massachusetts and exited the Massachusetts market as of December 31, 2017.

⁵ Membership in plans offered by Minuteman Health, Inc. began January 1, 2014. Minuteman Health, Inc. exited the Massachusetts market as of December 31, 2017.

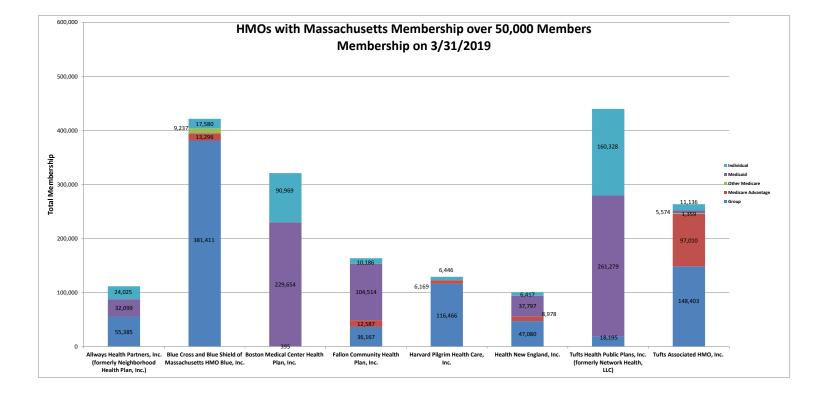
⁶ Doing business as AllWays Health Partners. Previously Neighborhood Health Plan, Inc, the company was in the process of renaming its company to AllWays Health Partners, Inc. which was completed on January 8, 2019.

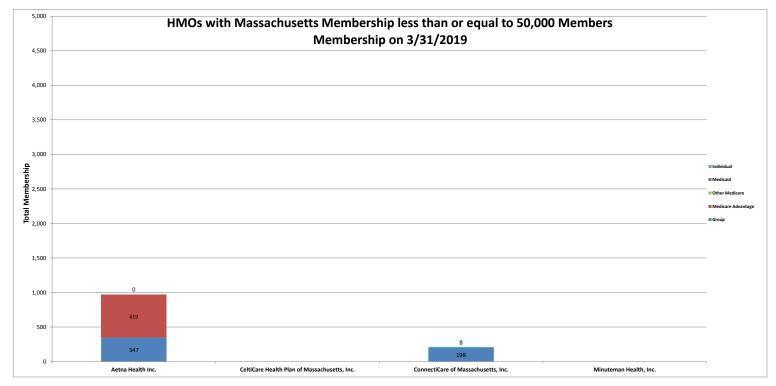
⁷ Doing business as Tufts Associated Health Plan ("TAHP") and as Tufts Health Plan (THP").





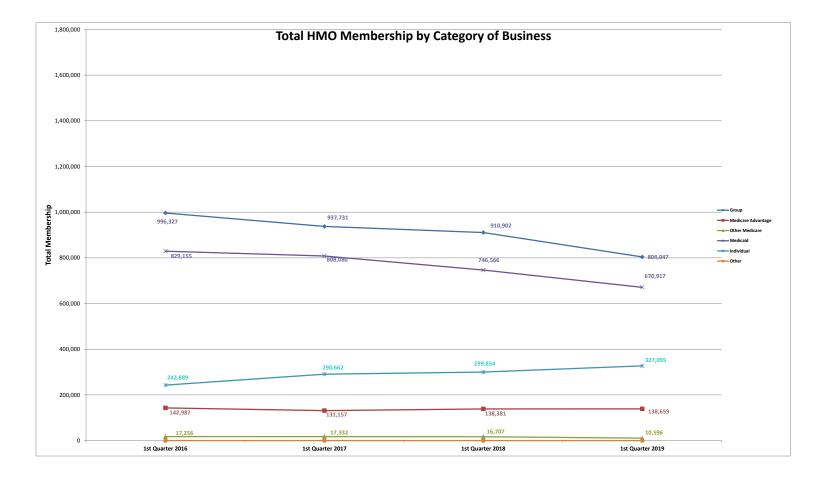
¹ Membership in plans offered by Minuteman Health, Inc. began January 1, 2014. Minuteman Health, Inc. exited the Massachusetts market as of December 31, 2017. ² Effective December 31, 2017, CeltiCare Health, Inc. ceased offering plans in Massachusetts and exited the Massachusetts market as of December 31, 2017.



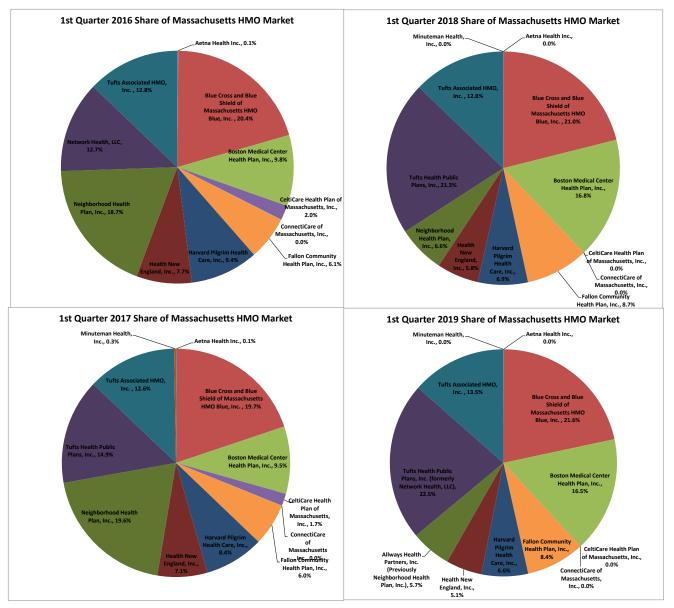


¹ Membership in plans offered by Minuteman Health, Inc. began January 1, 2014. All membership ceased as of December 31, 2017.

² Effective December 31, 2017, CeltiCare Health, Inc. ceased offering plans in Massachusetts and exited the Massachusetts market as of December 31, 2017.



Massachusetts Division of Insurance



¹Membership charts reflect those persons enrolled only in closed network plans; so-called "dual certificate option" plan (POS) members and insured preferred provider plan members are not included in this report. ²Effective December 31, 2017, Cetificare Health of MA, Inc. ceased offering plans in Massachusetts and vised the Massachusetts market as of December 31, 2017. ³Membership in plans offered by Minuteman Health, Inc. ceased off-Manuary 1, 2014. Minuteman Health, Inc. xeited the Massachusetts market as of December 31, 2017.