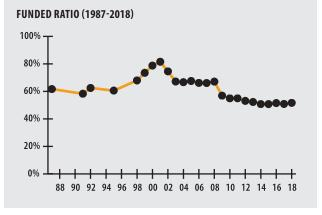
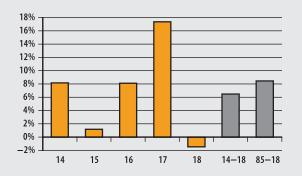
### Newton

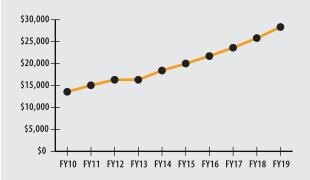
City Hall 1000 Commonwealth Avenue Newton Centre, MA 02459-1449 Phone 617-796-1095 Fax 617-796-1098 Board Members Susan Dzikowski, Anthony Logalbo, Paul Bianchi, Thomas Lopez, Kimberly Fletcher\* \*indicates Chairperson Board Administrator Kelly Byrne Board Meeting Third or Fourth Wednesday of the month at 3:00 pm



#### INVESTMENT RETURN (2014-2018, 5 YEAR AND 34 YEAR AVERAGES)



#### **10-YEAR HISTORY OF APPROPRIATIONS (IN THOUSANDS)**



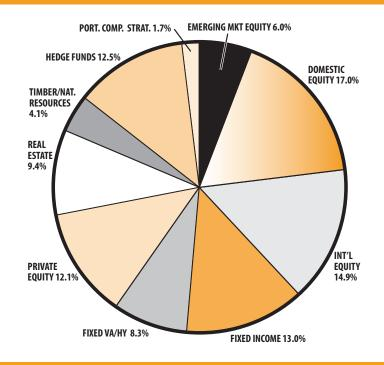
#### **INVESTMENT RETURN HISTORY**

<u>34 years 2018</u>	<u>33 years 2017</u>	<u>32 years 2016</u>
8.47%	8.79%	8.53%
<u>10 years 2018</u>	<u>10 years 2017</u>	<u>10 years 2016</u>
8.94%	5.61%	5.01%
<u>5 years 2018</u>	<u>5 years 2017</u>	<u>5 years 2016</u>
6.48%	9.75%	9.14%

## ACTUARIAL

Funded Ratio		51.7%
Date of Last Valuation		1/1/18
Actuary		Segal
Assumed Rate of Return		7.25%
Funding Schedule		9.6% Total Increasing
Year Fully Funded		2030
Unfunded Liability		\$318.5 M
Total Pension Appropriation (Fiscal 2019)		\$28.3 M
	ACTIVE	RETIRED
Number of Members	1,581	1,315
Total Payroll/Benefit	\$101.0 M	\$37.5 M
Average Salary/Benefit	\$63,900	\$28,500
► Average Age	46	NA
► Average Service	12 years	NA

# ASSET ALLOCATION (12/31/18)



## EARNED INCOME OF DISABILITY RETIREES (2017)

Number of Disability Retirees	135
Number Who Reported Earnings	29
Number of Excess Earners	1
Total Amount of Refund Due	\$14,241.92

▶ 2018 Return	-1.45%
▶ 2018 Market Value	\$341.7 M
▶ 2014-2018 (Annualized)	6.48%
▶ 1985-2018 (Annualized)	8.47%