Northampton

CONTACT INFORMATION

240 Main Street First Floor Northampton, MA 01060 Phone 413-587-1211 Fax 413-587-1278

BOARD MEMBERS

Joyce Karpinski* Charlene Nardi Tammy Suprenant Karen Lafleche Thomas Sullivan *indicates Chairperson

BOARD ADMINISTRATOR

David Shipka

SYSTEM MEMBERS

Active Members	645
Total Payroll	.\$30.9 M
Average Salary	.\$47,800
Average Age	47
Average Service	10.4
Retired Members.	151
Benefits Paid	.\$11.2 M
Average Benefit	.\$24,800
Average Age	71

2020 EARNED INCOME OF DISABILITY RETIREES:

Disability Retirees	.29
Reported Earnings	9
Excess Earners	0
Refund Due	\$0

Last Valuation: 1/1/20 Actuary: Stone



\$177.7 M

Market Value

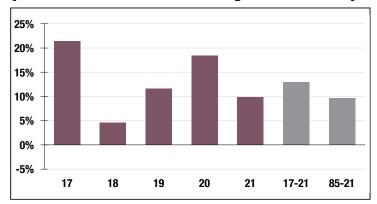
9.82% 2021 Returns 10.48%

2012-2021 (Annualized) 9.63%

1985-2021 (Annualized)

Investment Returns

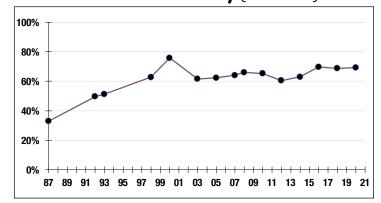
(2017-2021, 5-Year & 37-Year Averages, as of 12/31/21)



7.13%

Assumed Rate of Return

Funded Ratio History (1987-2021)



69.2%

Funded Ratio

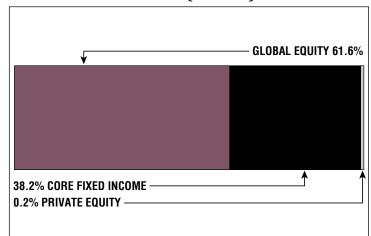
2037

Fully Funded

4.0% Increasing

Funding Schedule

Asset Allocation (12/31/21)



\$60.8 M

Unfunded Liability

(FY2022)

Total Pension Appropriation