

# Data Brief: Confirmed Unintentional/Undetermined<sup>1</sup> Opioid-related<sup>2</sup> Overdose Deaths Among Massachusetts Residents – Demographic Data Highlights

Massachusetts Department of Public Health

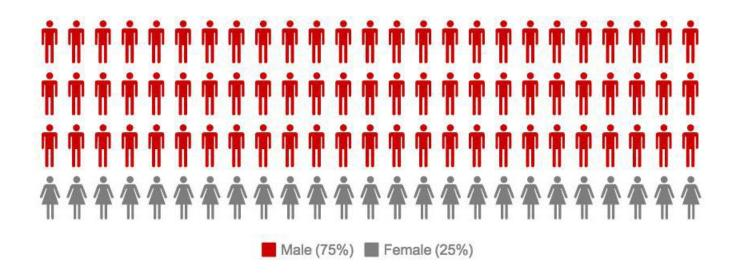
POSTED: NOVEMBER 2016

This data brief highlights demographic data from confirmed overdose deaths from January 2016 to September 2016.

# Confirmed Unintentional/Undetermined<sup>1</sup> Opioid-related Deaths by Gender: January 2016-September 2016

Unintentional/Undetermined Opioid Deaths by Gender: January 2016-September 2016					
Male	751				
Female	254				
Total	1,005				

#### Unintentional Opioids Deaths by Gender



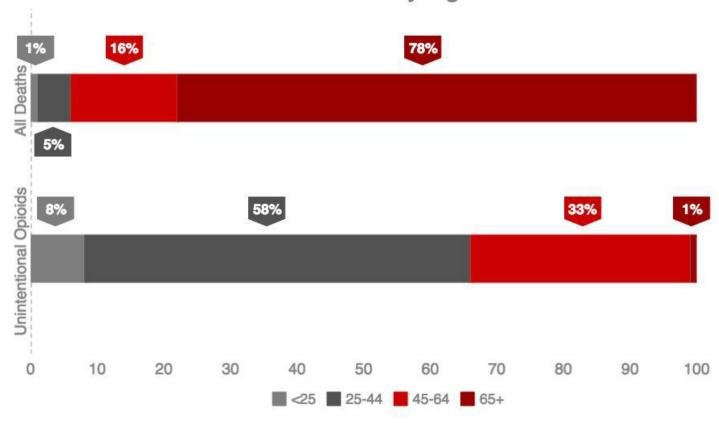
<sup>&</sup>lt;sup>1</sup> Unintentional poisoning/overdose deaths combine unintentional and undetermined intents to account for a change in death coding that occurred in 2005. Suicides are excluded from this analysis.

<sup>&</sup>lt;sup>2</sup> Opioids include heroin, opioid-based prescription painkillers, and other unspecified opioids.

# Confirmed Unintentional/Undetermined<sup>1</sup> Opioid-related Deaths Compared to All Deaths by Age: January 2016-September 2016

	Deaths by Age: January 2016-September 2016										
	0-14	15-24	25-34	35-44	45-54	55-64	65+	Unknown	Total		
All Deaths	269	335	874	1,036	2,279	4,431	31,855	9	41,088		
Confirmed Unintentional / Undetermined Opioid Deaths	0	81	333	246	221	116	7	1	1,005		

#### Deaths by Age

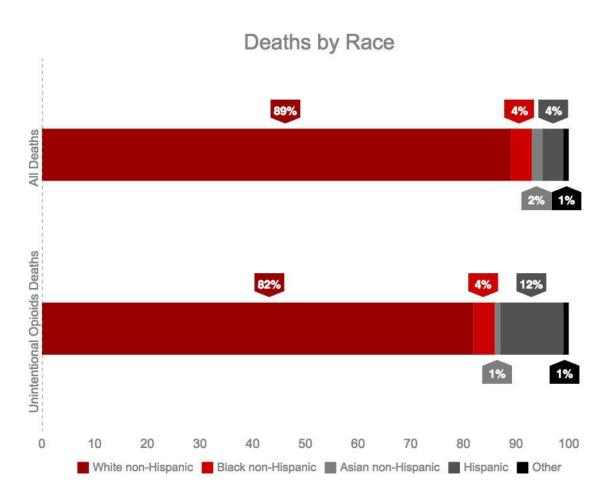


Note: Due to rounding, percentages under "All Deaths" do not add up to 100%.

<sup>&</sup>lt;sup>1</sup> Unintentional poisoning/overdose deaths combine unintentional and undetermined intents to account for a change in death coding that occurred in 2005. Suicides are excluded from this analysis.

### Confirmed Unintentional/Undetermined<sup>1</sup> Opioid-related Deaths Compared to All Deaths by Race: January 2016-September 2016

	White	Black	Asian			
	non-	non-	non-		Other/	
	Hispanic	Hispanic	Hispanic	Hispanic	Unknown	Total
All Deaths	36,634	1,785	719	1,511	439	41,088
Unintentional/Undetermined <sup>1</sup> Opioid Deaths	826	39	8	119	13	1,005



<sup>&</sup>lt;sup>1</sup> Unintentional poisoning/overdose deaths combine unintentional and undetermined intents to account for a change in death coding that occurred in 2005. Suicides are excluded from this analysis.

#### **Technical Notes**

2016 death data are preliminary and subject to updates. Case reviews of deaths are evaluated and updated on an ongoing basis. A large number of deaths have yet to be assigned final cause-of-death codes. The information presented in this report <u>only</u> includes confirmed cases. Data updated on 09/30/2016.

Source: Registry of Vital Records and Statistics, MDPH