MEMBERSHIP TRENDS

Closed Network											
COMPARISON OF 2nd QUARTER MEMBERSHIP TO THOSE OF PRIOR THREE QUARTERS	3rd Quarter 2019 Members at End of Quarter ²	4th Quarter 2019 Members at End of Quarter ²	1st Quarter 2020 Members at End of Quarter ²	2nd Quarter 2020 Members at End of Quarter ²	Member Change from 1st Qtr. 20 to 2nd Qtr. 20	Percent Change from 1st Qtr. 20 to 2nd Qtr. 20	2nd Quarter 2020 Share of Massachusetts Closed Network Market				
Aetna Health Inc. ³	728	732	718	711	(7)	-0.96%	0.04%				
AllWays Health Partners, Inc. (formerly Neighborhood Health Plan, Inc.) ⁶	111,191	111,834	111,339	115,661	4,322	3.86%	5.90%				
Blue Cross and Blue Shield of Massachusetts HMO Blue, Inc.	418,880	409,535	395,161	389,570	(5,591)	-1.37%	19.86%				
Boston Medical Center Health Plan, Inc.	323,922	316,568	309,526	322,302	12,776	4.04%	16.43%				
CeltiCare Health Plan of Massachusetts, Inc. ⁴	0	0	0	0	0	0.00%	0.00%				
ConnectiCare of Massachusetts, Inc.	183	164	157	155	(2)	-1.22%	0.01%				
Fallon Community Health Plan, Inc.	0	163,187	162,807	167,181	4,374	2.68%	8.52%				
Harvard Pilgrim Health Care, Inc.	126,162	125,834	128,159	127,182	(977)	-0.78%	6.48%				
Health New England, Inc.	102,295	101,980	104,028	104,630	602	0.59%	5.33%				
Minuteman Health, Inc. ⁵	0	0	0	0	0	0.00%	0.00%				
Tufts Associated HMO, Inc. ⁷	260,020	260,285	261,472	258,434	(3,038)	-1.17%	13.17%				
Tufts Health Public Plans, Inc. (formerly Network Health, LLC) ⁷	448,091	445,507	455,749	476,154	20,405	4.58%	24.27%				
Totals	1,791,472	1,935,626	1,929,116	1,961,980	32,864	1.70%	100.0%				

Preferred Network

COMPARISON OF 2nd QUARTER MEMBERSHIP TO THOSE OF PRIOR THREE QUARTERS	3rd Quarter 2019 Members at End of Quarter	4th Quarter 2019 Members at End of Quarter	1st Quarter 2020 Members at End of Quarter	2nd Quarter 2020 Members at End of Quarter	Member Change 1st Qtr. 20 to 2nd Qtr. 20	Percent Change 1st Qtr. 20 to 2nd Qtr. 20	2nd Quarter 2020 Share of Massachusetts PPO Market
Aetna Health Inc. ³	0	0	0	0	0	0.00%	0.00%
AllWays Health Partners, Inc. (formerly Neighborhood Health Plan, Inc.) ⁶	666	524	611	691	80	15.27%	0.32%
Blue Cross and Blue Shield of Massachusetts HMO Blue, Inc.	189,353	189,439	189,327	189,040	(287)	-0.15%	87.93%
ConnectiCare of Massachusetts, Inc.	26	27	26	21	(5)	-18.52%	0.01%
Harvard Pilgrim Health Care, Inc.	18,861	19,215	19,522	19,818	296	1.54%	9.22%
Health New England, Inc.	3,643	3,753	4,881	5,035	154	4.10%	2.34%
Tufts Associated HMO, Inc. ⁷	402	389	377	375	(2)	-0.51%	0.17%
Totals	212,951	213,347	214,744	214,980	236	0.11%	100.00%

¹ Information reported by HMOs as of the end of the third quarter of 2019 is based upon the Massachusetts Division of Insurance's "Guidelines for Reporting Membership & Utilization Statistics - Version 6.1"

that instructs HMOs to exclude members for whom the HMO did not bear any financial risk. Starting with the first quarter of 2017, carriers no longer submit data for this report directly to the Division. Instead, the data shown in this report was produced

by the Center for Health Information and Analysis using data submissions by the HMOs to the All-Payer Claims Database.

² Reported membership declined for Fallon Community Health Plan, Inc., Health New England, inc. and Allways Health Partners, Inc. primarily due to Massachusetts Group Insurance Commission members switching on July 1, 2018 from insured coverage (which is reported in this table) to self-funded coverage that is not reported to the Division of Insurance.

³ Effective September 1, 2010, Aetna Health Inc. ceased offering small group health plans in Massachusetts and began nonrenewing all small group health business as of April 1, 2011.

⁴ Effective December 31, 2017, CeltiCare Health Plan of Massachusetts, Inc. ceased offering plans in Massachusetts and exited the Massachusetts market as of December 31, 2017.

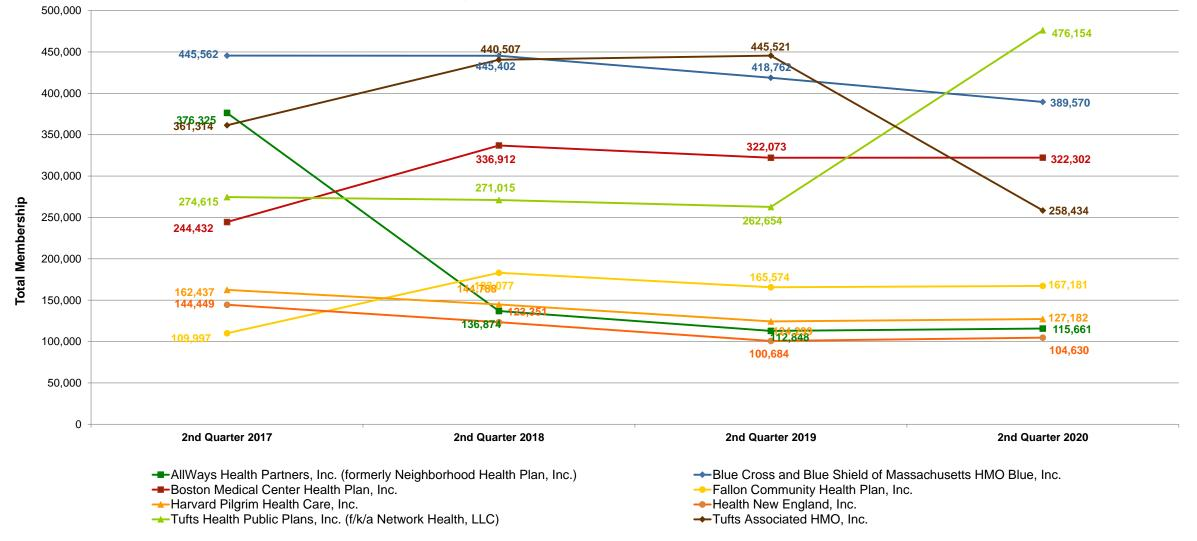
⁵ Membership in plans offered by Minuteman Health, Inc. began January 1, 2014. Minuteman Health, Inc. exited the Massachusetts market as of December 31, 2017.

⁶ Doing business as AllWays Health Partners. Previously Neighborhood Health Plan, Inc, the company was in the process of renaming its company to AllWays Health Partners, Inc. which was completed on January 8, 2019.

⁷ Doing business as Tufts Associated Health Plan ("TAHP") and as Tufts Health Plan (THP").

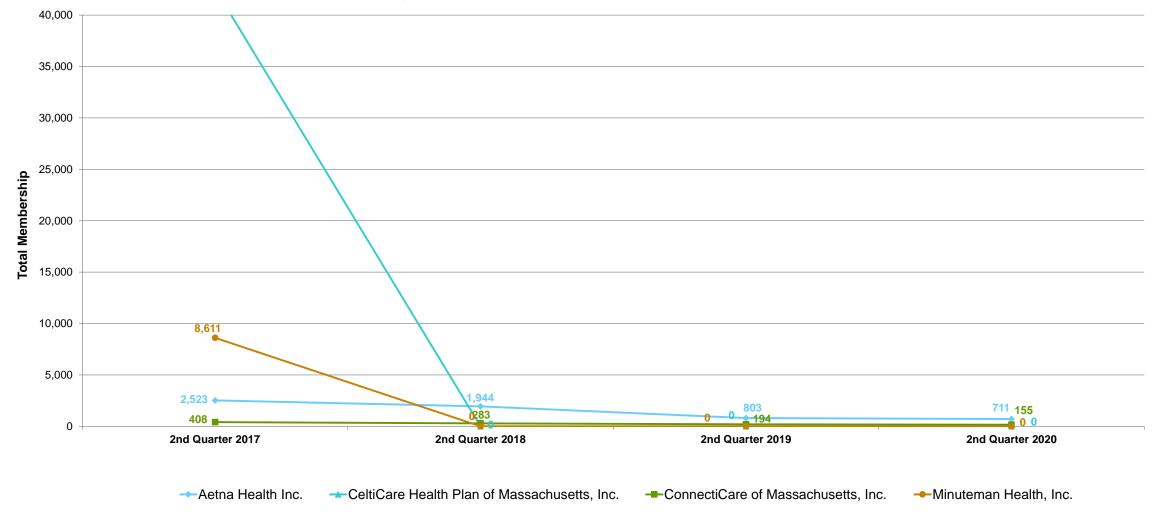
MEMBERSHIP TRENDS





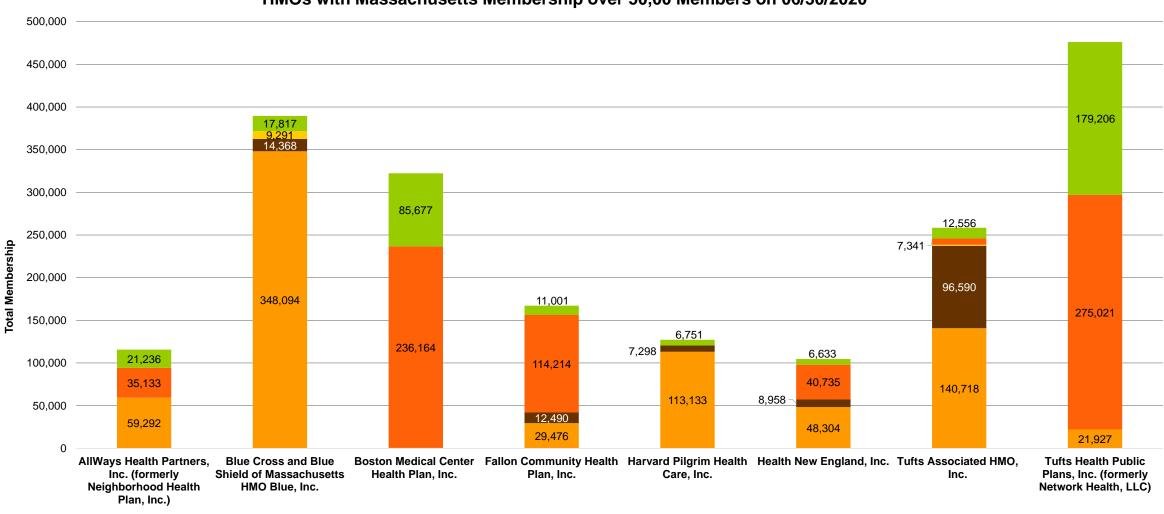
MEMBERSHIP TRENDS





¹ Membership in plans offered by Minuteman Health, Inc. began January 1, 2014. Minuteman Health, Inc. exited the Massachusetts market as of December 31, 2017. ² Effective December 31, 2017, CeltiCare Health, Inc. ceased offering plans in Massachusetts and exited the Massachusetts market as of December 31, 2017.

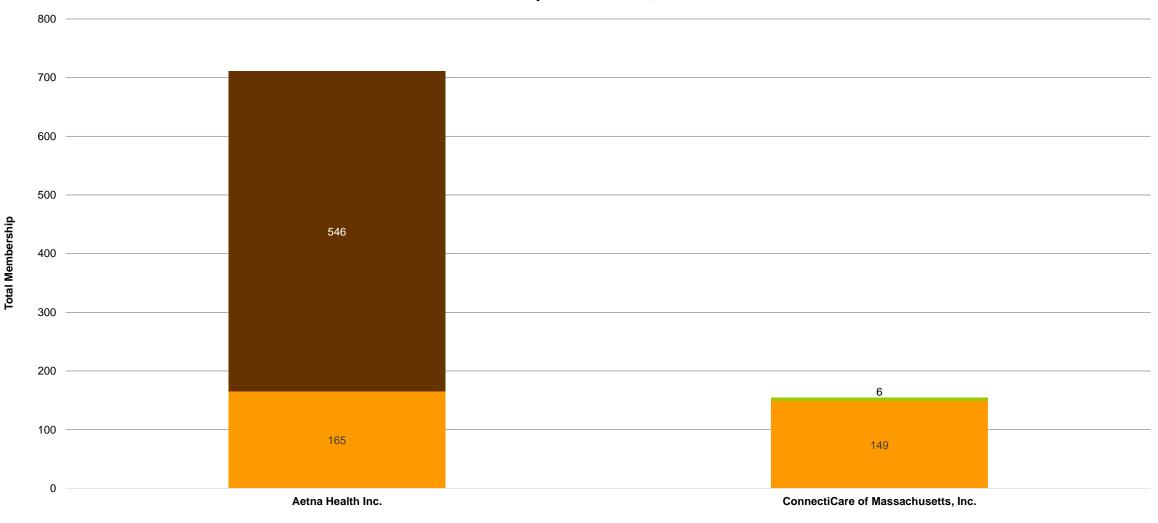
MEMBERSHIP TRENDS



HMOs with Massachusetts Membership over 50,00 Members on 06/30/2020

Group Medicare Advantage Other Medicare Medicaid Individual

MEMBERSHIP TRENDS



HMOs with Massachusetts Membership less than 50,000 Members as of 06/30/2020

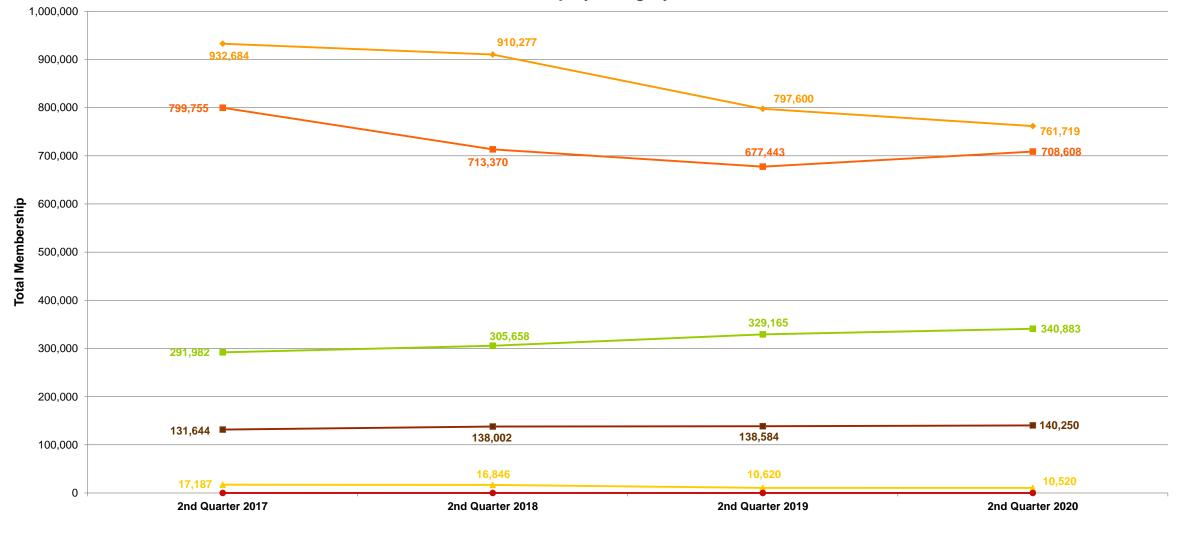
Group Medicare Advantage Other Medicare Medicaid Individual

¹ Membership in plans offered by Minuteman Health, Inc. began January 1, 2014. All membership ceased as of December 31, 2017.

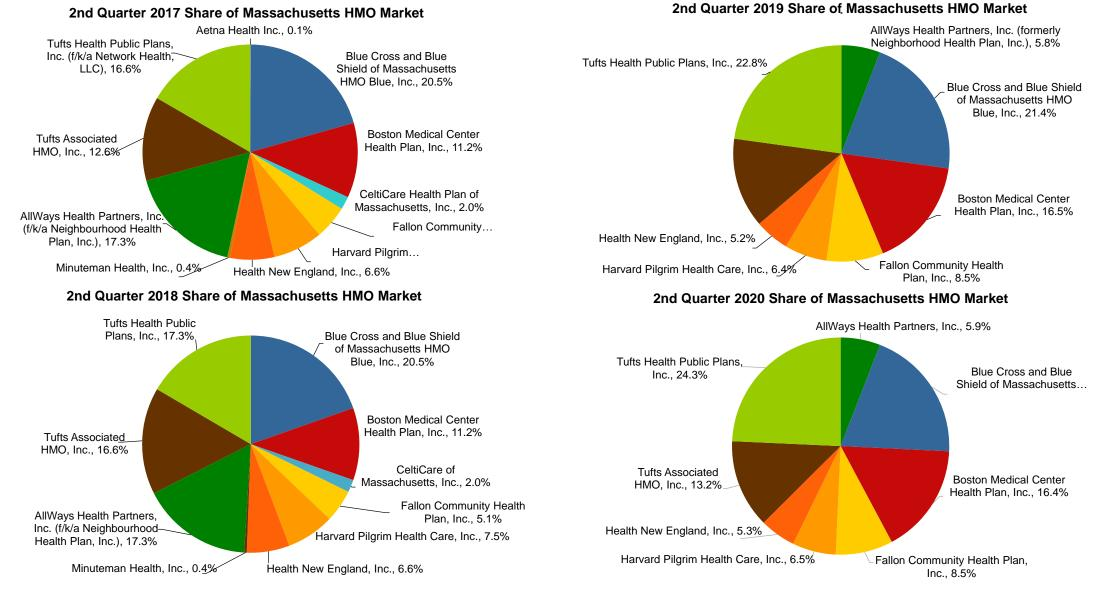
² Effective December 31, 2017, CeltiCare Health, Inc. ceased offering plans in Massachusetts and exited the Massachusetts market as of December 31, 2017.

MEMBERSHIP TRENDS

Total HMO Membership by Category of Business



--Group ---Medicare Advantage ---Other Medicare ---Medicaid ---Individual ---Other



¹Membership charts reflect those persons enrolled only in closed network plans; so-called "dual certificate option" plan (POS) members and insured preferred provider plan members are not included in this report.

²Effective December 31, 2017, CeltiCare Health of MA, Inc. ceased offering plans in Massachusetts and exited the Massachusetts market as of December 31, 2017.

³Membership in plans offered by Minuteman Health, Inc. began January 1, 2014. Minuteman Health, Inc. exited the Massachusetts market as of December 31, 2017.