Salem

CONTACT INFORMATION

20 Central Street Suite 110 Salem, MA 01970 Phone 978-745-8983 Fax 978-745-4216

WEBSITE

salemretirement.org

BOARD MEMBERS

Anna Freedman*
Lisa Peterson
Robert Callahan
Sarah Hayes
Matthew Veno
*indicates Chairperson

BOARD ADMINISTRATOR

Paul Findlen

SYSTEM MEMBERS

Active Members919
Total Payroll\$55.7 M
Average Salary\$60,600
Average Age47
Average Service10.4
Retired Members636
Benefits Paid\$20.1 M
Average Benefit \$31,600
Average Age73

2022 EARNED INCOME OF DISABILITY RETIREES:

Disability Retirees	.51
Reported Earnings	.19
Excess Earners	0
Refund Due	.\$0

Last Valuation: 1/1/22

Actuary: Segal

\$274.0 M

Market Value

11.24%

2023 Returns

7.84%

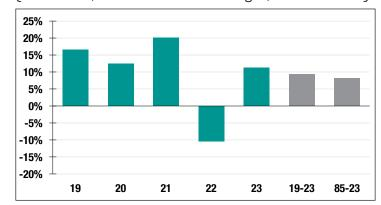
2014-2023 (Annualized)

8.17%

1985-2023 (Annualized)

Investment Returns

(2019-2023, 5-Year & 39-Year Averages, as of 12/31/23)



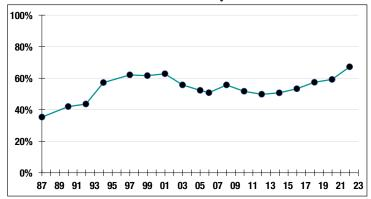
6.90%

Assumed Rate of Return

\$15,000

COLA BASE (FY2025)

Funded Ratio History (1987-2023)



67.2%

Funded Ratio


2032

Fully Funded

5.55% Total Increasing

Funding Schedule

Asset Allocation (12/31/23)



Unfunded Liability

\$18.1 M

(FY2024)

Total Pension Appropriation