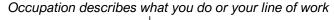


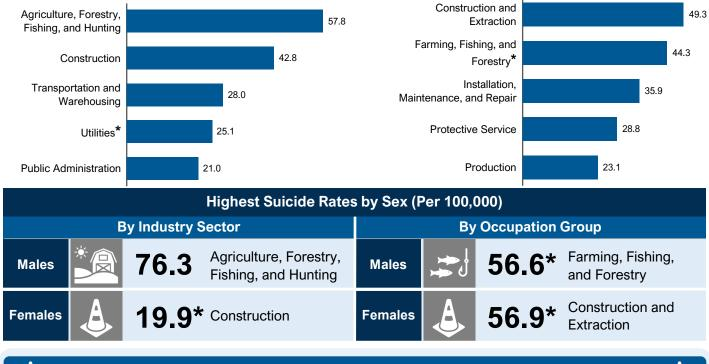
## Suicides Among Workers Age 16 or Older by Industry and Occupation In Massachusetts, 2018-2020

## Highest Suicide Rates (Per 100,000) by Industry Sector

## Highest Suicide Rates (Per 100,000) by Occupation Group

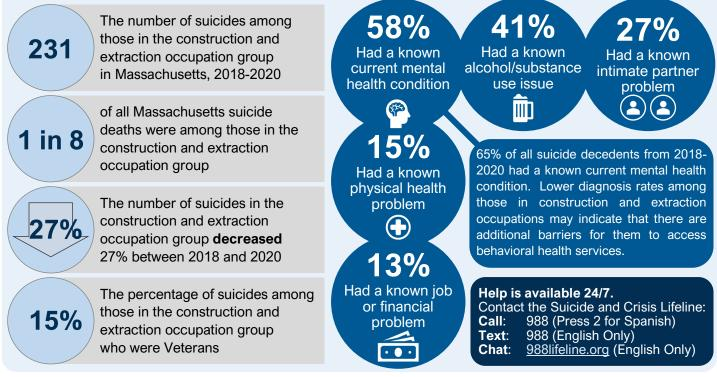
Industry describes where you work or your place of business





## Spotlight on the Construction and Extraction Occupation Group

Example occupations in this group include carpenters, electricians, plumbers, roofers, and masonry workers



\*Rates based on counts less than 20 are considered unstable and should be interpreted with caution. Data Source: Massachusetts Violent Death Reporting System (MAVDRS), Massachusetts Department of Public Health