Wakefield

1 Lafayette Street Wakefield, MA 01880 Phone: 781-246-6396 Fax: 781-246-2400

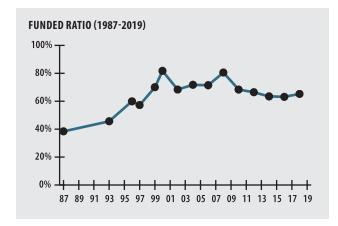
Board Members

Kevin Gill*, Sherri Dalton, Joseph Albert, Dennis Fazio, Daniel Sherman *indicates Chairperson

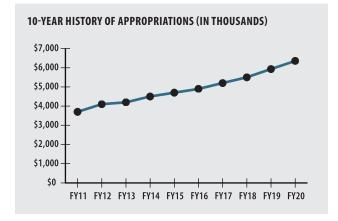
Board Administrator

Cathy Cheek Board Meeting

Third Thursday of the month at 8:00 am



INVESTMENT RETURN (2015-2019, 5 YEAR AND 35 YEAR AVERAGES) 18% 16% 14% 12% 10% 8% 6% 4% 2% 0% -2% 15 15-19 85-19

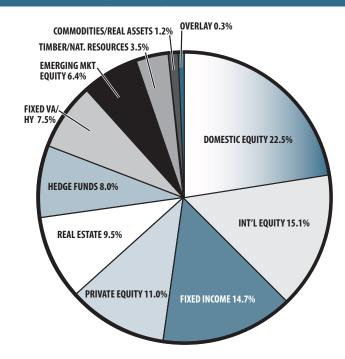


INVESTMENT RETORN HISTORY				
35 years 2019 9.65%	34 years 2018 9.45%	33 years 2017 9.81%		
10 years 2019	10 years 2018	10 years 2017		
9.15%	9.24%	5.68%		
<u>5 years 2019</u>	<u>5 years 2018</u>	<u>5 years 2017</u>		
8.13%	6.50%	10.00%		

ACTUARIAL

► Funded Ratio		65.3%
Date of Last Valuation		1/1/18
► Actuary		PERAC
Assumed Rate of Return		7.50%
► Funding Schedule		7.18% Total Increasing
Year Fully Funded		2036
Unfunded Liability		\$62.2 M
► Total Pension Appropriation (Fiscal 2020)		\$6.4 M
	ACTIVE	RETIRED
Number of Members	449	363
► Total Payroll/Benefit	\$26.4 M	\$10.3 M
Average Salary/Benefit	\$58,800	\$28,400
► Average Age	49	75
Average Service	12.6 years	NA

ASSET ALLOCATION (12/31/19)



EARNED INCOME OF DISABILITY RETIREES (2018)

► Number of Disability Retirees	29
▶ Number Who Reported Earnings	5
► Number of Excess Earners	0
► Total Amount of Refund Due	\$0.00

▶ 2019 Return	16.75%
▶ 2019 Market Value	\$134.2 M
▶ 2015-2019 (Annualized)	8.13%
▶ 1985-2019 (Annualized)	9.65%

INVECTMENT DETIIDN HICTORY