

Weekly COVID-19 Public Health Report

The Weekly COVID-19 Public Health Report includes enhanced, more granular information to be updated on a weekly, or biweekly basis, including town-by-town case and testing information, cases and deaths in Long Term Care Facilities, updates on nursing facility audit results, and more.





Massachusetts Department of Public Health COVID-19 Dashboard

Table of Contents

Count and Rate of Confirmed COVID-19 Cases and Tests Performed in MA by City/Town	3
Count and Rate of Confirmed COVID-19 Cases and Tests Performed in MA by County	25
Map of Average Daily Testing Rate (per 100,000, PCR only) for COVID-19 in MA by City/Town Over Last Two Weeks	26
Map of Percent Positivity (PCR only) among Tests Performed for COVID-19 in MA by City/Town Over Last Two Weeks	27
Map of Rate (per 100,000) of New Confirmed COVID-19 Cases in Past 7 Days by Emergency Medical Services (EMS) Region	28
MA Contact Tracing: Total Cases and Contacts and Percentage Outreach Completed	29
MA Contact Tracing: Case and Contact Outreach Outcomes	30
Massachusetts Residents Quarantined due to COVID-19	31
Massachusetts Residents Isolated due to COVID-19	32
COVID Cluster by Exposure Setting Type	33
Daily and Cumulative COVID-19 Cases Associated with Higher Education Testing	36
Daily and Cumulative Total COVID-19 Molecular Tests Associated with Higher Education Testing	37
Percent Positive of Molecular Tests in MA Associated with Higher Education Testing and Percent of Confirmed Cases by Date Associated	with Higher
Education Testing	38
Cases and Case Rate by Age Group for Last Two Weeks	
Cases and Case Rate by Sex for Last Two Weeks	
Hospitalizations & Hospitalization Rate by Age Group for Last Two Weeks	
New Daily Confirmed COVID-19 Hospital Admissions	42
Deaths and Death Rate by Age Group for Last Two Weeks	
Deaths and Death Rate by County for Last Two Weeks	
Deaths by Sex, Previous Hospitalization, & Underlying Conditions	45
Cases, Hospitalizations, & Deaths by Race/Ethnicity	
COVID Cases and Facility-Reported Deaths in Long Term Care Facilities	
Long-Term Care Staff Surveillance Testing	56
CMS Infection Control Surveys Conducted at Nursing Homes	
COVID Cases in Assisted Living Residences	89
PPE Distribution by Recipient Type and Geography	94



Count and Rate of Confirmed COVID-19 Cases and Tests Performed in MA by City/Town, January 1, 2020 – December 1, 2020

City/Town	Total Case Count	Case Count (Last 14 Days)	Average Daily Incidence Rate per 100,000 (Last 14 days) ¹	Relative Change in Case Counts ²	Total Tests	Total Tests (Last 14 days)	Total Positive Tests (Last 14 days)	Percent Positivity (Last 14 days)	Change in Percent Positivity ³
Abington	482	59	23.1	Lower	12073	1340	67	5.00%	No Change
Acton	337	66	19.9	Higher	18281	2326	77	3.31%	Higher
Acushnet	311	56	38.3	Lower	7961	1173	62	5.29%	No Change
Adams	68	14	12.2	No Change	5437	798	15	1.88%	No Change
Agawam	947	138	34.6	Higher	26437	3274	158	4.83%	Higher
Alford	<5	0	0	No Change	126	13	0	0%	No Change
Amesbury	361	76	32.7	Higher	12343	1729	82	4.74%	Higher
Amherst	577	144	25.5	Lower	168268	17220	172	1.00%	Higher
Andover	849	164	32.5	Lower	42069	5482	201	3.67%	No Change
Aquinnah	<5	0	0	No Change	317	33	0	0%	No Change
Arlington	608	93	14.5	No Change	47109	6276	102	1.63%	No Change
Ashburnham	90	17	19.3	Lower	5054	512	18	3.52%	Higher
Ashby	58	14	28.7	Lower	1877	221	15	6.79%	Lower
Ashfield	9	0	0	Lower	1082	96	0	0%	Lower
Ashland	567	94	34.1	Higher	16720	2212	99	4.48%	Higher
Athol	161	24	14.3	Higher	9390	890	26	2.92%	Higher
Attleboro	1560	257	39.5	Lower	31885	3965	281	7.09%	No Change



Count and Rate of Confirmed COVID-19 Cases and Tests Performed in MA by City/Town, January 1, 2020 – December 1, 2020

City/Town	Total Case Count	Case Count (Last 14 Days)	Average Daily Incidence Rate per 100,000 (Last 14 days) ¹	Relative Change in Case Counts ²	Total Tests	Total Tests (Last 14 days)	Total Positive Tests (Last 14 days)	Percent Positivity (Last 14 days)	Change in Percent Positivity ³
Auburn	487	90	39.0	Higher	15060	1980	93	4.70%	Higher
Avon	137	13	21.2	Lower	3456	372	18	4.84%	Lower
Ayer	202	23	20.3	Higher	9590	997	25	2.51%	Higher
Barnstable	1092	359	57.3	Higher	28946	4387	385	8.78%	Higher
Barre	94	10	12.8	Higher	3655	394	13	3.30%	Higher
Becket	21	<5	8.0	Higher	1051	147	3	2.04%	Higher
Bedford	366	34	16.2	Higher	17364	1685	38	2.26%	Higher
Belchertown	242	39	17.4	Higher	14933	1841	46	2.50%	Higher
Bellingham	347	83	32.9	Higher	10861	1412	92	6.52%	Higher
Belmont	403	56	14.6	Higher	28624	3703	63	1.70%	Higher
Berkley	177	26	27.3	Lower	4852	551	29	5.26%	Higher
Berlin	56	16	35.4	Higher	2699	370	16	4.32%	Higher
Bernardston	20	<5	10.3	Lower	1778	202	4	1.98%	Lower
Beverly	1160	151	26.3	Lower	68726	8336	165	1.98%	Higher
Billerica	1190	221	36.1	Lower	33360	4792	252	5.26%	Higher
Blackstone	181	43	34.0	Lower	5773	677	48	7.09%	Higher
Blandford	18	<5	17.7	Higher	636	86	3	3.49%	Higher



Count and Rate of Confirmed COVID-19 Cases and Tests Performed in MA by City/Town, January 1, 2020 – December 1, 2020

City/Town	Total Case Count	Case Count (Last 14 Days)	Average Daily Incidence Rate per 100,000 (Last 14 days) ¹	Relative Change in Case Counts ²	Total Tests	Total Tests (Last 14 days)	Total Positive Tests (Last 14 days)	Percent Positivity (Last 14 days)	Change in Percent Positivity ³
Bolton	52	14	19.8	Higher	4678	629	14	2.23%	Lower
Boston	27780	3075	31.7	Lower	1531908	192597	3605	1.87%	No Change
Bourne	332	49	16.6	Higher	16279	1986	56	2.82%	Higher
Boxborough	59	16	22.5	No Change	3812	499	16	3.21%	No Change
Boxford	139	41	38.3	Higher	6703	994	48	4.83%	Higher
Boylston	69	18	28.6	Higher	4000	533	19	3.56%	Higher
Braintree	1331	158	28.5	Higher	37517	5574	178	3.19%	Higher
Brewster	143	10	7.2	Higher	6545	932	11	1.18%	Lower
Bridgewater	654	93	23.2	Higher	30729	3772	100	2.65%	Higher
Brimfield	42	7	13.4	Lower	2330	304	7	2.30%	Lower
Brockton	6499	545	39.2	Lower	91244	9177	640	6.97%	Higher
Brookfield	53	11	21.3	Lower	2340	244	13	5.33%	Lower
Brookline	777	88	9.7	Lower	89454	12641	99	0.78%	No Change
Buckland	18	<5	11.7	Higher	184	22	3	13.64%	Higher
Burlington	544	85	21.8	Higher	20744	2798	103	3.68%	No Change
Cambridge	1966	296	18.9	Lower	358330	47036	360	0.77%	No Change
Canton	524	35	10.8	Lower	23778	2809	41	1.46%	Higher



Count and Rate of Confirmed COVID-19 Cases and Tests Performed in MA by City/Town, January 1, 2020 – December 1, 2020

City/Town	Total Case Count	Case Count (Last 14 Days)	Average Daily Incidence Rate per 100,000 (Last 14 days) ¹	Relative Change in Case Counts ²	Total Tests	Total Tests (Last 14 days)	Total Positive Tests (Last 14 days)	Percent Positivity (Last 14 days)	Change in Percent Positivity ³
Carlisle	45	10	15.1	No Change	3702	450	10	2.22%	Lower
Carver	163	28	16.3	Higher	6640	684	31	4.53%	Higher
Charlemont	<5	0	0	No Change	889	86	0	0%	No Change
Charlton	289	95	47.9	Higher	12065	1825	102	5.59%	Higher
Chatham	55	<5	4.9	Lower	3673	379	5	1.32%	Lower
Chelmsford	938	193	38.3	Higher	30266	3704	208	5.62%	Higher
Chelsea	4774	321	62.1	Lower	57286	5835	412	7.06%	Lower
Cheshire	19	8	19.5	Lower	2078	289	8	2.77%	Lower
Chester	10	<5	21.0	Higher	638	71	4	5.63%	Higher
Chesterfield	10	0	0	No Change	676	61	0	0%	No Change
Chicopee	1609	390	49.1	Higher	44723	6123	470	7.68%	Higher
Chilmark	5	0	0	Lower	2246	283	1	0.35%	Lower
Clarksburg	14	0	0	Lower	819	124	0	0%	Lower
Clinton	534	73	37.0	Lower	11177	1228	91	7.41%	Higher
Cohasset	84	20	19.4	Higher	5939	942	22	2.34%	Higher
Colrain	5	0	0	No Change	1070	97	0	0%	No Change
Concord	383	71	27.1	Lower	22381	2822	75	2.66%	Lower



Count and Rate of Confirmed COVID-19 Cases and Tests Performed in MA by City/Town, January 1, 2020 – December 1, 2020

City/Town	Total Case Count	Case Count (Last 14 Days)	Average Daily Incidence Rate per 100,000 (Last 14 days) ¹	Relative Change in Case Counts ²	Total Tests	Total Tests (Last 14 days)	Total Positive Tests (Last 14 days)	Percent Positivity (Last 14 days)	Change in Percent Positivity ³
Conway	<5	0	0	No Change	1369	141	0	0%	No Change
Cummington	9	<5	27.3	No Change	799	82	3	3.66%	Higher
Dalton	67	20	22.1	Lower	4600	787	23	2.92%	Higher
Danvers	1177	177	44.1	Higher	28908	4067	200	4.92%	Higher
Dartmouth	1142	248	47.7	Lower	32916	4613	290	6.29%	Lower
Dedham	760	93	24.3	Higher	28833	3058	100	3.27%	Higher
Deerfield	38	6	8.1	No Change	14756	858	6	0.70%	Higher
Dennis	166	27	14.7	Higher	7464	873	28	3.21%	Higher
Dighton	209	41	36.9	Lower	5194	594	49	8.25%	Lower
Douglas	158	31	23.3	Lower	5694	691	36	5.21%	Lower
Dover	68	20	27.8	Higher	5450	727	20	2.75%	Higher
Dracut	1125	260	57.3	Higher	27322	3364	280	8.32%	Higher
Dudley	255	54	30.9	Lower	24939	2001	60	3.00%	Higher
Dunstable	49	15	32.2	No Change	2108	266	15	5.64%	Higher
Duxbury	248	33	15.6	Higher	12485	1491	35	2.35%	No Change
East Bridgewater	335	46	22.1	Higher	9194	1155	50	4.33%	Higher
East Brookfield	32	11	35.0	Higher	1398	177	11	6.21%	Higher



Count and Rate of Confirmed COVID-19 Cases and Tests Performed in MA by City/Town, January 1, 2020 – December 1, 2020

City/Town	Total Case Count	Case Count (Last 14 Days)	Average Daily Incidence Rate per 100,000 (Last 14 days) ¹	Relative Change in Case Counts ²	Total Tests	Total Tests (Last 14 days)	Total Positive Tests (Last 14 days)	Percent Positivity (Last 14 days)	Change in Percent Positivity ³
East Longmeadow	573	78	32.8	Lower	15973	2155	102	4.73%	Lower
Eastham	31	6	9.3	Lower	2288	245	6	2.45%	Lower
Easthampton	256	43	19.0	Higher	24459	2470	47	1.90%	Higher
Easton	584	96	28.9	Lower	47881	5202	102	1.96%	Higher
Edgartown	92	33	57.7	Lower	6486	952	34	3.57%	Lower
Egremont	8	0	0	Lower	645	85	0	0%	Lower
Erving	15	<5	6.8	Lower	1414	143	3	2.10%	Higher
Essex	39	6	11.5	Higher	2189	296	6	2.03%	Higher
Everett	3750	455	66.9	Lower	52675	6589	553	8.39%	Lower
Fairhaven	606	100	44.6	Lower	16647	2793	127	4.55%	Lower
Fall River	4973	941	75.3	Lower	83183	10426	1158	11.11%	Lower
Falmouth	421	78	17.9	Higher	27166	3738	86	2.30%	Higher
Fitchburg	1767	249	42.2	Lower	35694	3920	295	7.53%	Lower
Florida	<5	<5	9.1	Higher	317	39	1	2.56%	Higher
Foxborough	347	64	25.1	Lower	25699	2756	72	2.61%	Lower
Framingham	3488	419	40.2	Higher	72341	9342	471	5.04%	Higher
Franklin	492	111	23.4	Lower	23112	3193	123	3.85%	Lower



Count and Rate of Confirmed COVID-19 Cases and Tests Performed in MA by City/Town, January 1, 2020 – December 1, 2020

City/Town	Total Case Count	Case Count (Last 14 Days)	Average Daily Incidence Rate per 100,000 (Last 14 days) ¹	Relative Change in Case Counts ²	Total Tests	Total Tests (Last 14 days)	Total Positive Tests (Last 14 days)	Percent Positivity (Last 14 days)	Change in Percent Positivity ³
Freetown	250	42	33.2	Lower	6042	765	48	6.27%	Higher
Gardner	484	132	47.4	Higher	18252	1729	141	8.16%	Higher
Georgetown	170	38	30.2	Higher	6453	854	41	4.80%	Higher
Gill	6	<5	12.8	Higher	2588	172	4	2.33%	Higher
Gloucester	555	85	21.4	Higher	20549	2525	106	4.20%	Higher
Goshen	10	<5	18.5	No Change	381	52	4	7.69%	Higher
Gosnold	5	0	0	No Change	111	0	0	0%	No Change
Grafton	307	87	30.9	Higher	17313	2282	95	4.16%	Higher
Granby	104	28	32.7	Higher	5340	695	29	4.17%	Higher
Granville	28	6	27.7	No Change	1039	141	7	4.96%	Lower
Great Barrington	104	16	17.0	Higher	12832	1430	17	1.19%	Higher
Greenfield	294	30	12.5	Higher	15401	1412	30	2.12%	Higher
Groton	138	54	33.0	Higher	11645	1416	55	3.88%	Higher
Groveland	106	24	25.0	Higher	4989	674	28	4.15%	Higher
Hadley	68	7	8.6	No Change	11615	1360	8	0.59%	Higher
Halifax	120	23	21.5	Higher	4664	473	24	5.07%	Higher
Hamilton	91	21	20.3	Higher	5549	812	26	3.20%	Higher



Count and Rate of Confirmed COVID-19 Cases and Tests Performed in MA by City/Town, January 1, 2020 – December 1, 2020

City/Town	Total Case Count	Case Count (Last 14 Days)	Average Daily Incidence Rate per 100,000 (Last 14 days) ¹	Relative Change in Case Counts ²	Total Tests	Total Tests (Last 14 days)	Total Positive Tests (Last 14 days)	Percent Positivity (Last 14 days)	Change in Percent Positivity ³
Hampden	177	35	51.0	Lower	4613	625	43	6.88%	Lower
Hancock	7	<5	22.3	No Change	135	18	2	11.11%	No Change
Hanover	272	53	26.3	Higher	9613	1124	59	5.25%	Higher
Hanson	237	34	22.6	Lower	6940	752	36	4.79%	Higher
Hardwick	19	5	10.7	No Change	1639	193	6	3.11%	Higher
Harvard	44	8	8.2	Higher	4310	502	8	1.59%	Higher
Harwich	219	30	17.0	Higher	7835	889	34	3.82%	Higher
Hatfield	42	<5	6.6	Lower	2942	370	3	0.81%	Lower
Haverhill	2773	538	58.3	Higher	65320	8389	605	7.21%	Higher
Hawley	0	0	0	No Change	57	7	0	0%	No Change
Heath	<5	<5	36.4	Higher	317	27	3	11.11%	Higher
Hingham	551	82	24.4	Higher	21474	3238	88	2.72%	Higher
Hinsdale	10	<5	6.7	No Change	1434	203	3	1.48%	Higher
Holbrook	340	37	23.3	No Change	8337	935	46	4.92%	Higher
Holden	424	134	50.4	Higher	18670	2546	146	5.73%	Higher
Holland	27	10	27.8	Higher	1535	184	11	5.98%	Higher
Holliston	243	49	25.5	Lower	12054	1371	57	4.16%	Higher



Count and Rate of Confirmed COVID-19 Cases and Tests Performed in MA by City/Town, January 1, 2020 – December 1, 2020

City/Town	Total Case Count	Case Count (Last 14 Days)	Average Daily Incidence Rate per 100,000 (Last 14 days) ¹	Relative Change in Case Counts ²	Total Tests	Total Tests (Last 14 days)	Total Positive Tests (Last 14 days)	Percent Positivity (Last 14 days)	Change in Percent Positivity ³
Holyoke	2083	287	50.4	Lower	44064	5885	373	6.34%	Higher
Hopedale	128	32	40.6	Lower	4940	552	35	6.34%	Higher
Hopkinton	276	66	28.8	Higher	14731	1904	69	3.62%	Higher
Hubbardston	40	11	16.8	Lower	3118	358	12	3.35%	Lower
Hudson	548	104	35.3	Higher	16122	2099	117	5.57%	Higher
Hull	134	20	14.6	Lower	6413	772	21	2.72%	Lower
Huntington	34	<5	9.7	Lower	1518	164	3	1.83%	Lower
Ipswich	186	32	17.0	Lower	10304	1362	41	3.01%	Lower
Kingston	287	29	15.2	Higher	11413	1247	35	2.81%	Higher
Lakeville	202	43	27.0	Lower	7458	904	45	4.98%	Higher
Lancaster	196	26	21.6	Lower	5831	750	27	3.60%	Lower
Lanesborough	35	16	37.8	Higher	1973	284	16	5.63%	Higher
Lawrence	9158	1318	107.3	Lower	100681	11678	1717	14.70%	Higher
Lee	61	15	18.4	Lower	3996	628	21	3.34%	Lower
Leicester	339	58	36.8	No Change	10016	1097	63	5.74%	Higher
Lenox	93	48	70.9	Higher	5105	1112	55	4.95%	Higher
Leominster	1665	291	51.5	Lower	35668	4073	333	8.18%	No Change



Count and Rate of Confirmed COVID-19 Cases and Tests Performed in MA by City/Town, January 1, 2020 – December 1, 2020

City/Town	Total Case Count	Case Count (Last 14 Days)	Average Daily Incidence Rate per 100,000 (Last 14 days) ¹	Relative Change in Case Counts ²	Total Tests	Total Tests (Last 14 days)	Total Positive Tests (Last 14 days)	Percent Positivity (Last 14 days)	Change in Percent Positivity ³
Leverett	11	<5	10.6	Higher	2551	304	3	0.99%	Higher
Lexington	445	33	6.9	Higher	26803	3480	38	1.09%	Higher
Leyden	<5	<5	11.7	No Change	134	19	1	5.26%	Higher
Lincoln	67	<5	3.3	Lower	5728	680	6	0.88%	Lower
Littleton	200	28	20.5	No Change	8200	1054	32	3.04%	No Change
Longmeadow	384	40	18.5	Lower	16259	2365	43	1.82%	Lower
Lowell	6774	1273	78.3	Lower	113215	14249	1477	10.37%	Higher
Ludlow	541	205	70.7	Higher	17371	2465	233	9.45%	Higher
Lunenburg	219	48	32.9	Lower	7653	916	51	5.57%	Lower
Lynn	7639	954	67.6	Lower	97692	11462	1172	10.23%	Higher
Lynnfield	302	63	38.8	Lower	11682	1705	72	4.22%	No Change
Malden	2589	360	38.0	Lower	65695	8081	419	5.19%	Higher
Manchester	58	17	24.8	Higher	3825	698	17	2.44%	Higher
Mansfield	422	73	22.1	Higher	18323	2272	79	3.48%	Higher
Marblehead	422	62	23.3	Higher	17739	2762	76	2.75%	No Change
Marion	114	30	46.6	Lower	9526	750	39	5.20%	Higher
Marlborough	1915	236	38.6	Higher	41536	5421	259	4.78%	Higher



Count and Rate of Confirmed COVID-19 Cases and Tests Performed in MA by City/Town, January 1, 2020 – December 1, 2020

City/Town	Total Case Count	Case Count (Last 14 Days)	Average Daily Incidence Rate per 100,000 (Last 14 days) ¹	Relative Change in Case Counts ²	Total Tests	Total Tests (Last 14 days)	Total Positive Tests (Last 14 days)	Percent Positivity (Last 14 days)	Change in Percent Positivity ³
Marshfield	440	78	21.5	Higher	16604	2022	89	4.40%	Higher
Mashpee	156	37	17.0	Higher	10531	1402	39	2.78%	Higher
Mattapoisett	117	24	29.9	Higher	4399	680	24	3.53%	Higher
Maynard	185	38	26.1	Lower	8784	1065	43	4.04%	No Change
Medfield	139	23	14.6	Lower	10915	1549	24	1.55%	Lower
Medford	1909	254	29.9	Higher	126025	20967	297	1.42%	No Change
Medway	234	31	16.9	Lower	10392	1282	32	2.50%	Lower
Melrose	646	134	33.0	Higher	33141	4624	164	3.55%	Higher
Mendon	104	27	33.4	Higher	4186	427	27	6.32%	Higher
Merrimac	98	27	30.4	No Change	4897	657	35	5.33%	No Change
Methuen	2670	472	62.6	Higher	50704	6518	564	8.65%	Higher
Middleborough	539	84	21.9	No Change	17414	2163	94	4.35%	Higher
Middlefield	<5	<5	16.1	Higher	145	21	1	4.76%	Higher
Middleton	479	75	51.4	Higher	8970	1226	89	7.26%	Higher
Milford	1231	173	42.1	Higher	23535	2587	185	7.15%	Higher
Millbury	414	76	39.7	Lower	10403	1303	82	6.29%	Lower
Millis	115	17	15.4	Lower	5915	733	20	2.73%	Higher



Count and Rate of Confirmed COVID-19 Cases and Tests Performed in MA by City/Town, January 1, 2020 – December 1, 2020

City/Town	Total Case Count	Case Count (Last 14 Days)	Average Daily Incidence Rate per 100,000 (Last 14 days) ¹	Relative Change in Case Counts ²	Total Tests	Total Tests (Last 14 days)	Total Positive Tests (Last 14 days)	Percent Positivity (Last 14 days)	Change in Percent Positivity ³
Millville	54	6	11.9	Lower	1906	237	6	2.53%	Lower
Milton	708	131	32.5	Higher	44500	5246	146	2.78%	Higher
Monroe	<5	0	0	No Change	45	2	0	0%	No Change
Monson	141	35	29.8	Lower	5893	731	39	5.34%	Lower
Montague	58	11	9.3	No Change	6523	654	12	1.83%	Higher
Monterey	<5	<5	7.7	Higher	662	85	1	1.18%	Higher
Montgomery	8	0	0	No Change	173	23	0	0%	No Change
Mount Washington	0	0	0	No Change	38	3	0	0%	No Change
Nahant	92	12	26.5	Lower	3568	692	17	2.46%	Lower
Nantucket	319	49	30.7	Lower	11353	1437	55	3.83%	Lower
Natick	715	96	19.0	Higher	34772	4926	104	2.11%	Higher
Needham	571	83	20.3	Higher	35537	4983	91	1.83%	Higher
New Ashford	<5	0	0	No Change	85	9	0	0%	No Change
New Bedford	4639	676	48.3	Higher	78526	10650	815	7.65%	Higher
New Braintree	9	<5	26.9	Higher	583	85	5	5.88%	Higher
New Marlborough	10	<5	4.7	Higher	620	80	1	1.25%	Higher
New Salem	7	<5	7.3	Higher	696	63	1	1.59%	Higher



Count and Rate of Confirmed COVID-19 Cases and Tests Performed in MA by City/Town, January 1, 2020 – December 1, 2020

City/Town	Total Case Count	Case Count (Last 14 Days)	Average Daily Incidence Rate per 100,000 (Last 14 days) ¹	Relative Change in Case Counts ²	Total Tests	Total Tests (Last 14 days)	Total Positive Tests (Last 14 days)	Percent Positivity (Last 14 days)	Change in Percent Positivity ³
Newbury	78	26	28.1	Higher	6344	796	27	3.39%	Higher
Newburyport	368	98	39.4	Higher	18395	2623	107	4.08%	Higher
Newton	1570	259	20.2	Higher	186649	25577	278	1.09%	Higher
Norfolk	427	85	48.6	Higher	10513	1044	92	8.81%	Higher
North Adams	113	25	13.9	No Change	13794	2152	25	1.16%	Lower
North Andover	1010	148	34.9	Lower	75008	8307	174	2.09%	Higher
North Attleborough	647	133	31.3	Higher	19537	2664	142	5.33%	Higher
North Brookfield	66	27	41.6	Higher	2921	331	27	8.16%	Higher
North Reading	413	79	33.9	Higher	15446	2342	95	4.06%	Higher
Northampton	444	47	11.5	Lower	40317	4535	52	1.15%	Lower
Northborough	419	63	33.2	Higher	14874	2044	76	3.72%	Higher
Northbridge	558	61	23.9	Lower	13865	1990	75	3.77%	Lower
Northfield	8	0	0	Lower	2527	234	0	0%	Lower
Norton	438	112	40.2	Higher	42386	3001	121	4.03%	Higher
Norwell	193	16	10.7	Higher	8975	1189	18	1.51%	Higher
Norwood	1007	112	26.4	Higher	28583	3384	130	3.84%	Higher
Oak Bluffs	52	19	26.1	Lower	4175	524	19	3.63%	Lower



Count and Rate of Confirmed COVID-19 Cases and Tests Performed in MA by City/Town, January 1, 2020 – December 1, 2020

City/Town	Total Case Count	Case Count (Last 14 Days)	Average Daily Incidence Rate per 100,000 (Last 14 days) ¹	Relative Change in Case Counts ²	Total Tests	Total Tests (Last 14 days)	Total Positive Tests (Last 14 days)	Percent Positivity (Last 14 days)	Change in Percent Positivity ³
Oakham	18	<5	13.4	No Change	1248	183	4	2.19%	Lower
Orange	71	8	7.0	Higher	5743	545	9	1.65%	Higher
Orleans	32	9	11.4	Higher	2877	341	10	2.93%	Higher
Otis	11	<5	7.6	Lower	785	120	2	1.67%	Lower
Oxford	238	36	18.7	Lower	9178	1014	41	4.04%	Lower
Palmer	201	48	29.0	Higher	8639	1123	57	5.08%	Higher
Paxton	116	27	38.9	Lower	13332	712	29	4.07%	Higher
Peabody	2231	458	58.5	Higher	50958	7588	526	6.93%	Higher
Pelham	7	<5	11.6	No Change	608	47	2	4.26%	Higher
Pembroke	272	51	19.4	Higher	11199	1315	56	4.26%	Higher
Pepperell	137	27	15.7	Higher	6903	816	28	3.43%	Higher
Peru	<5	0	0	Lower	243	19	0	0%	Lower
Petersham	15	<5	5.6	Higher	836	85	1	1.18%	Higher
Phillipston	23	<5	16.7	Higher	865	90	4	4.44%	Higher
Pittsfield	855	354	57.5	Higher	35024	6479	398	6.14%	Higher
Plainfield	9	6	68.5	Higher	408	58	7	12.07%	Higher
Plainville	167	26	20.2	Higher	6675	855	27	3.16%	Higher



Count and Rate of Confirmed COVID-19 Cases and Tests Performed in MA by City/Town, January 1, 2020 – December 1, 2020

City/Town	Total Case Count	Case Count (Last 14 Days)	Average Daily Incidence Rate per 100,000 (Last 14 days) ¹	Relative Change in Case Counts ²	Total Tests	Total Tests (Last 14 days)	Total Positive Tests (Last 14 days)	Percent Positivity (Last 14 days)	Change in Percent Positivity ³
Plymouth	1238	145	16.5	Lower	43133	5266	161	3.06%	No Change
Plympton	31	8	19.0	Lower	1665	200	10	5.00%	No Change
Princeton	37	16	35.4	No Change	3064	387	18	4.65%	Higher
Provincetown	32	0	0	No Change	2512	218	0	0%	No Change
Quincy	2295	331	23.3	Higher	84587	10504	375	3.57%	Higher
Randolph	1543	178	36.9	Higher	32280	3643	206	5.65%	Higher
Raynham	426	53	25.0	Higher	11398	1419	69	4.86%	Higher
Reading	562	83	21.4	Lower	23456	3124	96	3.07%	Lower
Rehoboth	268	76	42.7	Higher	7029	1056	83	7.86%	Higher
Revere	4408	504	59.2	Higher	69502	8068	633	7.85%	Higher
Richmond	16	<5	16.4	No Change	868	126	3	2.38%	Lower
Rochester	94	21	26.4	No Change	3495	485	23	4.74%	Higher
Rockland	545	60	23.7	Higher	11887	1475	71	4.81%	Higher
Rockport	110	9	9.9	Lower	4433	535	10	1.87%	Lower
Rowe	<5	0	0	No Change	246	29	0	0%	No Change
Rowley	106	14	16.2	Higher	4878	604	15	2.48%	Higher
Royalston	7	<5	11.2	No Change	804	88	2	2.27%	Higher



Count and Rate of Confirmed COVID-19 Cases and Tests Performed in MA by City/Town, January 1, 2020 – December 1, 2020

City/Town	Total Case Count	Case Count (Last 14 Days)	Average Daily Incidence Rate per 100,000 (Last 14 days) ¹	Relative Change in Case Counts ²	Total Tests	Total Tests (Last 14 days)	Total Positive Tests (Last 14 days)	Percent Positivity (Last 14 days)	Change in Percent Positivity ³
Russell	41	8	30.2	Higher	1116	128	8	6.25%	Higher
Rutland	143	48	37.6	Higher	7353	930	52	5.59%	Higher
Salem	1615	289	45.9	Lower	53890	9297	351	3.78%	Lower
Salisbury	169	42	33.9	No Change	5820	721	50	6.93%	Higher
Sandisfield	10	<5	7.7	Higher	829	78	1	1.28%	Higher
Sandwich	183	15	5.1	Lower	12488	1732	18	1.04%	Lower
Saugus	1311	199	49.9	Higher	29059	3766	236	6.27%	Higher
Savoy	<5	<5	11.5	No Change	341	54	1	1.85%	No Change
Scituate	347	34	13.4	Lower	13263	1678	37	2.21%	Lower
Seekonk	403	116	59.1	Higher	8209	1117	132	11.82%	Higher
Sharon	296	48	18.8	Lower	15511	1841	56	3.04%	No Change
Sheffield	34	7	16.4	Higher	6358	824	7	0.85%	Higher
Shelburne	18	<5	7.8	Higher	2640	258	2	0.78%	Higher
Sherborn	40	9	17.0	Higher	3628	528	10	1.89%	Higher
Shirley	451	114	95.5	Lower	7151	608	119	19.57%	Lower
Shrewsbury	801	149	26.9	Lower	34364	4245	172	4.05%	No Change
Shutesbury	<5	0	0	Lower	1674	193	0	0%	Lower



Count and Rate of Confirmed COVID-19 Cases and Tests Performed in MA by City/Town, January 1, 2020 – December 1, 2020

City/Town	Total Case Count	Case Count (Last 14 Days)	Average Daily Incidence Rate per 100,000 (Last 14 days) ¹	Relative Change in Case Counts ²	Total Tests	Total Tests (Last 14 days)	Total Positive Tests (Last 14 days)	Percent Positivity (Last 14 days)	Change in Percent Positivity ³
Somerset	656	130	50.1	Lower	14831	1860	148	7.96%	Lower
Somerville	2196	375	35.4	Lower	208540	34964	424	1.21%	Lower
South Hadley	328	46	18.2	No Change	19577	2364	57	2.41%	Higher
Southampton	74	13	15.4	Higher	4565	581	15	2.58%	Higher
Southborough	134	33	24.4	Higher	13476	1636	35	2.14%	Higher
Southbridge	498	147	62.6	Higher	12358	1421	157	11.05%	Higher
Southwick	192	52	37.9	Lower	6350	797	58	7.28%	Lower
Spencer	215	58	36.1	Higher	8799	1051	63	5.99%	Higher
Springfield	7197	1420	64.9	Higher	146842	18734	1768	9.44%	Higher
Sterling	247	56	50.9	No Change	8142	935	63	6.74%	Higher
Stockbridge	23	5	20.9	Lower	1597	303	5	1.65%	Lower
Stoneham	747	136	43.6	Higher	23982	3122	169	5.41%	Higher
Stoughton	972	125	32.3	Higher	22942	2596	136	5.24%	Higher
Stow	84	23	22.7	Lower	6043	755	25	3.31%	Lower
Sturbridge	138	40	27.0	Higher	6617	794	40	5.04%	Higher
Sudbury	296	20	8.0	Lower	16241	2186	25	1.14%	Lower
Sunderland	57	12	23.0	Lower	11657	1336	14	1.05%	No Change



Count and Rate of Confirmed COVID-19 Cases and Tests Performed in MA by City/Town, January 1, 2020 – December 1, 2020

City/Town	Total Case Count	Case Count (Last 14 Days)	Average Daily Incidence Rate per 100,000 (Last 14 days) ¹	Relative Change in Case Counts ²	Total Tests	Total Tests (Last 14 days)	Total Positive Tests (Last 14 days)	Percent Positivity (Last 14 days)	Change in Percent Positivity ³
Sutton	196	66	52.6	Higher	7053	914	73	7.99%	Higher
Swampscott	297	70	36.7	Higher	16179	3027	78	2.58%	Higher
Swansea	531	115	51.5	Lower	12212	1713	148	8.64%	Lower
Taunton	1851	257	31.9	Lower	46951	5498	294	5.35%	Lower
Templeton	194	22	17.4	Lower	6174	699	25	3.58%	Lower
Tewksbury	1131	214	49.6	Higher	34135	4481	234	5.22%	Higher
Tisbury	97	22	37.6	Lower	8125	1136	24	2.11%	Lower
Tolland	<5	<5	17.2	Lower	100	16	1	6.25%	Lower
Topsfield	165	22	27.2	Higher	6666	1026	25	2.44%	Higher
Townsend	121	19	14.9	Lower	5932	666	21	3.15%	Lower
Truro	15	<5	3.6	No Change	1106	79	1	1.27%	No Change
Tyngsborough	344	83	49.5	Higher	8918	1093	86	7.87%	Higher
Tyringham	<5	0	0	No Change	198	20	0	0%	No Change
Upton	93	31	24.1	Higher	5225	715	38	5.31%	Higher
Uxbridge	280	53	24.2	Lower	9710	1131	61	5.39%	Higher
Wakefield	681	126	33.2	Higher	26773	3649	152	4.17%	Higher
Wales	13	<5	11.2	No Change	942	94	4	4.26%	No Change



Count and Rate of Confirmed COVID-19 Cases and Tests Performed in MA by City/Town, January 1, 2020 – December 1, 2020

City/Town	Total Case Count	Case Count (Last 14 Days)	Average Daily Incidence Rate per 100,000 (Last 14 days) ¹	Relative Change in Case Counts ²	Total Tests	Total Tests (Last 14 days)	Total Positive Tests (Last 14 days)	Percent Positivity (Last 14 days)	Change in Percent Positivity ³
Walpole	522	78	21.4	Higher	22129	2606	95	3.65%	Higher
Waltham	2184	204	21.9	Lower	141458	15527	242	1.56%	Higher
Ware	126	32	22.5	Lower	7363	911	35	3.84%	No Change
Wareham	438	67	19.8	Lower	12782	1581	82	5.19%	Higher
Warren	50	5	6.6	Lower	2697	271	6	2.21%	Lower
Warwick	<5	0	0	No Change	408	45	0	0%	No Change
Washington	<5	0	0	No Change	235	34	0	0%	No Change
Watertown	765	123	26.6	Higher	38847	5156	145	2.81%	Higher
Wayland	183	17	9.2	Lower	13602	1979	23	1.16%	Lower
Webster	522	62	25.8	Lower	16343	1792	69	3.85%	No Change
Wellesley	469	81	19.5	Lower	82921	10239	90	0.88%	No Change
Wellfleet	18	<5	10.4	Higher	1589	169	6	3.55%	Higher
Wendell	<5	<5	40.3	Higher	688	76	4	5.26%	Higher
Wenham	84	36	49.4	Higher	5972	1023	38	3.71%	No Change
West Boylston	153	47	42.8	Higher	6413	875	52	5.94%	Higher
West Bridgewater	218	19	18.6	Higher	7264	859	20	2.33%	Higher
West Brookfield	51	12	23.1	Lower	3543	372	14	3.76%	Lower



Count and Rate of Confirmed COVID-19 Cases and Tests Performed in MA by City/Town, January 1, 2020 – December 1, 2020

City/Town	Total Case Count	Case Count (Last 14 Days)	Average Daily Incidence Rate per 100,000 (Last 14 days) ¹	Relative Change in Case Counts ²	Total Tests	Total Tests (Last 14 days)	Total Positive Tests (Last 14 days)	Percent Positivity (Last 14 days)	Change in Percent Positivity ³
West Newbury	46	10	17.7	Higher	3393	456	11	2.41%	Higher
West Springfield	995	215	52.3	Lower	22115	3265	256	7.84%	Higher
West Stockbridge	15	5	30.4	Higher	977	133	5	3.76%	Higher
West Tisbury	32	9	22.4	Higher	2899	372	10	2.69%	Higher
Westborough	585	88	33.6	Higher	18703	2706	97	3.58%	Higher
Westfield	1067	162	28.0	Higher	29510	3760	175	4.65%	Higher
Westford	370	62	19.2	Lower	17469	2100	69	3.29%	No Change
Westhampton	17	<5	12.5	Lower	718	76	3	3.95%	Lower
Westminster	107	25	24.4	Lower	5754	673	28	4.16%	Lower
Weston	210	26	16.9	Lower	14608	2123	33	1.55%	No Change
Westport	460	105	44.8	Lower	11474	1613	122	7.56%	Lower
Westwood	302	53	25.8	Lower	14202	1847	58	3.14%	Higher
Weymouth	1324	132	16.8	Lower	39849	4515	155	3.43%	No Change
Whately	15	<5	14.8	Lower	763	92	4	4.35%	Lower
Whitman	380	50	23.0	Lower	10117	1144	62	5.42%	Higher
Wilbraham	436	57	28.0	Lower	21173	2433	71	2.92%	Higher
Williamsburg	25	<5	8.7	Lower	3097	369	3	0.81%	Lower



Count and Rate of Confirmed COVID-19 Cases and Tests Performed in MA by City/Town, January 1, 2020 – December 1, 2020

City/Town	Total Case Count	Case Count (Last 14 Days)	Average Daily Incidence Rate per 100,000 (Last 14 days) ¹	Relative Change in Case Counts ²	Total Tests	Total Tests (Last 14 days)	Total Positive Tests (Last 14 days)	Percent Positivity (Last 14 days)	Change in Percent Positivity ³
Williamstown	111	8	8.0	Lower	41727	4193	9	0.21%	No Change
Wilmington	666	132	38.5	Higher	18357	2525	142	5.62%	Higher
Winchendon	191	35	23.2	Lower	6894	813	39	4.80%	Lower
Winchester	327	72	23.1	Higher	25048	3788	74	1.95%	Higher
Windsor	5	<5	16.9	No Change	444	62	2	3.23%	Lower
Winthrop	872	116	43.9	Higher	31123	4443	174	3.92%	Higher
Woburn	1471	247	42.5	Lower	37805	5714	301	5.27%	No Change
Worcester	9756	1271	47.4	Lower	357714	42399	1437	3.39%	Higher
Worthington	7	<5	6.8	Lower	810	122	3	2.46%	Lower
Wrentham	397	50	31.7	Lower	12869	1674	54	3.23%	Lower
Yarmouth	310	102	30.3	Higher	14849	2455	106	4.32%	Higher
Unknown ⁴	622	158	*	*	161883	17233	161	*	*
State	225787	34793	35.7	Lower	8566262	1084537	40465	3.73%	Higher

⁴Address information for these cases is currently being obtained.



Massachusetts Department of Public Health COVID-19 Dashboard - Thursday, December 03, 2020 Average Daily Incidence Rate per 100,000 Color Calculations

		Population	
Group	Under 10K	10K-50K	Over 50K
Grey	Less than or equal to 10 total cases	Less than or equal to 10 total cases	Less than or equal to 15 total cases
Green	Less than or equal to 15 total cases	<10 avg cases/100k AND >10 total cases	<10 avg cases/100k AND >15 total cases
Yellow	Less than or equal to 25 total cases	≥10 avg cases/100k OR ≥5% pos rate	≥10 avg cases/100k OR ≥ 4% pos rate
Red	More than 25 total cases	≥10 avg cases/100k AND ≥5% pos rate	≥10 avg cases/100k AND ≥4% pos rate



Count and Rate of Confirmed COVID-19 Cases and Tests Performed in MA by County, January 1, 2020 – December 1, 2020

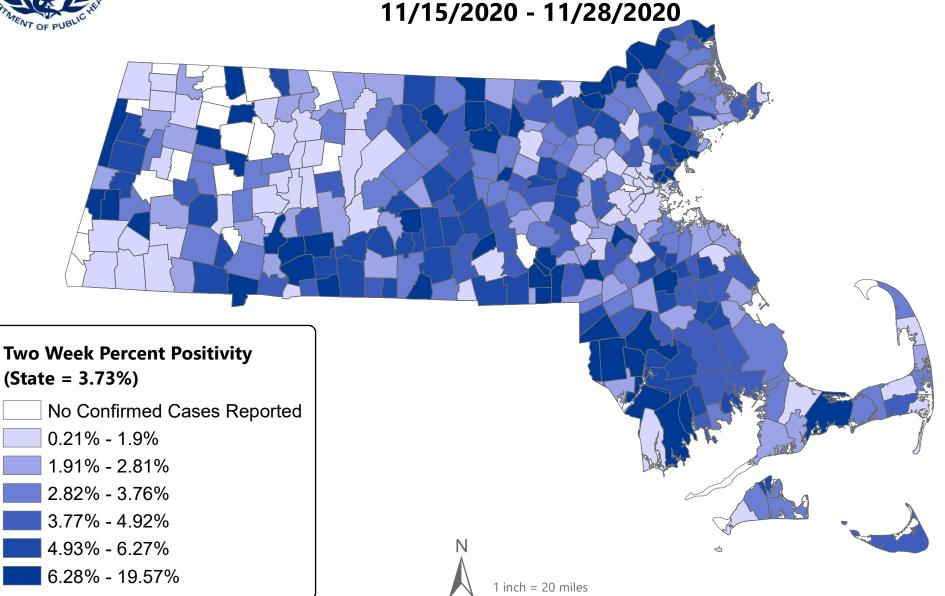
County	Total Case Count	Case Count (Last 14 Days)	Average Daily Incidence Rate per 100,000 (Last 14 days)	Relative Change in Case Counts ¹	Total Tests	Total Tests (Last 14 days)	Total Positive Tests (Last 14 days)	Percent Positivity (Last 14 days)	Change in Percent Positivity ²
Barnstable County	3205	731	24.1	Higher	146148	19825	791	3.99%	Higher
Berkshire County	1728	559	31.6	Higher	145373	20731	624	3.01%	Higher
Bristol County	20553	3653	45.7	Lower	507437	62945	4299	6.83%	Higher
Dukes and Nantucket Counties	605	132	32.7	Lower	35712	4737	143	3.02%	Lower
Essex County	36114	5774	51.8	Higher	854855	112687	6956	6.17%	Higher
Franklin County	674	95	9.5	Higher	77200	7113	103	1.45%	Higher
Hampden County	16734	3204	48.6	Higher	418471	54782	3891	7.10%	Higher
Hampshire County	2390	427	18.6	Lower	308539	33399	493	1.48%	Higher
Middlesex County	47677	7600	33.4	Higher	2166048	293242	8690	2.96%	Higher
Norfolk County	16695	2306	23.0	Higher	742756	92960	2598	2.79%	Higher
Plymouth County	15150	1775	24.0	Higher	402063	46936	2017	4.30%	Higher
Suffolk County	37834	4016	35.4	Lower	1689819	210943	4824	2.29%	Higher
Worcester County	25806	4363	37.1	Lower	909958	107004	4875	4.56%	Higher
Unknown ³	622	158	*	*	161883	17233	161	*	*
State	225787	34793	35.7	Lower	8566262	1084537	40465	3.73%	Higher

Data are current as of 11:59pm on 12/1/2020; ¹Number of new cases occurring over the current two-week period (11/15/2020 – 11/28/2020) compared to the previous two-week period (11/8/2020 – 11/21/2020). **Higher**=number of new cases in the current two-week period higher than the number of new cases during the last two-week period. **Lower**=number of new cases in the current two-week period lower than number of new cases during the last two-week period lower than number of new cases during the last two-week period. **No Change**=number of new cases in current two-week period is equal to the number of new cases during the last two-week period. ²Change in percent positivity compared to the previous week's (11/27/2020) report. **No Change**=<0.10% difference in the percent positivity. ³Address information for these cases is currently being obtained. DPH calculates rates per 100,000 population using denominators estimated by the University of Massachusetts Donahue Institute using a modified Hamilton-Perry model (Strate S, et al. Small Area Population Estimates for 2011 through 2020, report, Oct 2016.) **Please note**: Data for these tables are based on information available in the DPH surveillance database at a single point in time. Case counts for specific cities and towns change throughout the day as data cleaning occurs (removal of duplicate reports within the system) and new demographic information (assigning cases to their city or town of residence) is obtained.

DES PRINTED THE OF MASS POCKETS

Massachusetts Department of Public Health COVID-19 Dashboard - Thursday, December 3, 2020
Percent Positivity (PCR only) among Tests Performed for COVID-19

in MA by City/Town Over Last Two Weeks

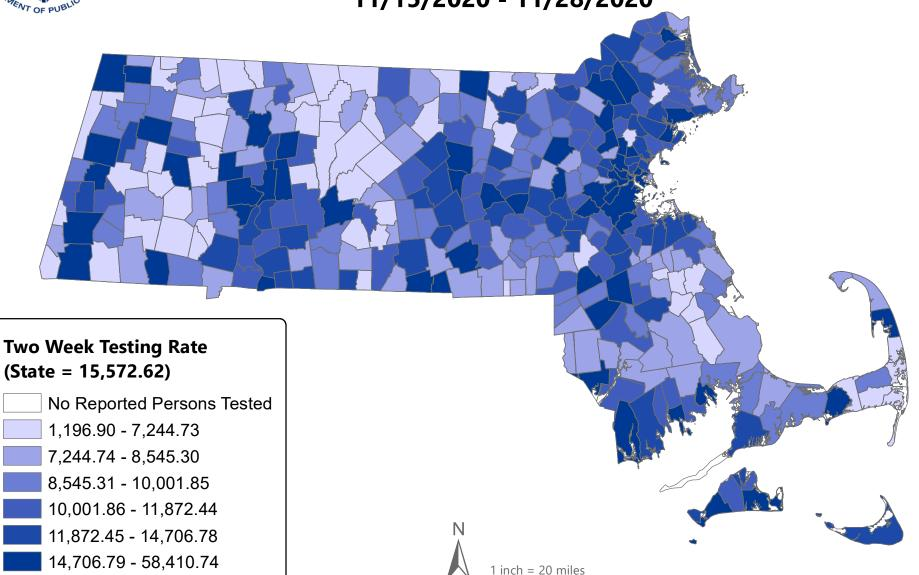


^{*} Unknown Official City/Town (N = 17,233) Cases are excluded when City/Town is unknown.

Bureau of Infectious Disease and Laboratory Sciences

* Data as of 01DEC2020 and are subject to change.

Testing Rate (per 100,000, PCR only) for COVID-19 in MA by City/Town Over Last Two Weeks 11/15/2020 - 11/28/2020



^{*} Unknown Official City/Town (N = 17,233) Cases are excluded when City/Town is unknown.

Bureau of Infectious Disease and Laboratory Sciences

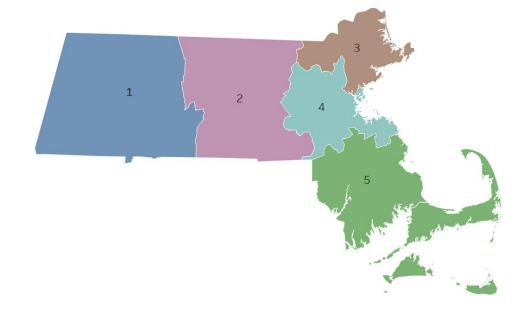
* Data as of 01DEC2020 and are subject to change.



Rate (per 100,000) of New Confirmed COVID-19 Cases in Past 7 Days by Emergency Medical Services (EMS) Region

7 Day Total of New Cases Through November 23, 2020

EMS Region	New Cases Per 100,000
1	269
2	268
3	390
4	185
5	226



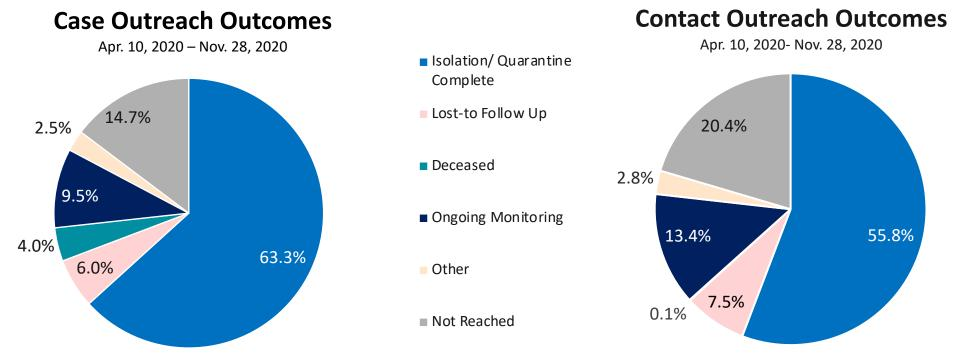
Notes

- (1) Massachusetts is divided into five geographical EMS regions. For more information, please see https://www.mass.gov/service-details/ems-regions-in-massachusetts.
- (2) Cases per 100,000 for each EMS region are calculated as the number of new cases within a region divided by that region's population multiplied by 100,000.
- (3) Data source: MAVEN and Umass Donahue Institute Population Estimates.
- (4) Congregate care testing surveillance guidance requires facilities to take different action if their regional transmission is above or below 40 new cases per 100,000 residents.



Massachusetts Department of Public Health COVID-19 Dashboard – Thursday, December 3, 2020 MA Contact Tracing: Case and Contact Outreach Outcomes





Note: The COVID-19 Community Tracing Collaborative (CTC) began operation on April 10, 2020. Data in this dashboard reflect the combined contact tracing conducted by Local Health Departments, Massachusetts Department of Public Health (MDPH) and the CTC since that date. Prior to April 10, 2020, all COVID-19 contact tracing in Massachusetts was conducted by Local Health Departments.



Massachusetts Department of Public Health COVID-19 Dashboard – Thursday, December 3, 2020 MA Contact Tracing: Case and Contact Outreach Outcomes for Last Two Weeks

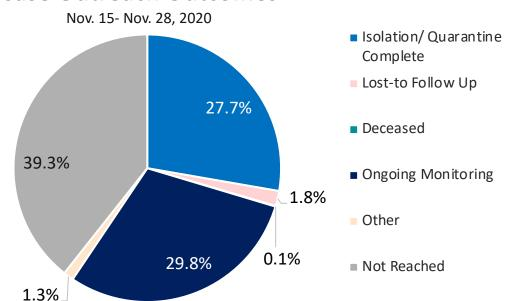
Case Outreach Completed:

60.7% of **22,203**

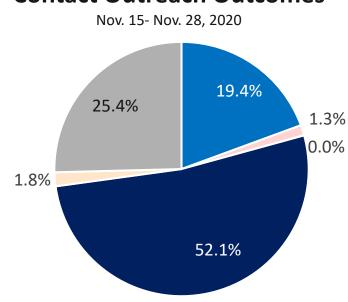
(65% Case Outreach Completed Within 1 Day) Nov. 15- Nov. 28, 2020



Case Outreach Outcomes



Contact Outreach Outcomes



Total Workforce (Dec. 1, 2020) **2,815**

Combined case investigation, contact tracing, and monitoring workforce

Note: The COVID-19 Community Tracing Collaborative (CTC) began operation on April 10, 2020. Data in this dashboard reflect the combined contact tracing conducted by Local Health Departments, Massachusetts Department of Public Health (MDPH) and the CTC since that date. Prior to April 10, 2020, all COVID-19 contact tracing in Massachusetts was conducted by Local Health Departments.



Massachusetts Residents Quarantined due to COVID-19

Data are accurate as of 12/1/2020 at 5p.m.

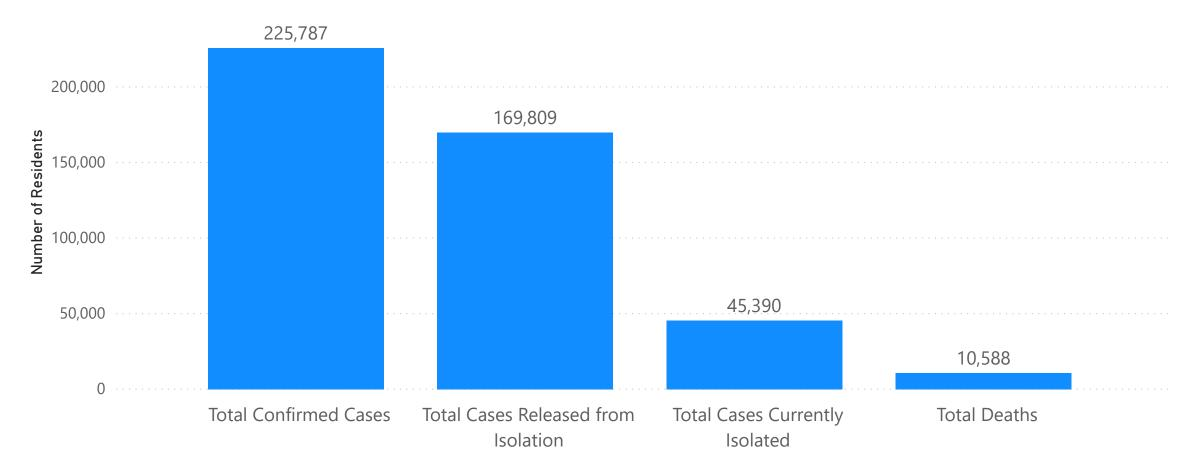
Massachusetts Residents Subject to COVID-19 Quarantine by Current Status as of December 2, 2020	Number of Residents		
Total of Individuals who have Completed Monitoring (no longer in Quarantine)	123,052		
Total of Individuals Currently Undergoing Monitoring/Under Quarantine	10,018		
Total of Individuals Subject to Quarantine	133,070		

Learn more about <u>quarantine or self monitoring</u>.



Massachusetts Residents Isolated due to COVID-19

Status of all Confirmed COVID-19 Cases as of December 2, 2020



NOTE: Individuals who had a confirmed case of COVID-19 and are no longer in isolation are considered for purposes of this report to be recovered. As part of this definition, DPH is counting people as released from isolation after 21 days of illness or 21 days past the date of their test in all settings including nursing homes and state facilities.



COVID-19 Cluster Categories

Exposure Setting	Includes
24/7 Congregate Settings	Group homes, congregate housing, disabled community housing, halfway houses, sober homes, residential treatment centers, lodging and rooming houses
Child Care	
Colleges and Universities	
Corrections	Jails, prisons, houses of corrections, correctional treatment centers
Hospitals	All hospitals, including inpatient psychiatric, inpatient addiction treatment, chronic disease and rehabilitation
Household	Shared residence – not associated with another cluster
Industrial Settings	Industrial settings including construction and non-food manufacturers, warehouses and distribution centers
K-12 Schools	Boarding schools, public schools, private schools, special education schools
Long Term Care Facilities	
Organized Athletics and Camps	Sports teams, tournaments, and clubs; children's camps
Other	
Other Food Establishments	Food distributors, manufacturers, warehouses, processors, farms, and food pantries
Other Healthcare	Ambulatory mental health services, community health centers, home health, dental, ambulatory care settings, hospice, addiction treatment (non-residential or outpatient), emergency medical services
Other Workplaces	Offices, work-related events, first responders
Places of Worship	
Recreation/Cultural	Gyms, fitness centers, swimming pools, beaches, movie theaters, golfing, boating, casinos
Restaurants and Food Courts	
Retail and Services	Grocery stores, hair salons, barbers, other retail stores
Senior Living	Assisted living facilities, retirement communities, senior housing
Shelters	
Social Gatherings	Parties, group gatherings, weddings, funerals, private clubs, yacht clubs
Travel and Lodging	Domestic or international travel, hotels, cruise ships



Active COVID-19 Cluster Explanation

Clusters Within Long-Term Care Facilities

- -A confirmed case is defined as a staff or resident with a new positive COVID-19 test result.
- -Confirmed cases are reported by each facility in aggregate, at least once a week, and are assigned to the week in which the data are submitted.
- -A "new" cluster is defined as two or more confirmed cases in a facility that has not reported a confirmed case in the prior 4 weeks.
- -A cluster is deemed closed when a facility has gone two incubation periods (28 days) without reporting a confirmed case among staff or residents.

Household Clusters

- -A household "cluster" is defined as two or more confirmed Massachusetts cases, who reside at the same address with COVID-19 infection within 28 days of each other, and who are not associated with another cluster.
- -The date assigned to each confirmed case's event is that of the first positive lab date.
- -A cluster is deemed closed once two incubation periods (28 days) have passed from the last confirmed case.

All Other Clusters

- -All other "clusters" are defined as two or more confirmed Massachusetts cases with a common exposure.
- -The date assigned to each confirmed case's event is that of the first positive lab date.
- -The date assigned to each contact is that of the date they were linked to the cluster.
- -A cluster is deemed closed once two incubation periods (28 days) have passed from the last confirmed case.



Massachusetts Department of Public Health COVID-19 Dashboard - Active COVID Clusters by Exposure Setting Type

Thursday, December 03, 2020

Exposure	New Clusters (Identified 11/01 – 11/28)			Ongoing Clusters (Cluster Identified Prior to 11/01 But Not Meeting Criteria for Closing)			Total		
Setting	Clusters	Confirmed Cases	Contacts	Clusters	Confirmed Cases	Contacts	Clusters	Confirmed Cases	Contacts
24/7 Congregate Settings	33	157	43	43	59	24	76	216	67
Child Care	90	256	367	66	39	121	156	295	488
Colleges & Universities	23	104	24	20	23	34	43	127	58
Corrections	6	105	5	9	572	115	15	677	120
Hospitals	14	159	19	18	54	74	32	213	93
Household	9,393	23,756		3,510	2,004		12,903	25,760	
Industrial Settings	20	70	39	47	99	89	67	169	128
K-12 Schools	30	106	111	39	27	88	69	133	199
Long Term Care Facilities	132	1,027		122	890		254	1,917	
Offices	6	25	6	9	10	9	15	35	15
Organized Athletics/Camps	9	26	104	33	8	129	42	34	233
Other	4	35	36	7	2	5	11	37	41
Other Food Establishments	1	4	0	6	4	19	7	8	19
Other Healthcare	13	57	14	16	31	9	29	88	23
Other Workplaces	13	56	16	14	38	5	27	94	21
Places of Worship	5	33	6	11	7	34	16	40	40
Recreation/Cultural	1	13	0	4	8	1	5	21	1
Restaurants & Food Courts	24	103	123	55	37	48	79	140	171
Retail & Services	8	25	15	20	14	3	28	39	18
Senior Living	33	181	8	25	133	5	58	314	13
Shelters	3	18	13	3	1	0	6	19	13
Social Gatherings	21	130	54	41	10	46	62	140	100
Travel & Lodging	1	5	4	2	0	0	3	5	4
Total	9,883	26,451	1,007	4,120	4,070	858	14,003	30,521	1,865

New Clusters: Clusters with the first case (indicated by the first positive lab result) identified during the four week period 11/1 – 11/28/2020

Ongoing Clusters: Clusters with the first case identified prior to 11/1 that has not met criteria to be closed. Confirmed cases included in ongoing clusters occurred between 11/1 and 11/28 but are associated with a cluster that began prior to 11/1. Close contacts included in ongoing clusters occurred between 11/1 and 11/28 but are associated with a cluster that began prior to 11/1

Closed Clusters: A cluster is closed after 28 days have passed since the last confirmed case; 18,237 clusters are closed, 88,400 cases are associated with closed clusters

Source of data: Massachusetts Department of Public Health, Bureau of Infectious Disease and Laboratory Sciences. Long Term Care Facility Data from the National Healthcare Safety Network beginning 5/31/2020. All other data from MAVEN and are subject to change. Only clusters consisting of two or more confirmed Massachusetts cases with a common exposure have been included.



Daily and Cumulative COVID-19 Cases Associated with Higher Education

Testing (8/15/2020 to 12/1/2020)

Confirmed COVID-19 Cases Associated with Higher Education Testing by Date Individual Tested

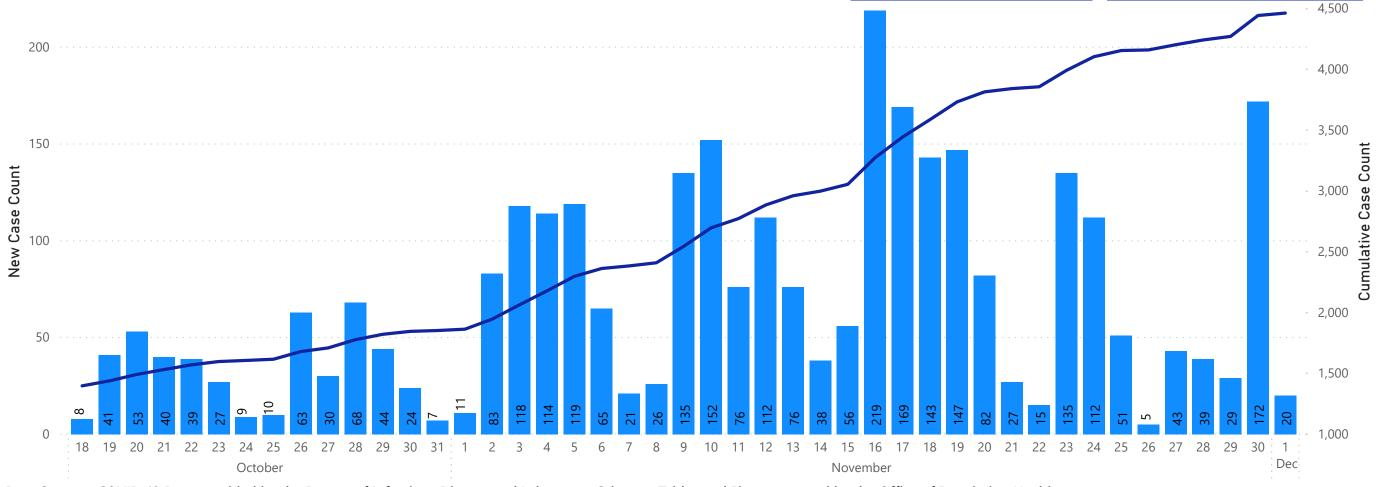
• New Higher Education Confirmed Cases
• Cumulative Higher Education Confirmed Cases

New Confirmed COVID-19 Cases
Associated with Higher Education
Testing Since Last Week

481

Total Confirmed COVID-19 Cases Associated with Higher Education Testing

4,463



Data Sources: COVID-19 Data provided by the Bureau of Infectious Disease and Laboratory Sciences; Tables and Figures created by the Office of Population Health.

Note: all data are current as of 11:59pm on 12/1/2020. Other colleges and universities may also be coordinating or conducting laboratory testing for their students, faculty and staff but not identifying that in the laboratory reports they send to DPH.



Massachusetts Department of Public Health COVID-19 Dashboard - Thursday, December 03, 2020 Daily and Cumulative Total COVID-19 Molecular Tests Associated with Higher Education

Testing (8/15/2020 to 12/1/2020)

Total Molecular Tests
Associated with Higher
Education Testing

2.911.124

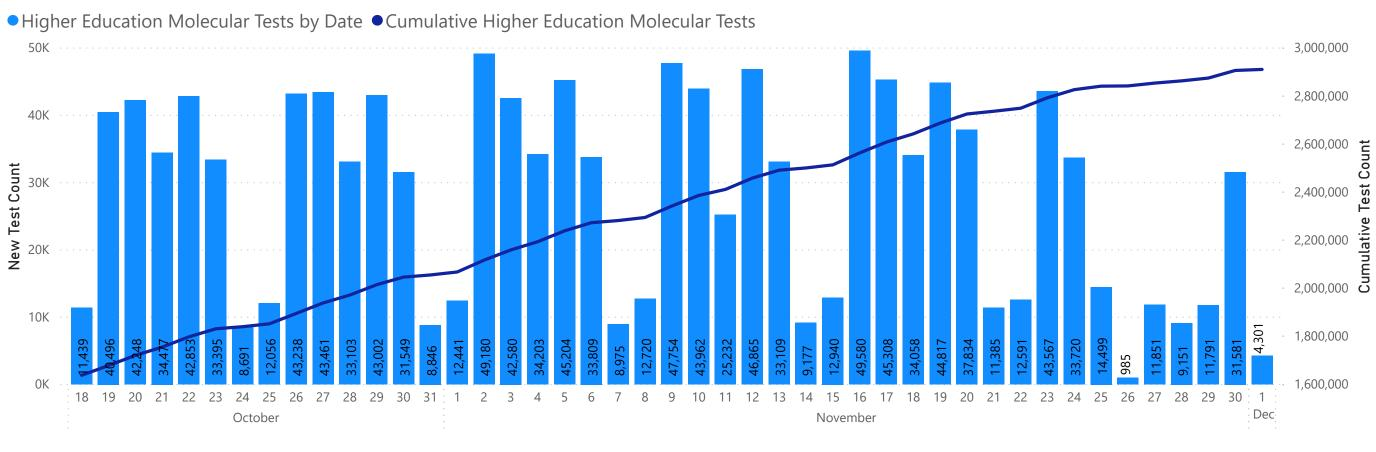
Total Positive Molecular Tests
Associated with Higher
Education Testing

4.685

New Molecular Tests Associated with Higher Education Settings Since Last Week

116,609

Total Molecular COVID-19 Tests Associated with Higher Education Testing by Date of Test



Data Sources: COVID-19 Data provided by the Bureau of Infectious Disease and Laboratory Sciences; Tables and Figures created by the Office of Population Health. Note: all data are current as of 11:59 pm on 12/1/2020. Other colleges and universities may also be coordinating or conducting laboratory testing for their students, faculty and staff but not identifying that in the laboratory reports they send to DPH



Massachusetts Department of Public Health COVID-19 Dashboard - Thursday, December 03, 2020 Percent Positive of Molecular Tests in MA Associated with Higher Education Testing and Percent of Confirmed Cases by Date Associated with Higher Education Testing (8/15/2020 to 12/1/2020)

Percent of Molecular Tests Associated with Higher Education Testing that are Positive by Date of Test



Percent of All Confirmed Cases in MA that are Associated with Higher Education Testing by Date of Test



Data Sources: COVID-19 Data provided by the Bureau of Infectious Disease and Laboratory Sciences; Tables and Figures created by the Office of Population Health. Note: all data are current as of 11:59pm on 12/1/2020. Please refer to previous page for the daily counts of the new molecular tests associated with higher education settings by date of test. Other colleges and universities may also be coordinating or conducting laboratory testing for their students, faculty and staff but not identifying that in the laboratory reports they send to DPH.

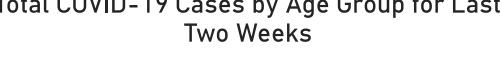
38

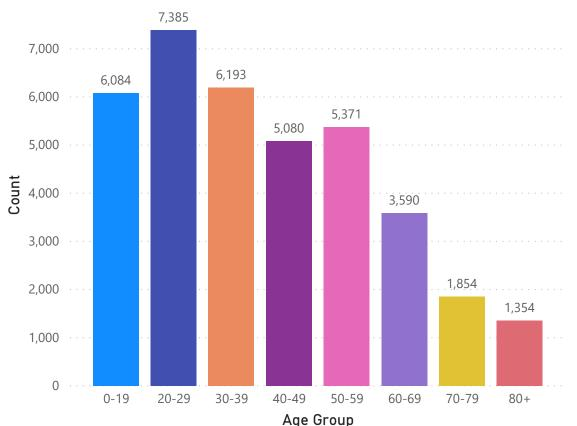


Cases and Case Rate by Age Group for Last Two Weeks

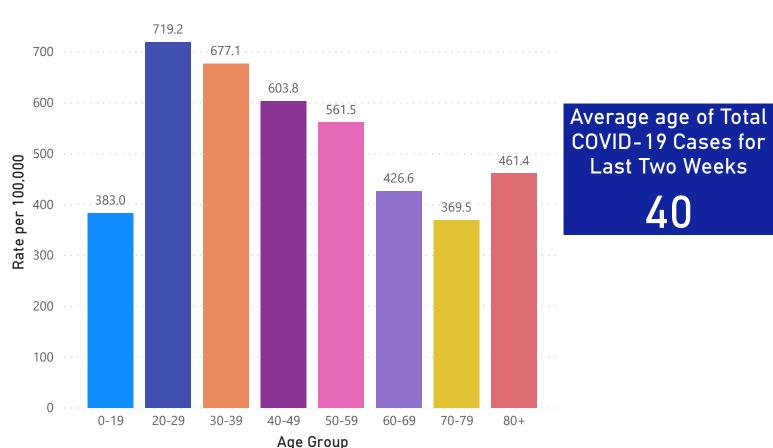
This data covers 11/15/2020 to 11/28/2020

Total COVID-19 Cases by Age Group for Last Two Weeks





Rate (per 100,000) of Total COVID-19 Cases by Age Group for Last Two Weeks



Data Sources: COVID-19 Data provided by the Bureau of Infectious Disease and Laboratory Sciences, Population Estimates 2011-2019: Small Area Population Estimates 2011-2020, version 2019; Tables and Figures created by the Office of Population Health. Note: all data are current as of 11:59 pm on 12/1/2020. Includes both probable and confirmed cases.

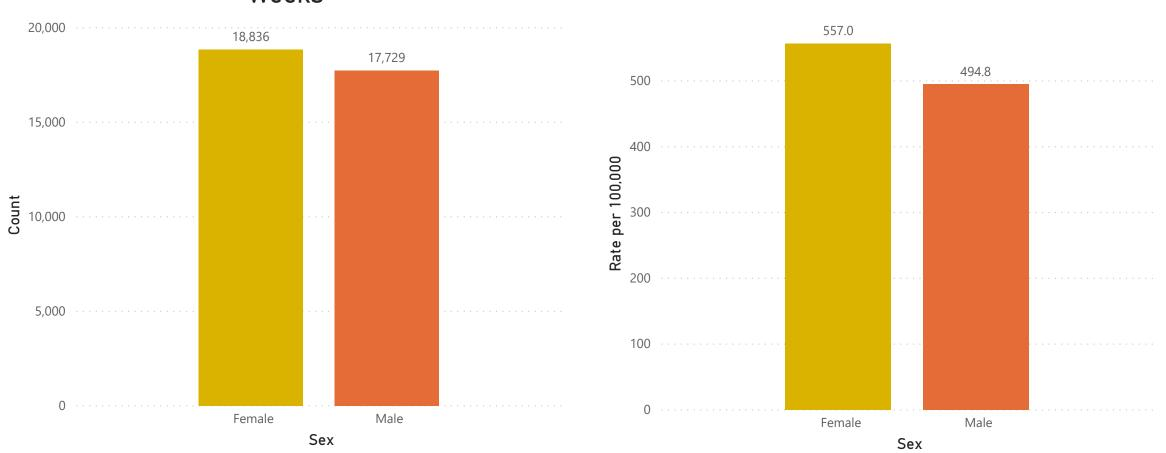


Cases and Case Rate by Sex for Last Two Weeks

This data covers 11/15/2020 to 11/28/2020



Rate (per 100,000) of Total COVID-19 Cases by Sex for Last Two Weeks



Data Sources: COVID-19 Data provided by the Bureau of Infectious Disease and Laboratory Sciences, Population Estimates 2011-2019: Small Area Population Estimates 2011-2020, version 2019; Tables and Figures created by the Office of Population Health. Note: all data are current as of 11:59pm on 12/1/2020. Includes both probable and confirmed cases.

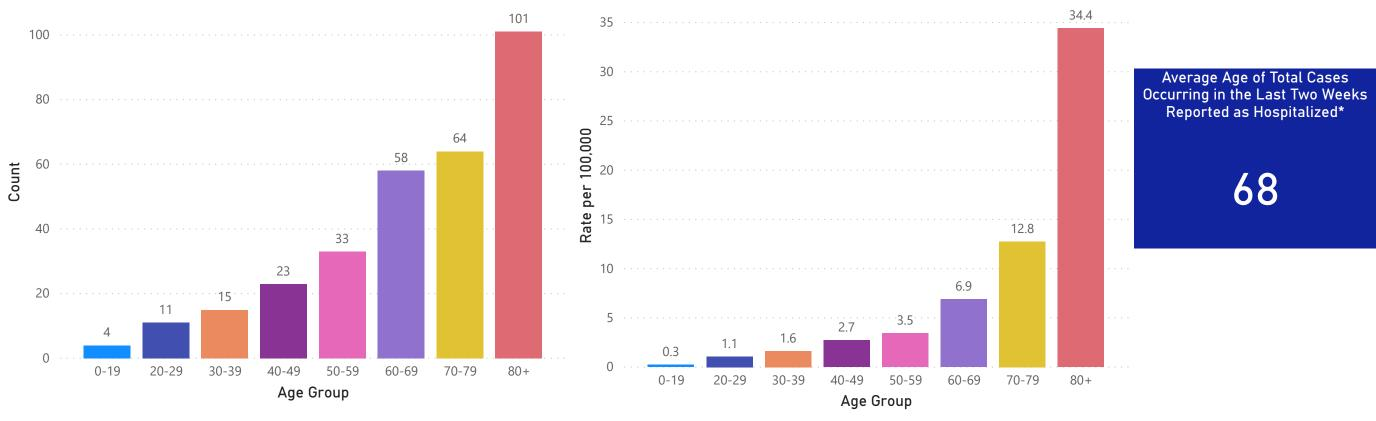
Hospitalizations & Hospitalization Rate by Age Group

for Last Two Weeks

Total COVID-19 Cases Occurring in the Last Two Weeks who were Reported as Hospitalized* by Age Group

This data covers 11/15/2020 to 11/28/2020

Rate (per 100,000) of Total COVID-19 Cases Occurring in the Last Two Weeks who were Reported as Hospitalized* by Age Group

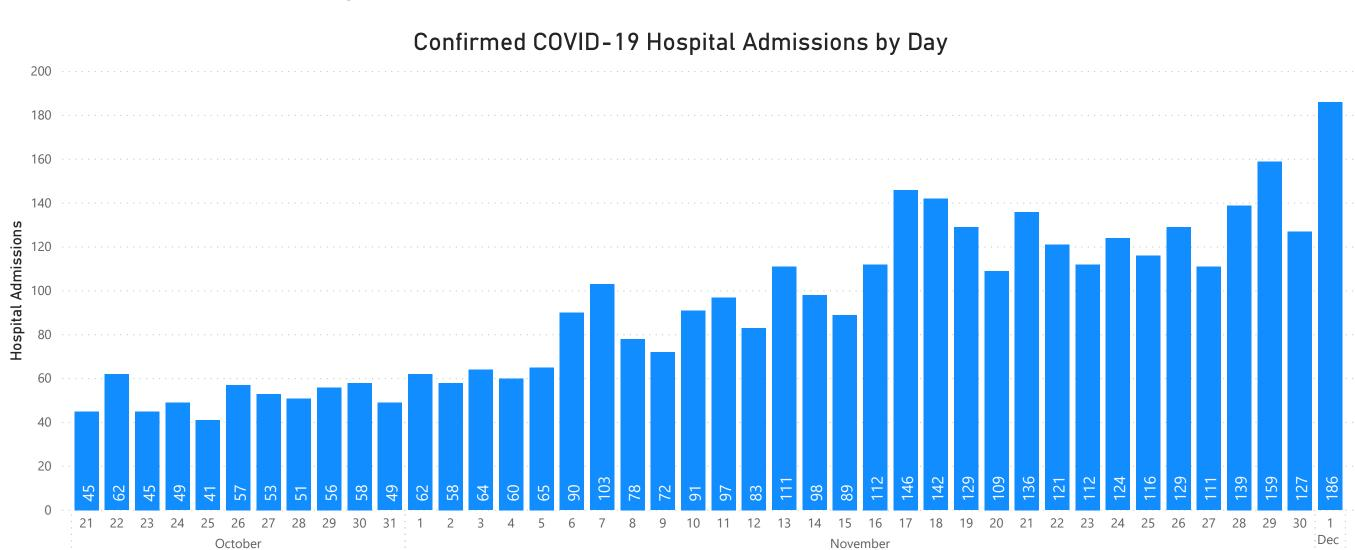


Data Sources: COVID-19 Data provided by the Bureau of Infectious Disease and Laboratory Sciences; Population Estimates 2011-2019: Small Area Population Estimates 2011-2020, version 2019; Tables and Figures created by the Office of Population Health. Notes: all data are current as of 11:59 pm on 12/1/2020; *Hospitalization refers to status at any point in time, not necessarily the current status of the patient, demographic data on hospitalized patients collected retrospectively; analysis does not include all hospitalized patients and may not add up to data totals from hospital surveys. Includes both probable and confirmed cases.



New Daily Confirmed COVID-19 Hospital Admissions

Data current as of 3:00pm on 12/1/2020



Data Sources: COVID-19 Data provided by the MDPH survey of hospitals (hospital survey data are self-reported); Tables and Figures created by the Office of Population Health. Notes: for purposes of this reporting, "confirmed" are cases with a PCR test.

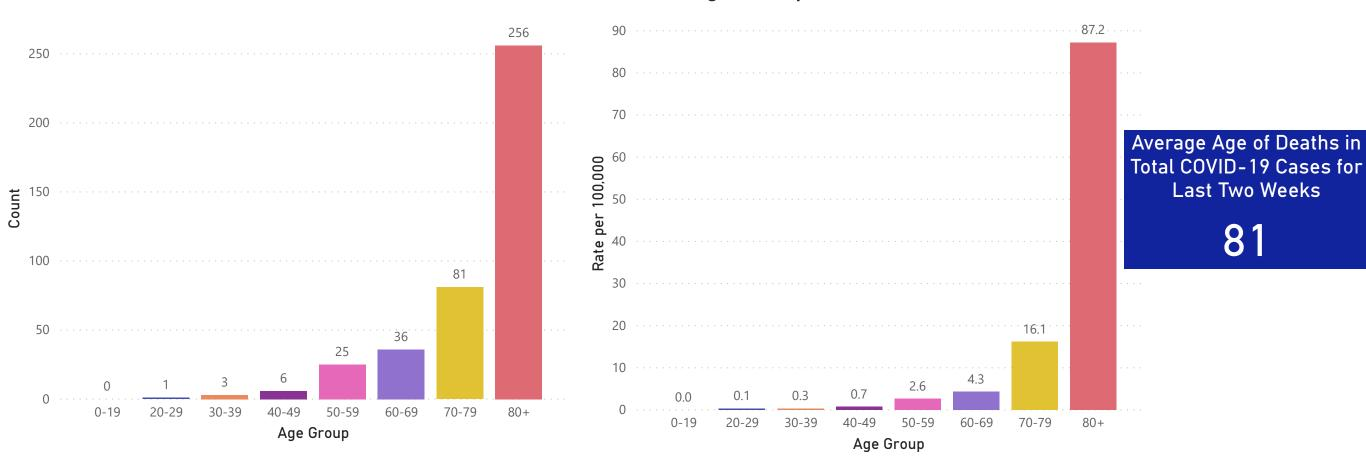


Deaths and Death Rate by Age Group for Last Two

Weeks

This data covers 11/15/2020 to 11/28/2020

Deaths by Age Group in Total COVID-19 for Last Two Weeks Rate (per 100,000) of Total COVID-19 Deaths by Age Group for Last Two Weeks



Data Sources: COVID-19 Data provided by the Bureau of Infectious Disease and Laboratory Sciences and the Registry of Vital Records and Statistics; Population Estimates 2011-2018: Small Area Population Estimates 2011-2020, version 2018; Tables and Figures created by the Office of Population Health. Note: all data are current as of 11:59 pm on 12/1/2020. Includes both probable and confirmed cases.

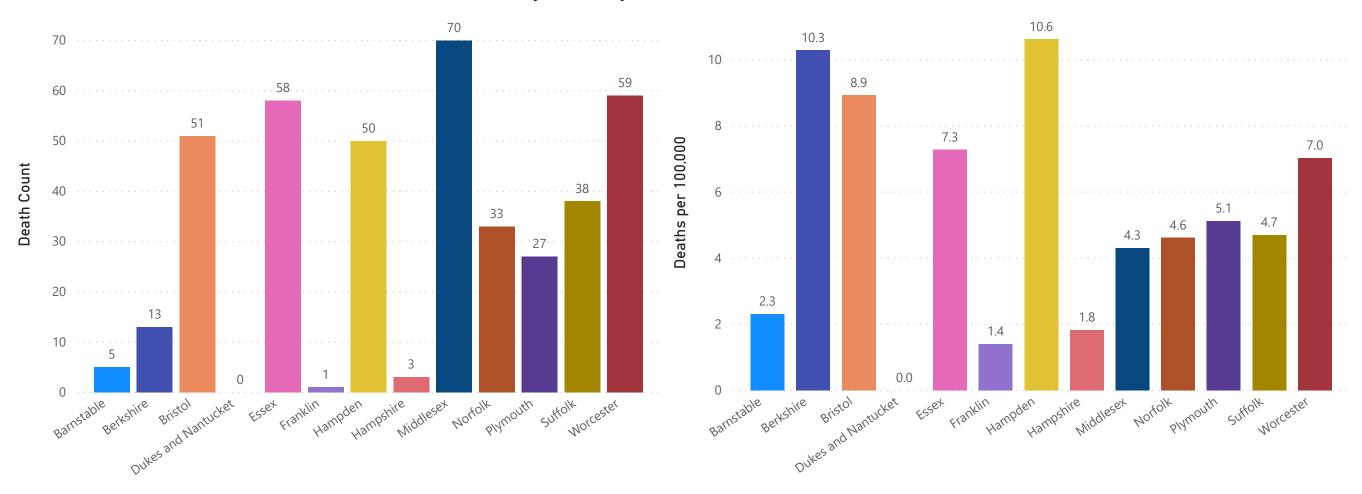


Deaths and Death Rate by County for Last Two Weeks

This data covers 11/15/2020 to 11/28/2020

Count of Deaths in Total COVID-19 Cases by County

Rate (per 100,000) of Total COVID-19 Deaths by County



Data Sources: COVID-19 Data provided by the Bureau of Infectious Disease and Laboratory Sciences; County Population Estimates 2011-2018: Small Area Population Estimates 2011-2020, version 2018, Massachusetts Department of Public Health, Bureau of Environmental Health; Tables and Figures created by the Office of Population Health. Note: all data are current as of 11:59 pm on 12/1/2020. Includes both probable and confirmed cases.

44



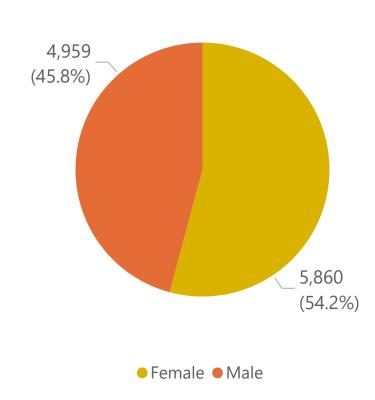
Deaths by Sex, Previous Hospitalization, & Underlying **Conditions**

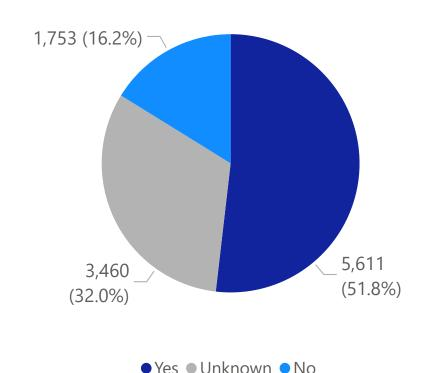
Data current as of 11:59pm on 12/1/2020

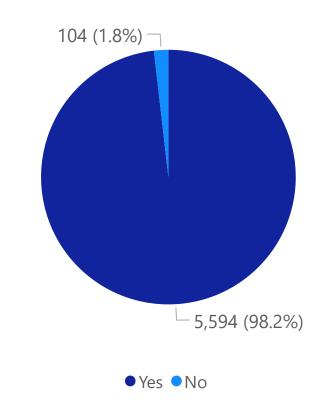
Total Deaths by Sex+

Total Deaths with a Previous Hospitalization*

Total Deaths** with Underlying Conditions







Data Sources: COVID-19 Data provided by the Bureau of Infectious Disease and Laboratory Sciences and the Registry of Vital Records and Statistics; Demographic data on hospitalized patients collected retrospectively; analysis does not include all hospitalized patients and may not add up to data totals from hospital survey; Tables and Figures created by the Office of Population Health. Note: all data are cumulative and current as of 11:59 pm on 12/1/2020. *Hospitalized at any point in time, not necessarily the current status; **Only includes data from deaths following completed investigation, figures are updates as additional investigations are completed; + Excludes unknown values. Includes both probable and confirmed cases.



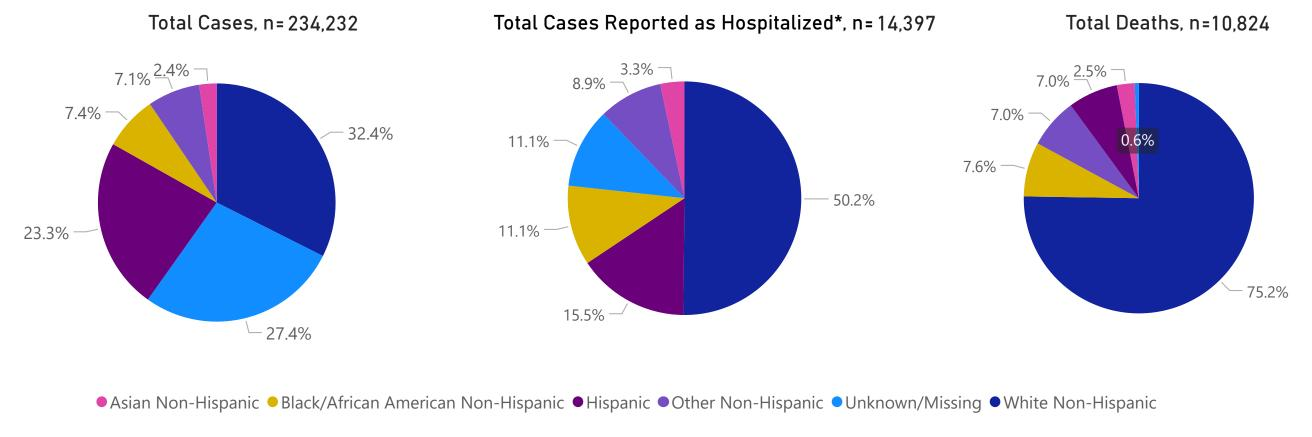
Cases, Hospitalizations, & Deaths by Race/Ethnicity

Data current as of 11:59pm on 12/1/2020

The following caveats apply to these data:

1. Information on race and ethnicity is collected and reported by laboratories, healthcare providers and local boards of health and may or may not reflect self-report by the individual case. 2. If no information is provided by any reporter on a case's race or ethnicity, DPH classifies it as missing. 3. A classification of unknown indicates the reporter did not know the race and ethnicity of the individual, the individual refused to provide information, or that the originating system does not capture the information. 4. Other indicates multiple races or that the originating system does not capture the information.

Note: COVID-19 testing is currently conducted by dozens of private labs, hospitals, and other partners and the Department of Public Health is working with these organizations to improve data reporting by race and ethnicity, to better understand where, and on whom, the burden of illness is falling so the Commonwealth can respond more effectively. On 4/8, the Commissioner of Public Health issued an Order related to collecting complete demographic information for all confirmed and suspected COVID-19 patients.



Data Sources: COVID-19 Data provided by the Bureau of Infectious Disease and Laboratory Sciences and the Registry of Vital Records and Statistics; Tables and Figures created by the Office of Population Health. Note: all data are cumulative and current as of 11:59pm on 12/1/2020. *Hospitalization refers to status at any point in time, not necessarily the current status of the patient/demographic data on hospitalized patients collected retrospectively; analysis does not include all hospitalized patients and may not add up to data totals from hospital surveys. Includes both probable and confirmed cases.



COVID Cases and Facility-Reported Deaths in Long Term Care Facilities (1/9)

Cumulative data collected as of 12/1/2020

Facility	County	Total licensed beds	Number of Cases*	COVID- 19 Deaths**	Facility	County	Total licensed beds	Number of Cases*	COVID- 19 Deaths**
16 ACRES HEALTHCARE CENTER	HAMPDEN	120	>30	16	BEAR MOUNTAIN AT READING	MIDDLESEX	123	>30	32
ABERJONA NURSING CENTER INC	MIDDLESEX	123	>30	6	BEAR MOUNTAIN AT SUDBURY	MIDDLESEX	142	>30	15
ACADEMY MANOR	ESSEX	174	>30	25	BEAR MOUNTAIN AT WEST SPRINGFIELD	HAMPDEN	168	>30	19
ADVINIA CARE AT PROVINCETOWN	BARNSTABLE	41	1-10	0	BEAR MOUNTAIN AT WORCESTER	WORCESTER	173	>30	14
ADVINIA CARE AT WILMINGTON	MIDDLESEX	142	>30	31	BEAUMONT AT UNIVERSITY CAMPUS	WORCESTER	164	>30	38
ADVOCATE HEALTHCARE OF EAST BOSTON LLC	SUFFOLK	190	>30	18	BEAUMONT REHAB & SKILLED NURSING CTR - NATICK	MIDDLESEX	53	>30	10
AGAWAM HEALTHCARE	HAMPDEN	176	>30	27	BEAUMONT REHAB & SKILLED NURSING CTR - NORTHBORO	WORCESTER	96	>30	32
ALDEN COURT NURSING CARE & REHABILITATION CENTER	BRISTOL	142	>30	13	BEAUMONT REHAB & SKILLED NURSING CTR - NORTHBRIDGE	WORCESTER	154	>30	39
ALLIANCE HEALTH AT ABBOTT	ESSEX	55	11-30	1-4	BEAUMONT REHAB & SKILLED NURSING CTR - WESTBORO	WORCESTER	152	>30	31
ALLIANCE HEALTH AT BALDWINVILLE	WORCESTER	94	>30	15	BEAVEN KELLY HOME	HAMPDEN	57	0	0
ALLIANCE HEALTH AT BRAINTREE	NORFOLK	101	>30	23	BELMONT MANOR NURSING HOME IN	MIDDLESEX	156	>30	56
ALLIANCE HEALTH AT DEVEREUX	ESSEX	64	>30	18	BELVIDERE HEALTHCARE CENTER	MIDDLESEX	115	>30	12
ALLIANCE HEALTH AT MARIE ESTHER	MIDDLESEX	78	1-10	0	BENCHMARK SNR LIVING AT THE COMMONS IN LINCOLN SNF	MIDDLESEX	32	11-30	0
ALLIANCE HEALTH AT MARINA BAY	NORFOLK	167	>30	34	BENJAMIN HEALTHCARE CENTER	SUFFOLK	205	>30	20
ALLIANCE HEALTH AT ROSEWOOD	ESSEX	135	>30	33	BERKELEY RETIREMENT HOMETHE	ESSEX	44	1-10	0
ALLIANCE HEALTH AT WEST ACRES	PLYMOUTH	130	>30	37	BERKSHIRE PLACE	BERKSHIRE	54	0	0
ANN'S REST HOME	SUFFOLK	13	0	0	BERKSHIRE REHABILITATION & SKILLED CARE CENTER	BERKSHIRE	57	1-10	0
APPLE VALLEY CENTER	MIDDLESEX	123	>30	1-4	BETHANY SKILLED NURSING FACILITY	MIDDLESEX	169	>30	20
APPLEWOOD-A HOME FOR ELDERS	WORCESTER	32	0	0	BLAIRE HOUSE OF MILFORD	WORCESTER	73	>30	17
ARMENIAN NURSING & REHABILITATION CENTER	SUFFOLK	83	>30	30	BLAIRE HOUSE OF TEWKSBURY	MIDDLESEX	131	>30	23
ARNOLD HOUSE INC	MIDDLESEX	22	11-30	0	BLAIRE HOUSE OF WORCESTER	WORCESTER	75	>30	27
ATTLEBORO HEALTHCARE	BRISTOL	120	>30	15	BLUE HILLS HEALTH AND REHABILITATION CENTER	NORFOLK	92	>30	15
BAKER-KATZ SKILLED NURSING AND REHABILITATION CTR	ESSEX	77	>30	14	BLUEBERRY HILL REHABILITATION AND HEALTHCARE CTR	ESSEX	132	>30	24
BAYPATH AT DUXBURY NURSING & REHABILITATION CTR	PLYMOUTH	120	>30	18	BOSTON HOME INC (THE)	SUFFOLK	96	>30	1-4
BAYPOINTE REHAB CENTER	PLYMOUTH	169	>30	42	BOSTONIAN NURSING CARE & REHABILITATION CTR THE	SUFFOLK	121	11-30	10
BEAR HILL HEALTHCARE AND REHABILITATION CENTER	MIDDLESEX	169	>30	27	BOURNE MANOR EXTENDED CARE FACILITY	BARNSTABLE	142	1-10	0
BEAR MOUNTAIN AT ANDOVER	ESSEX	135	>30	13	BRAINTREE MANOR HEALTHCARE	NORFOLK	177	>30	14



COVID Cases and Facility-Reported Deaths in Long Term Care Facilities (2/9)

Cumulative data collected as of 12/1/2020

Facility	County	Total licensed beds	Number of Cases*	COVID- 19 Deaths**	Facility	County	Total licensed beds	Number of Cases*	COVID- 19 Deaths**
BRANDON WOODS OF DARTMOUTH	BRISTOL	118	>30	23	CARE ONE AT LEXINGTON	MIDDLESEX	211	>30	24
BRANDON WOODS OF NEW BEDFORD	BRISTOL	135	>30	7	CARE ONE AT LOWELL	MIDDLESEX	160	>30	20
BRENTWOOD REHABILITATION AND HEALTHCARE CTR (THE)	ESSEX	159	>30	25	CARE ONE AT MILLBURY	WORCESTER	154	>30	28
BRIARWOOD REHABILITATION & HEALTHCARE CENTER	NORFOLK	120	>30	31	CARE ONE AT NEW BEDFORD	BRISTOL	154	>30	34
BRIDGEWATER NURSING HOME	PLYMOUTH	43	0	0	CARE ONE AT NEWTON	MIDDLESEX	202	>30	35
BRIGHAM HEALTH AND REHABILITATION CENTER	ESSEX	64	1-10	0	CARE ONE AT NORTHAMPTON	HAMPSHIRE	125	>30	22
BRIGHTON HOUSE REHABILITATION & NURSING CENTER	SUFFOLK	78	>30	18	CARE ONE AT PEABODY	ESSEX	150	>30	27
BROCKTON HEALTH CENTER	PLYMOUTH	123	>30	21	CARE ONE AT RANDOLPH	NORFOLK	168	>30	41
BROOK HAVEN ASSISTED LIVING LLC	WORCESTER	34	0	0	CARE ONE AT REDSTONE	HAMPDEN	254	>30	15
BROOKHAVEN AT LEXINGTON	MIDDLESEX	49	11-30	1-4	CARE ONE AT WEYMOUTH	NORFOLK	154	>30	28
BROOKHOUSE HOME FOR AGED WOMEN IN S	ESSEX	36	1-10	0	CARE ONE AT WILMINGTON	MIDDLESEX	132	>30	36
BROOKSIDE REHABILITATION AND HEALTHCARE CENTER	WORCESTER	81	1-10	0	CARLETON-WILLARD VILLAGE RETIREMENT & NURSING CTR	MIDDLESEX	179	>30	14
BRUSH HILL CARE CENTER	NORFOLK	160	>30	5	CARLYLE HOUSE	MIDDLESEX	55	>30	14
BUCKLEY-GREENFIELD HEALTHCARE CENTER	FRANKLIN	120	>30	26	CARVALHO GROVE HEALTH AND REHABILITATION CENTER	BRISTOL	112	>30	16
BURGOYNE REST HOME	SUFFOLK	11	0	0	CASA DE RAMANA REHABILITATION CENTER	MIDDLESEX	124	>30	9
CALDWELL HOME - EXTENDED CARE	WORCESTER	28	0	0	CATHOLIC MEMORIAL HOME	BRISTOL	300	>30	9
CAMBRIDGE REHABILITATION & NURSING CENTER	MIDDLESEX	83	>30	21	CEDAR VIEW REHABILITATION AND HEALTHCARE CENTER	ESSEX	106	>30	25
CAMPION HEALTH & WELLNESS INC	MIDDLESEX	70	11-30	0	CEDARWOOD GARDENS	NORFOLK	82	1-10	1-4
CAPE HERITAGE REHABILITATION & HEALTH CARE CENTER	BARNSTABLE	123	1-10	0	CENTER FOR EXTENDED CARE AT AMHERST	HAMPSHIRE	134	>30	24
CAPE REGENCY REHABILITATION & HEALTH CARE CENTER	BARNSTABLE	120	>30	17	CHAPIN CENTER	HAMPDEN	160	>30	29
CAPE WINDS REST HOME OF HYANNIS	BARNSTABLE	37	0	0	CHARLENE MANOR EXTENDED CARE FACILITY	FRANKLIN	123	>30	13
CAPE WINDS REST HOME OF SANDWICH	BARNSTABLE	20	0	0	CHARLTON MANOR REST HOME	WORCESTER	32	11-30	0
CARDIGAN NURSING & REHABILITATION CENTER	PLYMOUTH	65	11-30	10	CHESTNUT HILL OF EAST LONGMEADOW	HAMPDEN	135	1-10	0
CARE ONE AT BROOKLINE	NORFOLK	120	>30	28	CHESTNUT WOODS REHABILITATION AND HEALTHCARE CTR	ESSEX	88	>30	19
CARE ONE AT CONCORD	MIDDLESEX	135	>30	26	CHETWYNDE HEALTHCARE	MIDDLESEX	75	>30	19
CARE ONE AT ESSEX PARK	ESSEX	202	>30	33	CHICOPEE REHABILITATION AND NURSING CENTER	HAMPDEN	68	>30	8
CARE ONE AT HOLYOKE	HAMPDEN	164	>30	20	CHILTON HOUSE REST HOME (THE)	PLYMOUTH	36	0	0



COVID Cases and Facility-Reported Deaths in Long Term Care Facilities (3/9)

Cumulative data collected as of 12/1/2020

Facility	County	Total licensed beds	Number of Cases*	COVID- 19 Deaths**	•	County	Total licensed beds	Number of Cases*	COVID- 19 Deaths**
CHRISTOPHER HOUSE OF WORCESTER	WORCESTER	156	>30	23	D'YOUVILLE SENIOR CARE	MIDDLESEX	208	>30	15
CLIFTON REHABILITATION NURSING CENTER	BRISTOL	142	>30	9	EAST LONGMEADOW SKILLED NURSING CENTER	HAMPDEN	119	>30	24
COLEMAN HOUSE	WORCESTER	45	>30	17	EASTPOINTE REHAB CENTER	SUFFOLK	195	>30	64
COLONY CENTER FOR HEALTH & REHABILITATION	PLYMOUTH	92	>30	22	ELAINE CENTER AT HADLEY	HAMPSHIRE	154	>30	8
COMMONS RESIDENCE AT ORCHARD COVE	NORFOLK	45	>30	12	ELIOT CENTER FOR HEALTH & REHABILITATION	MIDDLESEX	114	>30	9
CONTINUING CARE AT BROOKSBY VILLAGE	ESSEX	88	1-10	0	ELIZABETH CATHERINE REST HOME	NORFOLK	26	0	0
COPLEY AT STOUGHTON - BAYSTATE CONSOLIDATED PROPER	NORFOLK	123	>30	15	ELIZABETH SETON	NORFOLK	84	>30	17
COUNTRY CENTER FOR HEALTH & REHABILITATION	ESSEX	111	11-30	0	ELLEN RICE REST HOME INC.	HAMPDEN	12	0	0
COUNTRY GARDENS HEALTH AND REHABILITATION CENTER	BRISTOL	86	>30	8	ELLIS NURSING HOME (THE)	NORFOLK	191	>30	39
COUNTRYSIDE HEALTH CARE OF MILFORD	WORCESTER	109	>30	9	ELMHURST HEALTHCARE (THE)	MIDDLESEX	45	11-30	1-4
COURTYARD NURSING CARE CENTER	MIDDLESEX	224	>30	72	EMERSON REHABILITATION & TRANSITIONAL CARE UNIT	MIDDLESEX	20	1-10	0
CRANEVILLE PLACE REHABILITATION & SKILLED CARE CT	BERKSHIRE	89	1-10	0	FAIRHAVEN HEALTHCARE CENTER	MIDDLESEX	169	>30	25
CRESCENT MANOR REST HOME INC	WORCESTER	58	1-10	0	FAIRMOUNT REST HOME INC.	SUFFOLK	32	11-30	0
CUSHING MANOR COMM SUPPORT FACILITY	SUFFOLK	36	0	0	FAIRVIEW COMMONS NURSING & REHABILITATION CENTER	BERKSHIRE	146	1-10	1-4
DAGGETT-CRANDALL NEWCOMB HOME	BRISTOL	30	0	0	FALL RIVER HEALTHCARE	BRISTOL	176	>30	14
DALTON REST HOME	WORCESTER	34	1-10	0	FALL RIVER JEWISH HOME INC	BRISTOL	62	1-10	0
DARTMOUTH MANOR REST HOME	BRISTOL	25	0	0	FARREN CARE CENTER	FRANKLIN	122	0	0
DAVENPORT MEMORIAL HOME	MIDDLESEX	18	0	0	FITCH HOME INC. (THE)	MIDDLESEX	26	11-30	0
DAY BROOK VILLAGE SENIOR LIVING	HAMPDEN	92	>30	27	FITCHBURG HEALTHCARE	WORCESTER	160	>30	23
DEDHAM HEALTHCARE	NORFOLK	145	>30	18	FITCHBURG REHABILITATION AND NURSING CENTER	WORCESTER	36	1-10	0
DEN-MAR HEALTH AND REHABILITATION CENTER	ESSEX	76	>30	13	FULLER HOUSE OF STONEHAM REST HOME	MIDDLESEX	13	1-10	0
DEXTER HOUSE HEALTHCARE	MIDDLESEX	130	>30	20	GARDEN PLACE HEALTHCARE	BRISTOL	133	>30	16
DODGE PARK REST HOME INC.	WORCESTER	60	11-30	1-4	GARDNER REHABILITATION AND NURSING CENTER	WORCESTER	124	1-10	0
DONNA KAY REST HOME	WORCESTER	60	1-10	0	GERMAN CENTER FOR EXTENDED CARE	SUFFOLK	133	>30	22
DOOLITTLE HOME THE	NORFOLK	32	0	0	GERMAN HOME THE	ESSEX	31	0	0
DWYER HOME	NORFOLK	50	11-30	1-4	GLEN RIDGE NURSING CARE CENTER	MIDDLESEX	164	>30	26
D'YOUVILLE CENTER FOR ADVANCE THERAPY	MIDDLESEX	33	11-30	1-4	GLOUCESTER HEALTHCARE	ESSEX	101	>30	16



Massachusetts Department of Public Health COVID-19 Dashboard - Thursday, December 03, 2020 COVID Cases and Facility-Reported Deaths in Long Term Care Facilities (4/9) Cumulative data collected as of 12/1/2020

Facility	County	Total licensed beds	Number of Cases*	COVID- 19 Deaths**	Facility	County	Total licensed beds	Number of Cases*	COVID- 19 Deaths**
GOVERNORS CENTER	HAMPDEN	100	>30	15	HUNT NURSING & REHAB CENTER	ESSEX	120	>30	28
GREENWOOD NURSING & REHABILITATION CENTER	MIDDLESEX	36	11-30	5	IVY HILL COURT	ESSEX	30	0	0
GUARDIAN CENTER (THE)	PLYMOUTH	123	>30	19	JEANNE JUGAN RESIDENCE	MIDDLESEX	84	>30	12
HALCYON HOUSE	ESSEX	20	1-10	0	JEFFREY & SUSAN BRUDNICK CENTER FOR LIVING	ESSEX	180	>30	46
HALE HOUSE	SUFFOLK	60	0	0	JESMOND NURSING HOME	ESSEX	57	11-30	5
HANCOCK PARK REHABILITATION AND NURSING CENTER	NORFOLK	142	>30	21	JEWISH HEALTHCARE CENTER	WORCESTER	141	>30	27
HANNAH B G SHAW HOME FOR THE AGED	PLYMOUTH	107	1-10	0	JML CARE CENTER INC	BARNSTABLE	132	11-30	5
HANNAH DUSTON HEALTHCARE CENTER	ESSEX	128	>30	25	JOHN ADAMS HEALTHCARE CENTER	NORFOLK	71	1-10	0
HARBOR HOUSE NURSING & REHABILITATION CENTER	PLYMOUTH	142	>30	30	JOHN SCOTT HOUSE NURSING & REHABILITATION CENTER	NORFOLK	138	>30	28
HATHAWAY MANOR EXTENDED CARE	BRISTOL	142	>30	33	JULIAN J LEVITT FAMILY NURSING HOME	HAMPDEN	200	>30	66
HATHORNE HILL	ESSEX	120	>30	7	KATZMAN FAMILY CENTER FOR LIVING	SUFFOLK	120	>30	56
HAVENWOOD REST HOME	BRISTOL	41	1-10	0	KEYSTONE CENTER	WORCESTER	106	>30	9
HEATHWOOD HEALTHCARE	MIDDLESEX	73	>30	12	KIMBALL FARMS NURSING CARE CENTER	BERKSHIRE	74	>30	1-4
HELLENIC NURSING & REHABILITATION CENTER	NORFOLK	154	>30	31	KNOLLWOOD NURSING CENTER	WORCESTER	82	11-30	1-4
HERITAGE HALL EAST	HAMPDEN	123	>30	15	LABELLE'S REST HOME	FRANKLIN	24	0	0
HERITAGE HALL NORTH	HAMPDEN	124	>30	7	LAFAYETTE REHABILITATION & SKILLED NURSING FACILIT	ESSEX	65	>30	14
HERITAGE HALL SOUTH	HAMPDEN	122	>30	5	LAKEVIEW HOUSE SKLD NRSG AND RESIDENTIAL CARE FAC	ESSEX	91	>30	6
HERITAGE HALL WEST	HAMPDEN	164	>30	23	LANESSA EXTENDED CARE	WORCESTER	96	11-30	0
HERMITAGE HEALTHCARE (THE)	WORCESTER	101	>30	12	LASELL HOUSE	MIDDLESEX	44	11-30	0
HIGHLANDS THE	WORCESTER	168	>30	31	LATHROP HOME	HAMPSHIRE	39	0	0
HIGHVIEW OF NORTHAMPTON	HAMPSHIRE	120	>30	14	LAUREL RIDGE REHAB AND SKILLED CARE CENTER	SUFFOLK	120	>30	18
HILLCREST COMMONS NURSING & REHABILITATION CENTER	BERKSHIRE	265	>30	7	LEDGEWOOD REHABILITATION & SKILLED NURSING CENTER	ESSEX	123	>30	11
HILLSIDE REST HOME	ESSEX	28	0	0	LEE HEALTHCARE	BERKSHIRE	88	1-10	0
HOLDEN REHABILITATION & NURSING CENTER	WORCESTER	123	11-30	9	LEONARD FLORENCE CENTER FOR LIVING	SUFFOLK	100	>30	1-4
HOLY TRINITY EASTERN ORTHODOX N & R CENTER	WORCESTER	113	>30	17	LIBERTY COMMONS	BARNSTABLE	132	1-10	0
HOLYOKE HEALTHCARE CENTER	HAMPDEN	102	>30	16	LIFE CARE CENTER OF ACTON	MIDDLESEX	155	>30	18
HOMESTEAD HALL	WORCESTER	32	0	0	LIFE CARE CENTER OF ATTLEBORO	BRISTOL	123	>30	20



COVID Cases and Facility-Reported Deaths in Long Term Care Facilities (5/9)

Cumulative data collected as of 12/1/2020

Facility	County	Total licensed beds	Number of Cases*	COVID- 19 Deaths**	Facility	County	Total licensed beds	Number of Cases*	COVID- 19 Deaths**
LIFE CADE CENTED OF AUDUMN	WORGESTER	154	20	2.4	AAADIII AC DECIDENCE	NORFOLK	7.0	1 10	0
LIFE CARE CENTER OF AUBURN	WORCESTER	154	>30	34	MARILLAC RESIDENCE	NORFOLK	76	1-10	0
LIFE CARE CENTER OF LEOMINSTER	WORCESTER	133	>30	29	MARISTHILL NURSING & REHABILITATION CENTER	MIDDLESEX	123	>30	18
LIFE CARE CENTER OF MERRIMACK VALLEY	MIDDLESEX	124	>30	28	MARLBOROUGH HILLS REHABILITATION & HLTH CARE CTR	MIDDLESEX	196	>30	29
LIFE CARE CENTER OF NASHOBA VALLEY	MIDDLESEX	120	>30	27	MARY ANN MORSE NURSING & REHABILITATION	MIDDLESEX	124	>30	31
LIFE CARE CENTER OF PLYMOUTH	PLYMOUTH	150	>30	27	MARY'S MEADOW AT PROVIDENCE PLACE	HAMPDEN	40	1-10	0
LIFE CARE CENTER OF RAYNHAM	BRISTOL	154	>30	37	MASCONOMET HEALTHCARE CENTER	ESSEX	123	>30	29
LIFE CARE CENTER OF STONEHAM	MIDDLESEX	94	>30	16	MATTAPAN HEALTH & REHABILITATION CENTER	SUFFOLK	85	>30	8
LIFE CARE CENTER OF THE NORTH SHORE	ESSEX	123	>30	27	MAYFLOWER PLACE NURSING & REHABILITATION CENTER	BARNSTABLE	72	1-10	1-4
LIFE CARE CENTER OF THE SOUTH SHORE	PLYMOUTH	117	>30	21	MEADOW GREEN NURSING AND REHABILITATION CENTER	MIDDLESEX	123	>30	22
LIFE CARE CENTER OF WEST BRIDGEWATER	PLYMOUTH	150	>30	7	MEADOWS OF CENTRAL MASSACHUSETTS (THE)	WORCESTER	135	>30	12
LIFE CARE CENTER OF WILBRAHAM	HAMPDEN	123	>30	15	MEADOWS THE	ESSEX	60	11-30	5
LIGHTHOUSE NURSING CARE CENTER	SUFFOLK	123	>30	31	MEDFORD REHABILITATION AND NURSING CENTER	MIDDLESEX	142	>30	14
LINCOLN HILL MANOR	WORCESTER	30	1-10	0	MEDWAY COUNTRY MANOR SKILLED NURSING & REHABILITAT	NORFOLK	123	>30	12
LINDA MANOR EXTENDED CARE FACILITY	HAMPSHIRE	123	>30	1-4	MELROSE HEALTHCARE	MIDDLESEX	106	>30	12
LINDEN PONDS	PLYMOUTH	132	>30	6	MERRIMACK VALLEY HEALTH CENTER	ESSEX	203	>30	20
LONGMEADOW OF TAUNTON	BRISTOL	100	>30	11	MILFORD CENTER	WORCESTER	135	>30	11
LOOMIS LAKESIDE AT REEDS LANDING	HAMPDEN	42	>30	7	MILL POND REST HOME	MIDDLESEX	27	0	0
LUTHERAN REHABILITATION & SKILLED CARE CENTER	WORCESTER	150	>30	22	MONT MARIE REHABILITATION & HEALTHCARE CENTER	HAMPDEN	84	>30	16
LYDIA TAFT HOUSE	WORCESTER	53	>30	11	MOUNT CARMEL CARE CENTER	BERKSHIRE	69	1-10	0
LYNN HOME FOR ELDERLY PERSONS	ESSEX	37	1-10	0	MOUNT SAINT VINCENT CARE CENTER	HAMPDEN	125	>30	13
LYNN SHORE REST HOME	ESSEX	34	1-10	0	MT GREYLOCK EXTENDED CARE FACILITY	BERKSHIRE	100	1-10	0
M I NURSING & RESTORATIVE CENTER	ESSEX	250	>30	63	MT. IDA REST HOME INC.	MIDDLESEX	18	1-10	0
MADONNA MANOR NURSING HOME	BRISTOL	129	>30	25	MT. PLEASANT HOME	SUFFOLK	60	1-10	0
MAPLES REHABILITATION & NURSING CENTER	NORFOLK	144	>30	16	NEMASKET HEALTHCARE CENTER	PLYMOUTH	102	>30	16
MAPLEWOOD REHAB AND NURSING	ESSEX	120	11-30	0	NEVILLE CENTER AT FRESH POND FOR NURSING & REHAB	MIDDLESEX	112	>30	31
MARIAN MANOR	SUFFOLK	355	>30	26	NEVINS NURSING & REHABILITATION CENTER	ESSEX	153	>30	21
MARIAN MANOR OF TAUNTON	BRISTOL	116	>30	5	NEW BEDFORD JEWISH CONVALESCENT HOME INC	BRISTOL	80	1-10	0



COVID Cases and Facility-Reported Deaths in Long Term Care Facilities (6/9)

Cumulative data collected as of 12/1/2020

MENT CHE BURILLE	deility i	reported	Death	J 111 LO	ing retiff care racinities (0/5)	,	idiative data		· · · · · · · · · · · · · · · · · · ·
Facility	County	Total licensed beds	Number of Cases*	COVID- 19 Deaths**	Facility	County	Total licensed beds	Number of Cases*	COVID- 19 Deaths**
A					A				
NEW ENGLAND HOMES FOR THE DEAF INC	ESSEX	81	>30	5	PARKWAY HEALTH AND REHABILITATION CENTER	SUFFOLK	141	>30	13
NEW ENGLAND PEDIATRIC CARE	MIDDLESEX	80	1-10	0	PARSONS HILL REHABILITATION & HEALTH CARE CENTER	WORCESTER	162	>30	7
NEW ENGLAND SINAI HOSPITAL TRANSITIONAL CARE UNIT	NORFOLK	42	11-30	0	PAVILION THE	BARNSTABLE	82	1-10	0
NEWBRIDGE ON THE CHARLES SKILLED NURSING FACILITY	NORFOLK	48	>30	1-4	PENACOOK PLACE INC	ESSEX	160	>30	15
NEWBURYPORT SOCIETY - OF AGED MEN	ESSEX	9	0	0	PENNY LANE	WORCESTER	26	11-30	0
NEWFIELD HOUSE CONVALESCENT HOME	PLYMOUTH	100	11-30	7	PETTEE HOUSE	MIDDLESEX	24	0	0
NEWTON WELLESLEY CENTER FOR ALZHEIMER'S CARE	NORFOLK	110	>30	21	PHILLIPS MANOR NURSING HOME	ESSEX	29	11-30	8
NORTH ADAMS COMMONS NURSING & REHABILITATION	BERKSHIRE	119	1-10	0	PILGRIM REHABILITATION & SKILLED NURSING CENTER	ESSEX	152	>30	19
CENTE					PINE KNOLL NURSING CENTER	MIDDLESEX	81	>30	18
NORTH END REHABILITATION AND HEALTHCARE CENTER	SUFFOLK	100	11-30	10	PLEASANT ACRES REST HOME LLC	WORCESTER	14	0	0
NORTHWOOD REHABILITATION & HEALTHCARE CENTER	MIDDLESEX	123	>30	36	PLEASANT BAY OF BREWSTER REHAB CENTER	BARNSTABLE	135	>30	19
NORWOOD HEALTHCARE	NORFOLK	170	>30	31	PLEASANT STREET REST HOME INC.	BRISTOL	60	11-30	1-4
NOTRE DAME LONG TERM CARE CENTER	WORCESTER	123	>30	34	PLYMOUTH HARBORSIDE HEALTHCARE	PLYMOUTH	101	>30	17
OAK KNOLL HEALTHCARE CENTER	MIDDLESEX	123	>30	23	PLYMOUTH REHABILITATION & HEALTH CARE CENTER	PLYMOUTH	186	1-10	0
OAKDALE REHABILITATION & SKILLED NURSING CENTER	WORCESTER	92	1-10	0	POET'S SEAT HEALTH CARE CENTER	FRANKLIN	63	>30	19
OAKHILL HEALTHCARE	PLYMOUTH	123	>30	7	POND HOME	NORFOLK	43	11-30	0
OAKS THE	BRISTOL	122	11-30	0	POPE NURSING HOME	NORFOLK	49	>30	20
OASIS AT DODGE PARK	WORCESTER	82	1-10	0	PORT HEALTHCARE CENTER	ESSEX	123	>30	5
ODD FELLOWS HOME OF MASSACHUSETTS	WORCESTER	100	>30	16	PRESCOTT HOUSE	ESSEX	126	>30	1-4
OOSTERMAN'S MELROSE REST HOME INC	MIDDLESEX	25	0	0	PRESENTATION REHAB AND SKILLED CARE CENTER	SUFFOLK	122	>30	25
OUR ISLAND HOME	NANTUCKET	45	0	0	QUABBIN VALLEY HEALTHCARE	WORCESTER	142	1-10	0
OUR LADYS HAVEN OF FAIRHAVEN INC	BRISTOL	117	>30	26	QUABOAG REHABILITATION & SKILLED CARE FACILITY	WORCESTER	166	>30	0
OVERLOOK MASONIC HEALTH CENTER	WORCESTER	181	>30	5	QUEEN ANNE NURSING HOME INC	PLYMOUTH	106	>30	24
OXFORD REHABILITATION & HEALTH CARE CENTER THE	ESSEX	120	>30	8	QUINCY HEALTH AND REHABILITATION CENTER LLC	NORFOLK	126	>30	42
PALM SKILLED NRSING CR & CTR FOR REHAB EXCELLENCE	MIDDLESEX	124	>30	31	RECUPERATIVE SERVICES UNIT-HEBREW REHAB CENTER	SUFFOLK	50	>30	0
PALMER HEALTHCARE CENTER	HAMPDEN	61	0	0	REHABILITATION & NURSING CENTER AT EVERETT (THE)	MIDDLESEX	183	>30	18
PARK AVENUE HEALTH CENTER	MIDDLESEX	89	>30	17	RENAISSANCE MANOR ON CABOT	HAMPDEN	61	>30	1-4
PARK PLACE REHABILITATION & SKILLED CARE CENTER	SUFFOLK	53	>30	7					



COVID Cases and Facility-Reported Deaths in Long Term Care Facilities (7/9)

Cumulative data collected as of 12/1/2020

· OFF									
Facility	County	Total licensed beds	Number of Cases*	COVID- 19 Deaths**	Facility	County	Total licensed beds	Number of Cases*	COVID- 19 Deaths**
RESERVOIR CENTER FOR HEALTH & REHABILITATION THE	MIDDLESEX	144	>30	17	SEACOAST NURSING & REHABILITATION CENTER INC	ESSEX	142	1-10	0
REVOLUTION CHARLWELL	NORFOLK	124	>30	22	SERENITY HILL NURSING CENTER	NORFOLK	44	>30	1-4
REVOLUTION KIMWELL	BRISTOL	124	>30	12	SERENITY REST HOME LLC	PLYMOUTH	24	1-10	0
RIVER TERRACE REHABILITATION AND HEALTHCARE CTR	WORCESTER	82	>30	22	SETH MANN 2ND HME FOR AGED/INFI WOM	NORFOLK	5	0	0
RIVER VALLEY REST HOME	HAMPSHIRE	25	11-30	0	SEVEN HILLS PEDIATRIC CENTER	MIDDLESEX	83	11-30	0
RIVERBEND OF SOUTH NATICK	MIDDLESEX	55	1-10	1-4	SHERRILL HOUSE	SUFFOLK	196	>30	32
RIVERCREST LONG TERM CARE	MIDDLESEX	42	11-30	12	SHREWSBURY NURSING & REHABILITATION CENTER	WORCESTER	99	>30	20
ROCKRIDGE AT LAUREL PARK	HAMPSHIRE	61	0	0	SIPPICAN HEALTHCARE CENTER	PLYMOUTH	123	>30	9
ROSEWOOD MANOR REST HOME	BARNSTABLE	33	1-10	0	SKILLED NURSING FACILITY AT NORTH HILL (THE)	NORFOLK	72	>30	10
ROYAL AT WAYLAND REHABILITATION & NURSING CENTER	MIDDLESEX	40	>30	11	SOMERSET RIDGE CENTER	BRISTOL	135	>30	14
ROYAL BRAINTREE NURSING AND REHABILITATION CENTER	NORFOLK	204	>30	33	SOPHIA SNOW HOUSE	SUFFOLK	36	0	0
ROYAL CAPE COD NURSING & REHABILITATION CENTER	BARNSTABLE	99	>30	20	SOUTH COVE MANOR NURSING & REHABILITATION CENTER	NORFOLK	141	1-10	0
ROYAL MEADOW VIEW CENTER	MIDDLESEX	113	>30	13	SOUTH DENNIS HEALTHCARE	BARNSTABLE	128	>30	11
ROYAL MEGANSETT NURSING & REHABILITATION	BARNSTABLE	90	11-30	0	SOUTHBRIDGE REHABILITATION & HEALTH CARE CENTER	WORCESTER	144	>30	12
ROYAL NORWELL NURSING & REHABILITATION CENTER LLC	PLYMOUTH	86	>30	17	SOUTHEAST HEALTH CARE CENTER	BRISTOL	171	>30	22
ROYAL NURSING CENTER LLC	BARNSTABLE	121	>30	9	SOUTHPOINTE REHAB CENTER	BRISTOL	152	>30	22
ROYAL OF COTUIT	BARNSTABLE	120	1-10	0	SOUTHSHORE HEALTH CARE CENTER	PLYMOUTH	96	>30	15
ROYAL OF FAIRHAVEN NURSING CENTER	BRISTOL	107	11-30	1-4	SOUTHWOOD AT NORWELL NURSING CTR	PLYMOUTH	142	>30	24
ROYAL WOOD MILL CENTER	ESSEX	94	>30	18	SPAULDING NURSING & THERAPY CENTER - BRIGHTON	SUFFOLK	123	>30	1-4
SACHEM CENTER FOR HEALTH & REHABILITATION	PLYMOUTH	111	>30	20	SPRINGSIDE REHABILITATION AND SKILLED CARE CENTER	BERKSHIRE	115	1-10	0
SACRED HEART NURSING HOME	BRISTOL	217	>30	24	ST CAMILLUS HEALTH CENTER	WORCESTER	123	>30	20
SALEM REHAB CENTER	ESSEX	123	>30	23	ST FRANCIS REHABILITATION & NURSING CENTER	WORCESTER	137	>30	27
SANCTA MARIA NURSING FACILITY	MIDDLESEX	141	>30	19	ST JOSEPH MANOR HEALTH CARE INC	PLYMOUTH	118	>30	32
SARAH BRAYTON NURSING CARE CTR	BRISTOL	183	>30	24	ST JOSEPH REHAB & NURSING CARE CENTER	SUFFOLK	123	>30	27
SAUGUS REHAB AND NURSING	ESSEX	80	>30	6	ST LUKE'S HOME	HAMPDEN	89	11-30	0
SAVOY NURSING & REHAB CTR	BRISTOL	39	>30	1-4	ST MARY HEALTH CARE CENTER	WORCESTER	172	>30	38
SEA VIEW CONVALESCENT AND NURSING HOME	ESSEX	62	11-30	1-4	ST PATRICK'S MANOR	MIDDLESEX	333	>30	52



COVID Cases and Facility-Reported Deaths in Long Term Care Facilities (8/9)

Cumulative data collected as of 12/1/2020

WENT CHENTRY.	actively reported b		Cutily		ig icitii care racilities (o/ 5)					
Facility	County	Total licensed beds	Number of Cases*	COVID- 19 Deaths**	Facility	County	Total licensed beds	Number of Cases*	COVID- 19 Deaths**	
A					A					
STERLING VILLAGE	WORCESTER	143	>30	12	WATERVIEW LODGE LLC REHABILITATION & HEALTHCARE	MIDDLESEX	103	>30	12	
STONE REHABILITATION AND SENIOR LIVING	MIDDLESEX	82	>30	15	WEBSTER MANOR REHABILITATION & HEALTH CARE CENTER	WORCESTER	135	>30	14	
STONEHEDGE HEALTH CARE CENTER	SUFFOLK	79	>30	10	WEBSTER PARK REHABILITATION AND HEALTHCARE CENTER	PLYMOUTH	110	>30	15	
SUDBURY PINES EXTENDED CARE	MIDDLESEX	92	>30	13	WEDGEMERE HEALTHCARE	BRISTOL	94	>30	9	
SUNNY ACRES NURSING HOME	MIDDLESEX	93	>30	20	WEST NEWTON HEALTHCARE	MIDDLESEX	123	>30	13	
SUTTON HILL CENTER	ESSEX	142	>30	15	WEST REVERE HEALTH CENTER	SUFFOLK	119	>30	12	
SWEET BROOK OF WILLIAMSTOWN REHABILITATION & N	BERKSHIRE	146	0	0	WEST ROXBURY HEALTH & REHABILITATION CENTER	SUFFOLK	76	>30	9	
CTR***					WEST SIDE HOUSE LTC FACILITY	WORCESTER	91	>30	10	
TERRACES ORLEANS (THE)	BARNSTABLE	50	0	0	WESTBOROUGH HEALTHCARE	WORCESTER	117	>30	23	
THE LELAND HOME	MIDDLESEX	40	1-10	0	WESTFIELD CENTER	HAMPDEN	98	1-10	0	
THOMAS UPHAM HOUSE	NORFOLK	42	1-10	0	WESTFIELD GARDENS NURSING AND REHAB	HAMPDEN	80	>30	12	
TIMBERLYN HEIGHTS NURSING AND REHABILITATION	BERKSHIRE	71	1-10	0	WESTFORD HOUSE	MIDDLESEX	123	>30	6	
TIMOTHY DANIELS HOUSE	MIDDLESEX	40	11-30	1-4	WESTVIEW REST HOME	PLYMOUTH	20	1-10	0	
TOWN AND COUNTRY HEALTH CARE CENTER	MIDDLESEX	80	>30	11	WHITTIER BRADFORD TRANSITIONAL CARE UNIT	ESSEX	20	1-10	0	
TREMONT HEALTH CARE CENTER	PLYMOUTH	104	>30	15	WHITTIER WESTBOROUGH TRANSITIONAL CARE UNIT	WORCESTER	19	1-10	0	
TWIN OAKS REHAB AND NURSING	ESSEX	101	>30	11	WILLIAMSTOWN COMMONS NURSING & REHAB	BERKSHIRE	180	>30	24	
VERO HEALTH & REHAB OF HAMPDEN	HAMPDEN	100	>30	17	WILLIMANSETT CENTER EAST	HAMPDEN	85	1-10	0	
VERO HEALTH & REHAB OF SOUTH HADLEY	HAMPSHIRE	132	>30	27	WILLIMANSETT CENTER WEST	HAMPDEN	103	11-30	0	
VERO HEALTH & REHAB OF WILBRAHAM	HAMPDEN	135	>30	22	WILLOW MANOR	MIDDLESEX	90	>30	9	
VICTORIA HAVEN NURSING FACILITY	NORFOLK	31	1-10	0	WILLOWBROOK MANOR REST HOME	NORFOLK	36	0	0	
VILLAGE REST HOME	BRISTOL	14	1-10	0	WILLOWS AT WORCESTER (THE)	WORCESTER	28	1-10	0	
VILLAGE REST HOME	WORCESTER	25	1-10	0	WINCHESTER NURSING CENTER INC	MIDDLESEX	121	>30	1-4	
VILLAGE REST HOME II OF BROCKTON	PLYMOUTH	16	1-10	0	WINDEMERE NURSING & REHAB CTR ON MARTHAS VINEYARD	DUKES	106	0	0	
WACHUSETT MANOR	WORCESTER	96	>30	9	WINDSOR NURSING & RETIREMENT HOME	BARNSTABLE	120	11-30	1-4	
WAKEFIELD CENTER	MIDDLESEX	149	>30	13	WINGATE AT CHESTNUT HILL	NORFOLK	135	>30	13	
WALPOLE HEALTHCARE	NORFOLK	90	>30	11	WINGATE AT HARWICH	BARNSTABLE	135	>30	21	
WAREHAM HEALTHCARE	PLYMOUTH	175	1-10	0	WINGATE AT HAVERHILL	ESSEX	146	>30	21	
WATERTOWN HEALTH CENTER	MIDDLESEX	163	>30	21						



COVID Cases and Facility-Reported Deaths in Long Term Care Facilities (9/9)

Cumulative data collected as of 12/1/2020

Facility	County	Total licensed beds	Number of Cases*	COVID- 19 Deaths**
WINGATE AT NEEDHAM	NORFOLK	142	>30	23
WINGATE AT NORTON	BRISTOL	106	>30	1-4
WINGATE AT SHARON	NORFOLK	66	>30	9
WINGATE AT SILVER LAKE	PLYMOUTH	164	>30	18
WINGATE AT WESTON***	MIDDLESEX	160	>30	22
WINTER HILL REST HOME	WORCESTER	15	0	0
WOBURN NURSING CENTER INC	MIDDLESEX	140	>30	21
WORCESTER HEALTH CENTER	WORCESTER	160	>30	9
WORCESTER REHABILITATION & HEALTH CARE CENTER	WORCESTER	160	>30	12

^{*}Staff and residents; **Cumulative COVID-19 deaths –includes residents only. ***Facility is closed. Data will continue to be included for completeness but will not change except for the result of data cleaning.PLEASE NOTE: This list includes nursing homes, rest homes, and skilled nursing facilities; reported COVID-19 cases to date represent both staff and residents. The number of cases for a facility relies on the amount of testing conducted; facilities not included on this list may have COVID-19 cases that have not yet been identified. As of May 25th 344 nursing homes reported that at least 90% of staff and 90% of residents had been tested. ALSO: Data on deaths is self-reported by each facility. In accordance with long-term care regulations, nursing homes and rest homes must report deaths due to any cause in any resident, either confirmed COVID-19 positive, or suspected to have COVID-19, even if the individual was never tested. When the number of deaths is between 1-4 residents, the number is suppressed and reported as 1-4, to protect possible resident identification. The Department of Public Health performs routine data quality reviews of the data it receives. This includes removing duplicate results and updating counts if needed. Also, occasional negative tests from nursing home residents result after being reported first as presumptive and are removed. As a result of this, the total of self-reported deaths may decrease to ensure accuracy. Sources: MAVEN for confirmed cases; Individual facilities reported resident deaths to DPH Bureau of Health Care Safety and Quality's Health Care Facility Reporting System



Massachusetts Department of Public Health COVID-19 Dashboard

Long-Term Care Staff Surveillance Testing

- On June 30, the Commonwealth issued an evidence-based surveillance testing policy for long-term care facilities to further support the safe care of vulnerable residents in these settings. This <u>testing policy</u> has been updated to align with federal policy and as more is learned about COVID-19
- Nursing facilities and rest homes are required to comply with the surveillance testing regimen, and may be subject to financial sanctions for non-compliance
- Nursing facilities and rest homes were required to perform baseline testing of at least 90% of staff by July 19
- From July 19 until November 26 facilities were required to adhere to a surveillance testing regimen based on the results of the baseline testing and adapt such regimen based on the presence of new cases and regional positivity rates
- Due to the increased transmission and positivity rates across the Commonwealth, beginning November 26, facilities began testing all staff weekly
- This report includes information on what staff surveillance testing regimen each facility is required to adhere to, and the percentage of staff tested during the latest complete testing period
- The state is supporting surveillance testing costs for nursing facilities and rest homes

Testing	Results	
(Throug	jh 11/26)	

Total facilities required to submit testing data	427
In Compliance (Total facilities attesting to achieving testing threshold)	357
Not in Compliance (Total facilities not achieving testing threshold)	10
Not in Compliance Incomplete Reporting (Total facilities that did not submit complete testing data)	27
In progress (Total facilities that are currently in week 1 of a biweekly testing period)	33



Facility Name	City/Town	Facility Type	Test Regimen	Testing Period	Percent of Staff Tested	Current Staff Testing Compliance
ABERJONA NURSING CENTER, INC.	WINCHESTER	Nursing Facility	Biweekly, 50%	11/12 - 11/26	55%	In Compliance
ACADEMY MANOR	ANDOVER	Nursing Facility	Weekly, 90%	11/19 - 11/26	100%	In Compliance
ADVINIA CARE AT PROVINCETOWN	PROVINCETOWN	Nursing Facility	Biweekly, 50%	11/12 - 11/26	69%	In Compliance
ADVOCATE HEALTHCARE OF EAST BOSTON	BOSTON	Nursing Facility	Weekly, 90%	11/19 - 11/26	94%	In Compliance
AGAWAM HEALTHCARE	AGAWAM	Nursing Facility	Weekly, 90%	11/19 - 11/26	100%	In Compliance
ALDEN COURT NURSING CARE & REHAB CTR	FAIRHAVEN	Nursing Facility	Weekly, 90%	11/19 - 11/26	99%	In Compliance
ALLIANCE HEALTH AT ABBOTT	LYNN	Nursing Facility	Biweekly, 50%	11/12 - 11/26	97%	In Compliance
ALLIANCE HEALTH AT BALDWINVILLE	TEMPLETON	Nursing Facility	Biweekly, 50%	11/12 - 11/26	62%	In Compliance
ALLIANCE HEALTH AT BRAINTREE	BRAINTREE	Nursing Facility	Biweekly, 50%	11/12 - 11/26	94%	In Compliance
ALLIANCE HEALTH AT DEVEREUX	MARBLEHEAD	Nursing Facility	Weekly, 90%	11/19 - 11/26	100%	In Compliance
ALLIANCE HEALTH AT MARIE ESTHER	MARLBOROUGH	Nursing Facility and Rest Home	Weekly, 90%	11/19 - 11/26	100%	In Compliance
ALLIANCE HEALTH AT MARINA BAY	QUINCY	Nursing Facility	Biweekly, 50%	11/12 - 11/26	73%	In Compliance
ALLIANCE HEALTH AT ROSEWOOD	PEABODY	Nursing Facility	Weekly, 90%	11/19 - 11/26	100%	In Compliance
ALLIANCE HEALTH AT WEST ACRES	BROCKTON	Nursing Facility	Weekly, 90%	11/19 - 11/26	100%	In Compliance
ANN'S REST HOME	DORCHESTER	Rest Home	Not In Compliance (Incomplete Reporting)	Not In Compliance (Incomplete Reporting)	0%	Not In Compliance (Incomplete Reporting)
APPLE VALLEY CENTER	AYER	Nursing Facility	Weekly, 90%	11/19 - 11/26	100%	In Compliance
APPLEWOOD A HOME FOR ELDERS	ATHOL	Rest Home	In Compliance	In Compliance	100%	In Compliance
ARMENIAN NURSING & REHAB. CTR.	BOSTON	Nursing Facility	Biweekly, 50%	11/12 - 11/26	100%	In Compliance
ATTLEBORO HEALTHCARE	ATTLEBORO	Nursing Facility	Weekly, 90%	11/19 - 11/26	100%	In Compliance
BAKER KATZ SKILLED NURSING & REHAB CTR	HAVERHILL	Nursing Facility	Weekly, 90%	11/19 - 11/26	100%	In Compliance
BAYPATH AT DUXBURY NURSING & REHAB	DUXBURY	Nursing Facility	In Progress	In Progress	In Progress	In Progress
BAYPOINTE REHAB CENTER	BROCKTON	Nursing Facility	Biweekly, 50%	11/12 - 11/26	100%	In Compliance
BEAR HILL HEALTHCARE AND REHABILITATION CENTER	STONEHAM	Nursing Facility	Weekly, 90%	11/19 - 11/26	100%	In Compliance



Facility Name	City/Town	Facility Type	Test Regimen	Testing Period	Percent of Staff Tested	Current Staff Testing Compliance
BEAR MOUNTAIN AT ANDOVER	ANDOVER	Nursing Facility	Weekly, 90%	11/19 - 11/26	100%	In Compliance
BEAR MOUNTAIN AT READING	READING	Nursing Facility	Weekly, 90%	11/19 - 11/26	93%	In Compliance
BEAR MOUNTAIN AT SUDBURY	SUDBURY	Nursing Facility	Biweekly, 50%	11/12 - 11/26	75%	In Compliance
BEAR MOUNTAIN AT WEST SPRINGFIELD	WEST SPRINGFIELD	Nursing Facility	Weekly, 90%	11/19 - 11/26	96%	In Compliance
BEAR MOUNTAIN AT WORCESTER	WORCESTER	Nursing Facility	Biweekly, 50%	11/12 - 11/26	51%	In Compliance
BEAUMONT AT UNIVERSITY CAMPUS	WORCESTER	Nursing Facility	Weekly, 90%	11/19 - 11/26	87%	Not In Compliance
BEAUMONT REHAB & SKD NATICK	NATICK	Nursing Facility	Biweekly, 50%	11/12 - 11/26	100%	In Compliance
BEAUMONT REHAB & SKD NORTHBOROUGH	NORTHBOROUGH	Nursing Facility	In Progress	In Progress	46%	In Progress
BEAUMONT REHAB & SKD NORTHBRIDGE	NORTHBRIDGE	Nursing Facility	Weekly, 90%	11/19 - 11/26	100%	In Compliance
BEAUMONT REHAB & SKD WESTBOROUGH	WESTBOROUGH	Nursing Facility	Weekly, 90%	11/19 - 11/26	100%	In Compliance
BEAVEN KELLY HOME	HOLYOKE	Rest Home	Weekly, 90%	11/19 - 11/26	100%	In Compliance
BELMONT MANOR NURSING HOME	BELMONT	Nursing Facility	Weekly, 90%	11/19 - 11/26	100%	In Compliance
BELVIDERE HEALTHCARE CENTER	LOWELL	Nursing Facility	Biweekly, 50%	11/12 - 11/26	98%	In Compliance
BENJAMIN HEALTHCARE CENTER	BOSTON	Nursing Facility	Not In Compliance (Incomplete Reporting)	Not In Compliance (Incomplete Reporting)	0%	Not In Compliance (Incomplete Reporting)
BERKELEY RETIREMENT HOME	LAWRENCE	Nursing Facility and Rest Home	Weekly, 90%	11/12 - 11/26	100%	In Compliance
BERKSHIRE REHABILITATION & SKILLED CARE CENTER	SANDISFIELD	Nursing Facility	Biweekly, 50%	11/12 - 11/26	53%	In Compliance
BETHANY SKILLED NURSING FACILITY	FRAMINGHAM	Nursing Facility and Rest Home	Weekly, 90%	11/19 - 11/26	99%	In Compliance
BLAIRE HOUSE LTCF MILFORD	MILFORD	Nursing Facility	In Progress	In Progress	In Progress	In Progress
BLAIRE HOUSE LTCF TEWKSBURY	TEWKSBURY	Nursing Facility	In Progress	In Progress	71%	In Progress
BLAIRE HOUSE LTCF WORCESTER	WORCESTER	Nursing Facility	Weekly, 90%	11/12 - 11/26	100%	In Compliance
BLUE HILLS HEALTH & REHAB	STOUGHTON	Nursing Facility	In Compliance	In Compliance	100%	In Compliance
BLUEBERRY HILL REHAB & HEALTHCARE CTR	BEVERLY	Nursing Facility	In Compliance	In Compliance	100%	In Compliance



Facility Name	City/Town	Facility Type	Test Regimen	Testing Period	Percent of Staff Tested	Current Staff Testing Compliance
BOSTON HOME	BOSTON	Nursing Facility	Weekly, 90%	11/19 - 11/26	94%	In Compliance
BOSTONIAN NURSING CARE & REHABILITATION CTR, THE	BOSTON	Nursing Facility	In Progress	In Progress	45%	In Progress
BOURNE MANOR EXT CARE FACILITY	BOURNE	Nursing Facility	Weekly, 90%	11/19 - 11/26	94%	In Compliance
BRAINTREE MANOR HEALTHCARE	BRAINTREE	Nursing Facility	Weekly, 90%	11/19 - 11/26	91%	In Compliance
BRANDON WOODS OF DARTMOUTH	DARTMOUTH	Nursing Facility	Weekly, 90%	11/19 - 11/26	100%	In Compliance
BRANDON WOODS OF NEW BEDFORD	NEW BEDFORD	Nursing Facility	Weekly, 90%	11/12 - 11/26	100%	In Compliance
RENTWOOD REHAB & HEALTHCARE CTR	DANVERS	Nursing Facility	Weekly, 90%	11/19 - 11/26	100%	In Compliance
BRIARWOOD REHAB & HEALTHCARE CTR	NEEDHAM	Nursing Facility	Weekly, 90%	11/19 - 11/26	100%	In Compliance
BRIDGEWATER NURSING HOME	BRIDGEWATER	Nursing Facility	Biweekly, 50%	11/12 - 11/26	79%	In Compliance
BRIGHAM HEALTH & REHAB CENTER LLC	NEWBURYPORT	Nursing Facility	Weekly, 90%	11/19 - 11/26	100%	In Compliance
BRIGHTON HOUSE REHAB & NURSING CTR	BOSTON	Nursing Facility	Weekly, 90%	11/19 - 11/26	100%	In Compliance
BROCKTON HEALTH CENTER	BROCKTON	Nursing Facility	Biweekly, 50%	11/12 - 11/26	53%	In Compliance
ROOK HAVEN ASSISTED CARE, INC.	WEST BROOKFIELD	Rest Home	Biweekly, 50%	11/12 - 11/26	81%	In Compliance
ROOKSIDE REHAB & HEALTHCARE	WEBSTER	Nursing Facility	Biweekly, 50%	11/12 - 11/26	100%	In Compliance
BRUSH HILL CARE CENTER	MILTON	Nursing Facility	In Progress	In Progress	In Progress	In Progress
BUCKLEY-GREENFIELD HEALTHCARE CTR	GREENFIELD	Nursing Facility	Biweekly, 50%	11/12 - 11/26	66%	In Compliance
BURGOYNE REST HOME	BOSTON	Rest Home	In Progress	In Progress	In Progress	In Progress
CALDWELL HOME - EXTENDED CARE	FITCHBURG	Rest Home	Biweekly, 50%	11/12 - 11/26	100%	In Compliance
CAMBRIDGE REHAB & NURSING CTR	CAMBRIDGE	Nursing Facility	Weekly, 90%	11/19 - 11/26	100%	In Compliance
CAMPION HEALTH & WELLNESS, INC	WESTON	Nursing Facility and Rest Home	In Compliance	In Compliance	95%	In Compliance
CAPE HERITAGE REHAB & HLTH CARE CTR	SANDWICH	Nursing Facility	Weekly, 90%	11/19 - 11/26	100%	In Compliance
APE REGENCY REHAB & HLTH CARE CTR	BARNSTABLE	Nursing Facility	Weekly, 90%	11/19 - 11/26	100%	In Compliance
CAPE WINDS REST HOME OF SANDWICH	SANDWICH	Rest Home	In Compliance	In Compliance	50%	In Compliance
CAPE WINDS RH OF HYANNIS	BARNSTABLE	Rest Home	Biweekly, 50%	11/12 - 11/26	100%	In Compliance
CARDIGAN NURSING & REHABILITATION	SCITUATE	Nursing Facility	Biweekly, 50%	11/12 - 11/26	60%	In Compliance

Facility Name	City/Town	Facility Type	Test Regimen	Testing Period	Percent of Staff Tested	Current Staff Testing Compliance
CARE ONE AT BROOKLINE	BROOKLINE	Nursing Facility	Biweekly, 50%	11/12 - 11/26	73%	In Compliance
CARE ONE AT CONCORD	CONCORD	Nursing Facility	Biweekly, 50%	11/12 - 11/26	54%	In Compliance
CARE ONE AT ESSEX PARK	BEVERLY	Nursing Facility	Biweekly, 50%	11/12 - 11/26	100%	In Compliance
CARE ONE AT HOLYOKE	HOLYOKE	Nursing Facility	Weekly, 90%	11/19 - 11/26	100%	In Compliance
CARE ONE AT LEXINGTON	LEXINGTON	Nursing Facility	Biweekly, 50%	11/12 - 11/26	46%	Not In Compliance
CARE ONE AT LOWELL	LOWELL	Nursing Facility	Biweekly, 50%	11/12 - 11/26	100%	In Compliance
CARE ONE AT MILLBURY	MILLBURY	Nursing Facility	Weekly, 90%	11/12 - 11/26	100%	In Compliance
CARE ONE AT NEW BEDFORD	NEW BEDFORD	Nursing Facility	Weekly, 90%	11/19 - 11/26	94%	In Compliance
CARE ONE AT NEWTON	NEWTON	Nursing Facility	Not In Compliance (Incomplete Reporting)	Not In Compliance (Incomplete Reporting)	0%	Not In Compliance (Incomplete Reporting)
CARE ONE AT NORTHAMPTON	NORTHAMPTON	Nursing Facility	Biweekly, 50%	11/12 - 11/26	53%	In Compliance
CARE ONE AT PEABODY	PEABODY	Nursing Facility	Weekly, 90%	11/19 - 11/26	100%	In Compliance
CARE ONE AT RANDOLPH	RANDOLPH	Nursing Facility	Weekly, 90%	11/19 - 11/26	100%	In Compliance
CARE ONE AT REDSTONE	EAST LONGMEADOW	Nursing Facility	Weekly, 90%	11/19 - 11/26	100%	In Compliance
CARE ONE AT WEYMOUTH	WEYMOUTH	Nursing Facility	Weekly, 90%	11/19 - 11/26	100%	In Compliance
CARE ONE AT WILMINGTON	WILMINGTON	Nursing Facility	Biweekly, 50%	11/12 - 11/26	100%	In Compliance
CARLETON-WILLARD VILLAGE RETIREMENT & NURSING CTR	BEDFORD	Nursing Facility and Rest Home	Weekly, 90%	11/19 - 11/26	95%	In Compliance
CARLYLE HOUSE	FRAMINGHAM	Nursing Facility	Weekly, 90%	11/19 - 11/26	52%	Not In Compliance
CARVALHO GROVE HEALTH AND REHABILITATION CENTER	FALL RIVER	Nursing Facility	Weekly, 90%	11/19 - 11/26	100%	In Compliance
CASA DE RAMANA REHABILITATION CENTER	FRAMINGHAM	Nursing Facility	In Progress	In Progress	In Progress	In Progress
CATHOLIC MEMORIAL HOME	FALL RIVER	Nursing Facility	Weekly, 90%	11/19 - 11/26	95%	In Compliance
CEDAR VIEW REHAB & HEALTHCARE CTR	METHUEN	Nursing Facility	Weekly, 90%	11/19 - 11/26	100%	In Compliance
CEDARWOOD GARDENS	FRANKLIN	Nursing Facility	Weekly, 90%	11/19 - 11/26	100%	In Compliance
CENTER FOR EXTENDED CARE AT AMHERST	AMHERST	Nursing Facility	Weekly, 90%	11/19 - 11/26	100%	In Compliance
CHAPIN CENTER	SPRINGFIELD	Nursing Facility	Weekly, 90%	11/19 - 11/26	100%	In Compliance



Facility Name	City/Town	Facility Type	Test Regimen	Testing Period	Percent of Staff Tested	Current Staff Testing Compliance
CHARLENE MANOR EXT. CARE FAC.	GREENFIELD	Nursing Facility	In Progress	In Progress	In Progress	In Progress
CHARLTON MANOR RH, INC.	CHARLTON	Rest Home	Weekly, 90%	11/19 - 11/26	100%	In Compliance
CHESTNUT HILL OF EAST LONGMEADOW	EAST LONGMEADOW	Nursing Facility	Weekly, 90%	11/19 - 11/26	100%	In Compliance
CHESTNUT WOODS REHAB & HEALTHCARE CTR	SAUGUS	Nursing Facility	Weekly, 90%	11/19 - 11/26	100%	In Compliance
CHETWYNDE HEALTHCARE	NEWTON	Nursing Facility	Biweekly, 50%	11/12 - 11/26	100%	In Compliance
CHICOPEE REHABILITATION AND NURSING CENTER	CHICOPEE	Nursing Facility	Weekly, 90%	11/19 - 11/26	88%	Not In Compliance
CHILTON HOUSE REST HOME	PLYMOUTH	Rest Home	Not In Compliance (Incomplete Reporting)	Not In Compliance (Incomplete Reporting)	0%	Not In Compliance (Incomplete Reporting)
CHRISTOPHER HOUSE OF WORCESTER	WORCESTER	Nursing Facility	Weekly, 90%	11/19 - 11/26	99%	In Compliance
CLIFTON REHABILITATIVE NURG. CTR	SOMERSET	Nursing Facility	Weekly, 90%	11/19 - 11/26	100%	In Compliance
COLEMAN HOUSE	NORTHBOROUGH	Nursing Facility	Biweekly, 50%	11/12 - 11/26	100%	In Compliance
COLONY CENTER HEALTH & REHAB	ABINGTON	Nursing Facility	Biweekly, 50%	11/12 - 11/26	99%	In Compliance
CONTINUING CARE II AT BROOKSBY VILLAGE	PEABODY	Nursing Facility	Weekly, 90%	11/19 - 11/26	100%	In Compliance
COPLEY AT STOUGHTON NURG.CARE CTR	STOUGHTON	Nursing Facility	Biweekly, 50%	11/12 - 11/26	51%	In Compliance
COUNTRY CENTER FOR HEALTH & REHAB	NEWBURYPORT	Nursing Facility	Weekly, 90%	11/19 - 11/26	100%	In Compliance
COUNTRY GARDENS HEALTH & REHAB CENTER	SWANSEA	Nursing Facility	Weekly, 90%	11/19 - 11/26	84%	Not In Compliance
COUNTRYSIDE HEALTH CARE OF MILFORD	MILFORD	Nursing Facility	Weekly, 90%	11/19 - 11/26	97%	In Compliance
COURTYARD NURSING CARE CENTER	MEDFORD	Nursing Facility	Biweekly, 50%	11/12 - 11/26	59%	In Compliance
CRANEVILLE PLACE AT DALTON	DALTON	Nursing Facility	Weekly, 90%	11/19 - 11/26	100%	In Compliance
CRESCENT MANOR REST HOME	GRAFTON	Rest Home	Biweekly, 50%	11/12 - 11/26	71%	In Compliance
CUSHING MANOR COMM.SUPP.FAC.,INC.	BOSTON	Rest Home	Biweekly, 50%	11/12 - 11/26	100%	In Compliance
DAGGETT-CRANDALL NEWCOMB HOME	NORTON	Rest Home	In Progress	In Progress	In Progress	In Progress

Facility Name	City/Town	Facility Type	Test Regimen	Testing Period	Percent of Staff Tested	Current Staff Testing Compliance
DALTON REST HOME	WORCESTER	Rest Home	Not In Compliance (Incomplete Reporting)	Not In Compliance (Incomplete Reporting)	0%	Not In Compliance (Incomplete Reporting)
DARTMOUTH MANOR REST HOME	DARTMOUTH	Rest Home	In Compliance	In Compliance	56%	In Compliance
DAUGHTERS OF ST. PAUL RESIDENTIAL CARE FACILITY	JAMAICA PLAIN	Rest Home	Biweekly, 50%	11/12 - 11/26	97%	In Compliance
DAVENPORT MEMORIAL HOME	MALDEN	Rest Home	Biweekly, 50%	11/12 - 11/26	50%	In Compliance
DAY BROOK VILLAGE SENIOR LIVING	HOLYOKE	Nursing Facility	Weekly, 90%	11/19 - 11/26	95%	In Compliance
DEDHAM HEALTHCARE	DEDHAM	Nursing Facility	Biweekly, 50%	11/12 - 11/26	58%	In Compliance
DEN-MAR HEALTH AND REHABILITATION CENTER	ROCKPORT	Nursing Facility	Weekly, 90%	11/19 - 11/26	100%	In Compliance
DEXTER HOUSE HEALTHCARE	MALDEN	Nursing Facility	Weekly, 90%	11/19 - 11/26	94%	In Compliance
DODGE PARK REST HOME	WORCESTER	Rest Home	Weekly, 90%	11/19 - 11/26	100%	In Compliance
DONNA KAY REST HOME	WORCESTER	Rest Home	In Progress	In Progress	64%	In Progress
DWYER HOME	WEYMOUTH	Nursing Facility	Biweekly, 50%	11/12 - 11/26	55%	In Compliance
D'YOUVILLE SENIOR CARE	LOWELL	Nursing Facility	Weekly, 90%	11/19 - 11/26	91%	In Compliance
EAST LONGMEADOW SKILLED NURSING CENTER	EAST LONGMEADOW	Nursing Facility	Weekly, 90%	11/19 - 11/26	100%	In Compliance
EASTPOINTE REHAB CENTER	CHELSEA	Nursing Facility	Weekly, 90%	11/19 - 11/26	100%	In Compliance
ELAINE CENTER AT HADLEY	HADLEY	Nursing Facility	Weekly, 90%	11/19 - 11/26	100%	In Compliance
ELIOT CENTER FOR HEALTH & REHABILITATION	NATICK	Nursing Facility	Weekly, 90%	11/19 - 11/26	100%	In Compliance
ELIZABETH CATHERINE REST HOME	WEYMOUTH	Rest Home	Biweekly, 50%	11/12 - 11/26	50%	In Compliance
ELIZABETH SETON	WELLESLEY	Nursing Facility	Weekly, 90%	11/19 - 11/26	100%	In Compliance
ELLEN RICE REST HOME	SPRINGFIELD	Rest Home	Not In Compliance (Incomplete Reporting)	Not In Compliance (Incomplete Reporting)	0%	Not In Compliance (Incomplete Reporting)
ELLIS NURSING HOME (THE)	NORWOOD	Nursing Facility	Weekly, 90%	11/19 - 11/26	100%	In Compliance
FAIRHAVEN HEALTHCARE CENTER	LOWELL	Nursing Facility	In Progress	In Progress	In Progress	In Progress



Facility Name	City/Town	Facility Type	Test Regimen	Testing Period	Percent of Staff Tested	Current Staff Testing Compliance
FAIRMOUNT REST HOME	HYDE PARK	Rest Home	Biweekly, 50%	11/12 - 11/26	100%	In Compliance
FAIRVIEW COMMONS NURSING & REHABILITATION CENTER	GREAT BARRINGTON	Nursing Facility	Weekly, 90%	11/19 - 11/26	100%	In Compliance
FALL RIVER HEALTHCARE	FALL RIVER	Nursing Facility	Weekly, 90%	11/19 - 11/26	93%	In Compliance
FALL RIVER JEWISH HOME, INC	FALL RIVER	Nursing Facility	Weekly, 90%	11/19 - 11/26	89%	Not In Compliance
FARREN CARE CENTER	MONTAGUE	Nursing Facility	Biweekly, 50%	11/12 - 11/26	61%	In Compliance
FITCH HOME, INC. (THE)	MELROSE	Rest Home	Biweekly, 50%	11/12 - 11/26	56%	In Compliance
FITCHBURG HEALTHCARE	FITCHBURG	Nursing Facility	Biweekly, 50%	11/12 - 11/26	100%	In Compliance
FITCHBURG REHABILITATION AND NURSING CENTER	FITCHBURG	Nursing Facility	Weekly, 90%	11/19 - 11/26	99%	In Compliance
FOREMOST AT SHARON	SHARON	Nursing Facility	Weekly, 90%	11/19 - 11/26	100%	In Compliance
FULLER HOUSE OF STONEHAM REST HOME	STONEHAM	Rest Home	Biweekly, 50%	11/12 - 11/26	67%	In Compliance
GARDEN PLACE HEALTHCARE	ATTLEBORO	Nursing Facility	Biweekly, 50%	11/12 - 11/26	53%	In Compliance
GARDNER REHABILITATION AND NURSING CENTER	GARDNER	Nursing Facility	Biweekly, 50%	11/12 - 11/26	100%	In Compliance
GERMAN CENTER FOR EXTENDED CARE	BOSTON	Nursing Facility	Weekly, 90%	11/19 - 11/26	100%	In Compliance
GLEN RIDGE NURSING CARE CENTER	MEDFORD	Nursing Facility	Weekly, 90%	11/19 - 11/26	97%	In Compliance
GLOUCESTER HEALTHCARE	GLOUCESTER	Nursing Facility	Biweekly, 50%	11/12 - 11/26	74%	In Compliance
GOVERNORS CENTER	WESTFIELD	Nursing Facility	Biweekly, 50%	11/12 - 11/26	90%	In Compliance
GREENWOOD NURSING & REHABILITATION CENTER	WAKEFIELD	Nursing Facility	Not In Compliance (Incomplete Reporting)	Not In Compliance (Incomplete Reporting)	0%	Not In Compliance (Incomplete Reporting)
GUARDIAN CENTER (THE)	BROCKTON	Nursing Facility	Weekly, 90%	11/19 - 11/26	100%	In Compliance
HALCYON HOUSE	METHUEN	Rest Home	In Progress	In Progress	In Progress	In Progress
HALE-BARNARD CORPORATION	BOSTON	Rest Home	Not In Compliance (Incomplete Reporting)	Not In Compliance (Incomplete Reporting)	0%	Not In Compliance (Incomplete Reporting)
HANCOCK PARK REHABILITATION AND NURSING CENTER	QUINCY	Nursing Facility	Weekly, 90%	11/19 - 11/26	100%	In Compliance

Facility Name	City/Town	Facility Type	Test Regimen	Testing Period	Percent of Staff Tested	Current Staff Testing Compliance
HANNAH B G SHAW HOME FOR THE AGED	MIDDLEBOROUGH	Nursing Facility and Rest Home	Weekly, 90%	11/19 - 11/26	100%	In Compliance
HANNAH DUSTON HEALTHCARE CENTER	HAVERHILL	Nursing Facility	Weekly, 90%	11/19 - 11/26	93%	In Compliance
HARBOR HOUSE NURSING & REHABILITATION CENTER	HINGHAM	Nursing Facility	Weekly, 90%	11/19 - 11/26	98%	In Compliance
HATHAWAY MANOR EXTENDED CARE	NEW BEDFORD	Nursing Facility	Weekly, 90%	11/19 - 11/26	100%	In Compliance
HATHORNE HILL	DANVERS	Nursing Facility	Weekly, 90%	11/19 - 11/26	100%	In Compliance
HAVENWOOD REST HOME	NEW BEDFORD	Rest Home	Weekly, 90%	11/19 - 11/26	100%	In Compliance
HEATHWOOD HEALTHCARE	NEWTON	Nursing Facility	Biweekly, 50%	11/12 - 11/26	76%	In Compliance
HELLENIC NURSING & REHABILITATION CENTER	CANTON	Nursing Facility	Weekly, 90%	11/19 - 11/26	100%	In Compliance
HERITAGE HALL EAST	AGAWAM	Nursing Facility	Not In Compliance (Incomplete Reporting)	Not In Compliance (Incomplete Reporting)	0%	Not In Compliance (Incomplete Reporting)
HERITAGE HALL NORTH	AGAWAM	Nursing Facility	Weekly, 90%	11/19 - 11/26	100%	In Compliance
HERITAGE HALL SOUTH	AGAWAM	Nursing Facility	In Progress	In Progress	In Progress	In Progress
HERITAGE HALL WEST	AGAWAM	Nursing Facility	Weekly, 90%	11/19 - 11/26	100%	In Compliance
HERMITAGE HEALTHCARE (THE)	WORCESTER	Nursing Facility	Biweekly, 50%	11/12 - 11/26	59%	In Compliance
HIGHLANDS, THE	FITCHBURG	Nursing Facility	Biweekly, 50%	11/12 - 11/26	68%	In Compliance
HIGHVIEW OF NORTHAMPTON	NORTHAMPTON	Nursing Facility	Biweekly, 50%	11/12 - 11/26	100%	In Compliance
HILLCREST COMMONS NURSING & REHABILITATION CENTER	PITTSFIELD	Nursing Facility	Weekly, 90%	11/19 - 11/26	98%	In Compliance
HILLSIDE REST HOME	AMESBURY	Rest Home	Not In Compliance (Incomplete Reporting)	Not In Compliance (Incomplete Reporting)	0%	Not In Compliance (Incomplete Reporting)
HOLDEN REHABILITATION & NURSING CENTER	HOLDEN	Nursing Facility	Weekly, 90%	11/19 - 11/26	100%	In Compliance
HOLY TRINITY EASTERN ORTHODOX N & R CENTER	WORCESTER	Nursing Facility	Not In Compliance (Incomplete Reporting)	Not In Compliance (Incomplete Reporting)	0%	Not In Compliance (Incomplete Reporting)

Facility Name	City/Town	Facility Type	Test Regimen	Testing Period	Percent of Staff Tested	Current Staff Testing Compliance
HOLYOKE HEALTHCARE CENTER	HOLYOKE	Nursing Facility	Biweekly, 50%	11/12 - 11/26	78%	In Compliance
HOME FOR AGED WOMEN-BROOKHOUSE	SALEM	Rest Home	Not In Compliance (Incomplete Reporting)	Not In Compliance (Incomplete Reporting)	0%	Not In Compliance (Incomplete Reporting)
HOMESTEAD HALL	WORCESTER	Rest Home	Biweekly, 50%	11/12 - 11/26	51%	In Compliance
HUNT NURSING & REHAB CENTER	DANVERS	Nursing Facility	Weekly, 90%	11/19 - 11/26	100%	In Compliance
IVY HILL COURT, INC	HAVERHILL	Rest Home	Weekly, 90%	11/19 - 11/26	45%	Not In Compliance
JEFFREY & SUSAN BRUDNICK CENTER FOR LIVING	PEABODY	Nursing Facility	Weekly, 90%	11/19 - 11/26	99%	In Compliance
JESMOND NURSING HOME	NAHANT	Nursing Facility	Biweekly, 50%	11/12 - 11/26	100%	In Compliance
JEWISH HEALTHCARE CENTER	WORCESTER	Nursing Facility	Weekly, 90%	11/19 - 11/26	99%	In Compliance
JML CARE CENTER INC	FALMOUTH	Nursing Facility	Weekly, 90%	11/19 - 11/26	100%	In Compliance
JOHN ADAMS HEALTHCARE CENTER	QUINCY	Nursing Facility	Biweekly, 50%	11/12 - 11/26	58%	In Compliance
JOHN SCOTT HOUSE NURSING & REHABILITATION CENTER	BRAINTREE	Nursing Facility	Biweekly, 50%	11/12 - 11/26	99%	In Compliance
JULIAN J LEVITT FAMILY NURSING HOME	LONGMEADOW	Nursing Facility	Weekly, 90%	11/19 - 11/26	100%	In Compliance
KATZMAN FAMILY CENTER FOR LIVING	CHELSEA	Nursing Facility	Weekly, 90%	11/19 - 11/26	99%	In Compliance
KEYSTONE CENTER	LEOMINSTER	Nursing Facility	Weekly, 90%	11/19 - 11/26	100%	In Compliance
KIMBALL FARMS NURSING CARE CENTER	LENOX	Nursing Facility	Weekly, 90%	11/19 - 11/26	100%	In Compliance
KNOLLWOOD NURSING CENTER	WORCESTER	Nursing Facility	In Progress	In Progress	In Progress	In Progress
LABELLE'S REST HOME	SHELBURNE	Rest Home	In Progress	In Progress	In Progress	In Progress
LAFAYETTE REHABILITATION & SKILLED NURSING FACILITY	MARBLEHEAD	Nursing Facility	Weekly, 90%	11/19 - 11/26	99%	In Compliance
LAKEVIEW HOUSE SKLD NRSG AND RESIDENTIAL CARE FAC	HAVERHILL	Nursing Facility and Rest Home	Weekly, 90%	11/19 - 11/26	100%	In Compliance
LANESSA EXTENDED CARE	WEBSTER	Nursing Facility	Weekly, 90%	11/19 - 11/26	100%	In Compliance
LATHROP HOME	NORTHAMPTON	Rest Home	Biweekly, 50%	11/12 - 11/26	53%	In Compliance
LAUREL RIDGE REHAB AND SKILLED CARE CENTER	BOSTON	Nursing Facility	Weekly, 90%	11/19 - 11/26	100%	In Compliance



Facility Name	City/Town	Facility Type	Test Regimen	Testing Period	Percent of Staff Tested	Current Staff Testing Compliance
LEDGEWOOD REHABILITATION & SKILLED NURSING CENTER	BEVERLY	Nursing Facility	Weekly, 90%	11/19 - 11/26	100%	In Compliance
LEE HEALTHCARE	LEE	Nursing Facility	Weekly, 90%	11/19 - 11/26	100%	In Compliance
LELAND HOME	WALTHAM	Rest Home	Not In Compliance (Incomplete Reporting)	Not In Compliance (Incomplete Reporting)	0%	Not In Compliance (Incomplete Reporting)
LEONARD FLORENCE CENTER FOR LIVING	CHELSEA	Nursing Facility	Weekly, 90%	11/19 - 11/26	98%	In Compliance
LIBERTY COMMONS	CHATHAM	Nursing Facility	In Progress	In Progress	53%	In Progress
LIFE CARE CENTER OF ACTON	ACTON	Nursing Facility	Weekly, 90%	11/19 - 11/26	100%	In Compliance
LIFE CARE CENTER OF ATTLEBORO	ATTLEBORO	Nursing Facility	Weekly, 90%	11/19 - 11/26	99%	In Compliance
LIFE CARE CENTER OF AUBURN	AUBURN	Nursing Facility	Not In Compliance (Incomplete Reporting)	Not In Compliance (Incomplete Reporting)	0%	Not In Compliance (Incomplete Reporting)
LIFE CARE CENTER OF LEOMINSTER	LEOMINSTER	Nursing Facility	Biweekly, 50%	11/12 - 11/26	61%	In Compliance
LIFE CARE CENTER OF MERRIMACK VALLEY	BILLERICA	Nursing Facility	In Progress	In Progress	96%	In Progress
LIFE CARE CENTER OF NASHOBA VALLEY	LITTLETON	Nursing Facility	Weekly, 90%	11/19 - 11/26	100%	In Compliance
LIFE CARE CENTER OF PLYMOUTH	PLYMOUTH	Nursing Facility	Weekly, 90%	11/19 - 11/26	91%	In Compliance
LIFE CARE CENTER OF RAYNHAM	RAYNHAM	Nursing Facility	Weekly, 90%	11/19 - 11/26	100%	In Compliance
LIFE CARE CENTER OF STONEHAM	STONEHAM	Nursing Facility	In Progress	In Progress	In Progress	In Progress
LIFE CARE CENTER OF THE NORTH SHORE	LYNN	Nursing Facility	Weekly, 90%	11/19 - 11/26	93%	In Compliance
LIFE CARE CENTER OF THE SOUTH SHORE	SCITUATE	Nursing Facility	Not In Compliance (Incomplete Reporting)	Not In Compliance (Incomplete Reporting)	0%	Not In Compliance (Incomplete Reporting)
LIFE CARE CENTER OF WEST BRIDGEWATER	WEST BRIDGEWATER	Nursing Facility	Weekly, 90%	11/19 - 11/26	88%	Not In Compliance
LIFE CARE CENTER OF WILBRAHAM	WILBRAHAM	Nursing Facility	Weekly, 90%	11/19 - 11/26	100%	In Compliance
LIGHTHOUSE NURSING CARE CENTER	REVERE	Nursing Facility	Biweekly, 50%	11/12 - 11/26	86%	In Compliance
LINCOLN HILL MANOR	SPENCER	Rest Home	Weekly, 90%	11/19 - 11/26	100%	In Compliance
LINDA MANOR EXTENDED CARE FACILITY	NORTHAMPTION	Nursing Facility	Biweekly, 50%	11/12 - 11/26	100%	In Compliance

Facility Name	City/Town	Facility Type	Test Regimen	Testing Period	Percent of Staff Tested	Current Staff Testing Compliance
LINDEN PONDS	HINGHAM	Nursing Facility and Rest Home	Weekly, 90%	11/19 - 11/26	100%	In Compliance
LONGMEADOW OF TAUNTON	TAUNTON	Nursing Facility	Weekly, 90%	11/19 - 11/26	100%	In Compliance
OOMIS LAKESIDE AT REEDS LANDING	SPRINGFIELD	Nursing Facility	Weekly, 90%	11/19 - 11/26	100%	In Compliance
UTHERAN REHABILITATION & SKILLED ARE CENTER	WORCESTER	Nursing Facility and Rest Home	Weekly, 90%	11/19 - 11/26	96%	In Compliance
YDIA TAFT HOUSE	UXBRIDGE	Nursing Facility	Weekly, 90%	11/19 - 11/26	100%	In Compliance
YNN HOME FOR ELDERLY PERSONS	LYNN	Rest Home	Weekly, 90%	11/19 - 11/26	97%	In Compliance
YNN SHORE REST HOME	LYNN	Rest Home	Weekly, 90%	11/19 - 11/26	100%	In Compliance
1 I NURSING & RESTORATIVE CENTER	LAWRENCE	Nursing Facility	Weekly, 90%	11/19 - 11/26	100%	In Compliance
ADONNA MANOR NURSING HOME	NORTH ATTLEBORO	Nursing Facility	Weekly, 90%	11/19 - 11/26	94%	In Compliance
MAPLES REHABILITATION & NURSING ENTER	WRENTHAM	Nursing Facility	Biweekly, 50%	11/12 - 11/26	97%	In Compliance
IAPLEWOOD REHAB AND NURSING	AMESBURY	Nursing Facility	Weekly, 90%	11/19 - 11/26	100%	In Compliance
MARIAN MANOR	BOSTON	Nursing Facility and Rest Home	In Progress	In Progress	59%	In Progress
MARIAN MANOR OF TAUNTON	TAUNTON	Nursing Facility	Weekly, 90%	11/19 - 11/26	100%	In Compliance
IARILLAC RESIDENCE	WELLESLEY	Rest Home	Biweekly, 50%	11/12 - 11/26	100%	In Compliance
NARISTHILL NURSING & REHABILITATION ENTER	WALTHAM	Nursing Facility	Biweekly, 50%	11/12 - 11/26	91%	In Compliance
NARLBOROUGH HILLS REHABILITATION &	MARLBOROUGH	Nursing Facility	Weekly, 90%	11/19 - 11/26	100%	In Compliance
MARY ANN MORSE NURSING & EHABILITATION	NATICK	Nursing Facility	Weekly, 90%	11/19 - 11/26	95%	In Compliance
MARY'S MEADOW AT PROVIDENCE PLACE	HOLYOKE	Nursing Facility	Weekly, 90%	11/19 - 11/26	92%	In Compliance
ASCONOMET HEALTHCARE CENTER	TOPSFIELD	Nursing Facility	Weekly, 90%	11/12 - 11/26	100%	In Compliance
NATTAPAN HEALTH & REHABILITATION ENTER	BOSTON	Nursing Facility	Weekly, 90%	11/19 - 11/26	100%	In Compliance
MAYFLOWER PLACE NURSING & REHABILITATION CENTER	YARMOUTH	Nursing Facility	Biweekly, 50%	11/12 - 11/26	91%	In Compliance

Facility Name	City/Town	Facility Type	Test Regimen	Testing Period	Percent of Staff Tested	Current Staff Testing Compliance
MEADOW GREEN NURSING AND REHABILITATION CENTER	WALTHAM	Nursing Facility	Weekly, 90%	11/19 - 11/26	94%	In Compliance
MEADOWS OF CENTRAL MASSACHUSETTS (THE)	LEICESTER	Nursing Facility	In Progress	In Progress	65%	In Progress
MEDFORD REHABILITATION AND NURSING CENTER	MEDFORD	Nursing Facility	Weekly, 90%	11/19 - 11/26	91%	In Compliance
MEDWAY COUNTRY MANOR SKILLED NURSING & REHABILITATION	MEDWAY	Nursing Facility	Weekly, 90%	11/19 - 11/26	97%	In Compliance
MELROSE HEALTHCARE	MELROSE	Nursing Facility	Biweekly, 50%	11/12 - 11/26	58%	In Compliance
MERRIMACK VALLEY HEALTH CENTER	AMESBURY	Nursing Facility	Biweekly, 50%	11/12 - 11/26	100%	In Compliance
MILFORD CENTER	MILFORD	Nursing Facility	Not In Compliance (Incomplete Reporting)	Not In Compliance (Incomplete Reporting)	0%	Not In Compliance (Incomplete Reporting)
MILL POND REST HOME	ASHLAND	Rest Home	Biweekly, 50%	11/12 - 11/26	54%	In Compliance
MONT MARIE REHABILITATION & HEALTHCARE CENTER	HOLYOKE	Nursing Facility	Weekly, 90%	11/19 - 11/26	100%	In Compliance
MOUNT CARMEL CARE CENTER	LENOX	Nursing Facility	Biweekly, 50%	11/12 - 11/26	36%	Not In Compliance
MOUNT IDA REST HOME	NEWTON	Rest Home	Weekly, 90%	11/12 - 11/26	100%	In Compliance
MOUNT SAINT VINCENT CARE CENTER	HOLYOKE	Nursing Facility	Weekly, 90%	11/12 - 11/26	96%	In Compliance
MT GREYLOCK EXTENDED CARE FACILITY	PITTSFIELD	Nursing Facility	Weekly, 90%	11/19 - 11/26	100%	In Compliance
MT. PLEASANT HOME	BOSTON	Rest Home	Biweekly, 50%	11/12 - 11/26	83%	In Compliance
NEMASKET HEALTHCARE CENTER	MIDDLEBOROUGH	Nursing Facility	Weekly, 90%	11/19 - 11/26	100%	In Compliance
NEVILLE CENTER AT FRESH POND FOR NURSING & REHAB	CAMBRIDGE	Nursing Facility	Biweekly, 50%	11/12 - 11/26	59%	In Compliance
NEVINS NURSING & REHABILITATION CENTER	METHUEN	Nursing Facility	Weekly, 90%	11/19 - 11/26	100%	In Compliance
NEW BEDFORD JEWISH CONVALESCENT HOME, INC	NEW BEDFORD	Nursing Facility	Weekly, 90%	11/19 - 11/26	100%	In Compliance
NEW ENGLAND HOMES FOR THE DEAF, INC	DANVERS	Nursing Facility and Rest Home	Weekly, 90%	11/19 - 11/26	96%	In Compliance

Facility Name	City/Town	Facility Type	Test Regimen	Testing Period	Percent of Staff Tested	Current Staff Testing Compliance
NEW ENGLAND PEDIATRIC CARE	BILLERICA	Nursing Facility	Weekly, 90%	11/19 - 11/26	100%	In Compliance
NEWBURYPORT SOCIETY - OF AGED MEN	NEWBURYPORT	Rest Home	Biweekly, 50%	11/12 - 11/26	55%	In Compliance
NEWTON WELLESLEY CENTER FOR ALZHEIMER'S CARE	WELLESLEY	Nursing Facility	Biweekly, 50%	11/12 - 11/26	70%	In Compliance
NORTH ADAMS COMMONS NURSING & REHABILITATION CENTER	NORTH ADAMS	Nursing Facility	Weekly, 90%	11/19 - 11/26	100%	In Compliance
NORTH END REHABILITATION AND HEALTHCARE CENTER	BOSTON	Nursing Facility	Weekly, 90%	11/19 - 11/26	100%	In Compliance
NORTHWOOD REHABILITATION & HEALTHCARE CENTER	LOWELL	Nursing Facility	Weekly, 90%	11/19 - 11/26	98%	In Compliance
NORWOOD HEALTHCARE	NORWOOD	Nursing Facility	Biweekly, 50%	11/12 - 11/26	55%	In Compliance
NOTRE DAME LONG TERM CARE CENTER	WORCESTER	Nursing Facility	Weekly, 90%	11/19 - 11/26	89%	In Compliance
OAK KNOLL HEALTHCARE CENTER	FRAMINGHAM	Nursing Facility	Weekly, 90%	11/19 - 11/26	100%	In Compliance
OAKDALE REHABILITATION & SKILLED NURSING CENTER	WEST BOYLSTON	Nursing Facility	Weekly, 90%	11/19 - 11/26	98%	In Compliance
OAKHILL HEALTHCARE	MIDDLEBOROUGH	Nursing Facility	Biweekly, 50%	11/12 - 11/26	51%	In Compliance
OAKS, THE	NEW BEDFORD	Nursing Facility	Weekly, 90%	11/19 - 11/26	100%	In Compliance
OASIS AT DODGE PARK	WORCESTER	Rest Home	Weekly, 90%	11/19 - 11/26	100%	In Compliance
ODD FELLOWS HOME OF MASSACHUSETTS	WORCESTER	Nursing Facility	Weekly, 90%	11/19 - 11/26	100%	In Compliance
OOSTERMAN'S MELROSE REST HOME, INC	MELROSE	Rest Home	Not In Compliance (Incomplete Reporting)	Not In Compliance (Incomplete Reporting)	0%	Not In Compliance (Incomplete Reporting)
OUR ISLAND HOME	NANTUCKET	Nursing Facility	Weekly, 90%	11/19 - 11/26	90%	In Compliance
OUR LADYS HAVEN OF FAIRHAVEN INC	FAIRHAVEN	Nursing Facility	Weekly, 90%	11/19 - 11/26	100%	In Compliance
OVERLOOK MASONIC HEALTH CENTER	CHARLTON	Nursing Facility and Rest Home	Weekly, 90%	11/19 - 11/26	100%	In Compliance
OXFORD REHABILITATION & HEALTH CARE CENTER, THE	HAVERHILL	Nursing Facility	Weekly, 90%	11/19 - 11/26	100%	In Compliance
PALM SKILLED NRSING CR & CTR FOR REHAB EXCELLENCE	CHELMSFORD	Nursing Facility	Weekly, 90%	11/19 - 11/26	90%	In Compliance

Facility Name	City/Town	Facility Type	Test Regimen	Testing Period	Percent of Staff Tested	Current Staff Testing Compliance
PALMER HEALTHCARE CENTER	PALMER	Nursing Facility	Weekly, 90%	11/19 - 11/26	100%	In Compliance
PARK AVENUE HEALTH CENTER	ARLINGTON	Nursing Facility	Biweekly, 50%	11/12 - 11/26	76%	In Compliance
PARK PLACE REHABILITATION & SKILLED CARE CENTER	BOSTON	Nursing Facility	Biweekly, 50%	11/12 - 11/26	64%	In Compliance
PARKWAY HEALTH AND REHABILITATION CENTER	BOSTON	Nursing Facility	Weekly, 90%	11/19 - 11/26	100%	In Compliance
PARSONS HILL REHABILITATION & HEALTH CARE CENTER	WORCESTER	Nursing Facility	Weekly, 90%	11/19 - 11/26	100%	In Compliance
PAVILION , THE	BARNSTABLE	Nursing Facility	Biweekly, 50%	11/12 - 11/26	66%	In Compliance
PENACOOK PLACE, INC	HAVERHILL	Nursing Facility	Weekly, 90%	11/19 - 11/26	100%	In Compliance
PENNY LANE	FITCHBURG	Rest Home	In Progress	In Progress	In Progress	In Progress
PETTEE HOUSE	NEWTON	Rest Home	Biweekly, 50%	11/12 - 11/26	75%	In Compliance
PHILLIPS MANOR NURSING HOME	LYNN	Nursing Facility	Biweekly, 50%	11/12 - 11/26	92%	In Compliance
PILGRIM REHABILITATION & SKILLED NURSING CENTER	PEABODY	Nursing Facility	Weekly, 90%	11/19 - 11/26	98%	In Compliance
PINE KNOLL NURSING CENTER	LEXINGTON	Nursing Facility	Biweekly, 50%	11/12 - 11/26	100%	In Compliance
PLEASANT ACRES REST HOME LLC	WORCESTER	Rest Home	Biweekly, 50%	11/12 - 11/26	56%	In Compliance
PLEASANT BAY OF BREWSTER REHAB CENTER	BREWSTER	Nursing Facility	Biweekly, 50%	11/12 - 11/26	69%	In Compliance
PLEASANT STREET REST HOME	ATTLEBORO	Rest Home	Not In Compliance (Incomplete Reporting)	Not In Compliance (Incomplete Reporting)	0%	Not In Compliance (Incomplete Reporting)
PLYMOUTH HARBORSIDE HEALTHCARE	PLYMOUTH	Nursing Facility	Biweekly, 50%	11/12 - 11/26	94%	In Compliance
PLYMOUTH REHABILITATION & HEALTH CARE CENTER	PLYMOUTH	Nursing Facility	Weekly, 90%	11/19 - 11/26	100%	In Compliance
POET'S SEAT HEALTH CARE CENTER	GREENFIELD	Nursing Facility	Biweekly, 50%	11/12 - 11/26	63%	In Compliance
POND HOME	WRENTHAM	Nursing Facility and Rest Home	Biweekly, 50%	11/12 - 11/26	50%	In Compliance
POPE NURSING HOME	WEYMOUTH	Nursing Facility	In Progress	In Progress	31%	In Progress
PORT HEALTHCARE CENTER	NEWBURYPORT	Nursing Facility	Weekly, 90%	11/19 - 11/26	100%	In Compliance



Facility Name	City/Town	Facility Type	Test Regimen	Testing Period	Percent of Staff Tested	Current Staff Testing Compliance
PRESCOTT HOUSE	NORTH ANDOVER	Nursing Facility	Weekly, 90%	11/19 - 11/26	99%	In Compliance
PRESENTATION REHAB AND SKILLED CARE CENTER	BOSTON	Nursing Facility	Weekly, 90%	11/19 - 11/26	100%	In Compliance
PROVIDENCE HOUSE	KINGSTON	Rest Home	Not In Compliance (Incomplete Reporting)	Not In Compliance (Incomplete Reporting)	0%	Not In Compliance (Incomplete Reporting)
QUABBIN VALLEY HEALTHCARE	ATHOL	Nursing Facility	Weekly, 90%	11/19 - 11/26	100%	In Compliance
QUABOAG REHABILITATION & SKILLED CARE FACILITY	WEST BROOKFIELD	Nursing Facility	In Progress	In Progress	In Progress	In Progress
QUEEN ANNE NURSING HOME, INC	HINGHAM	Nursing Facility	Weekly, 90%	11/19 - 11/26	93%	In Compliance
QUINCY HEALTH AND REHABILITATION CENTER LLC	QUINCY	Nursing Facility	Weekly, 90%	11/19 - 11/26	96%	In Compliance
REHABILITATION & NURSING CENTER AT EVERETT (THE)	EVERETT	Nursing Facility	Biweekly, 50%	11/12 - 11/26	98%	In Compliance
RESERVOIR CENTER FOR HEALTH & REHABILITATION, THE	MARLBOROUGH	Nursing Facility	Biweekly, 50%	11/12 - 11/26	98%	In Compliance
REVOLUTION CHARLWELL	NORWOOD	Nursing Facility	In Progress	In Progress	100%	In Progress
REVOLUTION KIMWELL	FALL RIVER	Nursing Facility	In Progress	In Progress	In Progress	In Progress
RIVER TERRACE REHABILITATION AND HEALTHCARE CTR	LANCASTER	Nursing Facility	Weekly, 90%	11/19 - 11/26	100%	In Compliance
RIVER VALLEY REST HOME	NORTHAMPTON	Rest Home	Weekly, 90%	11/19 - 11/26	100%	In Compliance
RIVERBEND OF SOUTH NATICK	NATICK	Nursing Facility	Biweekly, 50%	11/12 - 11/26	53%	In Compliance
RIVERCREST LONG TERM CARE	CONCORD	Nursing Facility and Rest Home	Weekly, 90%	11/19 - 11/26	100%	In Compliance
ROCKRIDGE/LAUREL PARK	NORTHAMPTON	Rest Home	Weekly, 90%	11/19 - 11/26	100%	In Compliance
ROSEWOOD MANOR REST HOME	HARWICH	Rest Home	Biweekly, 50%	11/12 - 11/26	60%	In Compliance
ROYAL AT WAYLAND REHABILITATION & NURSING CENTER	WAYLAND	Nursing Facility	Weekly, 90%	11/19 - 11/26	100%	In Compliance
ROYAL BRAINTREE NURSING AND REHABILITATION CENTER	BRAINTREE	Nursing Facility	Weekly, 90%	11/19 - 11/26	100%	In Compliance



Facility Name	City/Town	Facility Type	Test Regimen	Testing Period	Percent of Staff Tested	Current Staff Testing Compliance
ROYAL CAPE COD NURSING & REHABILITATION CENTER	BOURNE	Nursing Facility	Biweekly, 50%	11/12 - 11/26	100%	In Compliance
ROYAL MEADOW VIEW CENTER	NORTH READING	Nursing Facility	Weekly, 90%	11/19 - 11/26	100%	In Compliance
ROYAL MEGANSETT NURSING & REHABILITATION	FALMOUTH	Nursing Facility and Rest Home	Weekly, 90%	11/19 - 11/26	100%	In Compliance
ROYAL NORWELL NURSING & REHABILITATION CENTER LLC	NORWELL	Nursing Facility	In Compliance	In Compliance	100%	In Compliance
ROYAL NURSING CENTER, LLC	FALMOUTH	Nursing Facility	Weekly, 90%	11/19 - 11/26	100%	In Compliance
ROYAL OF COTUIT	MASHPEE	Nursing Facility	Biweekly, 50%	11/12 - 11/26	100%	In Compliance
ROYAL OF FAIRHAVEN NURSING CENTER	FAIRHAVEN	Nursing Facility and Rest Home	Weekly, 90%	11/19 - 11/26	100%	In Compliance
ROYAL WOOD MILL CENTER	LAWRENCE	Nursing Facility	Weekly, 90%	11/19 - 11/26	100%	In Compliance
SACHEM CENTER FOR HEALTH & REHABILITATION	EAST BRIDGEWATER	Nursing Facility	Weekly, 90%	11/19 - 11/26	100%	In Compliance
SACRED HEART NURSING HOME	NEW BEDFORD	Nursing Facility	Weekly, 90%	11/19 - 11/26	100%	In Compliance
SAINT LUKE'S HOME	SPRINGFIELD	Rest Home	Weekly, 90%	11/19 - 11/26	100%	In Compliance
SALEM REHAB CENTER	SALEM	Nursing Facility	Weekly, 90%	11/19 - 11/26	97%	In Compliance
SANCTA MARIA NURSING FACILITY	CAMBRIDGE	Nursing Facility	Weekly, 90%	11/19 - 11/26	100%	In Compliance
SARAH BRAYTON NURSING CARE CTR	FALL RIVER	Nursing Facility	Weekly, 90%	11/19 - 11/26	95%	In Compliance
SAUGUS REHAB AND NURSING	SAUGUS	Nursing Facility	Not In Compliance (Incomplete Reporting)	Not In Compliance (Incomplete Reporting)	0%	Not In Compliance (Incomplete Reporting)
SAVOY NURSING & REHAB CTR	NEW BEDFORD	Nursing Facility	Weekly, 90%	11/19 - 11/26	100%	In Compliance
SEA VIEW CONVALESCENT AND NURSING HOME	ROWLEY	Nursing Facility	In Compliance	In Compliance	100%	In Compliance
SEACOAST NURSING & REHABILITATION CENTER INC	GLOUCESTER	Nursing Facility	Not In Compliance (Incomplete Reporting)	Not In Compliance (Incomplete Reporting)	0%	Not In Compliance (Incomplete Reporting)
SERENITY HILL NURSING CENTER	WRENTHAM	Nursing Facility	In Progress	In Progress	In Progress	In Progress

Facility Name	City/Town	Facility Type	Test Regimen	Testing Period	Percent of Staff Tested	Current Staff Testing Compliance
SERENITY REST HOME, LLC	MIDDLEBOROUGH	Rest Home	Not In Compliance (Incomplete Reporting)	Not In Compliance (Incomplete Reporting)	0%	Not In Compliance (Incomplete Reporting)
SETH MANN 2ND HME FOR AGED/INFI WOM	RANDOLPH	Rest Home	Not In Compliance (Incomplete Reporting)	Not In Compliance (Incomplete Reporting)	0%	Not In Compliance (Incomplete Reporting)
SEVEN HILLS PEDIATRIC CENTER	GROTON	Nursing Facility	Weekly, 90%	11/19 - 11/26	100%	In Compliance
SHERRILL HOUSE	BOSTON	Nursing Facility	In Progress	In Progress	18%	In Progress
SHREWSBURY NURSING & REHABILITATION CENTER	SHREWSBURY	Nursing Facility	Biweekly, 50%	11/12 - 11/26	55%	In Compliance
SIPPICAN HEALTHCARE CENTER	MARION	Nursing Facility	Weekly, 90%	11/19 - 11/26	100%	In Compliance
SIXTEEN ACRES HEALTHCARE CENTER	SPRINGFIELD	Nursing Facility	Weekly, 90%	11/19 - 11/26	98%	In Compliance
SKILLED NURSING FACILITY AT NORTH HILL (THE)	NEEDHAM	Nursing Facility	Biweekly, 50%	11/12 - 11/26	59%	In Compliance
SOMERSET RIDGE CENTER	SOMERSET	Nursing Facility	Weekly, 90%	11/19 - 11/26	98%	In Compliance
SOPHIA SNOW HOUSE, INC.	BOSTON	Rest Home	Weekly, 90%	11/19 - 11/26	100%	In Compliance
SOUTH COVE MANOR NURSING & REHABILITATION CENTER	QUINCY	Nursing Facility	Weekly, 90%	11/19 - 11/26	100%	In Compliance
SOUTH DENNIS HEALTHCARE	DENNIS	Nursing Facility	In Progress	In Progress	In Progress	In Progress
SOUTHBRIDGE REHABILITATION & HEALTH CARE CENTER	SOUTHBRIDGE	Nursing Facility	Biweekly, 50%	11/12 - 11/26	100%	In Compliance
SOUTHEAST HEALTH CARE CENTER	EASTON	Nursing Facility	Weekly, 90%	11/19 - 11/26	100%	In Compliance
SOUTHPOINTE REHAB CENTER	FALL RIVER	Nursing Facility	Weekly, 90%	11/19 - 11/26	100%	In Compliance
SOUTHSHORE HEALTH CARE CENTER	ROCKLAND	Nursing Facility	Weekly, 90%	11/19 - 11/26	100%	In Compliance
SOUTHWOOD AT NORWELL NURSING CTR	NORWELL	Nursing Facility	Weekly, 90%	11/19 - 11/26	100%	In Compliance
SPAULDING NURSING & THERAPY CENTER - BRIGHTON	BOSTON	Nursing Facility	Weekly, 90%	11/19 - 11/26	97%	In Compliance
SPRINGSIDE REHABILITATION AND SKILLED CARE CENTER	PITTSFIELD	Nursing Facility	Weekly, 90%	11/19 - 11/26	100%	In Compliance
ST CAMILLUS HEALTH CENTER	NORTHBRIDGE	Nursing Facility	Weekly, 90%	11/19 - 11/26	100%	In Compliance



Facility Name	City/Town	Facility Type	Test Regimen	Testing Period	Percent of Staff Tested	Current Staff Testing Compliance
ST FRANCIS REHABILITATION & NURSING CENTER	WORCESTER	Nursing Facility	Weekly, 90%	11/19 - 11/26	100%	In Compliance
ST JOSEPH MANOR HEALTH CARE INC	BROCKTON	Nursing Facility	Weekly, 90%	11/12 - 11/26	100%	In Compliance
ST JOSEPH REHAB & NURSING CARE CENTER	BOSTON	Nursing Facility	Biweekly, 50%	11/12 - 11/26	57%	In Compliance
ST MARY HEALTH CARE CENTER	WORCESTER	Nursing Facility	Weekly, 90%	11/19 - 11/26	99%	In Compliance
ST PATRICK'S MANOR	FRAMINGHAM	Nursing Facility	Weekly, 90%	11/19 - 11/26	96%	In Compliance
ST. CHRETIENNE RETIREMENT RES.	MARLBOROUGH	Rest Home	Biweekly, 50%	11/12 - 11/26	92%	In Compliance
ST. JOSEPH'S ABBEY RES.CARE FAC INC.	SPENCER	Rest Home	Biweekly, 50%	11/12 - 11/26	64%	In Compliance
ST. JULIE BILLIART RES. CARE CTR.	IPSWICH	Rest Home	Weekly, 90%	11/19 - 11/26	100%	In Compliance
STERLING VILLAGE	STERLING	Nursing Facility	Weekly, 90%	11/19 - 11/26	100%	In Compliance
STONE REHABILITATION AND SENIOR LIVING	NEWTON	Nursing Facility	Biweekly, 50%	11/12 - 11/26	68%	In Compliance
STONEHEDGE HEALTH CARE CENTER	BOSTON	Nursing Facility	Weekly, 90%	11/19 - 11/26	96%	In Compliance
SUDBURY PINES EXTENDED CARE	SUDBURY	Nursing Facility	Biweekly, 50%	11/12 - 11/26	61%	In Compliance
SUNNY ACRES NURSING HOME	CHELMSFORD	Nursing Facility	Weekly, 90%	11/19 - 11/26	100%	In Compliance
SUTTON HILL CENTER	NORTH ANDOVER	Nursing Facility	Biweekly, 50%	11/12 - 11/26	99%	In Compliance
SWEET BROOK OF WILLIAMSTOWN REHABILITATION & N CTR*	WILLIAMSTOWN	Nursing Facility	N/A	N/A	N/A	N/A
THE GERMAN HOME	LAWRENCE	Rest Home	Weekly, 90%	11/19 - 11/26	100%	In Compliance
THE WILLOWS AT WORCESTER	WORCESTER	Rest Home	In Progress	In Progress	In Progress	In Progress
THOMAS UPHAM HOUSE	MEDFIELD	Nursing Facility	Biweekly, 50%	11/12 - 11/26	100%	In Compliance
TIMBERLYN HEIGHTS NURSING AND REHABILITATION	GREAT BARRINGTON	Nursing Facility	Weekly, 90%	11/12 - 11/26	100%	In Compliance
TIMOTHY DANIELS HOUSE	HOLLISTON	Nursing Facility	Biweekly, 50%	11/12 - 11/26	50%	In Compliance
TOWN AND COUNTRY HEALTH CARE CENTER	LOWELL	Nursing Facility	Biweekly, 50%	11/12 - 11/26	93%	In Compliance
TREMONT HEALTH CARE CENTER	WAREHAM	Nursing Facility	In Progress	In Progress	In Progress	In Progress



Facility Name	City/Town	Facility Type	Test Regimen	Testing Period	Percent of Staff Tested	Current Staff Testing Compliance
TWIN OAKS REHAB AND NURSING	DANVERS	Nursing Facility	Not In Compliance (Incomplete Reporting)	Not In Compliance (Incomplete Reporting)	0%	Not In Compliance (Incomplete Reporting)
VERO HEALTH & REHAB OF HAMPDEN	HAMPDEN	Nursing Facility	Biweekly, 50%	11/12 - 11/26	100%	In Compliance
VERO HEALTH & REHAB OF SOUTH HADLEY	SOUTH HADLEY	Nursing Facility	Weekly, 90%	11/19 - 11/26	98%	In Compliance
VERO HEALTH & REHAB OF WILBRAHAM	WILBRAHAM	Nursing Facility	Weekly, 90%	11/19 - 11/26	100%	In Compliance
VICTORIA HAVEN NURSING FACILITY	NORWOOD	Nursing Facility	Biweekly, 50%	11/12 - 11/26	62%	In Compliance
VILLAGE R.H. 2 OF BROCKTON	BROCKTON	Rest Home	Biweekly, 50%	11/12 - 11/26	100%	In Compliance
VILLAGE REST HOME OF EASTON	EASTON	Rest Home	Biweekly, 50%	11/12 - 11/26	100%	In Compliance
VILLAGE REST HOME OF LEOMINSTER	LEOMINSTER	Rest Home	Not In Compliance (Incomplete Reporting)	Not In Compliance (Incomplete Reporting)	0%	Not In Compliance (Incomplete Reporting)
VNA SENIOR LIVING - HIGHLAND AVENUE CAMPUS	SOMERVILLE	Nursing Facility and Rest Home	Weekly, 90%	11/19 - 11/26	98%	In Compliance
WACHUSETT MANOR	GARDNER	Nursing Facility	Biweekly, 50%	11/12 - 11/26	51%	In Compliance
WAKEFIELD CENTER	WAKEFIELD	Nursing Facility	Weekly, 90%	11/19 - 11/26	100%	In Compliance
WALPOLE HEALTHCARE	WALPOLE	Nursing Facility	Weekly, 90%	11/19 - 11/26	95%	In Compliance
WAREHAM HEALTHCARE	WAREHAM	Nursing Facility	Weekly, 90%	11/19 - 11/26	100%	In Compliance
WATERTOWN HEALTH CENTER	WATERTOWN	Nursing Facility	Weekly, 90%	11/19 - 11/26	100%	In Compliance
WATERVIEW LODGE LLC, REHABILITATION & HEALTHCARE	ASHLAND	Nursing Facility	Weekly, 90%	11/19 - 11/26	100%	In Compliance
WEBSTER MANOR REHABILITATION & HEALTH CARE CENTER	WEBSTER	Nursing Facility	Biweekly, 50%	11/12 - 11/26	72%	In Compliance
WEBSTER PARK REHABILITATION AND HEALTHCARE CENTER	ROCKLAND	Nursing Facility	Weekly, 90%	11/19 - 11/26	100%	In Compliance
WEDGEMERE HEALTHCARE	TAUNTON	Nursing Facility	Biweekly, 50%	11/12 - 11/26	57%	In Compliance
WEST NEWTON HEALTHCARE	NEWTON	Nursing Facility	Biweekly, 50%	11/12 - 11/26	65%	In Compliance
WEST REVERE HEALTH CENTER	REVERE	Nursing Facility	Weekly, 90%	11/19 - 11/26	100%	In Compliance



Facility Name	City/Town	Facility Type	Test Regimen	Testing Period	Percent of Staff Tested	Current Staff Testing Compliance
WEST ROXBURY HEALTH & REHABILITATION CENTER	BOSTON	Nursing Facility	Biweekly, 50%	11/12 - 11/26	62%	In Compliance
WEST SIDE HOUSE LTC FACILITY	WORCESTER	Nursing Facility	Weekly, 90%	11/19 - 11/26	97%	In Compliance
WESTBOROUGH HEALTHCARE	WESTBOROUGH	Nursing Facility	Weekly, 90%	11/19 - 11/26	100%	In Compliance
WESTFIELD CENTER	WESTFIELD	Nursing Facility	Weekly, 90%	11/12 - 11/26	96%	In Compliance
WESTFIELD GARDENS NURSING AND REHAB	WESTFIELD	Nursing Facility	Not In Compliance (Incomplete Reporting)	Not In Compliance (Incomplete Reporting)	0%	Not In Compliance (Incomplete Reporting)
WESTFORD HOUSE	WESTFORD	Nursing Facility	Weekly, 90%	11/19 - 11/26	75%	Not In Compliance
WESTVIEW REST HOME	EAST BRIDGEWATER	Rest Home	Biweekly, 50%	11/12 - 11/26	54%	In Compliance
WHITTIER BRADFORD TRANSITIONAL CARE UNIT	HAVERHILL	Nursing Facility	Weekly, 90%	11/19 - 11/26	100%	In Compliance
WHITTIER WESTBOROUGH TRANSITIONAL CARE UNIT	WESTBOROUGH	Nursing Facility	Weekly, 90%	11/19 - 11/26	100%	In Compliance
WILLIAMSTOWN COMMONS NURSING & REHAB	WILLIAMSTOWN	Nursing Facility	Weekly, 90%	11/19 - 11/26	98%	In Compliance
WILLIMANSETT CENTER EAST	CHICOPEE	Nursing Facility	Weekly, 90%	11/19 - 11/26	100%	In Compliance
WILLIMANSETT CENTER WEST	CHICOPEE	Nursing Facility	Biweekly, 50%	11/12 - 11/26	100%	In Compliance
WILLOW MANOR	LOWELL	Nursing Facility	Weekly, 90%	11/19 - 11/26	97%	In Compliance
WILLOWBROOK MANOR REST HOME	MILLIS	Rest Home	Biweekly, 50%	11/12 - 11/26	67%	In Compliance
WILMINGTON REHAB CENTER	WILMINGTON	Nursing Facility	Biweekly, 50%	11/12 - 11/26	86%	In Compliance
WINCHESTER NURSING CENTER, INC	WINCHESTER	Nursing Facility	Weekly, 90%	11/19 - 11/26	100%	In Compliance
WINDEMERE NURSING & REHAB CTR ON MARTHAS VINEYARD	OAK BLUFFS	Nursing Facility and Rest Home	Biweekly, 50%	11/12 - 11/26	56%	In Compliance
WINDSOR NURSING & RETIREMENT HOME	YARMOUTH	Nursing Facility	Weekly, 90%	11/19 - 11/26	100%	In Compliance
WINGATE AT CHESTNUT HILL	BROOKLINE	Nursing Facility	Weekly, 90%	11/19 - 11/26	100%	In Compliance
WINGATE AT HARWICH	HARWICH	Nursing Facility	In Progress	In Progress	58%	In Progress
WINGATE AT HAVERHILL	HAVERHILL	Nursing Facility	Weekly, 90%	11/19 - 11/26	100%	In Compliance
WINGATE AT NEEDHAM	NEEDHAM	Nursing Facility	Biweekly, 50%	11/12 - 11/26	100%	In Compliance



Facility Name	City/Town	Facility Type	Test Regimen	Testing Period	Percent of Staff Tested	Current Staff Testing Compliance
WINGATE AT NORTON	NORTON	Nursing Facility	Weekly, 90%	11/19 - 11/26	100%	In Compliance
WINGATE AT SILVER LAKE	KINGSTON	Nursing Facility	Weekly, 90%	11/19 - 11/26	100%	In Compliance
WINGATE AT WESTON*	WESTON	Nursing Facility	N/A	N/A	N/A	N/A
WINTER HILL REST HOME	WORCESTER	Rest Home	Not In Compliance (Incomplete Reporting)	Not In Compliance (Incomplete Reporting)	0%	Not In Compliance (Incomplete Reporting)
WOBURN NURSING CENTER, INC	WOBURN	Nursing Facility	Biweekly, 50%	11/12 - 11/26	57%	In Compliance
WORCESTER HEALTH CENTER	WORCESTER	Nursing Facility	In Progress	In Progress	84%	In Progress
WORCESTER REHABILITATION & HEALTH CARE CENTER	WORCESTER	Nursing Facility	Weekly, 90%	11/19 - 11/26	100%	In Compliance



Massachusetts Department of Public Health COVID-19 Dashboard

Infection Control Surveys

DPH serves as the State Survey Agency (SA) that submits COVID-19 nursing home data on behalf of Massachusetts to the Centers for Medicare & Medicaid Services (CMS). As outlined in the <u>June 1st CMS memorandum</u> CMS updated its COVID-19 reporting requirements to ensure 100% of Medicare- and Medicaid-certified nursing homes receive on-site review to mitigate the spread of COVID-19. Reporting requirements apply *only* to Medicare- and Medicaid-certified nursing homes, not *all* facilities in the state.

Multiple Surveys Explained: CMS requires states perform COVID-19 survey activities in addition to completing the required Focused Infection Control surveys of 100% of Medicare- and Medicaid-certified nursing homes by July 31, 2020. Additionally, CMS requires states perform on-site infection control surveys within three-to-five days of identification of any nursing home with three or more new COVID-19 suspected and confirmed cases since their last National Healthcare Safety Network (NHSN) COVID-19 report or any nursing home in which one confirmed resident case is present in a facility that was previously COVID-free. As facilities may require a number of on-site infection control surveys, we show here the results of the five most recent surveys.

Deficiencies Explained:

- The **severity** level reflects the impact of the deficiency and is categorized by four levels of harm.
- The **scope** level of a deficiency reflects how many residents were affected by the deficiency.
- For each deficiency, the DPH survey team determines the level of harm (**severity**) to the resident or resident(s) involved and then determines the **scope** of the problem within the nursing home.
- The team assigns an alphabetical Severity and Scope value to the deficiency. In the report below, the alphabetical values are A
 through L. Values closer to A signify lower scope and severity. Values closer to L (i.e. G or higher) signify higher scope and severity.
- The key at the bottom of each page indicates the level of deficiencies reported, which corresponds to dots of different colors: **Green** = Deficiency-free survey; **Yellow** = D-level deficiency; **Pink** = E/F-level deficiency; **Red** = G or higher

372 facilities received a combined total of 1,132 Infection Control Surveys between June 1 and November 13. Between November 9-13, 2020, 35 new surveys were mailed to facilities. Of those 35 new surveys:

New Surveys With 2+ Deficiencies	6 Facilities
New Surveys With 1 Deficiencies	7 Facilities
New Surveys With 0 Deficiencies	22 Facilities

The Centers for Medicare and Medicaid Services (CMS) requires infection control surveys to be conducted at all Medicare- and Medicaid-certified nursing homes as defined in the following link: https://www.cms.gov/files/document/qso-20-31-all.pdf. DPH conducts these surveys on behalf of CMS.

Some facilities that meet certain CMS requirements have been surveyed more than once. Follow-up infection control surveys must be conducted within three-to-five days when: (1) one confirmed COVID-19 case is reported in a nursing home that previously did not have any COVID-19 cases, and (2) three or more new suspected and confirmed cases are reported in nursing homes in one week that had previously reported a case.

Reflects surveys processed between June 1, 2020 and	l November 13, 2020	KEY: Green = Deficiency-free survey; Yellow = D-level deficiency; Pink = E/F-level deficiency; Red = G or						
1,132 Surveys completed and mailed as of Nove	ember 13, 2020	higher Most Recent Survey First						
Survey								
Facility Name	Town	1	2	3	4	5		
ABERJONA NURSING CENTER, INC	WINCHESTER							
ACADEMY MANOR	ANDOVER							
ADVINIA CARE AT PROVINCETOWN	PROVINCETOWN							
ADVOCATE HEALTHCARE OF EAST BOSTON, LLC	BOSTON							
AGAWAM HEALTHCARE	AGAWAM							
ALDEN COURT NURSING CARE & REHABILITATION CENTER	FAIRHAVEN							
ALLIANCE HEALTH AT ABBOTT	LYNN							
ALLIANCE HEALTH AT BALDWINVILLE	TEMPLETON							
ALLIANCE HEALTH AT BRAINTREE	BRAINTREE							
ALLIANCE HEALTH AT DEVEREUX	MARBLEHEAD							
ALLIANCE HEALTH AT MARIE ESTHER	MARLBOROUGH							
ALLIANCE HEALTH AT MARINA BAY	QUINCY							
ALLIANCE HEALTH AT ROSEWOOD	PEABODY							
ALLIANCE HEALTH AT WEST ACRES	BROCKTON							
APPLE VALLEY CENTER	AYER							
ARMENIAN NURSING & REHABILITATION CENTER	BOSTON							
ATTLEBORO HEALTHCARE	ATTLEBORO							
BAKER-KATZ SKILLED NURSING AND REHABILITATION CTR	HAVERHILL							
BAYPATH AT DUXBURY NURSING & REHABILITATION CTR	DUXBURY							
BAYPOINTE REHAB CENTER	BROCKTON							
BEAR HILL HEALTHCARE AND REHABILITATION CENTER	STONEHAM							
BEAR MOUNTAIN AT ANDOVER	ANDOVER							
BEAR MOUNTAIN AT READING	READING							
BEAR MOUNTAIN AT SUDBURY	SUDBURY							
BEAR MOUNTAIN AT WEST SPRINGFIELD	WEST SPRINGFIELD							
BEAR MOUNTAIN AT WORCESTER	WORCESTER							
BEAUMONT AT UNIVERSITY CAMPUS	WORCESTER							
BEAUMONT REHAB & SKILLED NURSING CTR - NATICK	NATICK							
BEAUMONT REHAB & SKILLED NURSING CTR - NORTHBORO	NORTHBOROUGH							

BEALMONT REHAB & SKILLED NUISING CITA - NOTHIBRIDGE BELMONT MANOR NUISING HOME, IN BENCHMARK SRILLED WAS THE COMMON IN LINCOLN SIN BENCHMARK SRILLED WAS THE COMMON IN LINCOLN SIN BERNAINH HEALTH-CARE CENTER BOSTON		I			 	
BELMONT MANOR NURSING HOME, IN BELVIDERE HEALTHCARE CENTER LOWELL BENCHMARK SNR LIVING AT THE COMMONS IN LINCOLN SNF BENCHMARK SNR LIVING AT THE COMMONS IN LINCOLN SNF BENCHMARK SNR LIVING AT THE COMMONS IN LINCOLN SNF BENCHMARK SNR LIVING AT THE COMMONS IN LINCOLN SNF BENCHMARK SNR LIVING AT THE COMMONS IN LINCOLN SNF BERKELYR BEREMENT HOME, THE BERKSHIRE PLACE B	BEAUMONT REHAB & SKILLED NURSING CTR - NORTHBRIDGE	NORTHBRIDGE	0			
BELVIDER HEALTHCARE CENTER BENCHMARK SAR LUVING AT THE COMMONS IN LINCOLN SHE LINCOLN BENCHMARK SAR LUVING AT THE COMMONS IN LINCOLN SHE LINCOLN BERKEHER PLACE BERKSHIRE PLACE BERKSHIRE PLACE BERKSHIRE PLACE BERKSHIRE REHABILITATION & SKILLED CARE CENTER BERKSHIRE PLACE BERKSHIRE REHABILITATION & SKILLED CARE CENTER SANDISHELD BERKSHIRE REHABILITATION & SKILLED CARE CENTER SANDISHELD BERKSHIRE PLACE BERKSHIRE REHABILITATION & SKILLED CARE CENTER SANDISHELD BERKSHIRE PLACE BLACE HOUSE OF MILTOR BLACE HOUSE OF FEWNSBURY BLACE HOUSE OF FEWNSBURY BLACE HOUSE OF FEWNSBURY BLACE HOUSE OF FEWNSBURY BLACE HOUSE OF WORCESTER BULGEHER HILL REHABILITATION CENTER STOUGHTON BLUEBERRY HILL REHABILITATION ADD HEALTHCARE CTR BEVERLY BOSTON HOME, INC (THE) BOSTON HOME, INC (THE) BOSTON HOME, INC (THE) BOSTON HOME, INC (THE) BOSTON MORE PLACE AS REHABILITATION TOTE, THE BOSTON BOSTON HOME, INC (THE) BOSTON BOSTON BOSTON BOSTON BOURNE MANOR EXTENDED CARE FACILITY BOURNE BRAINTREE MANOR HEATTICARE BRAINTREE MANOR HEATTICARE BRANDON WOODS OF DARTMOUTH DARTMOUTH DARTMOUTH DARTMOUTH BOSTON BOSTON BOSTON BOSTON BREANTWOOD REHABILITATION AND HEALTHCARE CTR (THE) DANVERS BRANDON WOODS OF NEW BEDEORD BRENTWOOD REHABILITATION & HEALTHCARE CENTER NEEDHAM BRIGGEWATER NURSING HOME BRIGGEWATER BOSTON BRIGGEWATER NURSING HOME BRIGGEWATER BRIGGER HEABILITATION & HEALTHCARE CENTER BRIGGEWATER BRIGGER HEABILITATION & HEALTHCARE CENTER BRIGGEWATER BRIGGER HEABILITATION & HEALTHCARE CENTER BROCKHALVER AT LEXINGTON BROCKLOND BRIGGER HEABILITATION & HEALTHCARE CENTER BROCKHALVER AT LEXINGTON BROCKLOND BROWN BRIGGERTER BROCKLOND BROWN BRIGGERTER BROCKLOND BROWN BROWN BRIGGERTER BROCKLOND BROWN BROWN BROWN BROWN BROWN			0	0		
BENLAMIN HEALTHCARE CENTER BOSTON BENJAMIN HEALTHCARE CENTER BOSTON BERKELTY RETIREMENT HOME, THE LAWRENCE BERKSHIRE PLACE BETHANY SKILLED NURSING FACILITY FRANINGHAM BELIARE HOUSE OF MEDROT BLAIRE HOUSE OF MERCSTER BULLEN HILLS HEALTH AND REHABILITATION CENTER BLUE HILLS HEALTH AND REHABILITATION CENTER BULLE HILLS HEALTH AND REHABILITATION CENTER BUSTON HOME, INC (THE) BOSTON HOME, INC (THE) BOSTON HOME, INC (THE) BOSTON HOME, RETIRED AS A BUSTON BOSTON HOME, RETIRED AS A BUSTON BOSTON HOME, BUSTON BOSTON HOME BRANDON WOODS OF DARTMOUTH BOSTON HOME BRANDON WOODS OF NEW BEFORD BRANDON WOODS OF NEW BEFORD BRANDON WOODS OF NEW BEFORD BRANDON HOME HEALTHCARE CENTER BRANDON WOODS OF NEW BEFORD BRANDON WOODS OF NEW BEFORD BRENTWOOD REHABILITATION AND HEALTHCARE CENTER BRENDEN HILL CARE HEALTHCAIN HOME BRIDGEWATER NURSING HOME BRIDGE	,					
BENIAUM HEALTHCARE CENTER BERKELEY RETIREMENT HOME, THE BERKESHIRE PLACE BERKSHIRE BERKSHIRE PLACE BERKSHIRE BERKSHIRE BERKSHIRE BERKSHIRE BERKSHIRE BERKSHIRE						
BERKELEY RETIREMENT HOME, THE BERKSHIRE PLACE BERKSHIRE REHABILITATION & SKILLED CARE CENTER SANDISPIELD BETHANY SKILLED NURSING FACILITY FRAMINGHAM BETHANY SKILLED NURSING FACILITY BETHANY SKILLED NURSING FACILITY FRAMINGHAM BETHANY SKILLED NURSING FACILITY BELAIRE HOUSE OF MICEORD BLAIRE HOUSE OF TEWKSBURY TEWKSBURY BLAIRE HOUSE OF WORCESTER WORCESTER WORCESTER WORCESTER WORCESTER BLUE HILLS HEALTH AND REHABILITATION CENTER STOUGHTON BLUEBERRY HILL REHABILITATION AND HEALTHCARE CTR BEVERLY BOSTON HOME, INC (THE) BOSTON HOME BOURNE HABILITATION AND HEALTHCARE BOSTON BOURNE HABILITATION AND HEALTHCARE CAR (THE) BRANDON WOODS OF DARTMOUTH BRANDON WOODS OF DARTMOUTH BRANDON WOODS OF DARTMOUTH BRANDON WOODS OF RHABILITATION AND HEALTHCARE CENTER NEW BEDFORD BRIGGEWATER NURSING HOME BROCKTON HEABILITATION AND HEALTHCARE CENTER BRICHTON DURS REHABILITATION AND HEALTHCARE CENTER BRICHTON DURS REHABILITATION AND HEALTHCARE CENTER BRICHTON DURSING A REHABILITATION AND HEALTH CARE CENTER BROWLINE BROCKLON HEABILITATION AND HEALTH CARE CENTER BROWLINE BROCKLO						
BERISHIRE PLACE BERISHIRE PLACE BERISHIRE RHABILITATION & SKILLED CARE CENTER SANDISPIELD BERISHIR RHABILITATION & SKILLED CARE CENTER SANDISPIELD BERISHIR CHUSE OF MILEORD M	BENJAMIN HEALTHCARE CENTER	BOSTON		0		
BERKSHIRE REHABILITATION & SKILLED CARE CENTER SANDISFIELD BETHAMY SKILLED NURSING FACILITY FRAMINGHAM BETHAMY SKILLED NURSING FACILITY FRAMINGHAM BLAIRE HOUSE OF MILFORD BLAIRE HOUSE OF TEWKSBURY TEWKSBURY BLAIRE HOUSE OF WORCESTER BLUE HILLS HEALTH AND REHABILITATION CENTER STOUGHTON BLUEBERRY HILL REHABILITATION AND HEALTHCARE CTR BEVERLY BOSTON HOME, INC (THE) BOSTON HOME, INC (THE) BOSTON HOME, INC (THE) BOSTON HOME, INC (THE) BOSTON HOME BOSTON HOME ARE REHABILITATION CENTER BOSTON HOME BOSTON HOME BRAINTREE BRANDON WOODS OF DARTMOUTH DARTMOUTH DARTMOUTH DARTMOUTH BRANDON WOODS OF DARTMOUTH DARTMOUTH DARTMOUTH BRANDON WOODS OF BRAINTRUTH DARTMOUTH BRANDON WOODS OF BRAINTRUTH HOME BRIGHTON BEFORD BRIGHTON AND HEALTHCARE CENTER BRANDON WOODS OF BRAINTRUTH HOME BRIGHTON HOME BRIGHTATION & HEALTHCARE CENTER BROGEWATER BRIGHTAND HOME BRIGHTON HOUSE REHABILITATION & UNRSING CENTER BROCKTON HEALTH CON THE HEALTH CARE CENTER BROCKTON HEALTH CON TO THE HEALTH CON TO THE HEALTH CON TO THE HEALTH CON TO THE HEALT	BERKELEY RETIREMENT HOME,THE	LAWRENCE				
BETHANY SKILLED NURSING FACILITY BLAIRE HOUSE OF TEMPSBURY BLAIRE HOUSE OF TEWSBURY BLAIRE HOUSE OF TEWSBURY BLAIRE HOUSE OF TEWSBURY BLUE HILLS HEALTH AND REHABILITATION CENTER STOUGHTON BLUE HILLS HEALTH AND REHABILITATION AND HEALTHCARE CTR BEVERLY BOSTON HOME, INC (THE) BOURNE MANOR EXTENDED CARE FACILITY BOURNE BRAINTREE MANOR HEALTHCARE BRAINTREE MANOR HEALTHCARE BRAINTREE MANOR HEALTHCARE BRAINTREE MANOR HEALTHCARE CTR (THE) DANVERS BRAINTREE MANOR HEALTHCARE CTR (THE) DANVERS BRIGHTON HOUSE REHABILITATION AND HEALTHCARE CENTER BRIGHTON HOUSE REHABILITATION & NURSING CENTER BROCKTON HEALTH CARE CENTER MILTON BROCKSIDE REHABILITATION AND HEALTHCARE CENTER GREENFIELD CAMBRIDGE REHABILITATION & HEALTHCARE CENTER GREENFIELD CAMBRIDGE REHABILITATION & HEALTHCARE CENTER BROCKTON HEALTH & WELLNESS, INC WESTON CAPE HERE REHABILITATION & HEALTH CARE CENTER BROCKLING CAPE HERE REHABILITATION & HEALTHCARE CENTER BROCKLING BROCKLING CAPE ONE AT EXCENT.	BERKSHIRE PLACE	PITTSFIELD				
BLAIRE HOUSE OF MILFORD BLAIR HOUSE OF TEWKSBURY BLAIR HOUSE OF WORCESTER WORCESTER BULGEBERRY HILL REABILITATION CENTER STOUGHTON BULGEBERRY HILL REABBILITATION AND HEALTHCARE CTR BEVERLY BOSTON HOME, INC (THE) BOSTON HOME BRANDON WOODS OF REW BEFORD BRANDON WOODS OF REW BEFORD BRANDON WOODS OF DARTMOUTH BRANDON WOODS OF DARTMOUTH BRANDON HEALTHCARE (THE) BRANDON WOODS OF DARTMOUTH BROUNTS BRANDON WOODS OF DARTMOUT	BERKSHIRE REHABILITATION & SKILLED CARE CENTER	SANDISFIELD				
BLAIRE HOUSE OF TEWKSBURY BLAIRE HOUSE OF WORCESTER BLUE HILLS HEALTH AND REHABILITATION CENTER STOUGHTON BLUE HILS HEALTH AND REHABILITATION AND HEALTHCARE CTR BEVERLY BOSTON HOME, INC (THE) BOSTON HOME, INC (THE) BOSTON HOME, INC REMABILITATION AND HEALTHCARE CTR BOSTON HOME, INC REMABILITATION AND HEALTHCARE CTR BOSTON HOME HABILITATION AND HEALTHCARE BOSTON HOME HABILITATION AND HEALTHCARE BRAINTREE HANDON WOODS OF DARTMOUTH BRANDON WOODS OF DARTMOUTH BRANDON WOODS OF NEW BEDFORD BRINTWOOD REHABILITATION AND HEALTHCARE CTR (THE) BRINTWOOD REHABILITATION AND HEALTHCARE CENTER BRIGHAM HEALTH AND REHABILITATION CENTER BRIGHAM HEALTH AND REHABILITATION CENTER BRIGHAM HEALTH AND REHABILITATION & NURSING CENTER BRIGHAM HEALTH AND REHABILITATION & NURSING CENTER BROCKATON HEALTH CENTER BROCKATON HEALTH CENTER BROCKATON HEALTH CENTER BROCKATON WOODS HEALTHCARE CENTER BROCKATON WOODS HEALTHCARE CENTER BROCKATON WOODS WOODS OF THE WEBSTER BROCKATON WOODS	BETHANY SKILLED NURSING FACILITY	FRAMINGHAM				
BLURE HOUSE OF WORCESTER BLUE HILLS HEALTH AND REHABILITATION CENTER BLUEBERRY HILL REHABILITATION AND HEALTHCARE CTR BEVERLY BOSTON BOSTON HOME, INC (THE) BRAINTREE MANOR EXEMBLE CARE FACILITY BOURNE MANOR EXEMBLE CARE FACILITY BOURNE MANOR EXEMBLE HOME BRAINTREE HOME BEFORD BRAINTREE BRAINTRE BRAINTREE BRAINTRE BRAINTRE BRAINTRE BRAINTRE BRAINTRE BRAINTRE BRAINTRE BRAINTRE	BLAIRE HOUSE OF MILFORD	MILFORD				
BLUE HILLS HEALTH AND REHABILITATION CENTER BUSERRY HILL REHABILITATION AND HEALTHCARE CTR BEVERLY BOSTON NO BOSTON HOME, INC (THE) BOSTON NO BOSTON HOME, INC (THE) BOSTON NO BOSTON HOME, INC (THE) BOSTON NO BOURNE MANOR EXTENDED CARE FACILITY BOURNE BORNINE MANOR REXTENDED CARE FACILITY BOURNE BRAINTREE MANOR HEALTHCARE BRAINTREE BRAINTREE BRAINTREE MANOR HEALTHCARE BRAINTREE MANOR HEALTHCARE BRAINDON WOODS OF DARTMOUTH BRANDON WOODS OF DARTMOUTH BRANDON WOODS OF NEW BEDFORD BRENTWOOD REHABILITATION AND HEALTHCARE CTR (THE) BRANDON WOODS OF NEW BEDFORD BRENTWOOD REHABILITATION AND HEALTHCARE CENTER BRIGHAM HEALTH AND REHABILITATION CENTER BRIGHAM HEALTH AND REHABILITATION CENTER BRIGHAM HEALTH CARE CENTER BRIGHAM HEALTH CONTROL OF A NEWBURYPORT BRIGHTON HOUSE REHABILITATION & NURSING CENTER BROCKTON HEALTH CENTER BROCKTON HEALTH CENTER BROCKTON BROCKSIDE REHABILITATION AND HEALTHCARE CENTER BROSKHAWEN AT LEXINGTON BROOKSIDE REHABILITATION AND HEALTHCARE CENTER BRUSH HILL CARE CENTER BRUCKLEY-GREENFIELD HEALTHCARE CENTER BRUSH HILL CARE CENTER MILTON BROUKSIDE REHABILITATION & NURSING CENTER GREENFIELD CAMPBRIGGE REHABILITATION & NURSING CENTER GREENFIELD CAMPBRIGGE REHABILITATION & HEALTH CARE CENTER GREENFIELD CAMPBRIGGE REHABILITATION & HEALTH CARE CENTER GREENFIELD CAMPBRIGGE REHABILITATION & HEALTH CARE CENTER SANDWICH CAPE RERIFIECS REHABILITATION & HEALTH CARE CENTER BROOKHAND & SANDWICH CAPE RERIFIECS REHABILITATION & HEALTH CARE CENTER BROOKHAND & SANDWICH CAPE RERIFIECS REHABILITATION & HEALTH CARE CENTER BROOKHAND & SANDWICH CAPE RERIFIECS REHABILITATION & HEALTH CARE CENTER BROOKHAND & SANDWICH CAPE RERIFIECS REHABILITATION & HEALTH CARE CENTER BROOKHAND & SANDWICH CAPE RERIFIECS REHABILITATION & HEALTH CARE CENTER BROOKLINE	BLAIRE HOUSE OF TEWKSBURY	TEWKSBURY				
BLUEBERRY HILL REHABILITATION AND HEALTHCARE CTR BOSTON HOME, INC (THE) BOSTON MURSING CARE & REHABILITATION CTR, THE BOSTON MURSING CARE & REHABILITATION CARE BRAINTREE MANOR HEALTHCARE BRAINTREE MANOR HEALTHCARE BRANDON WOODS OF DARTMOUTH BRANDON WOODS OF DARTMOUTH BRANDON WOODS OF DARTMOUTH BRANDON WOODS OF DARTMOUTH BRANDON BEHABILITATION AND HEALTHCARE CTR (THE) BRICHON BRENTWOOD REHABILITATION AND HEALTHCARE CTR (THE) BRICHAM HEALTH AND REHABILITATION AND HEALTHCARE CENTER BRIDGEWATER NURSING HOME BRIDGEWATER NURSING HOME BRIDGEWATER NURSING HOME BRIDGEWATER NURSING HOME BROCKTON HEALTH CENTER BROCKTON HEALTH CENTER BROCKTON HEALTH CENTER BROCKTON MERCHABILITATION AND HEALTHCARE CENTER BROCKTON MERCHABILITATION AND HEALTHCARE CENTER BROCKTON MERCHABILITATION AND HEALTHCARE CENTER BRUSH HILL CARE CENTER MILTON BROOKSIDE REHABILITATION AND HEALTHCARE CENTER BUSH HILL CARE CENTER BUSH HILL CARE CENTER GREENFIELD CAMBRIDGE REHABILITATION & HEALTH CARE CENTER CAMPION HEALTH & WELLNESS, INC WESTON CAPE HERITAGE REHABILITATION & HEALTH CARE CENTER BROCKTON CAPE ONE AT BROOKLINE CARE ONE AT HOLYOKE	BLAIRE HOUSE OF WORCESTER	WORCESTER				
BOSTON HOME, INC (THE) BOSTON NURSING CARE & REHABILITATION CTR, THE BOSTON BOURNE MANOR EXTENDED CARE FACILITY BOURNE MANOR EXTENDED CARE FACILITY BOURNE MANOR HEALTHCARE BRAINTREE BRAINTREE BRANDON WOODS OF DARTMOUTH DARTMOUTH BRANDON WOODS OF NEW BEDFORD BRENTWOOD REHABILITATION AND HEALTHCARE CTR (THE) BRENTWOOD REHABILITATION AND HEALTHCARE CTR (THE) BRIGHAM FAULTH AND REHABILITATION CENTER BRIGHAM HEALTH AND REHABILITATION CENTER BRIGHAM HEALTH AND REHABILITATION CENTER BRIGHAM HEALTH CENTER BROCKSTON BROCKTON BRO	BLUE HILLS HEALTH AND REHABILITATION CENTER	STOUGHTON				
BOSTONIAN NURSING CARE & REHABILITATION CTR, THE BOURNE MANOR EXTENDED CARE FACILITY BOURNE MANOR EXTENDED CARE FACILITY BOURNE BRAINTREE MANOR HEALTHCARE BRAINTREE BRAINTREE BRANDON WOODS OF DARTMOUTH DARTMOUTH BRANDON WOODS OF DARTMOUTH DARTMOUTH BRANDON WOODS OF NEW BEDFORD BRENTWOOD REHABILITATION AND HEALTHCARE CTR (THE) BRIARWOOD REHABILITATION & HEALTHCARE CENTER BRIGHAWOOD REHABILITATION & HEALTHCARE CENTER BRIGHON HOUSE REHABILITATION CENTER BRIGHTON HOUSE REHABILITATION & NURSING CENTER BRIGHTON HOUSE REHABILITATION & NURSING CENTER BROCKTON HEALTH CENTER BROCKTON HEALTH CENTER BROCKTON WOODS OF THE WOOD WITH A STANDARD WEBSTER BROCKTON WOODS REHABILITATION & NURSING CENTER BROCKTON WOOD WOOD WOOD WOOD WOOD WOOD WOOD WO	BLUEBERRY HILL REHABILITATION AND HEALTHCARE CTR	BEVERLY				
BOURNE MANOR EXTENDED CARE FACILITY BRAINTREE MANOR HEALTHCARE BRAINTREE BRAINTREE BRANDON WOODS OF DARTMOUTH BRANDON WOODS OF NEW BEDFORD NEW BEDFORD BRENTWOOD REHABILITATION AND HEALTHCARE CTR (THE) BRANDON BRANDON REHABILITATION AND HEALTHCARE CTR (THE) BRIARWOOD REHABILITATION AND HEALTHCARE CENTER BRIDGEWATER NURSINGHOME BRIGHAM HEALTH AND REHABILITATION CENTER RIGHAM HEALTH AND REHABILITATION & NURSING CENTER BROCKTON HOUSE REHABILITATION & NURSING CENTER BROCKTON HEALTH CENTER BROCKTON HEALTH CENTER BROCKTON BROOKSIDE REHABILITATION AND HEALTHCARE CENTER WEBSTER BRUSH HILL CARE CENTER MILTON BROCKED HEALTH CARE CENTER MILTON BROCKED HEALTH CARE CENTER MILTON CAMBRIDGE REHABILITATION & NURSING CENTER GREENFIELD CAMBRIDGE REHABILITATION & HEALTH CARE CENTER SANDWICH CAPE REGENCY REHABILITATION & HEALTH CARE CENTER BROCKHON HEALTH & WELLNESS, INC CAPE HERITAGE REHABILITATION & HEALTH CARE CENTER BROCKHON HEALTH & WELLNESS, INC CAPE HERITAGE REHABILITATION & HEALTH CARE CENTER BROOKSIDE REHABILITATION & HEALTH CARE CENTER SANDWICH CAPE REGENCY REHABILITATION CENTER SCITUATE CAPE REGENCY REHABILITATION & HEALTH CARE CENTER SANDWICH CAPE REGENCY REHABILITATION & HEALTH CAPE CENTER SCITUATE CAPE REGENCY REHABILITATION ENTER SCITUATE CAPE REGENCY REHABILITATION & HEALTH CAPE CENTER SCITUATE CAPE REGENCY REHABILITATION ENTER SCITUATE CAPE REGENCY RE	BOSTON HOME, INC (THE)	BOSTON				
BRAINTREE MANOR HEALTHCARE BRANDON WOODS OF DARTMOUTH DARTMOUTH BRANDON WOODS OF NEW BEDFORD NEW BEDFORD NEW BEDFORD BRENTWOOD REHABILITATION AND HEALTHCARE CTR (THE) DANVERS BRIARWOOD REHABILITATION & HEALTHCARE CENTER NEEDHAM BRIDGEWATER NURSING HOME BRIGHAM HEALTH AND REHABILITATION CENTER BRIGHTON HOUSE REHABILITATION & NURSING CENTER BROCKTON BROCKTON HEALTH CENTER BROCKTON BROCKSIDE REHABILITATION AND HEALTHCARE CENTER BROCKTON BROOKSIDE REHABILITATION AND HEALTHCARE CENTER BROCKTON BROOKSIDE REHABILITATION AND HEALTHCARE CENTER WEBSTER BUSCH HILL CARE CENTER BUCKLEY-GREENFIELD HEALTHCARE CENTER GREENFIELD CAMBRIDGE REHABILITATION & NURSING CENTER CAMBRIDGE REHABILITATION & NURSING CENTER BUCKLEY-GREENFIELD HEALTHCARE CENTER CAMBRIDGE REHABILITATION & HEALTH CARE CENTER CAMBRIDGE REHABILITATION & HEALTH CARE CENTER CAPE HERITAGE REHABILITATION & HEALTH CARE CENTER BRONDICH CAPE HERITAGE REHABILITATION & HEALTH CARE CENTER BRONDICH CAPE HERITAGE REHABILITATION & HEALTH CARE CENTER BRONDICH CAPE AT BROOKLINE CARE ONE AT BROOKLINE CARE ONE AT BROOKLINE BROOKLINE CARE ONE AT BROOKLINE BROOKLINE CARE ONE AT BROOKLINE CARE ONE AT BROOKLINE BROOKLINE CARE ONE AT BROOKLINE CARE ONE AT BROOKLINE CARE ONE AT BROOKLINE BROOKLINE CARE ONE AT BROOKLINE CARE ONE AT BROOKLINE BROOKLINE CARE ONE AT	BOSTONIAN NURSING CARE & REHABILITATION CTR, THE	BOSTON				
BRANDON WOODS OF DARTMOUTH BRANDON WOODS OF NEW BEDFORD BRENTWOOD REHABILITATION AND HEALTHCARE CENTER BRIGHWOOD REHABILITATION & HEALTHCARE CENTER BRIDGEWATER NURSING HOME BRIDGEWATER NURSING HOME BRIGHAM HEALTH AND REHABILITATION CENTER BRIGHTON HOUSE REHABILITATION & NURSING CENTER BROCKTON BROCKTON HEALTH CENTER BROCKTON BROOKSIDE REHABILITATION AND HEALTHCARE CENTER BROCKTON BROOKSIDE REHABILITATION AND HEALTHCARE CENTER BROCKTON BROOKSIDE REHABILITATION AND HEALTHCARE CENTER BROCK MILTON BROOKSIDE REHABILITATION AND HEALTHCARE CENTER BROCK MILTON BROOKSIDE REHABILITATION AND HEALTHCARE CENTER CAMBRIDGE REHABILITATION & NURSING CENTER CAMBRIDGE REHABILITATION & NURSING CENTER CAMBRIDGE REHABILITATION & HEALTH CARE CENTER CAPE REGENCY REHABILITATION & HEALTH CARE CENTER BROCK MESTON CAPE REGENCY REHABILITATION & HEALTH CARE CENTER BROOKLINE CAPE ONE AT BROOKLINE CARE ONE AT BROOKLINE CARE ONE AT BROOKLINE CARE ONE AT ESSEX PARK BEVERLY CARE ONE AT HOLYOKE	BOURNE MANOR EXTENDED CARE FACILITY	BOURNE				
BRANDON WOODS OF NEW BEDFORD BRENTWOOD REHABILITATION AND HEALTHCARE CENTER BRIARWOOD REHABILITATION & HEALTHCARE CENTER BRIDGEWATER NURSING HOME BRIDGEWATER NURSING HOME BRIGHAM HEALTH AND REHABILITATION CENTER BRIGHAM HEALTH AND REHABILITATION CENTER BRIGHAM HEALTH AND REHABILITATION & NURSING CENTER BRIGHAM HEALTH CENTER BROCKTON HEALTH CENTER BROCKTON HEALTH CENTER BROCKTON HEALTH CENTER BROCKHAVEN AT LEXINGTON BROOKSIDE REHABILITATION AND HEALTHCARE CENTER BRUSH HILL CARE CENTER BRUSH HILL CARE CENTER GREENFIELD CAMBRIDGE REHABILITATION & NURSING CENTER CAMBRIDGE REHABILITATION & NURSING CENTER CAMBRIDGE REHABILITATION & NURSING CENTER CAMBRIDGE REHABILITATION & HEALTH CARE CENTER CAPE HERITAGE REHABILITATION & HEALTH CARE CENTER CAPE HERITAGE REHABILITATION & HEALTH CARE CENTER CAPE REGENCY REHABILITATION & HEALTH CARE CENTER CAPE REGENCY REHABILITATION & HEALTH CARE CENTER CARE ONE AT BROOKLINE BROOKLINE CARE ONE AT BROOKLINE BROOKLINE CARE ONE AT ESSEX PARK BEVERLY CARE ONE AT HOLYOKE	BRAINTREE MANOR HEALTHCARE	BRAINTREE				
BRENTWOOD REHABILITATION AND HEALTHCARE CETR (THE) BRIARWOOD REHABILITATION & HEALTHCARE CENTER BRIDGEWATER NURSING HOME BRIDGEWATER NURSING HOME BRIGHAM HEALTH AND REHABILITATION CENTER BRIGHTON HOUSE REHABILITATION & NURSING CENTER BROCKTON BROCKTON HEALTH CENTER BROCKTON BROCKHAVEN AT LEXINGTON BROOKSIDE REHABILITATION AND HEALTHCARE CENTER BRUSH HILL CARE CENTER BULCKLEY-GREENFIELD HEALTHCARE CENTER CAMBRIDGE REHABILITATION & NURSING CENTER CAMBRIDGE CAMPION HEALTH & WELLNESS, INC WESTON CAPE HERITAGE REHABILITATION & HEALTH CARE CENTER BARNSTABLE CARDON NURSING & REHABILITATION & HEALTH CARE CENTER BARNSTABLE CARDON NURSING & REHABILITATION & HEALTH CARE CENTER CARDON NURSING & REHABILITATION & HEALTH CARE CENTER BARNSTABLE CARDON NURSING & REHABILITATION & HEALTH CARE CENTER CARDON NURSING & REHABILITATION & HEALTH CARE CENTER BARNSTABLE CARDON AT CONCORD CARE ONE AT BROOKLINE BROOKLINE CARE ONE AT CONCORD CARE ONE AT CONCORD CARE ONE AT HOLYOKE	BRANDON WOODS OF DARTMOUTH	DARTMOUTH				
BRIARWOOD REHABILITATION & HEALTHCARE CENTER BRIDGEWATER NURSING HOME BRIDGEWATER BROCKTON BRIDGEWATER BROCKTON BROCKTON HEALTH CENTER BROCKTON BROCKSION BROCKSIDE REHABILITATION AND HEALTHCARE CENTER BRUSH HILL CARE CENTER BULL CARE CENTER BULL CARE CENTER BUCKLEY-GREENFIELD CAMBRIDGE REHABILITATION & NURSING CENTER CAMBRIDGE CAMPION HEALTH & WELLNESS, INC CAMPION HEALTH & WELLNESS, INC WESTON CAPE HERITAGE REHABILITATION & HEALTH CARE CENTER BARNSTABLE CARDIGAN NURSING & REHABILITATION CENTER CARE ONE AT BROOKLINE BROOKLINE BROOKLINE BROOKLINE BROOKLINE CARE ONE AT BROOKLINE CARE ONE AT CONCORD CARE ONE AT ESSEX PARK BEVERLY CARE ONE AT HOLYOKE	BRANDON WOODS OF NEW BEDFORD	NEW BEDFORD				
BRIDGEWATER NURSING HOME BRIGHAM HEALTH AND REHABILITATION CENTER BRIGHTON HOUSE REHABILITATION & NURSING CENTER BROCKTON HEALTH CENTER BROCKTON HEALTH CENTER BROCKHAVEN AT LEXINGTON BROCKSIDE REHABILITATION AND HEALTHCARE CENTER BRUSH HILL CARE CENTER BRUSH HILL CARE CENTER BRUSH HILL CARE CENTER BUCKLEY-GREENFIELD HEALTHCARE CENTER GREENFIELD CAMBRIDGE REHABILITATION & NURSING CENTER CAMBRIDGE REHABILITATION & NURSING CENTER CAMBRIDGE CAMPION HEALTH & WELLNESS, INC CAPE HERITAGE REHABILITATION & HEALTH CARE CENTER BARNSTABLE CARE ONE AT BROOKLINE CARE ONE AT BROOKLINE CARE ONE AT BROOKLINE CARE ONE AT CONCORD CARE ONE AT CONCORD CARE ONE AT CONCORD CARE ONE AT HOLYOKE	BRENTWOOD REHABILITATION AND HEALTHCARE CTR (THE)	DANVERS				
BRIGHAM HEALTH AND REHABILITATION CENTER BRIGHTON HOUSE REHABILITATION & NURSING CENTER BROCKTON BROCKTON HEALTH CENTER BROCKTON BROCKSIDE REHABILITATION AND HEALTHCARE CENTER BRUSH HILL CARE CENTER BUSH HILL CARE CENTER BUSH HILL CARE CENTER BUSH HILL CARE CENTER CAMBRIDGE REHABILITATION & NURSING CENTER CAMBRIDGE REHABILITATION & NURSING CENTER CAMBRIDGE REHABILITATION & NURSING CENTER CAMBRIDGE REHABILITATION & HEALTH CARE CENTER CAMBRIDGE REHABILITATION & HEALTH CARE CENTER CAPE HERITAGE REHABILITATION & HEALTH CARE CENTER CARDINA NURSING & REHABILITATION & HEALTH CARE CENTER CARDINAN NURSING & REHABILITATION CENTER CARE ONE AT BROOKLINE CARE ONE AT CONCORD CARE ONE AT CONCORD CARE ONE AT HOLYOKE	BRIARWOOD REHABILITATION & HEALTHCARE CENTER	NEEDHAM				
BRIGHTON HOUSE REHABILITATION & NURSING CENTER BROCKTON BROCKTON HEALTH CENTER BROCKTON BROCKHAVEN AT LEXINGTON LEXINGTON BROOKSIDE REHABILITATION AND HEALTHCARE CENTER BRUSH HILL CARE CENTER BRUSH HILL CARE CENTER BRUSH HILL CARE CENTER BUSH HILL CARE CENTER CAMBRIDGE REHABILITATION & NURSING CENTER CAMBRIDGE REHABILITATION & NURSING CENTER CAMBRIDGE REHABILITATION & NURSING CENTER CAMPION HEALTH & WELLNESS, INC CAPE HERITAGE REHABILITATION & HEALTH CARE CENTER CAPE REGENCY REHABILITATION & HEALTH CARE CENTER CARE GREEN CY REHABILITATION & HEALTH CARE CENTER CARDIGAN NURSING & REHABILITATION CENTER CARE ONE AT BROOKLINE CARE ONE AT BROOKLINE CARE ONE AT BROOKLINE CARE ONE AT CONCORD CARE ONE AT HOLYOKE HOLYOKE	BRIDGEWATER NURSING HOME	BRIDGEWATER				
BROCKTON HEALTH CENTER BROOKHAVEN AT LEXINGTON LEXINGTON BROOKSIDE REHABILITATION AND HEALTHCARE CENTER BRUSH HILL CARE CENTER BRUSH HILL CARE CENTER BRUSH HILL CARE CENTER BUCKLEY-GREENFIELD HEALTHCARE CENTER CAMBRIDGE REHABILITATION & NURSING CENTER CAMPION HEALTH & WELLNESS, INC CAPE HERITAGE REHABILITATION & HEALTH CARE CENTER CAPE HERITAGE REHABILITATION & HEALTH CARE CENTER CARE GREENCY REHABILITATION & HEALTH CARE CENTER CARDIGAN NURSING & REHABILITATION CENTER CARE ONE AT BROOKLINE CARE ONE AT CONCORD CARE ONE AT HOLYOKE BEVERLY CARE ONE AT HOLYOKE	BRIGHAM HEALTH AND REHABILITATION CENTER	NEWBURYPORT				
BROOKHAVEN AT LEXINGTON BROOKSIDE REHABILITATION AND HEALTHCARE CENTER BRUSH HILL CARE CENTER BRUSH HILL CARE CENTER MILTON BUCKLEY-GREENFIELD HEALTHCARE CENTER CAMBRIDGE REHABILITATION & NURSING CENTER CAMBRIDGE REHABILITATION & NURSING CENTER CAMBRIDGE CAMPION HEALTH & WELLNESS, INC WESTON CAPE HERITAGE REHABILITATION & HEALTH CARE CENTER CAPE REGENCY REHABILITATION & HEALTH CARE CENTER BARNSTABLE CARDIGAN NURSING & REHABILITATION CENTER CARE ONE AT BROOKLINE CARE ONE AT CONCORD CARE ONE AT CONCORD CARE ONE AT HOLYOKE HOLYOKE	BRIGHTON HOUSE REHABILITATION & NURSING CENTER	BOSTON				
BROOKSIDE REHABILITATION AND HEALTHCARE CENTER BRUSH HILL CARE CENTER BUCKLEY-GREENFIELD HEALTHCARE CENTER GREENFIELD CAMBRIDGE REHABILITATION & NURSING CENTER CAMBRIDGE	BROCKTON HEALTH CENTER	BROCKTON				
BRUSH HILL CARE CENTER BUCKLEY-GREENFIELD HEALTHCARE CENTER CAMBRIDGE REHABILITATION & NURSING CENTER CAMBRIDGE CAMBRIDGE REHABILITATION & NURSING CENTER CAMBRIDGE CAMBRI	BROOKHAVEN AT LEXINGTON	LEXINGTON				
BUCKLEY-GREENFIELD HEALTHCARE CENTER CAMBRIDGE REHABILITATION & NURSING CENTER CAMBRIDGE CAMBRID	BROOKSIDE REHABILITATION AND HEALTHCARE CENTER	WEBSTER		0		
CAMBRIDGE REHABILITATION & NURSING CENTER CAMPION HEALTH & WELLNESS, INC CAPE HERITAGE REHABILITATION & HEALTH CARE CENTER CAPE REGENCY REHABILITATION & HEALTH CARE CENTER CAPE REGENCY REHABILITATION & HEALTH CARE CENTER BARNSTABLE CARDIGAN NURSING & REHABILITATION CENTER CARE ONE AT BROOKLINE CARE ONE AT CONCORD CARE ONE AT CONCORD CARE ONE AT ESSEX PARK BEVERLY CARE ONE AT HOLYOKE	BRUSH HILL CARE CENTER	MILTON				
CAMPION HEALTH & WELLNESS, INC CAPE HERITAGE REHABILITATION & HEALTH CARE CENTER CAPE REGENCY REHABILITATION & HEALTH CARE CENTER BARNSTABLE CARDIGAN NURSING & REHABILITATION CENTER CARE ONE AT BROOKLINE CARE ONE AT CONCORD CARE ONE AT CONCORD CARE ONE AT ESSEX PARK BEVERLY CARE ONE AT HOLYOKE	BUCKLEY-GREENFIELD HEALTHCARE CENTER	GREENFIELD				
CAPE HERITAGE REHABILITATION & HEALTH CARE CENTER CAPE REGENCY REHABILITATION & HEALTH CARE CENTER BARNSTABLE CARDIGAN NURSING & REHABILITATION CENTER CARE ONE AT BROOKLINE CARE ONE AT CONCORD CARE ONE AT ESSEX PARK BEVERLY CARE ONE AT HOLYOKE	CAMBRIDGE REHABILITATION & NURSING CENTER	CAMBRIDGE				
CAPE REGENCY REHABILITATION & HEALTH CARE CENTER CARDIGAN NURSING & REHABILITATION CENTER SCITUATE CARE ONE AT BROOKLINE CARE ONE AT CONCORD CARE ONE AT ESSEX PARK BEVERLY CARE ONE AT HOLYOKE BARNSTABLE BOOKLINE CONCORD CONCORD DOM:	CAMPION HEALTH & WELLNESS, INC	WESTON				
CARDIGAN NURSING & REHABILITATION CENTER CARE ONE AT BROOKLINE CARE ONE AT CONCORD CARE ONE AT ESSEX PARK BEVERLY CARE ONE AT HOLYOKE SCITUATE BROOKLINE CONCORD CONCORD DOM: D	CAPE HERITAGE REHABILITATION & HEALTH CARE CENTER	SANDWICH				
CARE ONE AT BROOKLINE CARE ONE AT CONCORD CONCORD CARE ONE AT ESSEX PARK BEVERLY CARE ONE AT HOLYOKE BROOKLINE CONCORD D D D D D D D D D D D D	CAPE REGENCY REHABILITATION & HEALTH CARE CENTER	BARNSTABLE				
CARE ONE AT CONCORD CARE ONE AT ESSEX PARK BEVERLY CARE ONE AT HOLYOKE HOLYOKE	CARDIGAN NURSING & REHABILITATION CENTER	SCITUATE				
CARE ONE AT ESSEX PARK CARE ONE AT HOLYOKE BEVERLY HOLYOKE	CARE ONE AT BROOKLINE	BROOKLINE				
CARE ONE AT HOLYOKE HOLYOKE	CARE ONE AT CONCORD	CONCORD				
	CARE ONE AT ESSEX PARK	BEVERLY				
CARE ONE AT LEXINGTON LEXINGTON	CARE ONE AT HOLYOKE	HOLYOKE				
	CARE ONE AT LEXINGTON	LEXINGTON				

CARE ONE AT LOWELL	Lower		 <u> </u>	
CARE ONE AT LOWELL	LOWELL			
CARE ONE AT MILLBURY	MILLBURY			
CARE ONE AT NEW BEDFORD	NEW BEDFORD			
CARE ONE AT NEWTON	NEWTON			
CARE ONE AT NORTHAMPTON	NORTHAMPTON			
CARE ONE AT PEABODY	PEABODY			
CARE ONE AT RANDOLPH	RANDOLPH			
CARE ONE AT REDSTONE	EAST LONGMEADOW			
CARE ONE AT WEYMOUTH	WEYMOUTH			
CARE ONE AT WILMINGTON	WILMINGTON			
CARLETON-WILLARD VILLAGE RETIREMENT & NURSING CTR	BEDFORD			
CARLYLE HOUSE	FRAMINGHAM			
CARVALHO GROVE HEALTH AND REHABILITATION CENTER	FALL RIVER			
CASA DE RAMANA REHABILITATION CENTER	FRAMINGHAM			
CATHOLIC MEMORIAL HOME	FALL RIVER			
CEDAR VIEW REHABILITATION AND HEALTHCARE CENTER	METHUEN			
CEDARWOOD GARDENS	FRANKLIN			
CENTER FOR EXTENDED CARE AT AMHERST	AMHERST			
CHAPIN CENTER	SPRINGFIELD			
CHARLENE MANOR EXTENDED CARE FACILITY	GREENFIELD			
CHESTNUT HILL OF EAST LONGMEADOW	EAST LONGMEADOW			
CHESTNUT WOODS REHABILITATION AND HEALTHCARE CTR	SAUGUS			
CHETWYNDE HEALTHCARE	NEWTON			
CHICOPEE REHABILITATION AND NURSING	CHICOPEE			
CHRISTOPHER HOUSE OF WORCESTER	WORCESTER			
CLIFTON REHABILITATION NURSING CENTER	SOMERSET			
COLEMAN HOUSE	NORTHBOROUGH			
COLONY CENTER FOR HEALTH & REHABILITATION	ABINGTON			
COMMONS RESIDENCE AT ORCHARD COVE	CANTON			
CONTINUING CARE AT BROOKSBY VILLAGE	PEABODY			
COPLEY AT STOUGHTON - BAYSTATE CONSOLIDATED PROPER	STOUGHTON			
COUNTRY CENTER FOR HEALTH & REHABILITATION	NEWBURYPORT			
COUNTRY GARDENS HEALTH AND REHABILITATION CENTER	SWANSEA			
COUNTRYSIDE HEALTH CARE OF MILFORD	MILFORD			
COURTYARD NURSING CARE CENTER	MEDFORD			
CRANEVILLE PLACE REHABILITATION & SKILLED CARE CT	DALTON			
DAY BROOK VILLAGE SENIOR LIVING	HOLYOKE			
DEDHAM HEALTHCARE	DEDHAM			
DEN-MAR HEALTH AND REHABILITATION CENTER	ROCKPORT			
DEXTER HOUSE HEALTHCARE	MALDEN			
DWYER HOME	WEYMOUTH			

DYOUNLE SENIOR CARE LAST LONGMEADOW SKILLED NURSING CENTER EAST LONGMEADOW SKILLED NURSING CENTER CAST LONGMEADOW SKILLED NURSING CENTER CHELSEA LANGE CENTER AT HADLEY HADLEY LUZABETH SETON WELLSELEY LUST CENTER FOR HEALTH & BEHABILITATION NATICK LUS NURSING HOME (THE) NORWOOD LUSING HOME (THE) NORWOOD LUSING HADLE THE SETON WELLSE NURSING HOME (THE) MELROSE LUS HURSING HOME (THE) MELROSE LUMBIST HEALTHCARE (THE) FAIR HADLEY ALTHCARE CENTER LOWELL FAIR HALTHCARE CENTER LOWELL FAIR HEALTHCARE CENTER FALL RIVER FALL RIVER I HEALTHCARE CENTER FALL RIVER FALL RIVER I HEALTHCARE CENTER MONTAGUE FITCHBURG BEALTHCARE FITCHBURG BEALTHCARE FITCHBURG BEALTHCARE FITCHBURG BEALTHCARE FITCHBURG BEALTHCARE FORMOST AT SHARON LUC GARDEN PLACE HEALTHCARE FORMOST AT SHARON LUC GARDEN PLACE HEALTHCARE GREWALD CHARLES HEALTHCARE GREWALD CHARLES HEALTHCARE HARDON PLACE HEALTHCARE GREWALD CHARLES HEALTHCARE GREWALD CHARLES HEALTHCARE HARDON PLACE HEALTHCARE HARDON PLACE HEALTHCARE GARDEN PLACE HEALTHCARE HARDON PLACE HEALTHCARE	DIVOLUMILE CARE FOR ADVANCED THERADY	LOWELL			<u> </u>	1	
EAST LONGMEADOW SKILED NURSING CENTER CASTPOINTE REHAB CENTER CHELSEA LAINE CENTER AT HADLEY LIDT CENTER FOR HEALTH & REHABILITATION NATICK LILY STORM WELLESLEY LILY SETON WELLESLEY LILY STORM WELL STORM WELLESLEY LILY STORM WELLEY LILY STORM WELLESLEY LILY STO	D'YOUVILLE CARE FOR ADVANCED THERAPY	LOWELL					
EASTPOINTE REHAB CENTER CHEISEA ELIANIC CENTER AT HADLEY ELIOT CENTER FOR HEALTH & REHABILITATION MATICK ELIZABETH SETON WELLESLEY ELIS NURSING HOME (THE) MORWOOD ELIMHURST HEALTHCARE (THE) MEROSE ELIS NURSING HOME (THE) MEROSE FALL RIVER FALL RIVER FALL RIVER FALL RIVER FALL RIVER FALL RIVER FITCHBURG BEALTHCARE FITCHBURG BEALTHCARE FITCHBURG BEALTHCARE FITCHBURG BEALTHCARE FITCHBURG BEALTHCARE FITCHBURG BEALTHCARE FOREMOST AT SHARON LLC GARDEN PLACE HEALTHCARE GARDEN PLACE FROM THE MEROSE GERMAN CENTER FOR EXTENDED CARE GERMAN CENTER FOR EXTENDED CARE GERMAN CENTER FOR EXTENDED CARE GOVERNORS CENTER MEDODO GOVERNORS CENTER MEDODO GOVERNORS CENTER MEDODO MESTING & REHABILITATION AND NURSING CENTER MEDODO GOVERNORS CENTER MEDODO MESTING & REHABILITATION CENTER MEDODO MESTING & REHABILITATION CENTER MEDODO MESTING & REHABILITATION AND NURSING CENTER MEDODO MESTING & REHABILITATION AND NURSING CENTER MEDODO MESTING & REHABILITATION AND NURSING CENTER MEDODO MESTING & REHABILITATION CENTER MEDODO MESTING & REHABILITATION AND NURSING CENTER MEDODO MESTING & REHABILITATION CENTER MEDODO MESTING & REHABI							
ELIND CENTER AT HADLEY ELIOT CENTER FOR HEALTH & REHABILITATION NATICK CLIS NURSING HOME (THE) NORWOOD						<u> </u>	
ELIOT CENTER FOR HEALTH & REHABILITATION NATICK ELIZABETH SETON WELLSLEY ELIS NURSING HOME (THE) NORWOOD ELIMHURST HEALTHCARE (THE) MELROSE ELISH NURSING HOME (THE) MELROSE ELISH NURSING A TRANSITIONAL CABE UNIT CONCORD FAIRHAVEN HEALTHCARE CENTER LOWELL FAIRVIEW COMMONS NURSING & REHABILITATION CENTER GREAT BARRINGTON FAIRHAVEN HEALTHCARE FALL RIVER IZWISH HOME, INC FITCHBURG HEALTHCARE FITCHBURG				0			
ELLIS NURSING HOME (THE) ELLIS NURSING EREABILITATION & TRANSITIONAL CARE UNIT CONCORD FAREAUTH HOME (THE) EARLING HE CHARL THE AREA (LINE) FAIR LIVER HEALTHCARE (LINE) FAIL RIVER HEALTHCARE FALL RIVER HEALTHCARE FALL RIVER HABILITATION AND NURSING CENTER FITCHBURG HEALTHCARE FITCHBURG HEALTHCARE FITCHBURG HEALTHCARE GARDNER REHABILITATION AND NURSING CENTER FITCHBURG HEALTHCARE GARDNER REHABILITATION AND NURSING CENTER FAREAUTH (LINE) GERMAN CENTER FOR EXTENDED CARE BOSTON GERMAN CENTER FOR EXTENDED CARE GOVERNORS CENTER GOVERNORS CENTER GOVERNORS CENTER GOVERNORS CENTER GOVERNORS CENTER GOVERNORS CENTER UNSTRICT WAS REHABILITATION CENTER GARDNER GOVERNORS CENTER UNSTRICT WAS REHABILITATION CENTER UNSTRICT WAS REHABILITATION AND NURSING CENTER UNSTRICT WAS REHABILITATION OF THE WAS REFELD GOVERNORS CENTER UNSTRICT WAS REHABILITATION CENTER UNSTRICT WAS REHABILITATION OF THE WAS REFELD GOVERNORS CENTER UNDERSON SENTER U							
ELLIS NURSING HOME (THE) ELMHURST HEALTHCARE (THE) ELMERSON REHABILITATION & TRANSITIONAL CARE UNIT CONCORD FAIRHAVEN HEALTHCARE CENTER LOWELL FALL RIVER HEALTHCARE CENTER FALL RIVER FALL RIVER HEALTHCARE FALL RIVER FALL RIVER FEWISH HOME, INC FALL RIVER FALL RIVER FEWISH HOME, INC FALL RIVER FITCHBURG HEALTHCARE FITCHBURG FOREMOST AT SHARON LLC GARDNER REHABILITATION AND NURSING CENTER GARDNER REHABILITATION AND NURSING CENTER GARDNER REHABILITATION AND NURSING CENTER GARDNER GERMAN CENTER FOR EXTENDED CARE GOVERNORS CENTER GOVERNORS CENTER GOVERNORS CENTER GOVERNORS CENTER GUESTER HEALTHCARE GUARDIAN CENTER (THE) GUARDIAN EARTHCARE GUARDIAN CENTER (THE) BROCKTON HANDACCH FARK REHABILITATION AND NURSING CENTER MUSTIFIELD GUARDIAN CENTER (THE) HANDACCH FARK REHABILITATION AND NURSING CENTER MUSTIFIELD GUARDIAN CENTER (THE) BROCKTON HANDACH AND							
ELMHURST HEALTHCARE (THE) EMERSON REHABILITATION & TRANSITIONAL CARE UNIT CONCORD FAIRHAVEN HEALTHCARE CETTER LOWELL FAIRIVER HEALTHCARE CETTER FALL RIVER HEALTHCARE FALL RIVER HEALTHCARE FALL RIVER HEALTHCARE FALL RIVER FALL RIVER HEALTHCARE FALL RIVER FALL RIVER HEALTHCARE FALL RIVER MONTAGUE FITCHBURG BE FALL THCARE FITCHBURG BE FALL THCARE FITCHBURG BE FALL THCARE FALL RIVER F							
EMERSON REHABILITATION & TRANSITIONAL CARE UNIT FAIRHAVEN HEALTHCARE CENTER FAIL RIVER FALL RIVER FITCHBURG REALTHCARE FITCHBURG REALTHCARE FITCHBURG REALTHCARE FOREMOST AT SHARON LLC GARDEN PLACE HEALTHCARE GOVERNOR SCARCE CENTER MEDFORD GERMAN CENTER FOR EXTENDED CARE GOVERNORS CARE CENTER GOVERNORS CARE CENTER GOVERNORS CENTER GOVERNORS CENTER GOVERNORS CENTER GREENWOOD NURSING & REHABILITATION CENTER WESTFIELD GREENWOOD NURSING & REHABILITATION CENTER WASEFIELD GOVERNORS CENTER GOVERNORS CENTER HANNAH DUSTON HEALTHCARE HANNAH DUSTON HEALTHCARE NEW BEDFORD HATHOWN HANNAH DUSTON HEALTHCARE NEW BEDFORD HATHOWN HANNAH BE GS SHAW HOME HATHAWAW MANOR EXTENDED CARE NEW BEDFORD HATHOWN HANNAH DUSTON HEALTHCARE HERLIEBUIC NURSING & REHABILITATION CENTER HAVERHLEUN HANNAH DUSTON HEALTHCARE HATHAWAWAM HANNAH BENEFIT HANNAH HAN	ELLIS NURSING HOME (THE)	NORWOOD					
FAIRHAVEN HEALTH-CARE CENTER FAIRIVEW COMMONS NURSING & REHABILITATION CENTER FALL RIVER HEALTH-CARE FALL RIVER FALL RIVER HEALTH-CARE FALL RIVER FALL RIVER HEALTH-CARE FALL RIVER FALL RIVER FALL RIVER HEALTH-CARE FALL RIVER FALL R	ELMHURST HEALTHCARE (THE)	MELROSE					
FAILRIVER COMMONS NURSING & REHABILITATION CENTER GREAT BARRINGTON FALL RIVER HEALTHCARE FALL RIVER BUSH HOME, INC FALL RIVER FALL RIV	EMERSON REHABILITATION & TRANSITIONAL CARE UNIT	CONCORD					
FALL RIVER HEALTHCARE FALL RIVER FALL RIVER FALL RIVER FALL RIVER FALL RIVER FALL RIVER FARREN CARE CENTER MONTAGUE FITCHBURG HEALTHCARE FITCHBURG HEALTHCARE FITCHBURG FITCHBURG FITCHBURG HEALTHCARE FITCHBURG HEALTHCARE FITCHBURG GREDNEN PLACE HEALTHCARE GARDNER REHABILITATION AND NURSING CENTER GARDNER BOSTON GERMAN CENTER FOR EXTEMDED CARE BOSTON GLOUESTER HEALTHCARE GOVERNORS CENTER GOVERNORS CENTER GOVERNORS CENTER GOVERNORS CENTER GUARDIAN CENTER (THE) BROCKTON GUARDIAN CENTER (THE) HANCOCK PARK REHABILITATION AND NURSING CENTER MIDDLEBOROUGH HANNAH B G SHAW HOME MIDDLEBOROUGH HANNAH DUSTON HEALTHCARE CENTER HAVERHILL HARBOR HOUSE NURSING SE REHABILITATION CENTER HAVERHILL HARBOR HOUSE NURSING SE REHABILITATION CENTER HINGHAM HATHAWAY MANOR EXTENDED CARE NEW BEDFORD HATHORNE HILL DANVERS HATHARD HAVERHILL HEATHWOOD HEALTHCARE NEWTON HEALTHCARE (THE) HIGHAMB HAVERNILL HERTIAGE HALL NORTH AGAWAM HERMITAGE HALL SOUTH HERITAGE HEALTHCARE (THE) HIGHAMEN FILE HIGHAMBY NORES HIGHAMDS, THE HIGHHAMEN FILE HIGHAMEN FILE HIGHAM	FAIRHAVEN HEALTHCARE CENTER	LOWELL					
FALL RIVER JEWISH HOME, INC FARREN CARE CENTER MONTAGUE FITCHBURG HEALTHCARE FITCHBURG HEALTHCARE FITCHBURG HEALTHCARE FITCHBURG HEALTHCARE FITCHBURG HEALTHCARE FITCHBURG HEALTHCARE FITCHBURG FOREMOST AT SHARON LLC SHARON GARDEN PLACE HEALTHCARE GARDEN PLACE HEALTHCARE GARDEN PLACE HEALTHCARE GARDEN REHABILITATION AND NURSING CENTER GARDEN REHABILITATION AND NURSING CENTER GARDEN REHABILITATION AND NURSING CENTER GERMAN CENTER FOR EXTENDED CARE GERNAN CENTER FOR EXTENDED CARE GLOUCESTER HEALTHCARE GOVERNORS CENTER GOVERNORS CENTER WESTFIELD GOVERNORS CENTER GOVERNORS CENTER WAKEFIELD GUARDIAN CENTER (THE) HANCOCK PARK REHABILITATION AND NURSING CENTER QUINCY HANNAH B G SHAW HOME HANNAH DUSTON HEALTHCARE CENTER HAVERHILL HARBOR HOUSE NURSING & REHABILITATION CENTER HAVERHILL HARBOR HOUSE NURSING & REHABILITATION CENTER HINGHAM HATHAWAY MANOR EXTENDED CARE NEW BEDFORD HATHONE HILL HARDOR HILL DANVERS HEALTHCARE NEW TON HEALTHCARE NEW TON HEALTHCARE NEW TON HERITAGE HALL NORTH AGAWAM HERMITAGE HALL NORTH AGAWAM HERMITAGE HALL NORTH HERITAGE HALL NORTH H	FAIRVIEW COMMONS NURSING & REHABILITATION CENTER	GREAT BARRINGTON					
FARREN CARE CENTER MONTAGUE FITCHBURG HEALTHCARE FITCHBURG FITCHBURG FITCHBURG FITCHBURG FITCHBURG FOREMOST AT SHARON LLC GARDEN PLACE HEALTHCARE GARDNER REHABILITATION AND NURSING CENTER GARDNER REHABILITATION AND NURSING CENTER GARDNER REHABILITATION AND NURSING CENTER GERMAN CENTER FOR EXTENDED CARE BOSTON GLEN RIDGE NURSING CARE CENTER GLOUCESTER MEDFORD GOVERNORS CENTER GOVERNORS CENTER GOVERNORS CENTER GOVERNORS CENTER GOVERNORS CENTER GOVERNORS CENTER GREENWOOD NURSING & REHABILITATION CENTER MAKEFIELD GREENWOOD NURSING & REHABILITATION AND NURSING CENTER GOUNICY MANCOCK PARK REHABILITATION AND NURSING CENTER MIDDLEBOROUGH HANNAH BG SHAW HOME HANNAH BG SHAW HOME HANNAH DUSTON HEALTHCARE CENTER HAVERHILL HARBOR HOUSE NURSING & REHABILITATION CENTER HAVERHILL DANVERS HATHAWAY MANOR EXTENDED CARE NEW BEDFORD HATHAWAY MANOR EXTENDED CARE HARDOR HALL WEST HARDOR HALL WEST HAGAWAM HATHAWAY MANOR EXTENDED CARE HARDOR HALL WEST HARDOR HALL WEST HARDOR HALL WEST HARDOR HALL WEST HIGHLANDS, THE HIGHLANDS, THE HIGHLANDS, THE HIGHLANDS, THE HIGHLANDS, THE	FALL RIVER HEALTHCARE	FALL RIVER					
FITCHBURG HEALTHCARE FITCHBURG FITCHBURG FITCHBURG REHABILITATION AND NURSING CENTER FITCHBURG FOREMOST AT SHARON LLC SHARON GARDEN PLACE HEALTHCARE ATTLEBORO GARDEN PLACE HEALTHCARE GARDEN PLACE HEALTHCARE GARDER REHABILITATION AND NURSING CENTER GARDER GERMAN CENTER FOR EXTENDED CARE BOSTON GERNIAN CENTER FOR EXTENDED CARE GLOUCESTER MEDFORD GLOUCESTER HEALTHCARE GOVERNORS CENTER GOVERNORS CENTER WESTFIELD GUARDIAN CENTER (THE) BROCKTON HANCOCK PARK REHABILITATION AND NURSING CENTER QUINCY HANNAH B G SHAW HOME MIDDLEBOROUGH HANNAH DUSTON HEALTHCARE CENTER HAVERHILL HARBOR HOUSE NURSING & REHABILITATION CENTER HAVERHILL HATHORNEH RILL HATHORNEH RILL HATHORNEH RILL DANNERS HATHORNEH RILL HATHORNEH RILL HEATHWOOD HEALTHCARE NEW BEDFORD HELLENIC NURSING & REHABILITATION CENTER REWTON HEILENIC NURSING & REHABILITATION CENTER AGAWAM HERITAGE HALL NORTH AGAWAM HERITAGE HALL NORTH HERITAGE HALL WEST AGAWAM HERITAGE HALL WEST HIGHHANDS, THE HIGHLANDS, THE	FALL RIVER JEWISH HOME, INC	FALL RIVER					
FITCHBURG REHABILITATION AND NURSING CENTER FOREMOST AT SHARON LLC SHARON GARDER PLACE HEALTHCARE GARDER PLACE HEALTHCARE GARDER REHABILITATION AND NURSING CENTER GARDER REHABILITATION AND NURSING CENTER GERMAN CENTER FOR EXTENDED CARE BOSTON GLEN RIDGE NURSING CARE CENTER GLOUCESTER BEALTHCARE GOVERNORS CENTER GOVERNORS CENTER GOVERNORS CENTER GOVERNORS CENTER GOVERNORS CENTER GOVERNORS CENTER GOVERNORS REHABILITATION CENTER WASEFIELD GREENWOOD NURSING & REHABILITATION CENTER WASEFIELD GOVERNORS CENTER HANCOCK PARK REHABILITATION AND NURSING CENTER UINCY HANNAH B G SHAW HOME MIDDLEBOROUGH HANNAH DUSTON HEALTHCARE CENTER HAVERHILL HARBOR HOUSE NURSING & REHABILITATION CENTER HAVERHILL HARBOR HOUSE NURSING & REHABILITATION CENTER HAVERHILL HATHONEH HILL HATHONEH HILL DANVERS HEATHWOOD HEALTHCARE NEW BEDFORD HEALTHCARE NEW BEDFORD HEALTHCARE NEW TON HERITAGE HALL NORTH AGAWAM HERNITAGE HALL NORTH AGAWAM HERNITAGE HALL NORTH AGAWAM HERNITAGE HALL NORTH HERITAGE HALL SOUTH AGAWAM HERNITAGE HALL WEST HIGHHANDS, THE HIGHWEW OF NORTHAMPTON	FARREN CARE CENTER	MONTAGUE					
FOREMOST AT SHARON LLC GARDER PLACE HEALTHCARE GARDNER REHABILITATION AND NURSING CENTER GERMAN CENTER FOR EXTENDED CARE BOSTON GLEN RIDGE NURSING CARE CENTER GLOUCESTER HEALTHCARE GLOUCESTER HEALTHCARE GOVERNORS CENTER GREENWOOD NURSING & REHABILITATION CENTER WASEFIELD GUARDIAN CENTER (THE) BROCKTON HANNOOL NURSING & REHABILITATION AND NURSING CENTER GUINCY HANNAH B G SHAW HOME HANNAH B G SHAW HOME HANNAH DUSTON HEALTHCARE CENTER HAVERHILL HARBOR HOUSE NURSING & REHABILITATION CENTER HINGHAM HATHAWAY MANOR EXTENDED CARE NEW BEDFORD HATHORNE HILL DANVERS HEATHWOOD HEALTHCARE NEW BEDFORD HEALTHCARE HEATHWOOD HEALTHCARE NEW BEDFORD HEATHWOOD HEALTHCARE HEATHWOOD HEALTHCARE NEW BEDFORD HEATHWOOD HEALTHCARE HEATHWOOD HEALTHCARE NEW BEDFORD HEALTHCARE HEATHWOOD HEALTHCARE HEATHWOOD HEALTHCARE HEATHWOOD HEALTHCARE HERITAGE HALL NORTH AGAWAM HERITAGE HALL NORTH AGAWAM HERITAGE HALL NORTH HERITAGE HALL WEST AGAWAM HERITAGE HALL WEST HIGHLANDS, THE HIGHLANDS, THE HIGHLANDS, THE HIGHLANDS, THE HIGHLANDSON NORTHAMPTON NORTHAMPTON	FITCHBURG HEALTHCARE	FITCHBURG					
GARDEN PLACE HEALTHCARE GARDNER REHABILITATION AND NURSING CENTER GARDNER GERMAN CENTER FOR EXTENDED CARE BOSTON GLEN RIDGE NURSING CARE CENTER GLOUCESTER HEALTHCARE GLOUCESTER HEALTHCARE GOVERNORS CENTER GOVERNORS CENTER GREENWOOD NURSING & REHABILITATION CENTER HANCOCK PARK REHABILITATION AND NURSING CENTER GUINCY HANNAH B G SHAW HOME HANNAH B G SHAW HOME HANNAH DUSTON HEALTHCARE CENTER HAVERHILL HARDOR HEALTHCARE CENTER HAVERHILL HARDOR HEALTHCARE CENTER HAVERHILL HARDOR HOUSE NURSING & REHABILITATION CENTER HAVERHILL HARDOR HILL DANVERS HEATHWOOD HEALTHCARE NEW BEDFORD HEALTHCARE NEW BEDFORD HEALTHCARE NEW TON HERITAGE HALL NORTH AGAWAM HERITAGE HALL NORTH AGAWAM HERITAGE HALL NORTH HERMITAGE HALL WEST AGAWAM HERITAGE HALL WEST AGAWAM HERMITAGE HALL WEST AGAWAM AGAWA	FITCHBURG REHABILITATION AND NURSING CENTER	FITCHBURG					
GARDNER REHABILITATION AND NURSING CENTER GERMAN CENTER FOR EXTENDED CARE BOSTON GLEN RIDGE NURSING CARE CENTER GLOUCESTER HEALTHCARE GOVERNORS CENTER GOVERNORS CENTER GREENWOOD NURSING & REHABILITATION CENTER GUARDIAN CENTER (THE) HANCOCK PARK REHABILITATION AND NURSING CENTER HANNAH B G SHAW HOME HANNAH DUSTON HEALTHCARE CENTER HARBOR HOUSE NURSING & REHABILITATION CENTER HARBOR HOUSE NURSING & REHABILITATION CENTER HATHAWAY MANOR EXTENDED CARE HATHAWAY MANOR EXTENDED CARE HEATHWOOD HEALTHCARE HEALTHWOOD HEALTHCARE NEW BOFFORD HEALTHCARE NEW TON HERITAGE HALL NORTH AGAWAM HERITAGE HALL WEST AGAWAM HERITAGE HALL WEST NORTHEAMTON NORTHAMPTON	FOREMOST AT SHARON LLC	SHARON					
GERMAN CENTER FOR EXTENDED CARE GLOUCESTER HEALTHCARE GLOUCESTER HEALTHCARE GOVERNORS CENTER GREENWOOD NURSING & REHABILITATION CENTER GREENWOOD NURSING & REHABILITATION CENTER GREENWOOD NURSING & REHABILITATION CENTER GUARDIAN CENTER (THE) HANCOCK PARK REHABILITATION AND NURSING CENTER HANNAH B G SHAW HOME HANNAH B G SHAW HOME HANNAH DUSTON HEALTHCARE CENTER HARBOR HOUSE NURSING & REHABILITATION CENTER HARBOR HOUSE NURSING & REHABILITATION CENTER HATHAWAY MANOR EXTENDED CARE HATHAWAY MANOR EXTENDED CARE HATHORNE HILL DANVERS HEATHWOOD HEALTHCARE HELLENIC NURSING & REHABILITATION CENTER HELLENIC NURSING & REHABILITATION CENTER HELLENIC NURSING & REHABILITATION CENTER HERITAGE HALL NORTH AGAWAM HERITAGE HALL SOUTH AGAWAM HERITAGE HALL WEST AGAWAM HERITAGE HALL WEST HIGHLANDS, THE HIGHVIEW OF NORTHAMPTON NORTHAMPTON	GARDEN PLACE HEALTHCARE	ATTLEBORO					
GLEN RIDGE NURSING CARE CENTER GLOUCESTER HEALTHCARE GLOUCESTER GOVERNORS CENTER GOVERNORS CENTER GREENWOOD NURSING & REHABILITATION CENTER GUARDIAN CENTER (THE) HANCOCK PARK REHABILITATION AND NURSING CENTER GUINCY HANNAH B G SHAW HOME HANNAH DUSTON HEALTHCARE CENTER HAVERHILL HARBOR HOUSE NURSING & REHABILITATION CENTER HATHAWAY MANOR EXTENDED CARE HATHAWAY MANOR EXTENDED CARE HEATHWOOD HEALTHCARE HEATHWOOD HEALTHCARE HELLENIC NURSING & REHABILITATION CENTER HERITAGE HALL NORTH HERITAGE HALL SOUTH HERITAGE HALL SOUTH HERITAGE HALL WEST HERITAGE HALL WEST HIGHLANDS, THE HIGHLANDS, THE HIGHLANDS, THE HIGHLANDS, THE HIGHLANDS, THE HIGHLANDS, THE HIGHLAMDPTON NORTHAMPTON	GARDNER REHABILITATION AND NURSING CENTER	GARDNER					
GLOUCESTER HEALTHCARE GOVERNORS CENTER WESTFIELD GREENWOOD NURSING & REHABILITATION CENTER WAKEFIELD GUARDIAN CENTER (THE) HANCACK PARK REHABILITATION AND NURSING CENTER QUINCY HANNAH B G SHAW HOME MIDDLEBOROUGH HANNAH DUSTON HEALTHCARE CENTER HAVERHILL HARBOR HOUSE NURSING & REHABILITATION CENTER HINGHAM HATHAWAY MANOR EXTENDED CARE NEW BEDFORD HATHORNE HILL HEATHWOOD HEALTHCARE HELLENIC NURSING & REHABILITATION CENTER HELLENIC NURSING & REHABILITATION CENTER HELLENIC NURSING & REHABILITATION CENTER HERITAGE HALL NORTH AGAWAM HERITAGE HALL SOUTH HERITAGE HALL SOUTH HERITAGE HALL WEST HERITAGE HEALTHCARE (THE) HIGHLANDS, THE HIGHLANDS, THE HIGHLANDS, THE HIGHLANDS, THE HIGHLANDFON NORTHAMPTON	GERMAN CENTER FOR EXTENDED CARE	BOSTON					
GOVERNORS CENTER GREENWOOD NURSING & REHABILITATION CENTER GUARDIAN CENTER (THE) HANCOCK PARK REHABILITATION AND NURSING CENTER QUINCY HANNAH B G SHAW HOME HANNAH DUSTON HEALTHCARE CENTER HAVERHILL HARBOR HOUSE NURSING & REHABILITATION CENTER HINGHAM HATHAWAY MANOR EXTENDED CARE HATHAWAY MANOR EXTENDED CARE HEATHWOOD HEALTHCARE HELLENIC NURSING & REHABILITATION CENTER HELLENIC NURSING & REHABILITATION CENTER HERITAGE HALL NORTH HERITAGE HALL SOUTH HERITAGE HALL SOUTH HERITAGE HALL WEST HERMITAGE HEALTHCARE (THE) HIGHLANDS, THE HIGHLANDS, THE HIGHVIEW OF NORTHAMPTON	GLEN RIDGE NURSING CARE CENTER	MEDFORD					
GREENWOOD NURSING & REHABILITATION CENTER GUARDIAN CENTER (THE) BROCKTON HANCOCK PARK REHABILITATION AND NURSING CENTER QUINCY HANNAH B G SHAW HOME MIDDLEBOROUGH HANNAH DUSTON HEALTHCARE CENTER HAVERHILL HARBOR HOUSE NURSING & REHABILITATION CENTER HINGHAM HATHAWAY MANOR EXTENDED CARE HATHORNE HILL DANVERS HEATHWOOD HEALTHCARE HELLENIC NURSING & REHABILITATION CENTER HELLENIC NURSING & REHABILITATION CENTER HERITAGE HALL NORTH HERITAGE HALL SOUTH HIGHAURDS, THE HIGHLANDS, THE HIGHLANDS, THE HIGHLANDS, THE HIGHLANDS, THE HIGHLANDS, THE HIGHLANDS NORTHAMPTON	GLOUCESTER HEALTHCARE	GLOUCESTER					
GUARDIAN CENTER (THE) HANCOCK PARK REHABILITATION AND NURSING CENTER QUINCY HANNAH B G SHAW HOME HANNAH DUSTON HEALTHCARE CENTER HAVERHILL HARBOR HOUSE NURSING & REHABILITATION CENTER HINGHAM HATHAWAY MANOR EXTENDED CARE HATHORNE HILL DANVERS HEALTHCARE HELLENIC NURSING & REHABILITATION CENTER HELLENIC NURSING & REHABILITATION CENTER HELLENIC NURSING & REHABILITATION CENTER HERITAGE HALL NORTH HERITAGE HALL SOUTH HERITAGE HALL WEST HINGHAM HERITAGE HEALTHCARE (THE) WORCESTER HIGHLANDS, THE HIGHLANDS, THE HIGHVIEW OF NORTHAMPTON	GOVERNORS CENTER	WESTFIELD					
HANCOCK PARK REHABILITATION AND NURSING CENTER HANNAH B G SHAW HOME HANNAH DUSTON HEALTHCARE CENTER HAVERHILL HARBOR HOUSE NURSING & REHABILITATION CENTER HATHAWAY MANOR EXTENDED CARE HATHAWAY MANOR EXTENDED CARE HATHORNE HILL DANVERS HEATHWOOD HEALTHCARE HELLENIC NURSING & REHABILITATION CENTER HELLENIC NURSING & REHABILITATION CENTER CANTON HERITAGE HALL NORTH HERITAGE HALL SOUTH HAGAWAM HERITAGE HALL WEST HIGHLANDS, THE HIGHLANDS, THE HIGHLANDS, THE HIGHLANDSON NORTHAMPTON	GREENWOOD NURSING & REHABILITATION CENTER	WAKEFIELD					
HANNAH B G SHAW HOME HANNAH DUSTON HEALTHCARE CENTER HAVERHILL HARBOR HOUSE NURSING & REHABILITATION CENTER HATHAWAY MANOR EXTENDED CARE HATHAWAY MANOR EXTENDED CARE HATHORNE HILL DANVERS HEATHWOOD HEALTHCARE HELLENIC NURSING & REHABILITATION CENTER HELLENIC NURSING & REHABILITATION CENTER CANTON HERITAGE HALL NORTH AGAWAM HERITAGE HALL SOUTH AGAWAM HERITAGE HALL WEST AGAWAM HERITAGE HEALTHCARE (THE) HIGHLANDS, THE HIGHLANDS, THE HIGHLANDTON NORTHAMPTON	GUARDIAN CENTER (THE)	BROCKTON					
HANNAH DUSTON HEALTHCARE CENTER HAVERHILL HARBOR HOUSE NURSING & REHABILITATION CENTER HINGHAM HATHAWAY MANOR EXTENDED CARE NEW BEDFORD HATHORNE HILL DANVERS HEATHWOOD HEALTHCARE HELLENIC NURSING & REHABILITATION CENTER HELLENIC NURSING & REHABILITATION CENTER HERITAGE HALL NORTH AGAWAM HERITAGE HALL SOUTH AGAWAM HERITAGE HALL WEST AGAWAM HERITAGE HEALTHCARE (THE) HIGHLANDS, THE HIGHVIEW OF NORTHAMPTON NORTHAMPTON	HANCOCK PARK REHABILITATION AND NURSING CENTER	QUINCY					
HARBOR HOUSE NURSING & REHABILITATION CENTER HATHAWAY MANOR EXTENDED CARE NEW BEDFORD HATHORNE HILL DANVERS HEATHWOOD HEALTHCARE NEWTON HELLENIC NURSING & REHABILITATION CENTER CANTON HERITAGE HALL NORTH AGAWAM HERITAGE HALL SOUTH AGAWAM HERITAGE HALL WEST AGAWAM HERITAGE HEALTHCARE (THE) HIGHLANDS, THE HIGHLANDS, THE HIGHLANDTON NORTHAMPTON	HANNAH B G SHAW HOME	MIDDLEBOROUGH					
HATHAWAY MANOR EXTENDED CARE HATHORNE HILL DANVERS HEATHWOOD HEALTHCARE HELLENIC NURSING & REHABILITATION CENTER CANTON HERITAGE HALL NORTH AGAWAM HERITAGE HALL SOUTH AGAWAM HERITAGE HALL WEST AGAWAM HERITAGE HEALTHCARE (THE) WORCESTER HIGHLANDS, THE HIGHVIEW OF NORTHAMPTON	HANNAH DUSTON HEALTHCARE CENTER	HAVERHILL					
HATHORNE HILL HEATHWOOD HEALTHCARE NEWTON HELLENIC NURSING & REHABILITATION CENTER CANTON HERITAGE HALL NORTH AGAWAM HERITAGE HALL SOUTH HERITAGE HALL WEST AGAWAM HERITAGE HEALTHCARE (THE) WORCESTER HIGHLANDS, THE FITCHBURG NORTHAMPTON	HARBOR HOUSE NURSING & REHABILITATION CENTER	HINGHAM					
HEATHWOOD HEALTHCARE HELLENIC NURSING & REHABILITATION CENTER CANTON HERITAGE HALL NORTH AGAWAM HERITAGE HALL SOUTH AGAWAM HERITAGE HALL WEST AGAWAM HERITAGE HEALTHCARE (THE) WORCESTER HIGHLANDS, THE HIGHVIEW OF NORTHAMPTON	HATHAWAY MANOR EXTENDED CARE	NEW BEDFORD					
HELLENIC NURSING & REHABILITATION CENTER CANTON HERITAGE HALL NORTH AGAWAM HERITAGE HALL SOUTH AGAWAM HERITAGE HALL WEST AGAWAM HERMITAGE HEALTHCARE (THE) HIGHLANDS, THE HIGHVIEW OF NORTHAMPTON CANTON AGAWAM AGAWAM AGAWAM BORCESTER HIGHVIEW OF NORTHAMPTON NORTHAMPTON	HATHORNE HILL	DANVERS					
HERITAGE HALL NORTH HERITAGE HALL SOUTH AGAWAM HERITAGE HALL WEST AGAWAM HERMITAGE HEALTHCARE (THE) HIGHLANDS, THE HIGHVIEW OF NORTHAMPTON AGAWAM HIGHVIEW OF NORTHAMPTON AGAWAM HIGHVIEW OF NORTHAMPTON AGAWAM A	HEATHWOOD HEALTHCARE	NEWTON					
HERITAGE HALL SOUTH HERITAGE HALL WEST AGAWAM HERMITAGE HEALTHCARE (THE) WORCESTER HIGHLANDS, THE HIGHVIEW OF NORTHAMPTON AGAWAM HIGHVIEW OF NORTHAMPTON HIGHVIEW OF NORTHAMPTON	HELLENIC NURSING & REHABILITATION CENTER	CANTON					
HERITAGE HALL WEST HERMITAGE HEALTHCARE (THE) WORCESTER HIGHLANDS, THE HIGHVIEW OF NORTHAMPTON AGAWAM WORCESTER HIGHVIEW OF NORTHAMPTON NORTHAMPTON	HERITAGE HALL NORTH	AGAWAM					
HERMITAGE HEALTHCARE (THE) WORCESTER HIGHLANDS, THE FITCHBURG HIGHVIEW OF NORTHAMPTON NORTHAMPTON	HERITAGE HALL SOUTH	AGAWAM					
HIGHLANDS, THE FITCHBURG HIGHVIEW OF NORTHAMPTON NORTHAMPTON	HERITAGE HALL WEST	AGAWAM					
HIGHLANDS, THE FITCHBURG HIGHVIEW OF NORTHAMPTON NORTHAMPTON	HERMITAGE HEALTHCARE (THE)	WORCESTER					
HIGHVIEW OF NORTHAMPTON NORTHAMPTON				Ō			
	,		Ö	Ō			
prince of the common to the control of the control	HILLCREST COMMONS NURSING & REHABILITATION CENTER	PITTSFIELD					

HOLDEN REHABILITATION & NURSING CENTER	HOLDEN			
HOLY TRINITY EASTERN ORTHODOX N & R CENTER	WORCESTER			
HOLYOKE HEALTHCARE CENTER	HOLYOKE			
HUNT NURSING & REHAB CENTER	DANVERS			
JEFFREY & SUSAN BRUDNICK CENTER FOR LIVING	PEABODY			
JESMOND NURSING HOME	NAHANT			
JEWISH HEALTHCARE CENTER	WORCESTER			
JML CARE CENTER INC	FALMOUTH			
JOHN ADAMS HEALTHCARE CENTER	QUINCY			
JOHN SCOTT HOUSE NURSING & REHABILITATION CENTER	BRAINTREE			
JULIAN J LEVITT FAMILY NURSING HOME	LONGMEADOW			
KATZMAN FAMILY CENTER FOR LIVING	CHELSEA			
KEYSTONE CENTER	LEOMINSTER			
KIMBALL FARMS NURSING CARE CENTER	LENOX			
KNOLLWOOD NURSING CENTER	WORCESTER			
LAFAYETTE REHABILITATION & SKILLED NURSING FACILIT	MARBLEHEAD			
LAKEVIEW HOUSE SKLD NRSG AND RESIDENTIAL CARE FAC	HAVERHILL			
LANESSA EXTENDED CARE	WEBSTER			
LASELL HOUSE	NEWTON			
LAUREL RIDGE REHAB AND SKILLED CARE CENTER	BOSTON			
LEDGEWOOD REHABILITATION & SKILLED NURSING CENTER	BEVERLY			
LEE HEALTHCARE	LEE			
LEONARD FLORENCE CENTER FOR LIVING	CHELSEA			
LIBERTY COMMONS	CHATHAM			
LIFE CARE CENTER OF ACTON	ACTON			
LIFE CARE CENTER OF ATTLEBORO	ATTLEBORO			
LIFE CARE CENTER OF AUBURN	AUBURN			
LIFE CARE CENTER OF LEOMINSTER	LEOMINSTER			
LIFE CARE CENTER OF MERRIMACK VALLEY	BILLERICA			
LIFE CARE CENTER OF NASHOBA VALLEY	LITTLETON			
LIFE CARE CENTER OF PLYMOUTH	PLYMOUTH			
LIFE CARE CENTER OF RAYNHAM	RAYNHAM			
LIFE CARE CENTER OF STONEHAM	STONEHAM			
LIFE CARE CENTER OF THE NORTH SHORE	LYNN			
LIFE CARE CENTER OF THE SOUTH SHORE	SCITUATE			
LIFE CARE CENTER OF WEST BRIDGEWATER	WEST BRIDGEWATER			
LIFE CARE CENTER OF WILBRAHAM	WILBRAHAM			
LIGHTHOUSE NURSING CARE CENTER	REVERE			
LINDA MANOR EXTENDED CARE FACILITY	NORTHAMPTON			
LINDEN PONDS	HINGHAM			
LONGMEADOW OF TAUNTON	TAUNTON			

LUTHERAN REHABILITATION & SKILLED CARE CENTER LYDIA TAFT HOUSE M I NURSING & RESTORATIVE CENTER MADONNA MANOR NURSING HOME MAPLES REHABILITATION & NURSING CENTER WRENTHAM MAPLEWOOD REHAB AND NURSING SPRINGFIELD WORCESTER UXBRIDGE LAWRENCE NORTH ATTLEBORO MRESBURY	LOCANG LAVEGIDE AT DEEDS LANDING	CDDINICEIELD			1
LYDIA TAFT HOUSE M I NURSING & RESTORATIVE CENTER LAWRENCE MADONNA MANOR NURSING HOME MAPLES REHABILITATION & NURSING CENTER WRENTHAM	LOOMIS LAKESIDE AT REEDS LANDING	SPRINGFIELD			
M I NURSING & RESTORATIVE CENTER MADONNA MANOR NURSING HOME MAPLES REHABILITATION & NURSING CENTER LAWRENCE NORTH ATTLEBORO WRENTHAM					
MADONNA MANOR NURSING HOME NORTH ATTLEBORO MAPLES REHABILITATION & NURSING CENTER WRENTHAM					
MAPLES REHABILITATION & NURSING CENTER WRENTHAM					
IMAPI EWOOD REHAB, AND NURSING IAMESBURY III III III III III III III III III I					
	MAPLEWOOD REHAB AND NURSING				
MARIAN MANOR BOSTON			0		
MARIAN MANOR OF TAUNTON TAUNTON	MARIAN MANOR OF TAUNTON	TAUNTON			
MARISTHILL NURSING & REHABILITATION CENTER WALTHAM	MARISTHILL NURSING & REHABILITATION CENTER	WALTHAM			
MARLBOROUGH HILLS REHABILITATION & HLTH CARE CTR MARLBOROUGH	MARLBOROUGH HILLS REHABILITATION & HLTH CARE CTR	MARLBOROUGH			
MARY ANN MORSE NURSING & REHABILITATION NATICK	MARY ANN MORSE NURSING & REHABILITATION				
MARY'S MEADOW AT PROVIDENCE PLACE HOLYOKE	MARY'S MEADOW AT PROVIDENCE PLACE	HOLYOKE			
MASCONOMET HEALTHCARE CENTER TOPSFIELD	MASCONOMET HEALTHCARE CENTER	TOPSFIELD			
MATTAPAN HEALTH & REHABILITATION CENTER BOSTON	MATTAPAN HEALTH & REHABILITATION CENTER	BOSTON			
MAYFLOWER PLACE NURSING & REHABILITATION CENTER YARMOUTH	MAYFLOWER PLACE NURSING & REHABILITATION CENTER	YARMOUTH			
MEADOW GREEN NURSING AND REHABILITATION CENTER WALTHAM	MEADOW GREEN NURSING AND REHABILITATION CENTER	WALTHAM			
MEADOWS OF CENTRAL MASSACHUSETTS (THE) LEICESTER	MEADOWS OF CENTRAL MASSACHUSETTS (THE)	LEICESTER			
MEADOWS, THE NORTH ANDOVER	MEADOWS, THE	NORTH ANDOVER			
MEDFORD REHABILITATION AND NURSING CENTER MEDFORD	MEDFORD REHABILITATION AND NURSING CENTER	MEDFORD			
MEDWAY COUNTRY MANOR SKILLED NURSING & REHABILITAT MEDWAY	MEDWAY COUNTRY MANOR SKILLED NURSING & REHABILITAT	MEDWAY			
MELROSE HEALTHCARE MELROSE	MELROSE HEALTHCARE	MELROSE			
MEMORY SUPPORT OF HERITAGE HALL AGAWAM	MEMORY SUPPORT OF HERITAGE HALL	AGAWAM			
MILFORD CENTER MILFORD	MILFORD CENTER	MILFORD			
MONT MARIE REHABILITATION & HEALTHCARE CENTER HOLYOKE	MONT MARIE REHABILITATION & HEALTHCARE CENTER	HOLYOKE			
MOUNT CARMEL CARE CENTER LENOX	MOUNT CARMEL CARE CENTER	LENOX			
MOUNT SAINT VINCENT CARE CENTER HOLYOKE	MOUNT SAINT VINCENT CARE CENTER	HOLYOKE			
MT GREYLOCK EXTENDED CARE FACILITY PITTSFIELD	MT GREYLOCK EXTENDED CARE FACILITY	PITTSFIELD			
NEMASKET HEALTHCARE CENTER MIDDLEBOROUGH	NEMASKET HEALTHCARE CENTER	MIDDLEBOROUGH			
NEVILLE CENTER AT FRESH POND FOR NURSING & REHAB CAMBRIDGE	NEVILLE CENTER AT FRESH POND FOR NURSING & REHAB	CAMBRIDGE			
NEVINS NURSING & REHABILITATION CENTER METHUEN	NEVINS NURSING & REHABILITATION CENTER	METHUEN			
NEW BEDFORD JEWISH CONVALESCENT HOME, INC NEW BEDFORD	NEW BEDFORD JEWISH CONVALESCENT HOME, INC	NEW BEDFORD			
NEW ENGLAND HOMES FOR THE DEAF, INC DANVERS	NEW ENGLAND HOMES FOR THE DEAF, INC	DANVERS			
NEW ENGLAND PEDIATRIC CARE BILLERICA O	NEW ENGLAND PEDIATRIC CARE	BILLERICA			
NEW ENGLAND SINAI HOSPITAL TRANSITIONAL CARE UNIT STOUGHTON	NEW ENGLAND SINAI HOSPITAL TRANSITIONAL CARE UNIT	STOUGHTON			
NEWBRIDGE ON THE CHARLES SKILLED NURSING FACILITY DEDHAM	NEWBRIDGE ON THE CHARLES SKILLED NURSING FACILITY	DEDHAM			
NEWTON WELLESLEY CENTER FOR ALZHEIMER'S CARE WELLESLEY	NEWTON WELLESLEY CENTER FOR ALZHEIMER'S CARE	WELLESLEY			
NORTH ADAMS COMMONS NURSING & REHABILITATION CENTE NORTH ADAMS	NORTH ADAMS COMMONS NURSING & REHABILITATION CENTE	NORTH ADAMS			
NORTH END REHABILITATION AND HEALTHCARE CENTER BOSTON	NORTH END REHABILITATION AND HEALTHCARE CENTER	BOSTON			
NORTHWOOD REHABILITATION & HEALTHCARE CENTER LOWELL	NORTHWOOD REHABILITATION & HEALTHCARE CENTER	LOWELL			
NORWOOD HEALTHCARE NORWOOD	NORWOOD HEALTHCARE	NORWOOD			

NOTRE DAME LONG TERM CARE CENTER	WORCESTER			
OAK KNOLL HEALTHCARE CENTER	FRAMINGHAM			
OAKDALE REHABILITATION & SKILLED NURSING CENTER	WEST BOYLSTON			
OAKHILL HEALTHCARE	MIDDLEBOROUGH			
OAKS, THE	NEW BEDFORD			
ODD FELLOWS HOME OF MASSACHUSETTS	WORCESTER			
OUR LADYS HAVEN OF FAIRHAVEN INC	FAIRHAVEN			
OVERLOOK MASONIC HEALTH CENTER	CHARLTON			
OXFORD REHABILITATION & HEALTH CARE CENTER, THE	HAVERHILL			
PALM SKILLED NRSING CR & CTR FOR REHAB EXCELLENCE	CHELMSFORD			
PALMER HEALTHCARE CENTER	PALMER			1
PARK AVENUE HEALTH CENTER	ARLINGTON			†
PARK PLACE REHABILITATION & SKILLED CARE CENTER	BOSTON			1
PARKWAY HEALTH AND REHABILITATION CENTER	BOSTON	Ö		
PARSONS HILL REHABILITATION & HEALTH CARE CENTER	WORCESTER			
PAVILION , THE	BARNSTABLE			
PENACOOK PLACE, INC	HAVERHILL			
PHILLIPS MANOR NURSING HOME	LYNN			
PILGRIM REHABILITATION & SKILLED NURSING CENTER	PEABODY			
PINE KNOLL NURSING CENTER	LEXINGTON			
PLEASANT BAY OF BREWSTER REHAB CENTER	BREWSTER			
PLYMOUTH HARBORSIDE HEALTHCARE	PLYMOUTH			
PLYMOUTH REHABILITATION & HEALTH CARE CENTER	PLYMOUTH			
POET'S SEAT HEALTH CARE CENTER	GREENFIELD			
POPE NURSING HOME	WEYMOUTH			
PORT HEALTHCARE CENTER	NEWBURYPORT			
PRESCOTT HOUSE	NORTH ANDOVER			
PRESENTATION REHAB AND SKILLED CARE CENTER	BOSTON			
QUABBIN VALLEY HEALTHCARE	ATHOL			
QUABOAG REHABILITATION & SKILLED CARE FACILITY	WEST BROOKFIELD			
QUEEN ANNE NURSING HOME, INC	HINGHAM			
QUINCY HEALTH AND REHABILITATION CENTER LLC	QUINCY			
RECUPERATIVE SERVICES UNIT-HEBREW REHAB CENTER	BOSTON			
REHABILITATION & NURSING CENTER AT EVERETT (THE)	EVERETT			
RENAISSANCE MANOR ON CABOT	HOLYOKE			
RESERVOIR CENTER FOR HEALTH & REHABILITATION, THE	MARLBOROUGH			
REVOLUTION CHARLWELL	NORWOOD			
REVOLUTION KIMWELL	FALL RIVER			
RIVER TERRACE REHABILITATION AND HEALTHCARE CTR	LANCASTER			
RIVERBEND OF SOUTH NATICK	NATICK			
RIVERCREST LONG TERM CARE	CONCORD			

ROYAL AT WAYLAND REHABILITATION AND NURSING CENTER	IWAYLAND			
ROYAL BRAINTREE NURSING AND REHABILITATION CENTER	BRAINTREE			
ROYAL CAPE COD NURSING & REHABILITATION CENTER	BOURNE			
ROYAL MEADOW VIEW CENTER	NORTH READING			
ROYAL MEGANSETT NURSING & REHABILITATION	FALMOUTH			
ROYAL NORWELL NURSING & REHABILITATION CENTER LLC	NORWELL			
ROYAL NURSING CENTER, LLC	FALMOUTH			
ROYAL OF COTUIT	MASHPEE			
ROYAL OF FAIRHAVEN NURSING CENTER	FAIRHAVEN			
ROYAL WOOD MILL CENTER	LAWRENCE			
SACHEM CENTER FOR HEALTH & REHABILITATION	EAST BRIDGEWATER			
SACRED HEART NURSING HOME	NEW BEDFORD			
SALEM REHAB CENTER	SALEM			
SANCTA MARIA NURSING FACILITY	CAMBRIDGE			
SARAH BRAYTON NURSING CARE CTR	FALL RIVER			
SAUGUS REHAB AND NURSING	SAUGUS			
SAVOY NURSING & REHAB CTR	NEW BEDFORD			
SEA VIEW CONVALESCENT AND NURSING HOME	ROWLEY			
SEACOAST NURSING & REHABILITATION CENTER INC	GLOUCESTER			
SERENITY HILL NURSING CENTER	WRENTHAM			
SEVEN HILLS PEDIATRIC CENTER	GROTON			
SHERRILL HOUSE	BOSTON			
SHREWSBURY NURSING & REHABILITATION CENTER	SHREWSBURY			
SIPPICAN HEALTHCARE CENTER	MARION			
SIXTEEN ACRES HEALTHCARE CENTER	SPRINGFIELD			
SKILLED NURSING FACILITY AT NORTH HILL (THE)	NEEDHAM			
SOLDIERS HOME IN MASSACHUSETTS	CHELSEA			
SOMERSET RIDGE CENTER	SOMERSET			
SOUTH COVE MANOR NURSING & REHABILITATION CENTER	QUINCY			
SOUTH DENNIS HEALTHCARE	DENNIS			
SOUTHBRIDGE REHABILITATION & HEALTH CARE CENTER	SOUTHBRIDGE			
SOUTHEAST HEALTH CARE CENTER	EASTON			
SOUTHPOINTE REHAB CENTER	FALL RIVER			
SOUTHSHORE HEALTH CARE CENTER	ROCKLAND			
SOUTHWOOD AT NORWELL NURSING CTR	NORWELL			
SPAULDING NURSING & THERAPY CENTER - BRIGHTON	BOSTON			
SPRINGSIDE REHABILITATION AND SKILLED CARE CENTER	PITTSFIELD			
ST CAMILLUS HEALTH CENTER	NORTHBRIDGE			
ST FRANCIS REHABILITATION & NURSING CENTER	WORCESTER			
ST JOSEPH MANOR HEALTH CARE INC	BROCKTON			
ST JOSEPH REHAB & NURSING CARE CENTER	BOSTON			

ST MARY HEALTH CARE CENTER	WORCESTER		<u> </u>	
ST PATRICK'S MANOR	FRAMINGHAM			
STERLING VILLAGE	STERLING			
STONE REHABILITATION AND SENIOR LIVING	NEWTON			
STONEHEDGE HEALTH CARE CENTER	BOSTON			
SUDBURY PINES EXTENDED CARE	SUDBURY			
SUNNY ACRES NURSING HOME	CHELMSFORD			
SUTTON HILL CENTER	NORTH ANDOVER			
THOMAS UPHAM HOUSE	MEDFIELD			
TIMBERLYN HEIGHTS NURSING AND REHABILITATION	GREAT BARRINGTON			
TIMOTHY DANIELS HOUSE	HOLLISTON			
TOWN AND COUNTRY HEALTH CARE CENTER	LOWELL			
TREMONT HEALTH CARE CENTER	WAREHAM			
TWIN OAKS REHAB AND NURSING	DANVERS			
VERO HEALTH & REHAB OF AMESBURY	AMESBURY			
VERO HEALTH & REHAB OF HAMPDEN	HAMPDEN			
VERO HEALTH & REHAB OF REVERE	REVERE			
VERO HEALTH & REHAB OF SOUTH HADLEY	SOUTH HADLEY			
VERO HEALTH & REHAB OF WATERTOWN	WATERTOWN			
VERO HEALTH & REHAB OF WILBRAHAM	WILBRAHAM			0
VERO HEALTH & REHAB OF WORCESTER	WORCESTER			
VICTORIA HAVEN NURSING FACILITY	NORWOOD			
VNA SENIOR LIVING - HIGHLAND AVENUE CAMPUS	SOMERVILLE			
WACHUSETT MANOR	GARDNER			
WAKEFIELD CENTER	WAKEFIELD			
WALPOLE HEALTHCARE	WALPOLE			
WAREHAM HEALTHCARE	WAREHAM			
WATERVIEW LODGE LLC, REHABILITATION & HEALTHCARE	ASHLAND			
WEBSTER MANOR REHABILITATION & HEALTH CARE CENTER	WEBSTER			
WEBSTER PARK REHABILITATION AND HEALTHCARE CENTER	ROCKLAND			
WEDGEMERE HEALTHCARE	TAUNTON			
WEST NEWTON HEALTHCARE	NEWTON			
WEST ROXBURY HEALTH & REHABILITATION CENTER	BOSTON			
WEST SIDE HOUSE LTC FACILITY	WORCESTER			
WESTBOROUGH HEALTHCARE	WESTBOROUGH			
WESTFIELD CENTER	WESTFIELD			
WESTFIELD GARDENS NURSING AND REHAB	WESTFIELD			
WESTFORD HOUSE	WESTFORD			
WHITTIER BRADFORD TRANSITIONAL CARE UNIT	HAVERHILL			
WHITTIER WESTBOROUGH TRANSITIONAL CARE UNIT	WESTBOROUGH			
WILLIAMSTOWN COMMONS NURSING & REHAB	WILLIAMSTOWN			

WILLIMANSETT CENTER EAST	CHICOPEE			
WILLIMANSETT CENTER WEST	CHICOPEE			
WILLOW MANOR	LOWELL			
WILMINGTON REHAB CENTER	WILMINGTON			
WINCHESTER NURSING CENTER, INC	WINCHESTER			
WINDEMERE NURSING & REHAB CTR ON MARTHAS VINEYARD	OAK BLUFFS			
WINDSOR NURSING & RETIREMENT HOME	YARMOUTH			
WINGATE AT CHESTNUT HILL	BROOKLINE			
WINGATE AT HARWICH	HARWICH			
WINGATE AT HAVERHILL	HAVERHILL			
WINGATE AT NEEDHAM	NEEDHAM			
WINGATE AT NORTON	NORTON			
WINGATE AT SILVER LAKE	KINGSTON			
WOBURN NURSING CENTER, INC	WOBURN			
WORCESTER REHABILITATION & HEALTH CARE CENTER	WORCESTER			



Massachusetts Department of Public Health COVID-19 Dashboard - COVID Cases in Assisted Living Residences (1/5)

Thursday, December 03, 2020

Cumulative data collected as of 12/2/2020 8:00am

Facility	County	Maximum Capacity	Number of Confirmed Cases*	Facility	County	Maximum Capacity	Number of Confirmed Cases*
Adelaide of Newton Centre	Middlesex County	61	11-30	Atrium at Faxon Woods	Norfolk County	60	11-30
All American Assisted Living at Hanson	Plymouth County	96	>30	Atrium at Veronica Drive	Essex County	62	11-30
All American Assisted Living at Raynham	Bristol County	112	11-30	Autumn Glen at Dartmouth	Bristol County	87	11-30
All American Assisted Living at Wareham	Plymouth County	112	1-10	Avita of Needham	Norfolk County	70	11-30
All American Assisted Living at Wrentham	Norfolk County	122	11-30	Avita of Newburyport	Essex County	76	11-30
Allerton House at Central Park	Norfolk County	109	1-10	Bayberry at Emerald Court	Middlesex County	119	1-10
Allerton House at Harbor Park	Plymouth County	78	1-10	Benchmark Senior Living at Clapboardtree	Norfolk County	115	11-30
Allerton House at Proprietors Green	Plymouth County	110	1-10	Benchmark Senior Living at Forge Hill	Norfolk County	109	>30
Allerton House at The Village at Duxbury	Plymouth County	36	11-30	Benchmark Senior Living at Robbins Brook	Middlesex County	89	11-30
American Inn at Sawmill Park	Hampden County	18	0	Benchmark Senior Living at The Commons in Lincoln	Middlesex County	81	11-30
Armbrook Assisted Living	Hampden County	84	>30	Benchmark Senior Living at Woburn	Middlesex County	97	11-30
Artis Senior Living of Lexington	Middlesex County	72	0	Bertram House of Swampscott	Essex County	70	1-10
Artis Senior Living of Reading	Middlesex County	64	1-10	Bethany Homes - Merrivista	Essex County	33	0
Artisan at Hudson	Middlesex County	100	0	Billerica Crossings	Middlesex County	78	1-10
Ashland Farms at North Andover	Essex County	101	1-10	Blaire House at Tewksbury Assisted Living	Middlesex County	35	1-10
Assisted Living Center of Salisbury	Essex County	30	0	Blaire House of Milford	Worcester County	50	11-30
Atria Draper Place	Worcester County	70	1-10	Bridges by EPOCH at Andover	Essex County	72	11-30
Atria Fairhaven	Bristol County	91	11-30	Bridges by EPOCH at Hingham	Plymouth County	54	1-10
Atria Longmeadow Place	Middlesex County	114	11-30	Bridges by EPOCH at Mashpee	Barnstable County	60	1-10
Atria Maplewood Place	Middlesex County	105	1-10	Bridges by EPOCH at Pembroke	Plymouth County	54	11-30
Atria Marina Place	Norfolk County	130	1-10	Bridges by EPOCH at Sudbury	Middlesex County	54	>30
Atria Marland Place	Essex County	136	>30	Bridges by EPOCH at Westford	Middlesex County	56	11-30
Atria Merrimack Place	Essex County	139	11-30	Bridges by EPOCH at Westwood	Norfolk County	72	>30
Atria Woodbriar Park	Barnstable County	108	11-30	Brigham House	Middlesex County	62	1-10
Atria Woodbriar Place	Barnstable County	149	11-30	Brightview Arlington	Middlesex County	93	11-30
Atrium at Cardinal Drive	Hampden County	56	1-10	Brightview Canton	Norfolk County	69	11-30
Atrium at Drum Hill	Middlesex County	56	0	Brightview Concord River	Middlesex County	93	11-30



Massachusetts Department of Public Health COVID-19 Dashboard - COVID Cases in Assisted Living Residences (2/5)

Thursday, December 03, 2020

Cumulative data collected as of 12/2/2020 8:00am

Facility	County	Maximum Capacity			County	Maximum Capacity	Number of Confirmed Cases*
Brightview Danvers	Essex County	84	11-30	Cohen Florence Levine Estates	Suffolk County	69	1-10
Brightview of North Andover	Essex County	123	>30	Coleman House	Worcester County	22	11-30
Brightview Wakefield	Middlesex County	117	>30	Compass on the Bay	Suffolk County	55	>30
Broadview	Worcester County	63	>30	Concord Park	Middlesex County	86	1-10
Brookdale Attleboro	Bristol County	151	1-10	Connemara Senior Living Campello	Plymouth County	109	1-10
Brookdale Cape Cod	Barnstable County	118	11-30	Corcoran House	Worcester County	42	0
Brookdale Cushing Park	Middlesex County	116	11-30	Cornerstone at Canton	Norfolk County	92	11-30
Brookdale Eddy Pond East	Worcester County	80	1-10	Cornerstone at Milford	Worcester County	90	11-30
Brookdale Eddy Pond West	Worcester County	111	11-30	Country Club Heights	Middlesex County	107	>30
Brookdale Quincy Bay	Norfolk County	150	1-10	Davis Manor	Worcester County	11	0
Brookside at Regency	Barnstable County	31	0	Decatur House	Barnstable County	28	0
Cadbury Commons	Middlesex County	80	>30	Du Charme Estates Ltd.	Worcester County	18	1-10
Cambridge Homes	Middlesex County	44	1-10	Duxbury House at The Village Memory Care Residence	Plymouth County	24	0
Cape Cod Senior Residences at Pocasset	Barnstable County	60	11-30	East Village Place	Hampden County	77	11-30
Carmel Terrace	Middlesex County	76	1-10	Edelweiss Village	Suffolk County	65	1-10
Carriage House at Lee's Farm	Middlesex County	63	>30	Elizabeth Calsey House	Essex County	14	1-10
Cedarbrook Village	Hampshire County	97	1-10	Elizabeth Calsey House at Lions Mouth Road	Essex County	26	11-30
Chelmsford Crossings	Middlesex County	74	1-10	Evans Park at Newton Corner	Middlesex County	115	1-10
Chestnut Knoll at Glenmeadow	Hampden County	34	1-10	Fenno House	Norfolk County	53	0
Chestnut Park at Cleveland Circle	Suffolk County	88	11-30	Fieldstone at The Overlook	Worcester County	17	0
Christopher Heights of Attleboro	Bristol County	81	11-30	Florence & Chafetz Home for Specialized Care	Suffolk County	36	1-10
Christopher Heights of Belchertown	Hampshire County	95	1-10	Forestdale Park Assisted Living	Middlesex County	59	11-30
Christopher Heights of Marlborough	Middlesex County	95	1-10	Gabriel House of Fall River	Bristol County	110	11-30
Christopher Heights of Northampton	Hampshire County	97	1-10	Gardens at Newbury Court	Middlesex County	29	1-10
Christopher Heights of Webster	Worcester County	83	0	Gery & Emil Eisenberg Residence	Worcester County	80	>30
Christopher Heights of Worcester	Worcester County	80	11-30	Giving Tree Senior Living LLC	Middlesex County	54	0
Clifton Assisted Living Community	Bristol County	66	1-10	Glen at Grove Manor	Norfolk County	20	1-10



Massachusetts Department of Public Health COVID-19 Dashboard - COVID Cases in Assisted Living Residences (3/5)

Thursday, December 03, 2020

Cumulative data collected as of 12/2/2020 8:00am

Facility	County	Maximum Capacity	Number of Confirmed Cases*	Facility	County	Maximum Capacity	Number of Confirmed Cases*
Goddard House	Norfolk County	119	11-30	Leominster Crossings	Worcester County	82	11-30
Golden Pond Assisted Living	Middlesex County	209	>30	Life Care Center of Stoneham	Middlesex County	18	1-10
Grace Morgan House	Essex County	26	0	Linda Manor Assisted Living	Hampshire County	92	1-10
Grove Manor Estates	Norfolk County	70	>30	Loomis Lakeside at Reeds Landing	Hampden County	15	11-30
Hampton Suites at Southgate	Worcester County	117	1-10	Loomis Village	Hampshire County	21	0
Harbor Point at Centerville	Barnstable County	68	11-30	Manor on the Hill	Worcester County	92	1-10
Harriett and Ralph Kaplan Estates	Essex County	133	>30	Maplewood at Brewster	Barnstable County	153	11-30
Haverhill Crossings	Essex County	109	11-30	Maplewood at Mayflower Place	Barnstable County	45	1-10
Hearthstone at Choate	Middlesex County	25	11-30	Maplewood at Weston	Middlesex County	130	11-30
Hearthstone at New Horizons	Middlesex County	45	>30	Marguerite's House	Essex County	106	11-30
Heights Crossing	Plymouth County	107	>30	Mason Wright Assisted Living	Hampden County	99	>30
Henrietta Brewer House	Dukes County	14	0	Methuen Village at Riverwalk Park	Essex County	95	11-30
Heritage at Falmouth	Barnstable County	56	1-10	Mill Hill Residence	Barnstable County	79	1-10
Heritage at Framingham	Middlesex County	102	11-30	Nashoba Park	Middlesex County	73	0
Heritage Woods	Hampden County	1115	1-10	Neville Place	Middlesex County	73	1-10
Herrick House	Essex County	90	11-30	New Horizons at Choate	Middlesex County	40	1-10
Heywood Wakefield Commons	Worcester County	80	1-10	New Horizons at Marlborough	Middlesex County	200	1-10
John Bertram House	Essex County	27	11-30	New Pond Village	Norfolk County	34	11-30
Keystone Commons	Hampden County	65	>30	NewBridge on the Charles	Norfolk County	94	11-30
Keystone Place at Buzzards Bay	Barnstable County	102	1-10	Notre Dame du Lac	Worcester County	166	>30
Landmark at Fall River	Bristol County	91	0	Orchard Hill	Middlesex County	80	11-30
Landmark at Longwood	Suffolk County	107	11-30	Orchard Valley of Wilbraham	Hampden County	66	1-10
Landmark at Monastery Heights	Hampden County	120	11-30	Pine Hill at Kimball Farms	Berkshire County	74	1-10
Landmark at Ocean View	Essex County	91	>30	Plymouth Crossings	Plymouth County	70	>30
Laurel Ridge	Berkshire County	11	0	Prospect House	Suffolk County	116	1-10
Laurelwood at The Pinehills	Plymouth County	83	1-10	Providence House	Suffolk County	139	>30
Laurentide at Mashpee Commons	Barnstable County	82	0	Putnam Farm at Danvers	Essex County	84	>30



Massachusetts Department of Public Health COVID-19 Dashboard - COVID Cases in Assisted Living Residences (4/5)

Thursday, December 03, 2020

Cumulative data collected as of 12/2/2020 8:00am

Facility	County	Maximum Capacity	Number of Confirmed Cases*	Facility	County	Maximum Capacity	Number of Confirmed Cases*
River Mills Assisted Living at Chicopee Falls	Hampden County	109	0	Sunrise of Lynnfield	Essex County	94	11-30
RiverCourt Residences	Middlesex County	66	11-30	Sunrise of Norwood	Norfolk County	88	11-30
Robbie's Place	Middlesex County	22	1-10	Sunrise of Plymouth Beach	Plymouth County	102	1-10
Rockridge Retirement Community	Hampshire County	68	1-10	Sunrise of Wayland	Middlesex County	74	11-30
Rogerson House	Suffolk County	68	1-10	Sunrise of Weston	Middlesex County	34	1-10
Rosewood Homestyle Assisted Living	Berkshire County	28	0	Susan Bailis Assisted Living Community	Suffolk County	136	1-10
Ruggles Assisted Living	Suffolk County	43	1-10	Swan Brook	Bristol County	29	1-10
Ruth's House	Hampden County	82	11-30	Tatnuck Park at Worcester	Worcester County	83	11-30
Sarawood	Hampden County	28	0	The Arbors at Amherst	Hampshire County	86	1-10
Scandinavian Living Center	Middlesex County	40	1-10	The Arbors at Chicopee	Hampden County	92	1-10
Seasons of Danvers	Essex County	55	1-10	The Arbors at Dracut	Middlesex County	84	11-30
Shrewsbury Crossings	Worcester County	74	1-10	The Arbors at Greenfield	Franklin County	76	0
Side By Side	Berkshire County	45	0	The Arbors at Stoneham	Middlesex County	89	11-30
Side by Side Assisted Living Residence Veterans Annex	Berkshire County	20	0	The Arbors at Stoughton	Norfolk County	91	>30
Springhouse	Suffolk County	85	11-30	The Arbors at Taunton	Bristol County	87	>30
Stafford Hill Assisted Living	Plymouth County	89	11-30	The Arbors at Westfield	Hampden County	90	11-30
Standish Village at Lower Mills	Suffolk County	108	>30	The Assisted Living Residences at Hancock Park	Norfolk County	42	0
Stone Hill at Andover	Essex County	109	1-10	The Branches of Framingham	Middlesex County	104	1-10
Stonebridge at Burlington	Middlesex County	119	1-10	The Branches of Marlboro	Middlesex County	104	11-30
Sugar Hill	Berkshire County	49	0	The Branches of North Attleboro	Bristol County	104	11-30
Sunny Acres - Legacy Care	Middlesex County	12	1-10	The Cottages at Dartmouth Village	Bristol County	94	11-30
Sunrise at Gardner Park	Essex County	62	1-10	The Elms at Briarwood	Worcester County	34	0
Sunrise of Arlington	Middlesex County	95	>30	The Enclave of Franklin	Norfolk County	96	1-10
Sunrise of Braintree	Norfolk County	79	11-30	The Evergreens	Worcester County	12	1-10
Sunrise of Burlington	Middlesex County	126	11-30	The Falls at Cordingly Dam	Middlesex County	93	>30
Sunrise of Cohasset	Norfolk County	79	11-30	The Gables at Winchester	Middlesex County	141	11-30
Sunrise of Leominster	Worcester County	85	11-30	The Gables of Fitchburg	Worcester County	70	1-10



Massachusetts Department of Public Health COVID-19 Dashboard - COVID Cases in Assisted Living Residences (5/5)

Thursday, December 03, 2020

Cumulative data collected as of 12/2/2020 8:00am

Facility	County	Maximum Capacity	Number of Confirmed Cases*	Facility	County	Maximum Capacity	Number of Confirmed Cases*
The Inn at Silver Lake	Plymouth County	93	11-30	Visiting Nurse Assisted Living	Middlesex County	97	1-10
The Landing at Laurel Lake	Berkshire County	80	0	Waltham Crossings	Middlesex County	112	>30
The Linden at Danvers	Essex County	116	1-10	Waterstone at Wellesley	Norfolk County	52	1-10
The Linden at Dedham	Norfolk County	113	1-10	Whaler's Cove	Bristol County	130	1-10
The Parc at Harbor View Senior Living	Suffolk County	73	1-10	Whitcomb House	Worcester County	87	0
The Reserve at East Longmeadow	Hampden County	126	1-10	White Oak Cottages	Norfolk County	24	1-10
The Residence at Cedar Dell	Bristol County	80	11-30	Whitney Place at Natick	Middlesex County	106	11-30
The Residence at Five Corners	Bristol County	90	11-30	Whitney Place at Northborough	Worcester County	83	11-30
The Residence at Freeman Lake	Middlesex County	85	1-10	Whitney Place at Northbridge	Worcester County	30	1-10
The Residence at Melrose Station	Middlesex County	92	1-10	Whitney Place at Sharon	Norfolk County	91	11-30
The Residence at Orchard Grove	Worcester County	60	1-10	Whitney Place at Westborough	Worcester County	85	1-10
The Residence at Pearl Street	Middlesex County	89	>30	Whitney Suites at Westborough	Worcester County	43	1-10
The Residence at Penniman Hill	Plymouth County	92	1-10	Winchester Mount Vernon House	Middlesex County	17	1-10
The Residence at Riverbend	Essex County	83	1-10	Windrose at Weymouth	Norfolk County	53	11-30
The Residence at Valley Farm	Middlesex County	82	11-30	Windrose at Woburn	Middlesex County	33	11-30
The Residence at Vinnin Square	Essex County	88	11-30	Windsor Place of Wilmington	Middlesex County	101	11-30
The Residence at Watertown Square	Middlesex County	95	1-10	Wingate Residences at Boylston Place	Norfolk County	48	1-10
The Residences at Sherburne Commons	Nantucket County	54	0	Wingate Residences at Haverhill	Essex County	69	11-30
The Rubin Home Assisted Living	Essex County	16	1-10	Wingate Residences at Melbourne	Berkshire County	124	0
The Saab Residence	Middlesex County	62	11-30	Wingate Residences at Needham	Norfolk County	101	>30
The Wellington at Springfield	Hampden County	108	1-10	Wingate Residences at Norton	Bristol County	82	1-10
The Woodlands Inn at Edgewood	Essex County	40	1-10	Winter Valley Residences	Norfolk County	17	0
Thirwood Place	Barnstable County	95	0	Wood Haven Senior Living	Middlesex County	58	11-30
Traditions of Dedham	Norfolk County	96	1-10	Woodlands at Pleasant Bay	Barnstable County	59	0
Traditions of Wayland	Middlesex County	81	11-30	Youville House Assisted Living Residence, Inc.	Middlesex County	143	11-30
Victorian Health of Chatham	Barnstable County	40	0	Youville Place	Middlesex County	101	>30
Village at Willow Crossings	Bristol County	118	>30	Zelma Lacey House	Suffolk County	83	1-10

Data Source: Self-Reported Data from ALRs to Office of Elder Affairs; * Includes staff and residents; Note: This list includes all Assisted Living Residences and their reported COVID-19 cases to date (staff and residents). The number of cases for a facility relies on the amount of testing conducted; facilities not included on this may have COVID-19 cases that have not yet been identified. Some facilities have tested some or all residents only; some have also tested staff. A low number of cases may reflect that not all residents and staff have not been tested, not necessarily low prevalence.

93



Massachusetts Department of Public Health COVID-19 Dashboard - Thursday, December 03, 2020

PPE Distribution by Recipient Type and Geography

Cumulative PPE distribution as of 12/1/2020 at 3:00pm

PPE Distribution Summary - By Entity Type

PPE Distribution Summary - By Region

Entity	N95s/KN95s	Masks	Gloves	Gowns	Ventilators
Community health center	75,090	107,450	103,600	21,249	0
EMS (Private)	38,500	47,900	65,600	3,548	0
Hospital	253,020	234,400	331,600	58,446	679
Local BOH	17,085	60,700	96,000	2,436	0
Local Municipalities (e.g. Fire, Police, Public EMS)	1,400,883	480,396	1,712,931	165,922	0
Nursing home/Senior living	417,150	969,050	1,416,800	203,274	0
Other (e.g. home and pediatric care)	9,051,802	10,065,673	4,051,209	218,961	0
Public safety (300day supply)	167,325	0	0	0	0
Public safety (30-day supply)	0	0	0	0	0
State agency	2,751,165	1,485,736	3,709,897	125,256	0
Total distributions	14,172,020	13,451,305	11,487,637	799,092	679
Central Massachusetts	1,548,309	1,424,667	1,170,102	101,459	83
Metro Boston	472,251	502,400	873,490	54,111	204
Metro West	2,826,015	2,186,732	1,639,566	203,981	136
Northeastern Massachusetts	1,827,556	1,715,213	898,964	60,970	117
Southeastern Massachusetts	1,836,875	1,969,285	1,918,756	162,624	79
State agency	4,144,142	3,963,391	4,315,430	113,648	0
Western Massachusetts	1,516,872	1,689,617	671,329	102,299	60
Total distributions	14,172,020	13,451,305	11,487,637	799,092	679

Note: Total distributions include those from DPH and MEMA. Those state agencies which are not linked to specific geographies are tagged as state agencies. The "other" category includes all entities that cannot be classified as one of the 8 entity types.



Massachusetts Department of Public Health COVID-19 Dashboard - Thursday, December 03, 2020

PPE Distribution by Recipient Type and Geography

Cumulative PPE distribution as of 12/1/2020 at 3:00pm

Region	Entity	N95s/KN95s	Masks	Gloves	Gowns	Ventilators	Region	Entity	N95s/KN95s	Masks	Gloves	Gowns	Ventilators
Central	Community health center	10,900	30,350	16,800	3,198	0	Northeastern	Community health center	2,760	3,300	9,000	546	0
Massachusetts	EMS (Private)	3,800	3,300	5,000	900	0	Massachusetts	EMS (Private)	2,000	6,900	10,200	120	0
	Hospital	23,120	13,600	18,200	5,106	83		Hospital	29,730	32,800	11,600	2,242	117
	Local BOH	2,060	9,000	18,000	490	0		Local BOH	2,720	6,000	9,200	80	0
	Local Municipalities (e.g. Fire, Police, Public EMS)	261,490	58,434	269,678	30,254	0		Local Municipalities (e.g. Fire, Police, Public EMS)	196,786	56,708	284,612	15,356	0
	Nursing home/Senior living	58,880	144,000	167,400	29,469	0		Nursing home/Senior living	54,805	128,900	212,600	19,236	0
	Other (e.g. home and pediatric care)	1,171,609	1,161,683	674,624	31,242	0		Other (e.g. home and pediatric care)	1,505,935	1,480,605	361,752	22,990	0
	Public safety (300day supply)	14,450	0	0	0	0		Public safety (300day supply)	32,820	0	0	0	0
	State agency	2,000	4,300	400	800	0		State agency	0	0	0	400	0
	Total	1,548,309	1,424,667	1,170,102	101,459	83		Total	1,827,556	1,715,213	898,964	60,970	117
Metro Boston	Community health center	9,960	19,200	22,900	4,230	0	Southeastern	Community health center	12,110	17,400	12,400	735	0
	EMS (Private)	5,000	0	0	0	0	Massachusetts	EMS (Private)	3,860	6,600	12,000	186	0
	Hospital	39,110	45,500	90,900	9,580	204		Hospital	61,240	44,800	71,300	12,240	79
	Local BOH	3,720	1,000	6,000	300	0		Local BOH	3,860	15,600	43,600	1,106	0
	Local Municipalities (e.g. Fire, Police, Public EMS)	125,551	29,200	309,336	13,670	0		Local Municipalities (e.g. Fire, Police, Public EMS)	197,032	127,055	435,100	41,802	0
	Nursing home/Senior living	25,890	82,950	74,700	10,666	0		Nursing home/Senior living	99,485	212,850	385,400	39,056	0
	Other (e.g. home and pediatric care)	255,365	323,500	345,254	14,997	0		Other (e.g. home and pediatric care)	1,417,518	1,538,180	927,556	63,259	0
	Public safety (300day supply)	6,455	0	0	0	0		Public safety (300day supply)	37,800	0	0	0	0
	State agency	1,200	1,050	24,400	668	0		State agency	3,970	6,800	31,400	4,240	0
	Total	472,251	502,400	873,490	54,111	204		Total	1,836,875	1,969,285	1,918,756	162,624	79
Metro West	Community health center	31,160	18,350	21,500	10,314	0	Western	Community health center	8,200	18,850	21,000	2,226	0
	EMS (Private)	14,440	16,600	4,000	1,240	0	Massachusetts	EMS (Private)	9,400	14,500	34,400	1,102	0
	Hospital	63,420	33,400	139,600	19,274	136		Hospital	36,400	64,300	0	10,004	60
	Local BOH	1,920	17,500	14,200	160	0		Local BOH	2,805	11,600	5,000	300	0
	Local Municipalities (e.g. Fire, Police, Public EMS)	403,841	103,302	227,084	29,858	0		Local Municipalities (e.g. Fire, Police, Public EMS)	216,183	105,697	187,121	34,982	0
	Nursing home/Senior living	120,910	225,200	419,100	68,295	0		Nursing home/Senior living	57,180	175,150	157,600	36,552	0
	Other (e.g. home and pediatric care)	2,143,226	1,764,780	770,082	69,450	0		Other (e.g. home and pediatric care)	1,152,909	1,295,020	261,808	16,783	0
	Public safety (300day supply)	42,785	0	0	0	0		Public safety (300day supply)	33,015	0	0	0	0
	State agency	4,313	7,600	44,000	5,390	0		State agency	780	4,500	4,400	350	0
	Total	2,826,015	2,186,732	1,639,566	203,981	136		Total	1,516,872	1,689,617	671,329	102,299	60



Massachusetts Department of Public Health COVID-19 Dashboard - Thursday, December 03, 2020

PPE Distribution by Recipient Type and Geography

Cumulative PPE distribution as of 12/1/2020 at 3:00pm

Region	Entity	N95s/KN95s	Masks	Gloves	Gowns	Ventilators
State agency	Community health center	0	0	0	0	0
	EMS (Private)	0	0	0	0	0
	Hospital	0	0	0	0	0
	Local BOH	0	0	0	0	0
	Local Municipalities (e.g. Fire, Police, Public EMS)	0	0	0	0	0
	Nursing home/Senior living	0	0	0	0	0
	Other (e.g. home and pediatric care)	1,405,240	2,501,905	710,133	240	0
	Public safety (30-day supply)	0	0	0	0	0
	State agency	2,738,902	1,461,486	3,605,297	113,408	0
	Total	4,144,142	3,963,391	4,315,430	113,648	0
Massachusetts	Community health center	75,090	107,450	103,600	21,249	0
	EMS (Private)	38,500	47,900	65,600	3,548	0
	Hospital	253,020	234,400	331,600	58,446	679
	Local BOH	17,085	60,700	96,000	2,436	0
	Local Municipalities (e.g. Fire, Police, Public EMS)	1,400,883	480,396	1,712,931	165,922	0
	Nursing home/Senior living	417,150	969,050	1,416,800	203,274	0
	Other (e.g. home and pediatric care)	9,051,802	10,065,673	4,051,209	218,961	0
	Public safety (300day supply)	167,325	0	0	0	0
	Public safety (30-day supply)	0	0	0	0	0
	State agency	2,751,165	1,485,736	3,709,897	125,256	0
	Total	14,172,020	13,451,305	11,487,637	799,092	679