

Massachusetts Department of Public Health COVID-19 Dashboard -

Weekly COVID-19 Public Health Report

The Weekly COVID-19 Public Health Report includes enhanced, more granular information to be updated on a weekly, or biweekly basis, including town-by-town case and testing information, cases and deaths in Long Term Care Facilities, updates on nursing facility audit results, and more.





Massachusetts Department of Public Health COVID-19 Dashboard

Table of Contents

| Count and Rate of Confirmed COVID-19 Cases and Tests Performed in MA by City/Town | 3 |
|---|----|
| Map of Rate (per 100,000) of New Confirmed COVID-19 Cases in Past 7 Days by Emergency Medical Services (EMS) Region | 25 |
| MA Contact Tracing: Total Cases and Contacts and Percentage Outreach Completed | 26 |
| MA Contact Tracing: Case and Contact Outreach Outcomes | 27 |
| Massachusetts Residents Quarantined due to COVID-19 | 28 |
| Massachusetts Residents Isolated due to COVID-19 | 29 |
| COVID Cluster by Exposure Setting Type | 30 |
| COVID Cases and Facility-Reported Deaths in Long Term Care Facilities | 33 |
| Long-Term Care Staff Surveillance Testing | 42 |
| CMS Infection Control Surveys Conducted at Nursing Homes | 60 |
| COVID Cases in Assisted Living Residences | 71 |
| PPE Distribution by Recipient Type and Geography | 76 |

PLEASE NOTE: Data points listed below, previously included in this report, can now be found in our interactive dashboard: https://www.mass.gov/info-details/covid-19-response-reporting

Relocated data include:

- Count and Rate of Confirmed COVID-19 Cases and Tests Performed in MA by County
- Map of Average Daily Testing Rate (per 100,000, PCR only) for COVID-19 in MA by City/Town Over Last Two Weeks
- Map of Percent Positivity (PCR only) among Tests Performed for COVID-19 in MA by City/Town Over Last Two Weeks
- Daily and Cumulative COVID-19 Cases Associated with Higher Education Testing
- Daily and Cumulative Total COVID-19 Molecular Tests Associated with Higher Education Testing
- Percent Positive of Molecular Tests in MA Associated with Higher Education Testing and Percent of Confirmed Cases by Date Associated with Higher Education Testing
- Cases and Case Rate by Age Group for Last Two Weeks
- Cases and Case Rate by Sex for Last Two Weeks
- Hospitalizations & Hospitalization Rate by Age Group for Last Two Weeks
- New Daily Confirmed COVID-19 Hospital Admissions
- Deaths and Death Rate by Age Group for Last Two Weeks
- Deaths and Death Rate by County for Last Two Weeks
- Deaths by Sex, Previous Hospitalization, & Underlying Conditions
- Cases, Hospitalizations, & Deaths by Race/Ethnicity



Count and Rate of Confirmed COVID-19 Cases and Tests Performed in MA by City/Town, January 1, 2020 – January 12, 2021

| City/Town | Total Case Count | Case Count (Last 14 Days) | Average Daily Incidence Rate per 100,000 (Last 14 days) ¹ | Relative Change in Case Counts ² | Total Tests | Total Tests (Last 14 days) | Total Positive Tests (Last 14 days) | Percent Positivity (Last 14 days) | Change in Percent Positivity ³ |
|------------|------------------------|---------------------------------|---|--|----------------|-------------------------------|--|---|---|
| Abington | 1073 | 224 | 87.8 | Higher | 18095 | 2064 | 240 | 11.63% | Lower |
| Acton | 596 | 90 | 27.1 | Higher | 25882 | 2510 | 100 | 3.98% | No Change |
| Acushnet | 808 | 241 | 164.7 | Higher | 12928 | 1893 | 272 | 14.37% | Higher |
| Adams | 171 | 46 | 39.9 | Higher | 8095 | 991 | 48 | 4.84% | Higher |
| Agawam | 1699 | 288 | 72.2 | Higher | 38404 | 3965 | 319 | 8.05% | Higher |
| Alford | <5 | 0 | 0 | No Change | 159 | 5 | 0 | 0% | No Change |
| Amesbury | 773 | 140 | 60.2 | Lower | 18587 | 2224 | 160 | 7.19% | Lower |
| Amherst | 981 | 150 | 26.6 | Higher | 185953 | 5534 | 166 | 3.00% | Higher |
| Andover | 1748 | 331 | 65.6 | Higher | 58725 | 5319 | 379 | 7.13% | Higher |
| Aquinnah | <5 | <5 | 27.4 | Higher | 428 | 18 | 1 | 5.56% | Higher |
| Arlington | 1194 | 209 | 32.6 | Higher | 67857 | 6679 | 232 | 3.47% | Lower |
| Ashburnham | 247 | 78 | 88.6 | Higher | 6967 | 754 | 80 | 10.61% | Higher |
| Ashby | 106 | 22 | 45.1 | Higher | 2588 | 251 | 22 | 8.76% | Higher |
| Ashfield | 21 | <5 | 12.6 | Lower | 1446 | 97 | 5 | 5.15% | Lower |
| Ashland | 1025 | 207 | 75.1 | Higher | 25199 | 2795 | 241 | 8.62% | Higher |
| Athol | 444 | 109 | 65.0 | Higher | 14100 | 1387 | 115 | 8.29% | Higher |
| Attleboro | 2732 | 373 | 57.3 | Higher | 47489 | 5158 | 406 | 7.87% | Lower |



Count and Rate of Confirmed COVID-19 Cases and Tests Performed in MA by City/Town, January 1, 2020 – January 12, 2021

| City/Town | Total Case Count | Case Count (Last 14 Days) | Average Daily Incidence Rate per 100,000 (Last 14 days) ¹ | Relative Change in Case Counts ² | Total Tests | Total Tests (Last 14 days) | Total Positive Tests (Last 14 days) | Percent Positivity (Last 14 days) | Change in Percent Positivity ³ |
|-------------|------------------------|---------------------------------|---|--|----------------|-------------------------------|--|---|---|
| Auburn | 1082 | 183 | 79.3 | Higher | 22133 | 2176 | 204 | 9.38% | Higher |
| Avon | 305 | 61 | 99.6 | Higher | 5119 | 580 | 76 | 13.10% | Lower |
| Ayer | 602 | 188 | 165.8 | Lower | 13322 | 1327 | 201 | 15.15% | Lower |
| Barnstable | 2128 | 404 | 64.5 | Higher | 44162 | 4840 | 426 | 8.80% | Higher |
| Barre | 181 | 40 | 51.4 | Higher | 5022 | 467 | 48 | 10.28% | Higher |
| Becket | 43 | 11 | 43.8 | Higher | 1668 | 209 | 11 | 5.26% | Higher |
| Bedford | 595 | 117 | 55.7 | Higher | 25196 | 2946 | 124 | 4.21% | Higher |
| Belchertown | 502 | 110 | 48.9 | Higher | 20612 | 1894 | 124 | 6.55% | Lower |
| Bellingham | 688 | 109 | 43.2 | Lower | 14952 | 1274 | 116 | 9.11% | Lower |
| Belmont | 785 | 158 | 41.2 | Higher | 41406 | 4605 | 177 | 3.84% | Lower |
| Berkley | 447 | 108 | 113.2 | Higher | 7118 | 708 | 117 | 16.53% | Higher |
| Berlin | 120 | 34 | 75.3 | Higher | 3793 | 401 | 37 | 9.23% | Higher |
| Bernardston | 32 | <5 | 10.3 | Higher | 2476 | 219 | 4 | 1.83% | Lower |
| Beverly | 2342 | 475 | 82.6 | Higher | 91820 | 7394 | 549 | 7.42% | Higher |
| Billerica | 2574 | 488 | 79.8 | Higher | 50046 | 5353 | 535 | 9.99% | Lower |
| Blackstone | 367 | 65 | 51.4 | Higher | 8014 | 705 | 69 | 9.79% | Higher |
| Blandford | 32 | 8 | 47.3 | Higher | 933 | 104 | 8 | 7.69% | Lower |



Count and Rate of Confirmed COVID-19 Cases and Tests Performed in MA by City/Town, January 1, 2020 – January 12, 2021

| City/Town | Total Case Count | Case Count (Last 14 Days) | Average Daily Incidence Rate per 100,000 (Last 14 days) ¹ | Relative Change in Case Counts ² | Total Tests | Total Tests (Last 14 days) | Total Positive Tests (Last 14 days) | Percent Positivity (Last 14 days) | Change in Percent Positivity ³ |
|-------------|------------------------|---------------------------------|---|--|----------------|-------------------------------|--|---|---|
| Bolton | 112 | 21 | 29.7 | Lower | 6619 | 672 | 22 | 3.27% | Lower |
| Boston | 46455 | 7026 | 72.4 | Higher | 2013633 | 132957 | 7863 | 5.91% | No Change |
| Bourne | 707 | 154 | 52.3 | Higher | 24128 | 2645 | 163 | 6.16% | No Change |
| Boxborough | 121 | 24 | 33.8 | Higher | 5405 | 522 | 25 | 4.79% | No Change |
| Boxford | 341 | 72 | 67.3 | Higher | 10514 | 996 | 79 | 7.93% | Higher |
| Boylston | 194 | 42 | 66.8 | Higher | 5800 | 586 | 44 | 7.51% | No Change |
| Braintree | 2664 | 534 | 96.2 | Higher | 58036 | 7171 | 596 | 8.31% | Higher |
| Brewster | 234 | 39 | 28.1 | Higher | 10395 | 1470 | 45 | 3.06% | Higher |
| Bridgewater | 1683 | 389 | 97.1 | Higher | 42004 | 3081 | 433 | 14.05% | Higher |
| Brimfield | 121 | 41 | 78.6 | Higher | 3386 | 398 | 44 | 11.06% | Higher |
| Brockton | 9721 | 1226 | 88.3 | Higher | 128354 | 11792 | 1358 | 11.52% | Lower |
| Brookfield | 144 | 33 | 63.9 | Higher | 3383 | 380 | 39 | 10.26% | Higher |
| Brookline | 1438 | 247 | 27.3 | Higher | 125443 | 10714 | 299 | 2.79% | Lower |
| Buckland | 29 | <5 | 15.5 | Higher | 277 | 25 | 4 | 16.00% | Higher |
| Burlington | 1261 | 260 | 66.8 | Higher | 31354 | 3767 | 282 | 7.49% | Lower |
| Cambridge | 3346 | 515 | 32.8 | Higher | 473510 | 34269 | 619 | 1.81% | No Change |
| Canton | 1117 | 261 | 80.5 | Higher | 34830 | 3688 | 274 | 7.43% | Higher |



Count and Rate of Confirmed COVID-19 Cases and Tests Performed in MA by City/Town, January 1, 2020 – January 12, 2021

| City/Town | Total Case Count | Case Count (Last 14 Days) | Average Daily Incidence Rate per 100,000 (Last 14 days) ¹ | Relative Change in Case Counts ² | Total Tests | Total Tests (Last 14 days) | Total Positive Tests (Last 14 days) | Percent Positivity (Last 14 days) | Change in Percent Positivity ³ |
|--------------|------------------------|---------------------------------|---|--|----------------|-------------------------------|--|---|---|
| Carlisle | 111 | 20 | 30.2 | Lower | 5592 | 624 | 22 | 3.53% | Lower |
| Carver | 399 | 102 | 59.5 | Higher | 9584 | 1021 | 108 | 10.58% | Lower |
| Charlemont | 8 | <5 | 18.2 | Higher | 1223 | 112 | 3 | 2.68% | Higher |
| Charlton | 637 | 146 | 73.6 | Higher | 17847 | 1950 | 160 | 8.21% | Lower |
| Chatham | 138 | 38 | 46.6 | Higher | 5746 | 599 | 49 | 8.18% | Higher |
| Chelmsford | 1866 | 308 | 61.2 | Higher | 43217 | 4036 | 334 | 8.28% | No Change |
| Chelsea | 6914 | 747 | 144.5 | Higher | 82477 | 8338 | 884 | 10.60% | Lower |
| Cheshire | 72 | 34 | 82.7 | Higher | 3130 | 393 | 39 | 9.92% | No Change |
| Chester | 32 | 17 | 89.4 | Higher | 899 | 107 | 17 | 15.89% | Higher |
| Chesterfield | 20 | <5 | 23.3 | Higher | 975 | 103 | 4 | 3.88% | Higher |
| Chicopee | 3431 | 717 | 90.3 | Higher | 66591 | 7645 | 865 | 11.31% | Higher |
| Chilmark | 11 | <5 | 37.7 | Higher | 2801 | 202 | 4 | 1.98% | Higher |
| Clarksburg | 28 | 5 | 21.3 | Higher | 1178 | 131 | 5 | 3.82% | Lower |
| Clinton | 1091 | 239 | 121.2 | Higher | 16235 | 1757 | 263 | 14.97% | Higher |
| Cohasset | 231 | 65 | 63.1 | Higher | 9371 | 1339 | 71 | 5.30% | Higher |
| Colrain | 19 | <5 | 4.5 | Lower | 1471 | 125 | 1 | 0.80% | Lower |
| Concord | 783 | 126 | 48.0 | Higher | 31589 | 3751 | 135 | 3.60% | Higher |



Count and Rate of Confirmed COVID-19 Cases and Tests Performed in MA by City/Town, January 1, 2020 – January 12, 2021

| City/Town | Total Case Count | Case Count (Last 14 Days) | Average Daily Incidence Rate per 100,000 (Last 14 days) ¹ | Relative Change in Case Counts ² | Total Tests | Total Tests (Last 14 days) | Total Positive Tests (Last 14 days) | Percent Positivity (Last 14 days) | Change in Percent Positivity ³ |
|------------------|------------------------|---------------------------------|---|--|----------------|-------------------------------|--|---|---|
| Conway | 18 | 5 | 18.5 | No Change | 1872 | 132 | 6 | 4.55% | Higher |
| Cummington | 15 | 5 | 45.5 | Higher | 1092 | 90 | 5 | 5.56% | Higher |
| Dalton | 164 | 53 | 58.5 | Higher | 8018 | 1171 | 56 | 4.78% | Higher |
| Danvers | 2171 | 346 | 86.2 | Higher | 45937 | 5074 | 381 | 7.51% | Higher |
| Dartmouth | 2491 | 588 | 113.2 | Higher | 46950 | 4705 | 640 | 13.60% | No Change |
| Dedham | 1407 | 274 | 71.5 | Higher | 41732 | 4279 | 301 | 7.03% | Higher |
| Deerfield | 110 | 22 | 29.6 | Higher | 17846 | 1463 | 25 | 1.71% | Lower |
| Dennis | 388 | 84 | 45.8 | Lower | 11371 | 1363 | 98 | 7.19% | Lower |
| Dighton | 469 | 98 | 88.3 | Higher | 7959 | 774 | 106 | 13.70% | Lower |
| Douglas | 299 | 46 | 34.6 | Higher | 7907 | 712 | 48 | 6.74% | Lower |
| Dover | 149 | 32 | 44.5 | Higher | 8212 | 971 | 33 | 3.40% | No Change |
| Dracut | 2460 | 396 | 87.3 | Higher | 40296 | 4177 | 437 | 10.46% | Lower |
| Dudley | 567 | 120 | 68.7 | Higher | 28342 | 1171 | 127 | 10.85% | Higher |
| Dunstable | 97 | 17 | 36.5 | No Change | 2983 | 278 | 18 | 6.47% | Lower |
| Duxbury | 553 | 150 | 70.9 | Higher | 18411 | 2296 | 157 | 6.84% | Higher |
| East Bridgewater | 744 | 148 | 71.1 | Higher | 13964 | 1549 | 163 | 10.52% | Higher |
| East Brookfield | 98 | 29 | 92.3 | Lower | 2023 | 216 | 31 | 14.35% | Lower |



Count and Rate of Confirmed COVID-19 Cases and Tests Performed in MA by City/Town, January 1, 2020 – January 12, 2021

| City/Town | Total Case Count | Case Count (Last 14 Days) | Average Daily Incidence Rate per 100,000 (Last 14 days) ¹ | Relative Change in Case Counts ² | Total Tests | Total Tests (Last 14 days) | Total Positive Tests (Last 14 days) | Percent Positivity (Last 14 days) | Change in Percent Positivity ³ |
|-----------------|------------------------|---------------------------------|---|--|----------------|-------------------------------|--|---|---|
| East Longmeadow | 1035 | 174 | 73.1 | Higher | 23683 | 2540 | 193 | 7.60% | Higher |
| Eastham | 54 | 6 | 9.3 | No Change | 3094 | 259 | 6 | 2.32% | Lower |
| Easthampton | 583 | 164 | 72.3 | Higher | 33414 | 2818 | 180 | 6.39% | Higher |
| Easton | 1158 | 276 | 83.0 | Higher | 56969 | 3108 | 316 | 10.17% | Higher |
| Edgartown | 192 | 51 | 89.2 | Higher | 8597 | 701 | 53 | 7.56% | Higher |
| Egremont | 10 | <5 | 6.7 | Higher | 886 | 67 | 1 | 1.49% | Higher |
| Erving | 33 | <5 | 6.8 | Higher | 1952 | 152 | 3 | 1.97% | Higher |
| Essex | 101 | 20 | 38.3 | Lower | 3438 | 422 | 25 | 5.92% | Lower |
| Everett | 6303 | 1039 | 152.9 | Higher | 76780 | 8225 | 1195 | 14.53% | Higher |
| Fairhaven | 1326 | 349 | 155.7 | Higher | 25025 | 3041 | 391 | 12.86% | Higher |
| Fall River | 9734 | 1921 | 153.6 | Higher | 124244 | 14150 | 2180 | 15.41% | Higher |
| Falmouth | 830 | 130 | 29.8 | Higher | 38657 | 3332 | 148 | 4.44% | No Change |
| Fitchburg | 3290 | 556 | 94.3 | Higher | 51209 | 5425 | 607 | 11.19% | No Change |
| Florida | 5 | <5 | 9.1 | No Change | 432 | 32 | 1 | 3.13% | No Change |
| Foxborough | 756 | 174 | 68.3 | Higher | 33738 | 2551 | 186 | 7.29% | Higher |
| Framingham | 5640 | 703 | 67.5 | Higher | 105492 | 10610 | 797 | 7.51% | No Change |
| Franklin | 1038 | 191 | 40.2 | Higher | 32668 | 3074 | 221 | 7.19% | No Change |



Count and Rate of Confirmed COVID-19 Cases and Tests Performed in MA by City/Town, January 1, 2020 – January 12, 2021

| City/Town | Total Case Count | Case Count (Last 14 Days) | Average Daily Incidence Rate per 100,000 (Last 14 days) ¹ | Relative Change in Case Counts ² | Total Tests | Total Tests (Last 14 days) | Total Positive Tests (Last 14 days) | Percent Positivity (Last 14 days) | Change in Percent Positivity ³ |
|-------------------------|------------------------|---------------------------------|---|--|----------------|-------------------------------|--|---|---|
| Freetown | 606 | 142 | 112.1 | Higher | 9521 | 1035 | 159 | 15.36% | Higher |
| Gardner | 1500 | 490 | 176.1 | Higher | 25804 | 2550 | 519 | 20.35% | Higher |
| Georgetown | 342 | 67 | 53.3 | Higher | 9488 | 1009 | 76 | 7.53% | Higher |
| Gill | 22 | <5 | 12.8 | Higher | 3018 | 124 | 3 | 2.42% | Lower |
| Gloucester | 1182 | 282 | 70.9 | Higher | 31080 | 3685 | 303 | 8.22% | Higher |
| Goshen | 14 | <5 | 6.2 | Higher | 546 | 56 | 1 | 1.79% | Higher |
| Gosnold | 5 | 0 | 0 | No Change | 116 | 3 | 0 | 0% | No Change |
| Grafton | 685 | 123 | 43.7 | Higher | 24834 | 2516 | 135 | 5.37% | Higher |
| Granby | 217 | 45 | 52.6 | Higher | 7446 | 742 | 47 | 6.33% | Lower |
| Granville | 53 | 8 | 36.9 | Lower | 1416 | 123 | 9 | 7.32% | Lower |
| Great Barrington | 248 | 80 | 85.0 | Higher | 16986 | 1721 | 81 | 4.71% | Higher |
| Greenfield | 571 | 77 | 32.1 | Higher | 22483 | 1992 | 82 | 4.12% | Higher |
| Groton | 282 | 50 | 30.6 | Higher | 15602 | 1408 | 56 | 3.98% | Lower |
| Groveland | 323 | 80 | 83.5 | Higher | 7362 | 765 | 88 | 11.50% | Lower |
| Hadley | 193 | 42 | 51.7 | Lower | 14815 | 980 | 42 | 4.29% | Lower |
| Halifax | 301 | 56 | 52.3 | Lower | 6973 | 706 | 60 | 8.50% | Lower |
| Hamilton | 232 | 80 | 77.5 | Higher | 9678 | 1483 | 89 | 6.00% | Higher |



Count and Rate of Confirmed COVID-19 Cases and Tests Performed in MA by City/Town, January 1, 2020 – January 12, 2021

| City/Town | Total Case Count | Case Count (Last 14 Days) | Average Daily Incidence Rate per 100,000 (Last 14 days) ¹ | Relative Change in Case Counts ² | Total Tests | Total Tests (Last 14 days) | Total Positive Tests (Last 14 days) | Percent Positivity (Last 14 days) | Change in Percent Positivity ³ |
|-----------|------------------------|---------------------------------|---|--|----------------|-------------------------------|--|---|---|
| Hampden | 270 | 44 | 64.2 | Higher | 6762 | 762 | 45 | 5.91% | Higher |
| Hancock | 12 | 0 | 0 | No Change | 188 | 18 | 0 | 0% | No Change |
| Hanover | 796 | 163 | 81.0 | Lower | 15019 | 1943 | 178 | 9.16% | Lower |
| Hanson | 535 | 103 | 68.3 | Higher | 10584 | 1220 | 120 | 9.84% | Higher |
| Hardwick | 50 | 16 | 34.2 | Higher | 2230 | 262 | 16 | 6.11% | Lower |
| Harvard | 84 | 14 | 14.4 | Lower | 5768 | 470 | 16 | 3.40% | Lower |
| Harwich | 410 | 89 | 50.5 | Higher | 11821 | 1506 | 103 | 6.84% | Higher |
| Hatfield | 91 | 29 | 64.0 | Higher | 4121 | 378 | 33 | 8.73% | Higher |
| Haverhill | 5557 | 951 | 103.0 | Higher | 95880 | 9882 | 1086 | 10.99% | Higher |
| Hawley | 0 | 0 | 0 | No Change | 85 | 8 | 0 | 0% | No Change |
| Heath | 7 | <5 | 24.3 | Higher | 421 | 37 | 2 | 5.41% | Higher |
| Hingham | 1133 | 238 | 70.8 | Higher | 34863 | 4952 | 266 | 5.37% | Lower |
| Hinsdale | 39 | 19 | 63.8 | Higher | 2226 | 313 | 21 | 6.71% | Higher |
| Holbrook | 667 | 154 | 97.0 | Higher | 12293 | 1318 | 162 | 12.29% | Higher |
| Holden | 951 | 237 | 89.1 | Higher | 26363 | 2605 | 252 | 9.67% | Higher |
| Holland | 72 | 16 | 44.6 | Higher | 2194 | 218 | 18 | 8.26% | Lower |
| Holliston | 495 | 104 | 54.1 | Higher | 16982 | 1705 | 109 | 6.39% | Higher |



Count and Rate of Confirmed COVID-19 Cases and Tests Performed in MA by City/Town, January 1, 2020 – January 12, 2021

| City/Town | Total Case Count | Case Count (Last 14 Days) | Average Daily Incidence Rate per 100,000 (Last 14 days) ¹ | Relative Change in Case Counts ² | Total Tests | Total Tests (Last 14 days) | Total Positive Tests (Last 14 days) | Percent Positivity (Last 14 days) | Change in Percent Positivity ³ |
|--------------|------------------------|---------------------------------|---|--|----------------|-------------------------------|--|---|---|
| Holyoke | 3514 | 551 | 96.8 | Higher | 66915 | 8011 | 650 | 8.11% | Higher |
| Hopedale | 227 | 43 | 54.5 | Higher | 7073 | 761 | 48 | 6.31% | Lower |
| Hopkinton | 507 | 116 | 50.6 | Higher | 20460 | 2067 | 123 | 5.95% | Higher |
| Hubbardston | 88 | 20 | 30.5 | Higher | 4272 | 384 | 21 | 5.47% | Higher |
| Hudson | 1088 | 230 | 78.0 | Higher | 23431 | 2447 | 248 | 10.13% | Higher |
| Hull | 335 | 111 | 80.9 | Higher | 9433 | 1198 | 114 | 9.52% | Higher |
| Huntington | 56 | 7 | 22.7 | Higher | 2149 | 209 | 11 | 5.26% | Higher |
| Ipswich | 463 | 105 | 55.9 | Higher | 15706 | 1859 | 124 | 6.67% | Higher |
| Kingston | 652 | 200 | 104.5 | Higher | 17651 | 2222 | 219 | 9.86% | Higher |
| Lakeville | 530 | 117 | 73.5 | Higher | 11321 | 1253 | 130 | 10.38% | Higher |
| Lancaster | 364 | 73 | 60.7 | Higher | 9250 | 1085 | 80 | 7.37% | Higher |
| Lanesborough | 76 | 21 | 49.6 | Higher | 2989 | 363 | 22 | 6.06% | Higher |
| Lawrence | 15391 | 2108 | 171.6 | Higher | 147774 | 14512 | 2644 | 18.22% | Lower |
| Lee | 205 | 53 | 64.9 | Higher | 6703 | 832 | 61 | 7.33% | Lower |
| Leicester | 700 | 140 | 88.8 | Higher | 14869 | 1699 | 150 | 8.83% | Higher |
| Lenox | 152 | 20 | 29.6 | Higher | 7801 | 923 | 22 | 2.38% | No Change |
| Leominster | 3477 | 727 | 128.6 | Higher | 52498 | 5457 | 772 | 14.15% | Higher |



Count and Rate of Confirmed COVID-19 Cases and Tests Performed in MA by City/Town, January 1, 2020 – January 12, 2021

| City/Town | Total Case Count | Case Count (Last 14 Days) | Average Daily Incidence Rate per 100,000 (Last 14 days) ¹ | Relative Change in Case Counts ² | Total Tests | Total Tests (Last 14 days) | Total Positive Tests (Last 14 days) | Percent Positivity (Last 14 days) | Change in Percent Positivity ³ |
|-------------|------------------------|---------------------------------|---|--|----------------|-------------------------------|--|---|---|
| Leverett | 23 | <5 | 10.6 | Higher | 3285 | 212 | 3 | 1.42% | Higher |
| Lexington | 795 | 123 | 25.8 | Higher | 39786 | 4099 | 147 | 3.59% | Lower |
| Leyden | <5 | 0 | 0 | No Change | 188 | 14 | 0 | 0% | No Change |
| Lincoln | 128 | 21 | 17.2 | Lower | 8313 | 857 | 31 | 3.62% | Lower |
| Littleton | 366 | 69 | 50.5 | Higher | 12065 | 1285 | 74 | 5.76% | Higher |
| Longmeadow | 762 | 115 | 53.3 | Lower | 23916 | 2395 | 141 | 5.89% | Lower |
| Lowell | 11930 | 1431 | 88.0 | Higher | 167102 | 15717 | 1637 | 10.42% | Higher |
| Ludlow | 1355 | 299 | 103.1 | Higher | 26393 | 2814 | 346 | 12.30% | Higher |
| Lunenburg | 447 | 97 | 66.5 | Higher | 10838 | 1014 | 109 | 10.75% | Higher |
| Lynn | 12722 | 1810 | 128.2 | Higher | 142917 | 14728 | 2130 | 14.46% | Lower |
| Lynnfield | 802 | 120 | 73.9 | Lower | 18791 | 2231 | 144 | 6.45% | Lower |
| Malden | 4821 | 834 | 88.1 | Higher | 95204 | 9762 | 985 | 10.09% | Higher |
| Manchester | 148 | 31 | 45.2 | Higher | 6861 | 972 | 32 | 3.29% | Higher |
| Mansfield | 1009 | 210 | 63.5 | Higher | 26500 | 2719 | 224 | 8.24% | Lower |
| Marblehead | 851 | 159 | 59.7 | Higher | 29055 | 3786 | 198 | 5.23% | Higher |
| Marion | 255 | 58 | 90.1 | Higher | 11619 | 788 | 62 | 7.87% | Higher |
| Marlborough | 3405 | 568 | 93.0 | Higher | 60391 | 5883 | 607 | 10.32% | Higher |



Count and Rate of Confirmed COVID-19 Cases and Tests Performed in MA by City/Town, January 1, 2020 – January 12, 2021

| City/Town | Total Case Count | Case Count (Last 14 Days) | Average Daily Incidence Rate per 100,000 (Last 14 days) ¹ | Relative Change in Case Counts ² | Total Tests | Total Tests (Last 14 days) | Total Positive Tests (Last 14 days) | Percent Positivity (Last 14 days) | Change in Percent Positivity ³ |
|---------------|------------------------|---------------------------------|---|--|----------------|-------------------------------|--|---|---|
| Marshfield | 1134 | 340 | 93.7 | Higher | 24349 | 2806 | 356 | 12.69% | Higher |
| Mashpee | 404 | 116 | 53.3 | Higher | 15408 | 1609 | 127 | 7.89% | Higher |
| Mattapoisett | 298 | 75 | 93.5 | Higher | 6972 | 887 | 81 | 9.13% | Lower |
| Maynard | 381 | 83 | 57.0 | Higher | 12425 | 1143 | 92 | 8.05% | No Change |
| Medfield | 330 | 74 | 46.9 | Higher | 16177 | 1757 | 84 | 4.78% | Higher |
| Medford | 3632 | 635 | 74.6 | Higher | 174483 | 10837 | 732 | 6.75% | Higher |
| Medway | 447 | 78 | 42.6 | Higher | 14586 | 1341 | 82 | 6.11% | Higher |
| Melrose | 1330 | 237 | 58.4 | Higher | 49395 | 5904 | 267 | 4.52% | Lower |
| Mendon | 189 | 22 | 27.2 | Higher | 5638 | 412 | 24 | 5.83% | Lower |
| Merrimac | 258 | 59 | 66.3 | Higher | 7255 | 754 | 65 | 8.62% | Higher |
| Methuen | 5380 | 916 | 121.5 | Higher | 78553 | 8526 | 1081 | 12.68% | Higher |
| Middleborough | 1228 | 266 | 69.3 | Higher | 26810 | 2972 | 306 | 10.30% | Higher |
| Middlefield | 5 | 0 | 0 | No Change | 210 | 18 | 0 | 0% | No Change |
| Middleton | 1029 | 140 | 95.9 | Lower | 14385 | 1410 | 153 | 10.85% | Higher |
| Milford | 2083 | 291 | 70.9 | Higher | 32986 | 3012 | 312 | 10.36% | Higher |
| Millbury | 856 | 165 | 86.2 | Higher | 15469 | 1539 | 181 | 11.76% | Higher |
| Millis | 281 | 64 | 58.1 | Higher | 8411 | 810 | 70 | 8.64% | Higher |



Count and Rate of Confirmed COVID-19 Cases and Tests Performed in MA by City/Town, January 1, 2020 – January 12, 2021

| City/Town | Total Case Count | Case Count (Last 14 Days) | Average Daily Incidence Rate per 100,000 (Last 14 days) ¹ | Relative Change in Case Counts ² | Total Tests | Total Tests (Last 14 days) | Total Positive Tests (Last 14 days) | Percent Positivity (Last 14 days) | Change in Percent Positivity ³ |
|------------------|------------------------|---------------------------------|---|--|----------------|-------------------------------|--|---|---|
| Millville | 114 | 26 | 51.7 | Higher | 2672 | 232 | 27 | 11.64% | Higher |
| Milton | 1522 | 315 | 78.3 | Higher | 61569 | 5958 | 339 | 5.69% | Higher |
| Monroe | <5 | <5 | 73.4 | No Change | 68 | 10 | 1 | 10.00% | Lower |
| Monson | 311 | 84 | 71.5 | Higher | 8093 | 759 | 97 | 12.78% | Higher |
| Montague | 168 | 25 | 21.1 | Lower | 9231 | 760 | 26 | 3.42% | Lower |
| Monterey | 14 | <5 | 15.4 | No Change | 904 | 73 | 2 | 2.74% | Higher |
| Montgomery | 15 | <5 | 32.2 | Higher | 258 | 23 | 4 | 17.39% | Higher |
| Mount Washington | 0 | 0 | 0 | No Change | 44 | 0 | 0 | 0.00% | No Change |
| Nahant | 170 | 39 | 86.1 | Higher | 5672 | 774 | 42 | 5.43% | Higher |
| Nantucket | 952 | 225 | 140.8 | Higher | 17459 | 1938 | 226 | 11.66% | Higher |
| Natick | 1256 | 249 | 49.4 | Higher | 51302 | 5690 | 267 | 4.69% | No Change |
| Needham | 1045 | 214 | 52.3 | Higher | 52180 | 5793 | 229 | 3.95% | Higher |
| New Ashford | <5 | <5 | 81.2 | No Change | 98 | 12 | 2 | 16.67% | Higher |
| New Bedford | 9596 | 1880 | 134.3 | Higher | 122414 | 13962 | 2105 | 15.08% | Higher |
| New Braintree | 24 | 10 | 67.3 | Higher | 807 | 89 | 10 | 11.24% | Lower |
| New Marlborough | 21 | 7 | 32.8 | Higher | 856 | 84 | 7 | 8.33% | Higher |
| New Salem | 8 | 0 | 0 | No Change | 903 | 51 | 0 | 0% | No Change |



Count and Rate of Confirmed COVID-19 Cases and Tests Performed in MA by City/Town, January 1, 2020 – January 12, 2021

| City/Town | Total Case Count | Case Count (Last 14 Days) | Average Daily Incidence Rate per 100,000 (Last 14 days) ¹ | Relative Change in Case Counts ² | Total Tests | Total Tests (Last 14 days) | Total Positive Tests (Last 14 days) | Percent Positivity (Last 14 days) | Change in Percent Positivity ³ |
|--------------------|------------------------|---------------------------------|---|--|----------------|-------------------------------|--|---|---|
| Newbury | 211 | 42 | 45.4 | Higher | 8624 | 779 | 45 | 5.78% | Lower |
| Newburyport | 751 | 130 | 52.3 | Higher | 27165 | 2875 | 139 | 4.83% | Higher |
| Newton | 2692 | 476 | 37.1 | Higher | 249094 | 17703 | 524 | 2.96% | Lower |
| Norfolk | 767 | 92 | 52.6 | Higher | 13896 | 1092 | 96 | 8.79% | Higher |
| North Adams | 263 | 72 | 39.9 | Higher | 18683 | 1720 | 75 | 4.36% | Lower |
| North Andover | 2006 | 310 | 73.1 | Higher | 90646 | 5398 | 378 | 7.00% | Lower |
| North Attleborough | 1349 | 245 | 57.7 | No Change | 28878 | 2954 | 265 | 8.97% | Lower |
| North Brookfield | 175 | 44 | 67.9 | No Change | 4343 | 474 | 48 | 10.13% | Lower |
| North Reading | 874 | 151 | 64.8 | Higher | 22711 | 2207 | 156 | 7.07% | Lower |
| Northampton | 759 | 130 | 31.8 | Higher | 54444 | 4254 | 143 | 3.36% | No Change |
| Northborough | 841 | 141 | 74.3 | Higher | 23612 | 2748 | 148 | 5.39% | Higher |
| Northbridge | 830 | 90 | 35.3 | Higher | 20632 | 2284 | 101 | 4.42% | Lower |
| Northfield | 23 | <5 | 9.7 | Higher | 3365 | 247 | 4 | 1.62% | Higher |
| Norton | 862 | 146 | 52.4 | Higher | 48467 | 1779 | 156 | 8.77% | Higher |
| Norwell | 410 | 98 | 65.3 | Higher | 13436 | 1608 | 101 | 6.28% | Lower |
| Norwood | 1846 | 292 | 68.9 | Higher | 41975 | 4500 | 327 | 7.27% | Lower |
| Oak Bluffs | 149 | 32 | 43.9 | Higher | 5756 | 494 | 33 | 6.68% | Higher |



Count and Rate of Confirmed COVID-19 Cases and Tests Performed in MA by City/Town, January 1, 2020 – January 12, 2021

| City/Town | Total Case Count | Case Count (Last 14 Days) | Average Daily Incidence Rate per 100,000 (Last 14 days) ¹ | Relative Change in Case Counts ² | Total Tests | Total Tests (Last 14 days) | Total Positive Tests (Last 14 days) | Percent Positivity (Last 14 days) | Change in Percent Positivity ³ |
|-------------|------------------------|---------------------------------|---|--|----------------|-------------------------------|--|---|---|
| Oakham | 55 | 11 | 36.8 | Lower | 1812 | 183 | 11 | 6.01% | Lower |
| Orange | 186 | 52 | 45.7 | Higher | 8333 | 835 | 54 | 6.47% | Higher |
| Orleans | 88 | 28 | 35.6 | Higher | 4125 | 441 | 31 | 7.03% | Higher |
| Otis | 29 | 8 | 30.4 | Higher | 1154 | 131 | 9 | 6.87% | Higher |
| Oxford | 630 | 149 | 77.4 | Lower | 13261 | 1359 | 161 | 11.85% | Lower |
| Palmer | 505 | 118 | 71.3 | Higher | 12570 | 1305 | 132 | 10.11% | Higher |
| Paxton | 275 | 65 | 93.7 | Higher | 14973 | 533 | 68 | 12.76% | No Change |
| Peabody | 4680 | 898 | 114.6 | Higher | 81180 | 9878 | 1014 | 10.27% | Higher |
| Pelham | 17 | <5 | 5.8 | No Change | 849 | 69 | 1 | 1.45% | Higher |
| Pembroke | 743 | 232 | 88.3 | Higher | 16855 | 2017 | 247 | 12.25% | Higher |
| Pepperell | 325 | 66 | 38.4 | Higher | 9760 | 928 | 71 | 7.65% | Lower |
| Peru | 6 | <5 | 34.2 | Higher | 322 | 37 | 5 | 13.51% | Higher |
| Petersham | 28 | 10 | 56.3 | Higher | 1134 | 109 | 10 | 9.17% | Higher |
| Phillipston | 45 | 8 | 33.4 | Higher | 1237 | 125 | 8 | 6.40% | Lower |
| Pittsfield | 1777 | 382 | 62.1 | Higher | 55737 | 7294 | 424 | 5.81% | Higher |
| Plainfield | 11 | 0 | 0 | No Change | 542 | 50 | 0 | 0% | No Change |
| Plainville | 367 | 71 | 55.1 | Higher | 9417 | 894 | 78 | 8.72% | Lower |



Count and Rate of Confirmed COVID-19 Cases and Tests Performed in MA by City/Town, January 1, 2020 – January 12, 2021

| City/Town | Total Case Count | Case Count (Last 14 Days) | Average Daily Incidence Rate per 100,000 (Last 14 days) ¹ | Relative Change in Case Counts ² | Total Tests | Total Tests (Last 14 days) | Total Positive Tests (Last 14 days) | Percent Positivity (Last 14 days) | Change in Percent Positivity ³ |
|--------------|------------------------|---------------------------------|---|--|----------------|-------------------------------|--|---|---|
| Plymouth | 2762 | 708 | 80.6 | Higher | 66313 | 8221 | 763 | 9.28% | Higher |
| Plympton | 79 | 23 | 54.6 | Higher | 2409 | 271 | 25 | 9.23% | Higher |
| Princeton | 99 | 16 | 35.4 | Lower | 4201 | 317 | 17 | 5.36% | Lower |
| Provincetown | 51 | 9 | 24.9 | Higher | 3342 | 242 | 10 | 4.13% | Higher |
| Quincy | 4757 | 910 | 64.0 | Higher | 125361 | 13306 | 993 | 7.46% | Lower |
| Randolph | 2704 | 480 | 99.6 | Higher | 47195 | 4854 | 537 | 11.06% | Higher |
| Raynham | 969 | 200 | 94.5 | Higher | 17395 | 1820 | 226 | 12.42% | Higher |
| Reading | 1316 | 306 | 79.0 | Higher | 35766 | 4038 | 329 | 8.15% | Higher |
| Rehoboth | 638 | 132 | 74.2 | Higher | 10511 | 1070 | 146 | 13.64% | Higher |
| Revere | 7827 | 1203 | 141.2 | Higher | 104937 | 11415 | 1487 | 13.03% | Higher |
| Richmond | 27 | 5 | 27.4 | No Change | 1265 | 126 | 7 | 5.56% | Higher |
| Rochester | 283 | 81 | 101.9 | Higher | 5457 | 701 | 90 | 12.84% | Higher |
| Rockland | 1157 | 240 | 94.8 | Higher | 19448 | 2529 | 262 | 10.36% | No Change |
| Rockport | 187 | 31 | 34.3 | Higher | 6507 | 721 | 36 | 4.99% | Higher |
| Rowe | 5 | 0 | 0 | No Change | 333 | 27 | 0 | 0% | No Change |
| Rowley | 270 | 59 | 68.2 | Higher | 7099 | 736 | 69 | 9.38% | Higher |
| Royalston | 43 | 19 | 106.5 | Higher | 1200 | 145 | 19 | 13.10% | Higher |



Count and Rate of Confirmed COVID-19 Cases and Tests Performed in MA by City/Town, January 1, 2020 – January 12, 2021

| City/Town | Total Case Count | Case Count (Last 14 Days) | Average Daily Incidence Rate per 100,000 (Last 14 days) ¹ | Relative Change in Case Counts ² | Total Tests | Total Tests (Last 14 days) | Total Positive Tests (Last 14 days) | Percent Positivity (Last 14 days) | Change in Percent Positivity ³ |
|-------------|------------------------|---------------------------------|---|--|----------------|-------------------------------|--|---|---|
| Russell | 70 | 14 | 52.8 | Higher | 1592 | 171 | 15 | 8.77% | Higher |
| Rutland | 348 | 75 | 58.8 | Higher | 10451 | 1016 | 79 | 7.78% | Higher |
| Salem | 3225 | 585 | 92.8 | Higher | 82497 | 8645 | 712 | 8.24% | Higher |
| Salisbury | 431 | 97 | 78.3 | Higher | 8686 | 929 | 104 | 11.19% | Higher |
| Sandisfield | 24 | 7 | 53.7 | Higher | 1208 | 111 | 9 | 8.11% | Higher |
| Sandwich | 559 | 184 | 62.4 | Higher | 18140 | 2191 | 193 | 8.81% | Higher |
| Saugus | 2808 | 510 | 127.9 | Higher | 45215 | 5206 | 592 | 11.37% | Higher |
| Savoy | 11 | 6 | 69.1 | Higher | 546 | 84 | 7 | 8.33% | No Change |
| Scituate | 753 | 246 | 97.1 | Higher | 19966 | 2671 | 258 | 9.66% | Higher |
| Seekonk | 868 | 150 | 76.5 | Lower | 12022 | 1235 | 169 | 13.68% | Lower |
| Sharon | 526 | 91 | 35.6 | Higher | 22163 | 2402 | 96 | 4.00% | Lower |
| Sheffield | 61 | 11 | 25.7 | Higher | 7621 | 491 | 11 | 2.24% | Lower |
| Shelburne | 25 | <5 | 7.8 | Higher | 3596 | 255 | 2 | 0.78% | Higher |
| Sherborn | 112 | 29 | 54.9 | Higher | 5275 | 574 | 33 | 5.75% | Lower |
| Shirley | 698 | 75 | 62.8 | Lower | 9161 | 627 | 82 | 13.08% | Lower |
| Shrewsbury | 1969 | 460 | 83.2 | Higher | 50116 | 5363 | 490 | 9.14% | Higher |
| Shutesbury | 21 | <5 | 12.3 | No Change | 2264 | 174 | 3 | 1.72% | No Change |



Count and Rate of Confirmed COVID-19 Cases and Tests Performed in MA by City/Town, January 1, 2020 – January 12, 2021

| City/Town | Total Case Count | Case Count (Last 14 Days) | Average Daily Incidence Rate per 100,000 (Last 14 days) ¹ | Relative Change in Case Counts ² | Total Tests | Total Tests (Last 14 days) | Total Positive Tests (Last 14 days) | Percent Positivity (Last 14 days) | Change in Percent Positivity ³ |
|--------------|------------------------|---------------------------------|---|--|----------------|-------------------------------|--|---|---|
| Somerset | 1387 | 272 | 104.9 | Higher | 21486 | 2211 | 297 | 13.43% | Lower |
| Somerville | 3727 | 613 | 57.9 | Higher | 276160 | 15876 | 682 | 4.30% | Higher |
| South Hadley | 645 | 124 | 49.0 | Higher | 27047 | 2491 | 139 | 5.58% | Lower |
| Southampton | 236 | 68 | 80.7 | Higher | 6845 | 769 | 81 | 10.53% | Higher |
| Southborough | 314 | 57 | 42.1 | Higher | 18442 | 1652 | 59 | 3.57% | No Change |
| Southbridge | 1162 | 241 | 102.6 | Higher | 18566 | 2031 | 279 | 13.74% | Higher |
| Southwick | 343 | 73 | 53.2 | Higher | 8791 | 877 | 82 | 9.35% | Higher |
| Spencer | 545 | 138 | 85.9 | Higher | 12659 | 1281 | 146 | 11.40% | Higher |
| Springfield | 13098 | 2160 | 98.7 | Higher | 212474 | 21504 | 2569 | 11.95% | Lower |
| Sterling | 470 | 82 | 74.5 | Lower | 11752 | 1090 | 87 | 7.98% | Lower |
| Stockbridge | 48 | 21 | 87.9 | Higher | 2665 | 383 | 23 | 6.01% | Higher |
| Stoneham | 1629 | 324 | 103.9 | Higher | 38927 | 4801 | 363 | 7.56% | Higher |
| Stoughton | 1866 | 353 | 91.1 | Higher | 34065 | 4028 | 403 | 10.00% | Lower |
| Stow | 164 | 34 | 33.5 | Higher | 8320 | 789 | 35 | 4.44% | Lower |
| Sturbridge | 400 | 132 | 89.2 | Higher | 9601 | 1078 | 137 | 12.71% | Higher |
| Sudbury | 510 | 94 | 37.7 | Higher | 24447 | 3159 | 105 | 3.32% | Higher |
| Sunderland | 113 | 29 | 55.7 | Higher | 13982 | 743 | 29 | 3.90% | Higher |



Count and Rate of Confirmed COVID-19 Cases and Tests Performed in MA by City/Town, January 1, 2020 – January 12, 2021

| City/Town | Total Case Count | Case Count (Last 14 Days) | Average Daily Incidence Rate per 100,000 (Last 14 days) ¹ | Relative Change in Case Counts ² | Total Tests | Total Tests (Last 14 days) | Total Positive Tests (Last 14 days) | Percent Positivity (Last 14 days) | Change in Percent Positivity ³ |
|--------------|------------------------|---------------------------------|---|--|----------------|-------------------------------|--|---|---|
| Sutton | 426 | 75 | 59.8 | Higher | 9893 | 892 | 79 | 8.86% | Higher |
| Swampscott | 756 | 166 | 87.1 | Higher | 26003 | 3184 | 186 | 5.84% | Lower |
| Swansea | 1157 | 244 | 109.3 | Higher | 18392 | 2209 | 275 | 12.45% | Higher |
| Taunton | 3897 | 783 | 97.1 | Higher | 70625 | 7648 | 894 | 11.69% | Higher |
| Templeton | 402 | 110 | 87.1 | Higher | 9545 | 968 | 115 | 11.88% | Higher |
| Tewksbury | 2299 | 420 | 97.3 | Higher | 50698 | 5698 | 449 | 7.88% | Lower |
| Tisbury | 192 | 47 | 80.4 | Higher | 10784 | 842 | 51 | 6.06% | Higher |
| Tolland | 7 | <5 | 34.5 | Higher | 153 | 12 | 2 | 16.67% | Higher |
| Topsfield | 310 | 46 | 56.9 | Higher | 10057 | 1188 | 51 | 4.29% | Higher |
| Townsend | 281 | 74 | 58.0 | Higher | 8070 | 681 | 76 | 11.16% | Higher |
| Truro | 19 | <5 | 3.6 | Higher | 1464 | 110 | 1 | 0.91% | Higher |
| Tyngsborough | 764 | 106 | 63.2 | Higher | 13037 | 1259 | 118 | 9.37% | Lower |
| Tyringham | 8 | <5 | 59.1 | Lower | 296 | 40 | 3 | 7.50% | Lower |
| Upton | 189 | 35 | 27.2 | Higher | 7357 | 674 | 39 | 5.79% | Lower |
| Uxbridge | 566 | 96 | 43.9 | Higher | 13572 | 1253 | 107 | 8.54% | Higher |
| Wakefield | 1513 | 322 | 84.8 | Higher | 40902 | 4252 | 363 | 8.54% | Higher |
| Wales | 50 | 16 | 59.8 | Higher | 1368 | 166 | 17 | 10.24% | Lower |



Count and Rate of Confirmed COVID-19 Cases and Tests Performed in MA by City/Town, January 1, 2020 – January 12, 2021

| City/Town | Total Case Count | Case Count (Last 14 Days) | Average Daily Incidence Rate per 100,000 (Last 14 days) ¹ | Relative Change in Case Counts ² | Total Tests | Total Tests (Last 14 days) | Total Positive Tests (Last 14 days) | Percent Positivity (Last 14 days) | Change in Percent Positivity ³ |
|------------------|------------------------|---------------------------------|---|--|----------------|-------------------------------|--|---|---|
| Walpole | 1171 | 266 | 72.9 | Higher | 32351 | 3375 | 282 | 8.36% | Higher |
| Waltham | 3716 | 622 | 66.9 | Higher | 171798 | 9619 | 693 | 7.20% | Higher |
| Ware | 298 | 94 | 66.1 | Higher | 10594 | 1130 | 102 | 9.03% | Higher |
| Wareham | 980 | 190 | 56.1 | Higher | 20064 | 2188 | 214 | 9.78% | Lower |
| Warren | 119 | 34 | 44.6 | Higher | 3828 | 429 | 35 | 8.16% | Lower |
| Warwick | 6 | <5 | 9.7 | Lower | 600 | 61 | 2 | 3.28% | Lower |
| Washington | <5 | <5 | 16.0 | Higher | 371 | 63 | 1 | 1.59% | Higher |
| Watertown | 1563 | 295 | 63.8 | Higher | 58842 | 6884 | 338 | 4.91% | Lower |
| Wayland | 403 | 101 | 54.6 | Higher | 20910 | 2798 | 121 | 4.32% | Lower |
| Webster | 1167 | 218 | 90.6 | Lower | 24029 | 2445 | 276 | 11.29% | Lower |
| Wellesley | 737 | 102 | 24.5 | Higher | 102726 | 5300 | 112 | 2.11% | Lower |
| Wellfleet | 33 | 6 | 15.5 | Higher | 2025 | 150 | 6 | 4.00% | Higher |
| Wendell | 9 | <5 | 10.1 | Lower | 885 | 75 | 1 | 1.33% | Lower |
| Wenham | 183 | 44 | 60.4 | Higher | 8165 | 791 | 46 | 5.82% | Higher |
| West Boylston | 432 | 169 | 154.0 | Higher | 9782 | 1288 | 178 | 13.82% | Higher |
| West Bridgewater | 521 | 112 | 109.8 | Higher | 10751 | 1132 | 121 | 10.69% | No Change |
| West Brookfield | 155 | 46 | 88.7 | Higher | 5146 | 515 | 53 | 10.29% | Higher |



Count and Rate of Confirmed COVID-19 Cases and Tests Performed in MA by City/Town, January 1, 2020 – January 12, 2021

| City/Town | Total Case Count | Case Count (Last 14 Days) | Average Daily Incidence Rate per 100,000 (Last 14 days) ¹ | Relative Change in Case Counts ² | Total Tests | Total Tests (Last 14 days) | Total Positive Tests (Last 14 days) | Percent Positivity (Last 14 days) | Change in Percent Positivity ³ |
|------------------|------------------------|---------------------------------|---|--|----------------|-------------------------------|--|---|---|
| West Newbury | 123 | 22 | 38.9 | Higher | 4886 | 474 | 25 | 5.27% | No Change |
| West Springfield | 1794 | 317 | 77.2 | Higher | 32993 | 3594 | 371 | 10.32% | Higher |
| West Stockbridge | 27 | 5 | 30.4 | No Change | 1456 | 169 | 5 | 2.96% | Lower |
| West Tisbury | 71 | 17 | 42.3 | Higher | 3836 | 313 | 18 | 5.75% | Higher |
| Westborough | 1007 | 120 | 45.8 | Higher | 28912 | 3226 | 132 | 4.09% | Lower |
| Westfield | 1949 | 402 | 69.4 | Higher | 43348 | 4893 | 448 | 9.16% | Higher |
| Westford | 813 | 149 | 46.1 | Higher | 24557 | 2300 | 156 | 6.78% | Lower |
| Westhampton | 42 | 11 | 45.9 | Higher | 954 | 95 | 12 | 12.63% | Higher |
| Westminster | 309 | 86 | 84.0 | Higher | 8153 | 826 | 89 | 10.77% | Higher |
| Weston | 342 | 58 | 37.7 | Higher | 22149 | 2691 | 61 | 2.27% | No Change |
| Westport | 1021 | 226 | 96.4 | Higher | 17130 | 1920 | 247 | 12.86% | Higher |
| Westwood | 611 | 142 | 69.0 | Higher | 20454 | 2301 | 149 | 6.48% | Higher |
| Weymouth | 3159 | 792 | 100.7 | Higher | 60683 | 7568 | 855 | 11.30% | Lower |
| Whately | 46 | 14 | 68.9 | Lower | 1068 | 111 | 17 | 15.32% | No Change |
| Whitman | 801 | 142 | 65.3 | Higher | 14961 | 1548 | 150 | 9.69% | No Change |
| Wilbraham | 876 | 180 | 88.5 | Higher | 28491 | 3006 | 199 | 6.62% | Lower |
| Williamsburg | 44 | <5 | 8.7 | Lower | 4303 | 366 | 3 | 0.82% | Lower |



Count and Rate of Confirmed COVID-19 Cases and Tests Performed in MA by City/Town, January 1, 2020 – January 12, 2021

| City/Town | Total Case Count | Case Count (Last 14 Days) | Average Daily Incidence Rate per 100,000 (Last 14 days) ¹ | Relative Change in Case Counts ² | Total Tests | Total Tests (Last 14 days) | Total Positive Tests (Last 14 days) | Percent Positivity (Last 14 days) | Change in Percent Positivity ³ |
|----------------------|------------------------|---------------------------------|---|--|----------------|-------------------------------|--|---|---|
| Williamstown | 176 | 14 | 13.9 | Lower | 46860 | 1598 | 14 | 0.88% | Lower |
| Wilmington | 1516 | 318 | 92.9 | Higher | 28060 | 3312 | 340 | 10.27% | Lower |
| Winchendon | 406 | 112 | 74.3 | Higher | 9916 | 1111 | 120 | 10.80% | Higher |
| Winchester | 824 | 181 | 58.0 | Higher | 39955 | 5545 | 205 | 3.70% | Higher |
| Windsor | 8 | <5 | 8.5 | No Change | 644 | 62 | 1 | 1.61% | Lower |
| Winthrop | 1626 | 252 | 95.4 | Higher | 46511 | 5192 | 322 | 6.20% | No Change |
| Woburn | 2941 | 534 | 91.9 | Higher | 57519 | 6731 | 596 | 8.85% | Lower |
| Worcester | 16924 | 2478 | 92.4 | Higher | 464994 | 32692 | 2759 | 8.44% | Lower |
| Worthington | 20 | <5 | 6.8 | No Change | 1158 | 98 | 1 | 1.02% | Lower |
| Wrentham | 671 | 106 | 67.2 | Higher | 18750 | 1936 | 114 | 5.89% | Higher |
| Yarmouth | 772 | 140 | 41.6 | Lower | 23531 | 2862 | 162 | 5.66% | Lower |
| Unknown ⁴ | 1290 | 256 | * | * | 209782 | 16941 | 259 | * | * |
| State | 427752 | 76054 | 78 | Higher | 11944985 | 1069689 | 85470 | 7.99% | Higher |

⁴Address information for these cases is currently being obtained.



Massachusetts Department of Public Health COVID-19 Dashboard - Thursday, January 14, 2021 **Average Daily Incidence Rate per 100,000 Color Calculations**

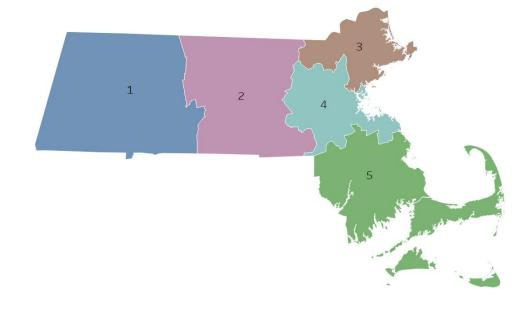
| | | Population | | | |
|--------|---|---|---|--|--|
| Group | Under 10K | 10K-50K | Over 50K | | |
| Grey | Less than or equal to 10 total cases | Less than or equal to 10 total cases | Less than or equal to 15 total cases | | |
| Green | Less than or equal to 15 total cases | <10 avg cases/100k AND >10 total cases | <10 avg cases/100k AND >15 total cases | | |
| Yellow | Less than or equal to 25 total cases | ≥10 avg cases/100k OR ≥5% pos rate | ≥10 avg cases/100k OR ≥ 4% pos rate | | |
| Red | More than 25 total cases | ≥10 avg cases/100k AND ≥5% pos rate | ≥10 avg cases/100k AND ≥4% pos rate | | |



Rate (per 100,000) of New Confirmed COVID-19 Cases in Past 7 Days by Emergency Medical Services (EMS) Region

7 Day Total of New Cases Through January 3, 2021

| EMS Region | New Cases Per 100,000 |
|-------------------|-----------------------|
| 1 | 455 |
| 2 | 556 |
| 3 | 664 |
| 4 | 432 |
| 5 | 589 |



Notes

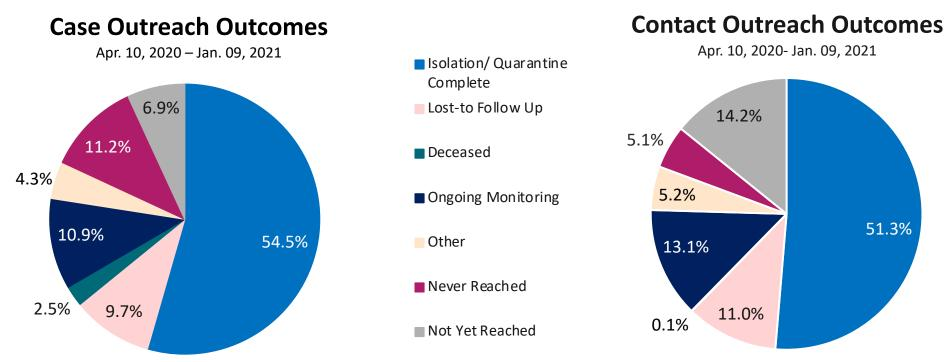
- (1) Massachusetts is divided into five geographical EMS regions. For more information, please see https://www.mass.gov/service-details/ems-regions-in-massachusetts.
- (2) Cases per 100,000 for each EMS region are calculated as the number of new cases within a region divided by that region's population multiplied by 100,000.
- (3) Data source: MAVEN and Umass Donahue Institute Population Estimates.
- (4) Congregate care testing surveillance guidance requires facilities to take different action if their regional transmission is above or below 40 new cases per 100,000 residents.



Massachusetts Department of Public Health COVID-19 Dashboard – Thursday, January 14, 2021 MA Contact Tracing: Case and Contact Outreach Outcomes



Contact Outreach Completed: **80.7%** of **221,526**Apr. 10, 2020 – Jan. 09, 2021



Note: The COVID-19 Community Tracing Collaborative (CTC) began operation on April 10, 2020. Data in this dashboard reflect the combined contact tracing conducted by Local Health Departments, Massachusetts Department of Public Health (MDPH) and the CTC since that date. Prior to April 10, 2020, all COVID-19 contact tracing in Massachusetts was conducted by Local Health Departments.



MA Contact Tracing: Case and Contact Outreach Outcomes for Last Two Weeks

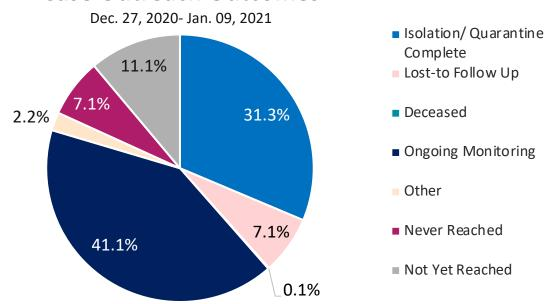
Case Outreach Completed:

81.8% of **53,144**

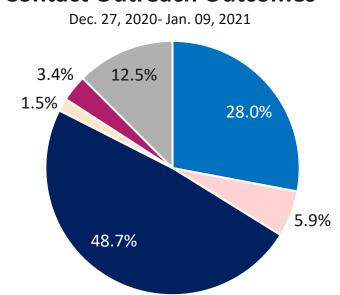
(78% Case Outreach Completed Within 1 Day) Dec. 27, 2020- Jan. 09, 2021

Contact Outreach Completed: **84.1%** of **31,186** Dec. 27, 2020- Jan. 09, 2021

Case Outreach Outcomes



Contact Outreach Outcomes



Total Workforce (Jan. 12, 2021) 3,956

Combined case investigation, contact tracing, and monitoring workforce

Note: The COVID-19 Community Tracing Collaborative (CTC) began operation on April 10, 2020. Data in this dashboard reflect the combined contact tracing conducted by Local Health Departments, Massachusetts Department of Public Health (MDPH) and the CTC since that date. Prior to April 10, 2020, all COVID-19 contact tracing in Massachusetts was conducted by Local Health Departments.

Massachusetts Residents Quarantined due to COVID-19

Data are accurate as of 1/12/2021 at 5p.m.

| Massachusetts Residents Subject to COVID-19 Quarantine by Current Status as of January 13, 2021 ▼ | Number of Residents |
|---|------------------------|
| Total of Individuals who have Completed Monitoring (no longer in Quarantine) | 180,573 |
| Total of Individuals Currently Undergoing Monitoring/Under Quarantine | 24,509 |

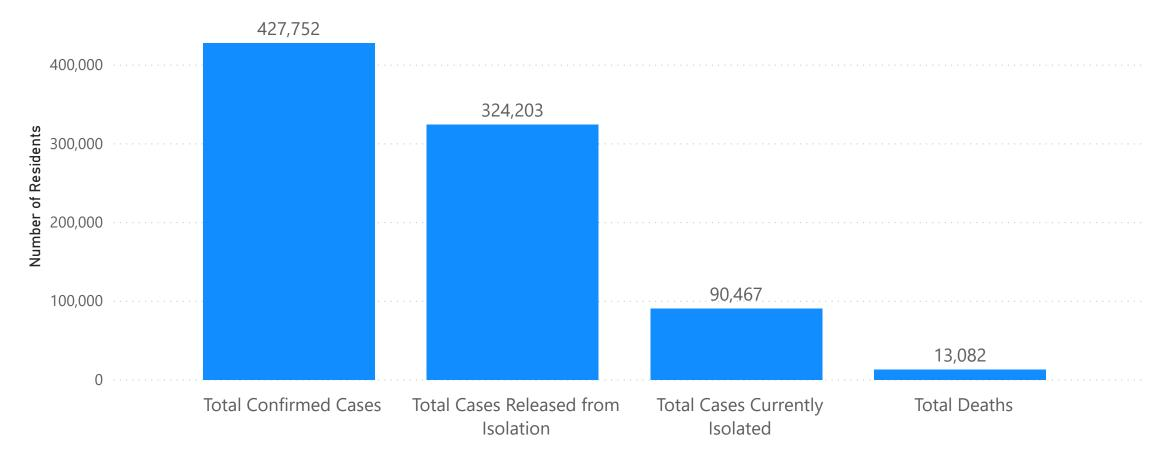


Massachusetts Department of Public Health COVID-19 Dashboard -

Thursday, January 14, 2021

Massachusetts Residents Isolated due to COVID-19

Status of all Confirmed COVID-19 Cases as of January 13, 2021





Massachusetts Department of Public Health COVID-19 Dashboard -

Thursday, January 14, 2021

COVID-19 Cluster Categories

| Exposure Setting | Includes |
|-------------------------------|--|
| 24/7 Congregate Settings | Group homes, congregate housing, disabled community housing, halfway houses, sober homes, residential treatment centers, lodging and rooming houses, monastaries/convents/rectories |
| Child Care | |
| Colleges and Universities | |
| Corrections | Jails, prisons, houses of corrections, correctional treatment centers |
| Hospitals | All hospitals, including inpatient psychiatric, inpatient addiction treatment, chronic disease and rehabilitation |
| Household | Shared residence – not associated with another cluster |
| Industrial Settings | Industrial settings including construction and non-food manufacturers, warehouses and distribution centers |
| K-12 Schools | Boarding schools, public schools, private schools, special education schools |
| Long Term Care Facilities | |
| Offices | |
| Organized Athletics and Camps | Sports teams, tournaments, and clubs; children's camps |
| Other | |
| Other Food Establishments | Food distributors, manufacturers, warehouses, processors, farms, and food pantries |
| Other Healthcare | Ambulatory mental health services, community health centers, home health, dental, ambulatory care settings, hospice, addiction treatment (non-residential or outpatient), emergency medical services |
| Other Workplaces | Work-related events, first responders |
| Places of Worship | |
| Recreation/Cultural | Gyms, fitness centers, swimming pools, beaches, movie theaters, golfing, boating, casinos |
| Restaurants and Food Courts | |
| Retail and Services | Grocery stores, hair salons, barbers, other retail stores |
| Senior Living | Assisted living facilities, retirement communities, senior housing |
| Shelters | |
| Social Gatherings | Parties, group gatherings, weddings, funerals, private clubs, yacht clubs |
| Travel and Lodging | Domestic or international travel, hotels, cruise ships |



Active COVID-19 Cluster Explanation

Clusters Within Long-Term Care Facilities

- -A confirmed case is defined as a staff or resident with a new positive COVID-19 test result.
- -Confirmed cases are reported by each facility in aggregate, at least once a week, and are assigned to the week in which the data are submitted.
- -A "new" cluster is defined as two or more confirmed cases in a facility that has not reported a confirmed case in the prior 4 weeks.
- -A cluster is deemed closed when a facility has gone two incubation periods (28 days) without reporting a confirmed case among staff or residents.

Household Clusters

- -A household "cluster" is defined as two or more confirmed Massachusetts cases, who reside at the same address with COVID-19 infection within 28 days of each other, and who are not associated with another cluster.
- -The date assigned to each confirmed case's event is that of the first positive lab date.
- -A cluster is deemed closed once two incubation periods (28 days) have passed from the last confirmed case.

All Other Clusters

- -All other "clusters" are defined as two or more confirmed Massachusetts cases with a common exposure.
- -The date assigned to each confirmed case's event is that of the first positive lab date.
- -The date assigned to each contact is that of the date they were linked to the cluster.
- -A cluster is deemed closed once two incubation periods (28 days) have passed from the last confirmed case.







| Exposure | New Clus | sters (Identified 12/ | 13 – 01/09) | | Clusters (Cluster Id at Not Meeting Crite | | Total | | | |
|---------------------------|----------|-----------------------|-------------|----------|--|----------|----------|-----------------|----------|--|
| Setting | Clusters | Confirmed Cases | Contacts | Clusters | Confirmed Cases | Contacts | Clusters | Confirmed Cases | Contacts | |
| 24/7 Congregate Settings | 51 | 232 | 52 | 76 | 133 | 37 | 127 | 365 | 89 | |
| Child Care | 111 | 344 | 390 | 249 | 194 | 485 | 360 | 538 | 875 | |
| Colleges & Universities | 6 | 45 | 7 | 12 | 3 | 6 | 18 | 48 | 13 | |
| Corrections | 5 | 82 | 0 | 17 | 1,289 | 82 | 22 | 1,371 | 82 | |
| Hospitals | 20 | 166 | 54 | 45 | 154 | 134 | 65 | 320 | 188 | |
| Household | 21,558 | 55,102 | | 22,147 | 7,905 | | 43,705 | 63,007 | | |
| Industrial Settings | 13 | 49 | 29 | 55 | 138 | 89 | 68 | 187 | 118 | |
| K-12 Schools | 6 | 16 | 25 | 58 | 64 | 137 | 64 | 80 | 162 | |
| Long Term Care Facilities | 97 | 907 | | 236 | 3,045 | | 333 | 3,952 | | |
| Offices | 8 | 22 | 15 | 7 | 7 | 1 | 15 | 29 | 16 | |
| Organized Athletics/Camps | 26 | 110 | 231 | 20 | 28 | 52 | 46 | 138 | 283 | |
| Other | 3 | 27 | 8 | 3 | 0 | 0 | 6 | 27 | 8 | |
| Other Food Establishments | 2 | 11 | 0 | 16 | 28 | 26 | 18 | 39 | 26 | |
| Other Healthcare | 13 | 47 | 17 | 36 | 63 | 19 | 49 | 110 | 36 | |
| Other Workplaces | 14 | 45 | 5 | 43 | 56 | 37 | 57 | 101 | 42 | |
| Places of Worship | 6 | 29 | 2 | 12 | 66 | 90 | 18 | 95 | 92 | |
| Recreation/Cultural | 1 | 32 | 3 | 9 | 21 | 9 | 10 | 53 | 12 | |
| Restaurants & Food Courts | 13 | 58 | 34 | 49 | 90 | 30 | 62 | 148 | 64 | |
| Retail & Services | 19 | 76 | 28 | 34 | 47 | 15 | 53 | 123 | 43 | |
| Senior Living | 42 | 319 | 83 | 115 | 664 | 67 | 157 | 983 | 150 | |
| Shelters | 2 | 53 | 41 | 4 | 3 | 0 | 6 | 56 | 41 | |
| Social Gatherings | 33 | 219 | 86 | 67 | 13 | 15 | 100 | 232 | 101 | |
| Travel & Lodging | 1 | 2 | 0 | 1 | 3 | 0 | 2 | 5 | 0 | |
| Total | 22,050 | 57,993 | 1,110 | 23,311 | 14,014 | 1,331 | 45,361 | 72,007 | 2,441 | |

New Clusters: Clusters with the first case (indicated by the first positive lab result) identified during the four week period 12/13/2020 – 1/9/2021

Ongoing Clusters: Clusters with the first case identified prior to 12/13 that has not met criteria to be closed. Confirmed cases included in ongoing clusters occurred between 12/13 and 1/9 but are associated with a cluster that began prior to 12/13. Close contacts included in ongoing clusters occurred between 12/13 and 1/9 but are associated with a cluster that began prior to 12/13

Closed Clusters: A cluster is closed after 28 days have passed since the last confirmed case; 24,710 clusters are closed, 159,501 cases are associated with closed clusters

Source of data: Massachusetts Department of Public Health, Bureau of Infectious Disease and Laboratory Sciences. Long Term Care Facility Data from the National Healthcare Safety Network beginning 5/31/2020. All other data from MAVEN and are subject to change. Only clusters consisting of two or more confirmed Massachusetts cases with a common exposure have been included.



Massachusetts Department of Public Health COVID-19 Dashboard -Thursday, January 14, 2021 **COVID Cases and Facility-Reported Deaths in Long Term Care Facilities (1/9)**

Cumulative data collected as of 1/12/2021

| Facility | County | Total licensed beds | Number of Cases* | COVID-19 Deaths** | Facility | County | Total licensed beds | Number of Cases* | COVID-19 Deaths** |
|---|------------|---------------------------|------------------|----------------------|--|------------|---------------------------|------------------|----------------------|
| 16 ACRES HEALTHCARE CENTER | HAMPDEN | 120 | >30 | 16 | BEAR MOUNTAIN AT READING | MIDDLESEX | 123 | >30 | 32 |
| ABERJONA NURSING CENTER INC | MIDDLESEX | 123 | >30 | 6 | BEAR MOUNTAIN AT SUDBURY | MIDDLESEX | 142 | >30 | 15 |
| ACADEMY MANOR | ESSEX | 174 | >30 | 25 | BEAR MOUNTAIN AT WEST SPRINGFIELD | HAMPDEN | 168 | >30 | 21 |
| ADVINIA CARE AT PROVINCETOWN | BARNSTABLE | 41 | 1-10 | 0 | BEAR MOUNTAIN AT WORCESTER | WORCESTER | 173 | >30 | 14 |
| ADVINIA CARE AT WILMINGTON | MIDDLESEX | 142 | >30 | 31 | BEAUMONT AT UNIVERSITY CAMPUS | WORCESTER | 164 | >30 | 45 |
| ADVOCATE HEALTHCARE OF EAST BOSTON LLC | SUFFOLK | 190 | >30 | 19 | BEAUMONT REHAB & SKILLED NURSING CTR - NATICK | MIDDLESEX | 53 | >30 | 10 |
| AGAWAM HEALTHCARE | HAMPDEN | 176 | >30 | 27 | BEAUMONT REHAB & SKILLED NURSING CTR - NORTHBORO | WORCESTER | 96 | >30 | 34 |
| ALDEN COURT NURSING CARE & REHABILITATION CENTER | BRISTOL | 142 | >30 | 15 | BEAUMONT REHAB & SKILLED NURSING CTR - NORTHBRIDGE | WORCESTER | 154 | >30 | 41 |
| ALLIANCE HEALTH AT ABBOTT | ESSEX | 55 | >30 | 1-4 | BEAUMONT REHAB & SKILLED NURSING CTR - WESTBORO | WORCESTER | 152 | >30 | 31 |
| ALLIANCE HEALTH AT BALDWINVILLE | WORCESTER | 94 | >30 | 15 | BEAVEN KELLY HOME | HAMPDEN | 57 | 1-10 | 0 |
| ALLIANCE HEALTH AT BRAINTREE | NORFOLK | 101 | >30 | 23 | BELMONT MANOR NURSING HOME IN | MIDDLESEX | 156 | >30 | 56 |
| ALLIANCE HEALTH AT DEVEREUX | ESSEX | 64 | >30 | 18 | BELVIDERE HEALTHCARE CENTER | MIDDLESEX | 115 | >30 | 12 |
| ALLIANCE HEALTH AT MARIE ESTHER | MIDDLESEX | 78 | >30 | 1-4 | BENCHMARK SNR LIVING AT THE COMMONS IN LINCOLN SNF | MIDDLESEX | 32 | 11-30 | 0 |
| ALLIANCE HEALTH AT MARINA BAY | NORFOLK | 167 | >30 | 38 | BENJAMIN HEALTHCARE CENTER | SUFFOLK | 205 | >30 | 20 |
| ALLIANCE HEALTH AT ROSEWOOD | ESSEX | 135 | >30 | 34 | BERKELEY RETIREMENT HOMETHE | ESSEX | 44 | 11-30 | 0 |
| ALLIANCE HEALTH AT WEST ACRES | PLYMOUTH | 130 | >30 | 37 | BERKSHIRE PLACE | BERKSHIRE | 54 | 11-30 | 1-4 |
| ANN'S REST HOME | SUFFOLK | 13 | 0 | 0 | BERKSHIRE REHABILITATION & SKILLED CARE CENTER | BERKSHIRE | 57 | 1-10 | 0 |
| APPLE VALLEY CENTER | MIDDLESEX | 123 | >30 | 1-4 | BETHANY SKILLED NURSING FACILITY | MIDDLESEX | 169 | >30 | 20 |
| APPLEWOOD-A HOME FOR ELDERS | WORCESTER | 32 | 1-10 | 0 | BLAIRE HOUSE OF MILFORD | WORCESTER | 73 | >30 | 18 |
| ARMENIAN NURSING & REHABILITATION CENTER | SUFFOLK | 83 | >30 | 30 | BLAIRE HOUSE OF TEWKSBURY | MIDDLESEX | 131 | >30 | 23 |
| ARNOLD HOUSE INC | MIDDLESEX | 22 | 11-30 | 0 | BLAIRE HOUSE OF WORCESTER | WORCESTER | 75 | >30 | 27 |
| ATTLEBORO HEALTHCARE | BRISTOL | 120 | >30 | 15 | BLUE HILLS HEALTH AND REHABILITATION CENTER | NORFOLK | 92 | >30 | 15 |
| BAKER-KATZ SKILLED NURSING AND REHABILITATION CTR | ESSEX | 77 | >30 | 14 | BLUEBERRY HILL REHABILITATION AND HEALTHCARE CTR | ESSEX | 132 | >30 | 25 |
| BAYPATH AT DUXBURY NURSING & REHABILITATION CTR | PLYMOUTH | 120 | >30 | 19 | BOSTON HOME INC (THE) | SUFFOLK | 96 | >30 | 1-4 |
| BAYPOINTE REHAB CENTER | PLYMOUTH | 169 | >30 | 43 | BOSTONIAN NURSING CARE & REHABILITATION CTR THE | SUFFOLK | 121 | >30 | 12 |
| BEAR HILL HEALTHCARE AND REHABILITATION CENTER | MIDDLESEX | 169 | >30 | 30 | BOURNE MANOR EXTENDED CARE FACILITY | BARNSTABLE | 142 | 11-30 | 1-4 |
| BEAR MOUNTAIN AT ANDOVER | ESSEX | 135 | >30 | 16 | BRAINTREE MANOR HEALTHCARE | NORFOLK | 177 | >30 | 14 |

^{*}Staff and residents; **Cumulative COVID-19 deaths -includes residents only. ***Facility is closed. Data will continue to be included for completeness but will not change except for the result of data cleaning. PLEASE NOTE: This list includes nursing homes, rest homes, and skilled nursing facilities; reported COVID-19 cases to date represent both staff and residents. The number of cases for a facility relies on the amount of testing conducted; facilities not included on this list may have COVID-19 cases that have not yet been identified. As of May 25th 344 nursing homes reported that at least 90% of residents had been tested. ALSO: Data on deaths is self-reported by each facility. In accordance with long-term care regulations, nursing homes and rest homes must report deaths due to any cause in any resident, either confirmed COVID-19 positive, or suspected to have COVID-19, even if the individual was never tested. When the number of deaths is between 1-4 residents, the number is suppressed and reported as 1-4, to protect possible resident identification. The Department of Public Health performs routine data quality reviews of the data it receives. This includes removing duplicate results and updating counts if needed. Also, occasional negative tests from nursing home residents result after being reported first as presumptive and are removed. As a result of this, the total of self-reported deaths may decrease to ensure accuracy. Sources: MAVEN for confirmed cases; Individual facilities reported resident deaths to DPH Bureau of Health Care Safety and Quality's Health Care Facility Reporting System.



COVID Cases and Facility-Reported Deaths in Long Term Care Facilities (2/9)

Cumulative data collected as of 1/12/2021

| Facility | County | Total licensed beds | Number of Cases* | COVID- 19 Deaths** | Facility | County | Total licensed beds | Number of Cases* | COVID-19 Deaths** |
|---|------------|---------------------------|------------------|--------------------------|---|-----------|---------------------------|------------------------|-------------------|
| BRANDON WOODS OF DARTMOUTH | BRISTOL | 118 | >30 | 26 | CARE ONE AT LEXINGTON | MIDDLESEX | 211 | >30 | 24 |
| BRANDON WOODS OF NEW BEDFORD | BRISTOL | 135 | >30 | 7 | CARE ONE AT LOWELL | MIDDLESEX | 160 | >30 | 20 |
| BRENTWOOD REHABILITATION AND HEALTHCARE CTR (THE) | ESSEX | 159 | >30 | 25 | CARE ONE AT MILLBURY | WORCESTER | 154 | >30 | 33 |
| BRIARWOOD REHABILITATION & HEALTHCARE CENTER | NORFOLK | 120 | >30 | 33 | CARE ONE AT NEW BEDFORD | BRISTOL | 154 | >30 | 34 |
| BRIDGEWATER NURSING HOME | PLYMOUTH | 43 | 0 | 0 | CARE ONE AT NEWTON | MIDDLESEX | 202 | >30 | 49 |
| BRIGHAM HEALTH AND REHABILITATION CENTER | ESSEX | 64 | 1-10 | 0 | CARE ONE AT NORTHAMPTON | HAMPSHIRE | 125 | >30 | 22 |
| BRIGHTON HOUSE REHABILITATION & NURSING CENTER | SUFFOLK | 78 | >30 | 18 | CARE ONE AT PEABODY | ESSEX | 150 | >30 | 27 |
| BROCKTON HEALTH CENTER | PLYMOUTH | 123 | >30 | 21 | CARE ONE AT RANDOLPH | NORFOLK | 168 | >30 | 41 |
| BROOK HAVEN ASSISTED LIVING LLC | WORCESTER | 34 | 0 | 0 | CARE ONE AT REDSTONE | HAMPDEN | 254 | >30 | 15 |
| BROOKHAVEN AT LEXINGTON | MIDDLESEX | 49 | 11-30 | 1-4 | CARE ONE AT WEYMOUTH | NORFOLK | 154 | >30 | 28 |
| BROOKHOUSE HOME FOR AGED WOMEN IN S | ESSEX | 36 | 1-10 | 0 | CARE ONE AT WILMINGTON | MIDDLESEX | 132 | >30 | 36 |
| BROOKSIDE REHABILITATION AND HEALTHCARE CENTER | WORCESTER | 81 | >30 | 1-4 | CARLETON-WILLARD VILLAGE RETIREMENT & NURSING CTR | MIDDLESEX | 179 | >30 | 14 |
| BRUSH HILL CARE CENTER | NORFOLK | 160 | >30 | 5 | CARLYLE HOUSE | MIDDLESEX | 55 | >30 | 15 |
| BUCKLEY-GREENFIELD HEALTHCARE CENTER | FRANKLIN | 120 | >30 | 26 | CARVALHO GROVE HEALTH AND REHABILITATION CENTER | BRISTOL | 112 | >30 | 16 |
| BURGOYNE REST HOME | SUFFOLK | 11 | 0 | 0 | CASA DE RAMANA REHABILITATION CENTER | MIDDLESEX | 124 | >30 | 10 |
| CALDWELL HOME - EXTENDED CARE | WORCESTER | 28 | 0 | 0 | CATHOLIC MEMORIAL HOME | BRISTOL | 300 | >30 | 44 |
| CAMBRIDGE REHABILITATION & NURSING CENTER | MIDDLESEX | 83 | >30 | 21 | CEDAR VIEW REHABILITATION AND HEALTHCARE CENTER | ESSEX | 106 | >30 | 25 |
| CAMPION HEALTH & WELLNESS INC | MIDDLESEX | 70 | 11-30 | 1-4 | CEDARWOOD GARDENS | NORFOLK | 82 | 1-10 | 1-4 |
| CAPE HERITAGE REHABILITATION & HEALTH CARE CENTER | BARNSTABLE | 123 | >30 | 0 | CENTER FOR EXTENDED CARE AT AMHERST | HAMPSHIRE | 134 | >30 | 24 |
| CAPE REGENCY REHABILITATION & HEALTH CARE CENTER | BARNSTABLE | 120 | >30 | 17 | CHAPIN CENTER | HAMPDEN | 160 | >30 | 29 |
| CAPE WINDS REST HOME OF HYANNIS | BARNSTABLE | 37 | 11-30 | 0 | CHARLENE MANOR EXTENDED CARE FACILITY | FRANKLIN | 123 | >30 | 21 |
| CAPE WINDS REST HOME OF SANDWICH | BARNSTABLE | 20 | 0 | 0 | CHARLTON MANOR REST HOME | WORCESTER | 32 | 11-30 | 0 |
| CARDIGAN NURSING & REHABILITATION CENTER | PLYMOUTH | 65 | 11-30 | 10 | CHESTNUT HILL OF EAST LONGMEADOW | HAMPDEN | 135 | 11-30 | 0 |
| CARE ONE AT BROOKLINE | NORFOLK | 120 | >30 | 28 | CHESTNUT WOODS REHABILITATION AND HEALTHCARE CTR | ESSEX | 88 | >30 | 20 |
| CARE ONE AT CONCORD | MIDDLESEX | 135 | >30 | 26 | CHETWYNDE HEALTHCARE | MIDDLESEX | 75 | >30 | 19 |
| CARE ONE AT ESSEX PARK | ESSEX | 202 | >30 | 34 | CHICOPEE REHABILITATION AND NURSING CENTER | HAMPDEN | 68 | >30 | 11 |
| CARE ONE AT HOLYOKE | HAMPDEN | 164 | >30 | 20 | CHILTON HOUSE REST HOME (THE) | PLYMOUTH | 36 | 0 | 0 |

*Staff and residents; **Cumulative COVID-19 deaths –includes residents only. ***Facility is closed. Data will continue to be included for completeness but will not change except for the result of data cleaning.PLEASE NOTE: This list includes nursing homes, rest homes, and skilled nursing facilities; reported COVID-19 cases to date represent both staff and residents. The number of cases for a facility relies on the amount of testing conducted; facilities not included on this list may have COVID-19 cases that have not yet been identified. As of May 25th 344 nursing homes reported that at least 90% of staff and 90% of residents had been tested. ALSO: Data on deaths is self-reported by each facility. In accordance with long-term care regulations, nursing homes and rest homes must report deaths due to any cause in any resident, either confirmed COVID-19 positive, or suspected to have COVID-19, even if the individual was never tested. When the number of deaths is between 1-4 residents, the number is suppressed and reported as 1-4, to protect possible resident identification. The Department of Public Health performs routine data quality reviews of the data it receives. This includes removing duplicate results and updating counts if needed. Also, occasional negative tests from nursing home residents result after being reported first as presumptive and are removed. As a result of this, the total of self-reported deaths may decrease to ensure accuracy. Sources: MAVEN for confirmed cases; Individual facilities reported resident deaths to DPH Bureau of Health Care Safety and Quality's Health Care Facility Reporting System.



COVID Cases and Facility-Reported Deaths in Long Term Care Facilities (3/9)

Cumulative data collected as of 1/12/2021

| - Characteristics | • | • | | | | | | | |
|--|-----------|---------------------------|------------------|----------------------|--|-----------|---------------------------|------------------------|--------------------------|
| Facility | County | Total licensed beds | Number of Cases* | COVID-19 Deaths** | Facility | County | Total licensed beds | Number of Cases* | COVID- 19 Deaths** |
| CHRISTOPHER HOUSE OF WORCESTER | WORCESTER | 156 | >30 | 23 | D'YOUVILLE SENIOR CARE | MIDDLESEX | 208 | >30 | 20 |
| CLIFTON REHABILITATION NURSING CENTER | BRISTOL | 142 | >30 | 12 | EAST LONGMEADOW SKILLED NURSING CENTER | HAMPDEN | 119 | >30 | 24 |
| COLEMAN HOUSE | WORCESTER | 45 | >30 | 17 | EASTPOINTE REHAB CENTER | SUFFOLK | 195 | >30 | 64 |
| COLONY CENTER FOR HEALTH & REHABILITATION | PLYMOUTH | 92 | >30 | 24 | ELAINE CENTER AT HADLEY | HAMPSHIRE | 154 | >30 | 11 |
| COMMONS RESIDENCE AT ORCHARD COVE | NORFOLK | 45 | >30 | 12 | ELIOT CENTER FOR HEALTH & REHABILITATION | MIDDLESEX | 114 | >30 | 9 |
| CONTINUING CARE AT BROOKSBY VILLAGE | ESSEX | 88 | >30 | 7 | ELIZABETH CATHERINE REST HOME | NORFOLK | 26 | 0 | 0 |
| COPLEY AT STOUGHTON - BAYSTATE CONSOLIDATED PROPER | NORFOLK | 123 | >30 | 15 | ELIZABETH SETON | NORFOLK | 84 | >30 | 17 |
| COUNTRY CENTER FOR HEALTH & REHABILITATION | ESSEX | 111 | 11-30 | 0 | ELLEN RICE REST HOME INC. | HAMPDEN | 12 | 0 | 0 |
| COUNTRY GARDENS HEALTH AND REHABILITATION CENTER | BRISTOL | 86 | >30 | 8 | ELLIS NURSING HOME (THE) | NORFOLK | 191 | >30 | 41 |
| COUNTRYSIDE HEALTH CARE OF MILFORD | WORCESTER | 109 | >30 | 14 | ELMHURST HEALTHCARE (THE) | MIDDLESEX | 45 | 11-30 | 1-4 |
| COURTYARD NURSING CARE CENTER | MIDDLESEX | 224 | >30 | 72 | EMERSON REHABILITATION & TRANSITIONAL CARE UNIT | MIDDLESEX | 20 | 1-10 | 0 |
| CRANEVILLE PLACE REHABILITATION & SKILLED CARE CT | BERKSHIRE | 89 | 1-10 | 0 | FAIRHAVEN HEALTHCARE CENTER | MIDDLESEX | 169 | >30 | 25 |
| CRESCENT MANOR REST HOME INC | WORCESTER | 58 | 1-10 | 0 | FAIRMOUNT REST HOME INC. | SUFFOLK | 32 | 11-30 | 0 |
| CUSHING MANOR COMM SUPPORT FACILITY | SUFFOLK | 36 | 0 | 0 | FAIRVIEW COMMONS NURSING & REHABILITATION CENTER | BERKSHIRE | 146 | 1-10 | 1-4 |
| DAGGETT-CRANDALL NEWCOMB HOME | BRISTOL | 30 | 0 | 0 | FALL RIVER HEALTHCARE | BRISTOL | 176 | >30 | 14 |
| DALTON REST HOME | WORCESTER | 34 | 11-30 | 0 | FALL RIVER JEWISH HOME INC | BRISTOL | 62 | >30 | 0 |
| DARTMOUTH MANOR REST HOME | BRISTOL | 25 | 0 | 0 | FARREN CARE CENTER | FRANKLIN | 122 | 1-10 | 0 |
| DAVENPORT MEMORIAL HOME | MIDDLESEX | 18 | 1-10 | 0 | FITCH HOME INC. (THE) | MIDDLESEX | 26 | 11-30 | 0 |
| DAY BROOK VILLAGE SENIOR LIVING | HAMPDEN | 92 | >30 | 27 | FITCHBURG HEALTHCARE | WORCESTER | 160 | >30 | 32 |
| DEDHAM HEALTHCARE | NORFOLK | 145 | >30 | 18 | FITCHBURG REHABILITATION AND NURSING CENTER | WORCESTER | 36 | >30 | 1-4 |
| DEN-MAR HEALTH AND REHABILITATION CENTER | ESSEX | 76 | >30 | 13 | FULLER HOUSE OF STONEHAM REST HOME | MIDDLESEX | 13 | 1-10 | 0 |
| DEXTER HOUSE HEALTHCARE | MIDDLESEX | 130 | >30 | 20 | GARDEN PLACE HEALTHCARE | BRISTOL | 133 | >30 | 27 |
| DODGE PARK REST HOME INC. | WORCESTER | 60 | 11-30 | 1-4 | GARDNER REHABILITATION AND NURSING CENTER | WORCESTER | 124 | 1-10 | 0 |
| DONNA KAY REST HOME | WORCESTER | 60 | 1-10 | 0 | GERMAN CENTER FOR EXTENDED CARE | SUFFOLK | 133 | >30 | 22 |
| DOOLITTLE HOME THE | NORFOLK | 32 | 1-10 | 1-4 | GERMAN HOME THE | ESSEX | 31 | >30 | 0 |
| DWYER HOME | NORFOLK | 50 | 11-30 | 1-4 | GLEN RIDGE NURSING CARE CENTER | MIDDLESEX | 164 | >30 | 26 |
| D'YOUVILLE CENTER FOR ADVANCE THERAPY | MIDDLESEX | 33 | 11-30 | 1-4 | GLOUCESTER HEALTHCARE | ESSEX | 101 | >30 | 16 |
| | | | | | | | | | |

*Staff and residents; **Cumulative COVID-19 deaths –includes residents only. ***Facility is closed. Data will continue to be included for completeness but will not change except for the result of data cleaning.PLEASE NOTE: This list includes nursing homes, rest homes, and skilled nursing facilities; reported COVID-19 cases to date represent both staff and residents. The number of cases for a facility relies on the amount of testing conducted; facilities not included on this list may have COVID-19 cases that have not yet been identified. As of May 25th 344 nursing homes reported that at least 90% of staff and 90% of residents had been tested. ALSO: Data on deaths is self-reported by each facility. In accordance with long-term care regulations, nursing homes and rest homes must report deaths due to any cause in any resident, either confirmed COVID-19 positive, or suspected to have COVID-19, even if the individual was never tested. When the number of deaths is between 1-4 residents, the number is suppressed and reported as 1-4, to protect possible resident identification. The Department of Public Health performs routine data quality reviews of the data it receives. This includes removing duplicate results and updating counts if needed. Also, occasional negative tests from nursing home residents result after being reported first as presumptive and are removed. As a result of this, the total of self-reported deaths may decrease to ensure accuracy. Sources: MAVEN for confirmed cases; Individual facilities reported resident deaths to DPH Bureau of Health Care Safety and Quality's Health Care Facility Reporting System.



Massachusetts Department of Public Health COVID-19 Dashboard - Thursday, January 14, 2021 COVID Cases and Facility-Reported Deaths in Long Term Care Facilities (4/9) Cumulative data collected as of 1/12/2021

| Facility | County | Total licensed beds | Number of Cases* | COVID- 19 Deaths** | Facility | County | Total licensed beds | Number of Cases* | COVID- 19 Deaths** |
|---|-----------|---------------------------|------------------|--------------------------|--|------------|---------------------------|------------------------|--------------------------|
| GOVERNORS CENTER | HAMPDEN | 100 | >30 | 15 | HUNT NURSING & REHAB CENTER | ESSEX | 120 | >30 | 28 |
| GREENWOOD NURSING & REHABILITATION CENTER | MIDDLESEX | 36 | 11-30 | 5 | IVY HILL COURT | ESSEX | 30 | 11-30 | 0 |
| GUARDIAN CENTER (THE) | PLYMOUTH | 123 | >30 | 19 | JEANNE JUGAN RESIDENCE | MIDDLESEX | 84 | >30 | 12 |
| HALCYON HOUSE | ESSEX | 20 | 1-10 | 0 | JEFFREY & SUSAN BRUDNICK CENTER FOR LIVING | ESSEX | 180 | >30 | 46 |
| HALE HOUSE | SUFFOLK | 60 | 1-10 | 0 | JESMOND NURSING HOME | ESSEX | 57 | 11-30 | 5 |
| HANCOCK PARK REHABILITATION AND NURSING CENTER | NORFOLK | 142 | >30 | 22 | JEWISH HEALTHCARE CENTER | WORCESTER | 141 | >30 | 27 |
| HANNAH B G SHAW HOME FOR THE AGED | PLYMOUTH | 107 | >30 | 1-4 | JML CARE CENTER INC | BARNSTABLE | 132 | 11-30 | 5 |
| HANNAH DUSTON HEALTHCARE CENTER | ESSEX | 128 | >30 | 25 | JOHN ADAMS HEALTHCARE CENTER | NORFOLK | 71 | >30 | 1-4 |
| HARBOR HOUSE NURSING & REHABILITATION CENTER | PLYMOUTH | 142 | >30 | 37 | JOHN SCOTT HOUSE NURSING & REHABILITATION CENTER | NORFOLK | 138 | >30 | 28 |
| HATHAWAY MANOR EXTENDED CARE | BRISTOL | 142 | >30 | 36 | JULIAN J LEVITT FAMILY NURSING HOME | HAMPDEN | 200 | >30 | 66 |
| HATHORNE HILL | ESSEX | 120 | >30 | 9 | KATZMAN FAMILY CENTER FOR LIVING | SUFFOLK | 120 | >30 | 56 |
| HAVENWOOD REST HOME | BRISTOL | 41 | 1-10 | 0 | KEYSTONE CENTER | WORCESTER | 106 | >30 | 12 |
| HEATHWOOD HEALTHCARE | MIDDLESEX | 73 | >30 | 12 | KIMBALL FARMS NURSING CARE CENTER | BERKSHIRE | 74 | >30 | 15 |
| HELLENIC NURSING & REHABILITATION CENTER | NORFOLK | 154 | >30 | 32 | KNOLLWOOD NURSING CENTER | WORCESTER | 82 | >30 | 1-4 |
| HERITAGE HALL EAST | HAMPDEN | 123 | >30 | 15 | LABELLE'S REST HOME | FRANKLIN | 24 | 0 | 0 |
| HERITAGE HALL NORTH | HAMPDEN | 124 | >30 | 7 | LAFAYETTE REHABILITATION & SKILLED NURSING FACILIT | ESSEX | 65 | >30 | 14 |
| HERITAGE HALL SOUTH | HAMPDEN | 122 | >30 | 5 | LAKEVIEW HOUSE SKLD NRSG AND RESIDENTIAL CARE FAC | ESSEX | 91 | >30 | 6 |
| HERITAGE HALL WEST | HAMPDEN | 164 | >30 | 32 | LANESSA EXTENDED CARE | WORCESTER | 96 | 11-30 | 0 |
| HERMITAGE HEALTHCARE (THE) | WORCESTER | 101 | >30 | 12 | LASELL HOUSE | MIDDLESEX | 44 | 11-30 | 0 |
| HIGHLANDS THE | WORCESTER | 168 | >30 | 31 | LATHROP HOME | HAMPSHIRE | 39 | 1-10 | 0 |
| HIGHVIEW OF NORTHAMPTON | HAMPSHIRE | 120 | >30 | 14 | LAUREL RIDGE REHAB AND SKILLED CARE CENTER | SUFFOLK | 120 | >30 | 18 |
| HILLCREST COMMONS NURSING & REHABILITATION CENTER | BERKSHIRE | 265 | >30 | 42 | LEDGEWOOD REHABILITATION & SKILLED NURSING CENTER | ESSEX | 123 | >30 | 16 |
| HILLSIDE REST HOME | ESSEX | 28 | 0 | 0 | LEE HEALTHCARE | BERKSHIRE | 88 | >30 | 17 |
| HOLDEN REHABILITATION & NURSING CENTER | WORCESTER | 123 | >30 | 9 | LEONARD FLORENCE CENTER FOR LIVING | SUFFOLK | 100 | >30 | 1-4 |
| HOLY TRINITY EASTERN ORTHODOX N & R CENTER | WORCESTER | 113 | >30 | 18 | LIBERTY COMMONS | BARNSTABLE | 132 | >30 | 1-4 |
| HOLYOKE HEALTHCARE CENTER | HAMPDEN | 102 | >30 | 16 | LIFE CARE CENTER OF ACTON | MIDDLESEX | 155 | >30 | 25 |
| HOMESTEAD HALL | WORCESTER | 32 | 1-10 | 0 | LIFE CARE CENTER OF ATTLEBORO | BRISTOL | 123 | >30 | 22 |

*Staff and residents; **Cumulative COVID-19 deaths –includes residents only. ***Facility is closed. Data will continue to be included for completeness but will not change except for the result of data cleaning.PLEASE NOTE: This list includes nursing homes, rest homes, and skilled nursing facilities; reported COVID-19 cases to date represent both staff and residents. The number of cases for a facility relies on the amount of testing conducted; facilities not included on this list may have COVID-19 cases that have not yet been identified. As of May 25th 344 nursing homes reported that at least 90% of staff and 90% of residents had been tested. ALSO: Data on deaths is self-reported by each facility. In accordance with long-term care regulations, nursing homes and rest homes must report deaths due to any cause in any resident, either confirmed COVID-19 positive, or suspected to have COVID-19, even if the individual was never tested. When the number of deaths is between 1-4 residents, the number is suppressed and reported as 1-4, to protect possible resident identification. The Department of Public Health performs routine data quality reviews of the data it receives. This includes removing duplicate results and updating counts if needed. Also, occasional negative tests from nursing home residents result after being reported first as presumptive and are removed. As a result of this, the total of self-reported deaths may decrease to ensure accuracy. Sources: MAVEN for confirmed cases; Individual facilities reported resident deaths to DPH Bureau of Health Care Safety and Quality's Health Care Facility Reporting System.



MARIAN MANOR

MARIAN MANOR OF TAUNTON

SUFFOLK

BRISTOL

355

116

>30

>30

Massachusetts Department of Public Health COVID-19 Dashboard -Thursday, January 14, 2021

COVID Cases and Facility-Reported Deaths in Long Term Care Facilities (5/9)

Cumulative data collected as of 1/12/2021 **Facility Total** Number COVID-19 **Facility** COVID-County County Total Number licensed of Cases* Deaths** licensed of 19 Deaths** beds beds Cases* LIFE CARE CENTER OF AUBURN WORCESTER 154 >30 42 MARILLAC RESIDENCE **NORFOLK** 76 1-10 0 133 29 MIDDLESEX WORCESTER >30 123 >30 21 LIFE CARE CENTER OF LEOMINSTER MARISTHILL NURSING & REHABILITATION CENTER LIFE CARE CENTER OF MERRIMACK VALLEY MIDDLESEX 124 >30 30 MARLBOROUGH HILLS REHABILITATION & HLTH CARE CTR **MIDDLESEX** 196 >30 29 120 33 LIFE CARE CENTER OF NASHOBA VALLEY **MIDDLESEX** >30 30 MARY ANN MORSE NURSING & REHABILITATION **MIDDLESEX** 124 >30 150 28 **HAMPDEN** 40 0 LIFE CARE CENTER OF PLYMOUTH **PLYMOUTH** >30 MARY'S MEADOW AT PROVIDENCE PLACE 11-30 **ESSEX** 29 LIFE CARE CENTER OF RAYNHAM BRISTOL 154 >30 38 MASCONOMET HEALTHCARE CENTER 123 >30 LIFE CARE CENTER OF STONEHAM **MIDDLESEX** 94 >30 16 MATTAPAN HEALTH & REHABILITATION CENTER **SUFFOLK** 85 >30 8 LIFE CARE CENTER OF THE NORTH SHORE **ESSEX** 123 >30 27 MAYFLOWER PLACE NURSING & REHABILITATION CENTER **BARNSTABLE** 72 11-30 1-4 117 21 MIDDLESEX 123 22 LIFE CARE CENTER OF THE SOUTH SHORE **PLYMOUTH** >30 MEADOW GREEN NURSING AND REHABILITATION CENTER >30 150 13 WORCESTER 135 >30 12 LIFE CARE CENTER OF WEST BRIDGEWATER **PLYMOUTH** >30 MEADOWS OF CENTRAL MASSACHUSETTS (THE) LIFE CARE CENTER OF WILBRAHAM HAMPDEN 123 >30 15 **MEADOWS THE ESSEX** 60 11-30 5 LIGHTHOUSE NURSING CARE CENTER SUFFOLK 123 >30 32 MEDFORD REHABILITATION AND NURSING CENTER **MIDDLESEX** 142 >30 16 30 0 LINCOLN HILL MANOR WORCESTER 1-10 MEDWAY COUNTRY MANOR SKILLED NURSING & REHABILITAT **NORFOLK** 123 >30 12 LINDA MANOR EXTENDED CARE FACILITY **HAMPSHIRE** 123 >30 1-4 MELROSE HEALTHCARE **MIDDLESEX** 106 >30 12 LINDEN PONDS **PLYMOUTH** 132 >30 6 MERRIMACK VALLEY HEALTH CENTER **ESSEX** 203 >30 21 BRISTOL 100 12 MILFORD CENTER WORCESTER 135 11 LONGMEADOW OF TAUNTON >30 >30 LOOMIS LAKESIDE AT REEDS LANDING HAMPDEN 42 >30 7 MILL POND REST HOME **MIDDLESEX** 27 0 0 **LUTHERAN REHABILITATION & SKILLED CARE CENTER** WORCESTER 150 >30 22 MONT MARIE REHABILITATION & HEALTHCARE CENTER **HAMPDEN** 84 >30 17 LYDIA TAFT HOUSE WORCESTER 53 >30 11 MOUNT CARMEL CARE CENTER **BERKSHIRE** 69 1-10 0 37 0 125 13 LYNN HOME FOR ELDERLY PERSONS **ESSEX** 1-10 MOUNT SAINT VINCENT CARE CENTER **HAMPDEN** >30 LYNN SHORE REST HOME **ESSEX** 34 >30 0 MT GREYLOCK EXTENDED CARE FACILITY BERKSHIRE 100 11-30 0 **ESSEX** 250 63 **MIDDLESEX** 18 1-10 0 M I NURSING & RESTORATIVE CENTER >30 MT. IDA REST HOME INC. MADONNA MANOR NURSING HOME BRISTOL 129 >30 27 MT. PLEASANT HOME **SUFFOLK** 60 1-10 0 17 MAPLES REHABILITATION & NURSING CENTER **NORFOLK** 144 >30 16 NEMASKET HEALTHCARE CENTER **PLYMOUTH** 102 >30 MAPLEWOOD REHAB AND NURSING **ESSEX** 120 >30 1-4 **NEVILLE CENTER AT FRESH POND FOR NURSING & REHAB MIDDLESEX** 112 >30 36

*Staff and residents; **Cumulative COVID-19 deaths -includes residents only, ***Facility is closed. Data will continue to be included for completeness but will not change except for the result of data cleaning. PLEASE NOTE: This list includes nursing homes, rest homes, and skilled nursing facilities; reported COVID-19 cases to date represent both staff and residents. The number of cases for a facility relies on the amount of testing conducted; facilities not included on this list may have COVID-19 cases that have not yet been identified. As of May 25th 344 nursing homes reported that at least 90% of residents had been tested. ALSO: Data on deaths is self-reported by each facility. In accordance with long-term care regulations, nursing homes and rest homes must report deaths due to any cause in any resident, either confirmed COVID-19 positive, or suspected to have COVID-19, even if the individual was never tested. When the number of deaths is between 1-4 residents, the number is suppressed and reported as 1-4, to protect possible resident identification. The Department of Public Health performs routine data quality reviews of the data it receives. This includes removing duplicate results and updating counts if needed. Also, occasional negative tests from nursing home residents result after being reported first as presumptive and are removed. As a result of this, the total of self-reported deaths may decrease to ensure accuracy. Sources: MAVEN for confirmed cases; Individual facilities reported resident deaths to DPH Bureau of Health Care Safety and Quality's Health Care Facility Reporting System.

NEVINS NURSING & REHABILITATION CENTER

NEW BEDFORD JEWISH CONVALESCENT HOME INC

ESSEX

BRISTOL

153

80

26

10

>30

11-30

31

0



Massachusetts Department of Public Health COVID-19 Dashboard - Thur COVID Cases and Facility-Reported Deaths in Long Term Care Facilities (6/9) Thursday, January 14, 2021

Cumulative data collected as of 1/12/2021

| Facility | County | Total licensed beds | Number of Cases* | COVID- 19 Deaths** | Facility | County | Total licensed beds | Number of Cases* | COVID- 19 Deaths** |
|---|-----------|---------------------------|---------------------|--------------------------|--|------------|---------------------------|------------------------|--------------------------|
| NEW ENGLAND HOMES FOR THE DEAF INC | ESSEX | 81 | >30 | 5 | PARKWAY HEALTH AND REHABILITATION CENTER | SUFFOLK | 141 | >30 | 13 |
| NEW ENGLAND PEDIATRIC CARE | MIDDLESEX | 80 | 1-10 | 0 | PARSONS HILL REHABILITATION & HEALTH CARE CENTER | WORCESTER | 162 | >30 | 7 |
| NEW ENGLAND SINAI HOSPITAL TRANSITIONAL CARE UNIT | NORFOLK | 42 | 11-30 | 1-4 | PAVILION THE | BARNSTABLE | 82 | >30 | 1-4 |
| NEWBRIDGE ON THE CHARLES SKILLED NURSING FACILITY | NORFOLK | 48 | >30 | 1-4 | PENACOOK PLACE INC | ESSEX | 160 | >30 | 15 |
| NEWBURYPORT SOCIETY - OF AGED MEN | ESSEX | 9 | 1-10 | 0 | PENNY LANE | WORCESTER | 26 | 11-30 | 0 |
| NEWFIELD HOUSE CONVALESCENT HOME | PLYMOUTH | 100 | 11-30 | 7 | PETTEE HOUSE | MIDDLESEX | 24 | 0 | 0 |
| NEWTON WELLESLEY CENTER FOR ALZHEIMER'S CARE | NORFOLK | 110 | >30 | 21 | PHILLIPS MANOR NURSING HOME | ESSEX | 29 | 11-30 | 9 |
| NORTH ADAMS COMMONS NURSING & REHABILITATION | BERKSHIRE | 119 | 1-10 | 0 | PILGRIM REHABILITATION & SKILLED NURSING CENTER | ESSEX | 152 | >30 | 21 |
| CENTE | | | | | PINE KNOLL NURSING CENTER | MIDDLESEX | 81 | >30 | 18 |
| NORTH END REHABILITATION AND HEALTHCARE CENTER | SUFFOLK | 100 | 11-30 | 13 | PLEASANT ACRES REST HOME LLC | WORCESTER | 14 | 1-10 | 0 |
| NORTHWOOD REHABILITATION & HEALTHCARE CENTER | MIDDLESEX | 123 | >30 | 36 | PLEASANT BAY OF BREWSTER REHAB CENTER | BARNSTABLE | 135 | >30 | 19 |
| NORWOOD HEALTHCARE | NORFOLK | 170 | >30 | 31 | PLEASANT STREET REST HOME INC. | BRISTOL | 60 | 11-30 | 1-4 |
| NOTRE DAME LONG TERM CARE CENTER | WORCESTER | 123 | >30 | 34 | PLYMOUTH HARBORSIDE HEALTHCARE | PLYMOUTH | 101 | >30 | 17 |
| DAK KNOLL HEALTHCARE CENTER | MIDDLESEX | 123 | >30 | 24 | PLYMOUTH REHABILITATION & HEALTH CARE CENTER | PLYMOUTH | 186 | 11-30 | 0 |
| DAKDALE REHABILITATION & SKILLED NURSING CENTER | WORCESTER | 92 | 11-30 | 0 | POET'S SEAT HEALTH CARE CENTER | FRANKLIN | 63 | >30 | 20 |
| Dakhill Healthcare | PLYMOUTH | 123 | >30 | 7 | POND HOME | NORFOLK | 43 | 11-30 | 0 |
| OAKS THE | BRISTOL | 122 | >30 | 16 | POPE NURSING HOME | NORFOLK | 49 | >30 | 20 |
| DASIS AT DODGE PARK | WORCESTER | 82 | 1-10 | 0 | PORT HEALTHCARE CENTER | ESSEX | 123 | >30 | 9 |
| DDD FELLOWS HOME OF MASSACHUSETTS | WORCESTER | 100 | >30 | 17 | PRESCOTT HOUSE | ESSEX | 126 | >30 | 19 |
| OOSTERMAN'S MELROSE REST HOME INC | MIDDLESEX | 25 | 0 | 0 | PRESENTATION REHAB AND SKILLED CARE CENTER | SUFFOLK | 122 | >30 | 25 |
| DUR ISLAND HOME | NANTUCKET | 45 | 0 | 0 | QUABBIN VALLEY HEALTHCARE | WORCESTER | 142 | >30 | 15 |
| DUR LADYS HAVEN OF FAIRHAVEN INC | BRISTOL | 117 | >30 | 26 | QUABOAG REHABILITATION & SKILLED CARE FACILITY | WORCESTER | 166 | >30 | 1-4 |
| OVERLOOK MASONIC HEALTH CENTER | WORCESTER | 181 | >30 | 13 | QUEEN ANNE NURSING HOME INC | PLYMOUTH | 106 | >30 | 24 |
| OXFORD REHABILITATION & HEALTH CARE CENTER THE | ESSEX | 120 | >30 | 8 | QUINCY HEALTH AND REHABILITATION CENTER LLC | NORFOLK | 126 | >30 | 42 |
| PALM SKILLED NRSING CR & CTR FOR REHAB EXCELLENCE | MIDDLESEX | 124 | >30 | 31 | RECUPERATIVE SERVICES UNIT-HEBREW REHAB CENTER | SUFFOLK | 50 | >30 | 0 |
| PALMER HEALTHCARE CENTER | HAMPDEN | 61 | >30 | 11 | REHABILITATION & NURSING CENTER AT EVERETT (THE) | MIDDLESEX | 183 | >30 | 18 |
| PARK AVENUE HEALTH CENTER | MIDDLESEX | 89 | >30 | 18 | RENAISSANCE MANOR ON CABOT | HAMPDEN | 61 | >30 | 1-4 |
| PARK PLACE REHABILITATION & SKILLED CARE CENTER | SUFFOLK | 53 | >30 | 7 | | = 1 | | | |

*Staff and residents; **Cumulative COVID-19 deaths -includes residents only. ***Facility is closed. Data will continue to be included for completeness but will not change except for the result of data cleaning.PLEASE NOTE: This list includes nursing homes, rest homes, and skilled nursing facilities; reported COVID-19 cases to date represent both staff and residents. The number of cases for a facility relies on the amount of testing conducted; facilities not included on this list may have COVID-19 cases that have not yet been identified. As of May 25th 344 nursing homes reported that at least 90% of residents had been tested. ALSO: Data on deaths is self-reported by each facility. In accordance with long-term care regulations, nursing homes and rest homes must report deaths due to any cause in any resident, either confirmed COVID-19 positive, or suspected to have COVID-19, even if the individual was never tested. When the number of deaths is between 1-4 residents, the number is suppressed and reported as 1-4, to protect possible resident identification. The Department of Public Health performs routine data quality reviews of the data it receives. This includes removing duplicate results and updating counts if needed. Also, occasional negative tests from nursing home residents result after being reported first as presumptive and are removed. As a result of this, the total of self-reported deaths may decrease to ensure accuracy. Sources: MAVEN for confirmed cases; Individual facilities reported resident deaths to DPH Bureau of Health Care Safety and Quality's Health Care Facility Reporting System.



Massachusetts Department of Public Health COVID-19 Dashboard - Thur COVID Cases and Facility-Reported Deaths in Long Term Care Facilities (7/9) Thursday, January 14, 2021

Cumulative data collected as of 1/12/2021

| Facility | County | Total licensed beds | Number of Cases* | COVID- 19 Deaths** | Facility | County | Total licensed beds | Number of Cases* | COVID- 19 Deaths** |
|---|------------|---------------------------|---------------------|--------------------------|---|------------|---------------------------|------------------------|--------------------------|
| RESERVOIR CENTER FOR HEALTH & REHABILITATION THE | MIDDLESEX | 144 | >30 | 17 | SEACOAST NURSING & REHABILITATION CENTER INC | ESSEX | 142 | 11-30 | 0 |
| REVOLUTION CHARLWELL | NORFOLK | 124 | >30 | 22 | SERENITY HILL NURSING CENTER | NORFOLK | 44 | >30 | 1-4 |
| REVOLUTION KIMWELL | BRISTOL | 124 | >30 | 12 | SERENITY REST HOME LLC | PLYMOUTH | 24 | 11-30 | 1-4 |
| RIVER TERRACE REHABILITATION AND HEALTHCARE CTR | WORCESTER | 82 | >30 | 22 | SETH MANN 2ND HME FOR AGED/INFI WOM | NORFOLK | 5 | 0 | 0 |
| RIVER VALLEY REST HOME | HAMPSHIRE | 25 | 11-30 | 0 | SEVEN HILLS PEDIATRIC CENTER | MIDDLESEX | 83 | 11-30 | 0 |
| RIVERBEND OF SOUTH NATICK | MIDDLESEX | 55 | 11-30 | 1-4 | SHERRILL HOUSE | SUFFOLK | 196 | >30 | 32 |
| RIVERCREST LONG TERM CARE | MIDDLESEX | 42 | 11-30 | 12 | SHREWSBURY NURSING & REHABILITATION CENTER | WORCESTER | 99 | >30 | 20 |
| ROCKRIDGE AT LAUREL PARK | HAMPSHIRE | 61 | 0 | 0 | SIPPICAN HEALTHCARE CENTER | PLYMOUTH | 123 | >30 | 21 |
| ROSEWOOD MANOR REST HOME | BARNSTABLE | 33 | 1-10 | 0 | SKILLED NURSING FACILITY AT NORTH HILL (THE) | NORFOLK | 72 | >30 | 10 |
| ROYAL AT WAYLAND REHABILITATION & NURSING CENTER | MIDDLESEX | 40 | >30 | 11 | SOMERSET RIDGE CENTER | BRISTOL | 135 | >30 | 14 |
| ROYAL BRAINTREE NURSING AND REHABILITATION CENTER | NORFOLK | 204 | >30 | 33 | SOPHIA SNOW HOUSE | SUFFOLK | 36 | 0 | 0 |
| ROYAL CAPE COD NURSING & REHABILITATION CENTER | BARNSTABLE | 99 | >30 | 20 | SOUTH COVE MANOR NURSING & REHABILITATION CENTER | NORFOLK | 141 | 11-30 | 0 |
| ROYAL MEADOW VIEW CENTER | MIDDLESEX | 113 | >30 | 13 | SOUTH DENNIS HEALTHCARE | BARNSTABLE | 128 | >30 | 11 |
| ROYAL MEGANSETT NURSING & REHABILITATION | BARNSTABLE | 90 | 11-30 | 0 | SOUTHBRIDGE REHABILITATION & HEALTH CARE CENTER | WORCESTER | 144 | >30 | 21 |
| ROYAL NORWELL NURSING & REHABILITATION CENTER LLC | PLYMOUTH | 86 | >30 | 17 | SOUTHEAST HEALTH CARE CENTER | BRISTOL | 171 | >30 | 22 |
| ROYAL NURSING CENTER LLC | BARNSTABLE | 121 | >30 | 22 | SOUTHPOINTE REHAB CENTER | BRISTOL | 152 | >30 | 23 |
| ROYAL OF COTUIT | BARNSTABLE | 120 | 11-30 | 1-4 | SOUTHSHORE HEALTH CARE CENTER | PLYMOUTH | 96 | >30 | 15 |
| ROYAL OF FAIRHAVEN NURSING CENTER | BRISTOL | 107 | >30 | 14 | SOUTHWOOD AT NORWELL NURSING CTR | PLYMOUTH | 142 | >30 | 24 |
| ROYAL WOOD MILL CENTER | ESSEX | 94 | >30 | 18 | SPAULDING NURSING & THERAPY CENTER - BRIGHTON | SUFFOLK | 123 | >30 | 1-4 |
| SACHEM CENTER FOR HEALTH & REHABILITATION | PLYMOUTH | 111 | >30 | 20 | SPRINGSIDE REHABILITATION AND SKILLED CARE CENTER | BERKSHIRE | 115 | >30 | 0 |
| SACRED HEART NURSING HOME | BRISTOL | 217 | >30 | 26 | ST CAMILLUS HEALTH CENTER | WORCESTER | 123 | >30 | 24 |
| SALEM REHAB CENTER | ESSEX | 123 | >30 | 23 | ST FRANCIS REHABILITATION & NURSING CENTER | WORCESTER | 137 | >30 | 33 |
| SANCTA MARIA NURSING FACILITY | MIDDLESEX | 141 | >30 | 19 | ST JOSEPH MANOR HEALTH CARE INC | PLYMOUTH | 118 | >30 | 32 |
| SARAH BRAYTON NURSING CARE CTR | BRISTOL | 183 | >30 | 24 | ST JOSEPH REHAB & NURSING CARE CENTER | SUFFOLK | 123 | >30 | 27 |
| SAUGUS REHAB AND NURSING | ESSEX | 80 | >30 | 6 | ST LUKE'S HOME | HAMPDEN | 89 | >30 | 1-4 |
| SAVOY NURSING & REHAB CTR | BRISTOL | 39 | >30 | 1-4 | ST MARY HEALTH CARE CENTER | WORCESTER | 172 | >30 | 38 |
| SEA VIEW CONVALESCENT AND NURSING HOME | ESSEX | 62 | >30 | 1-4 | ST PATRICK'S MANOR | MIDDLESEX | 333 | >30 | 58 |

*Staff and residents; **Cumulative COVID-19 deaths -includes residents only. ***Facility is closed. Data will continue to be included for completeness but will not change except for the result of data cleaning. PLEASE NOTE: This list includes nursing homes, rest homes, and skilled nursing facilities; reported COVID-19 cases to date represent both staff and residents. The number of cases for a facility relies on the amount of testing conducted; facilities not included on this list may have COVID-19 cases that have not yet been identified. As of May 25th 344 nursing homes reported that at least 90% of residents had been tested. ALSO: Data on deaths is self-reported by each facility. In accordance with long-term care regulations, nursing homes and rest homes must report deaths due to any cause in any resident, either confirmed COVID-19 positive, or suspected to have COVID-19, even if the individual was never tested. When the number of deaths is between 1-4 residents, the number is suppressed and reported as 1-4, to protect possible resident identification. The Department of Public Health performs routine data quality reviews of the data it receives. This includes removing duplicate results and updating counts if needed. Also, occasional negative tests from nursing home residents result after being reported first as presumptive and are removed. As a result of this, the total of self-reported deaths may decrease to ensure accuracy. Sources: MAVEN for confirmed cases; Individual facilities reported resident deaths to DPH Bureau of Health Care Safety and Quality's Health Care Facility Reporting System. 39



Massachusetts Department of Public Health COVID-19 Dashboard - Thursday, January 14, 2021

COVID Cases and Facility-Reported Deaths in Long Term Care Facilities (8/9)

Cumulative data collected as of 1/12/2021

| Facility | County | Total licensed beds | Number of Cases* | COVID- 19 Deaths** | Facility | County | Total licensed beds | Number of Cases* | COVID- 19 Deaths** |
|--|------------|---------------------------|------------------|--------------------------|--|------------|---------------------------|------------------------|--------------------------|
| STERLING VILLAGE | WORCESTER | 143 | >30 | 14 | WATERVIEW LODGE LLC REHABILITATION & HEALTHCARE | MIDDLESEX | 103 | >30 | 12 |
| STONE REHABILITATION AND SENIOR LIVING | MIDDLESEX | 82 | >30 | 15 | WEBSTER MANOR REHABILITATION & HEALTH CARE CENTER | WORCESTER | 135 | >30 | 16 |
| STONE REHABILITATION AND SENIOR LIVING STONEHEDGE HEALTH CARE CENTER | SUFFOLK | | >30 | | | PLYMOUTH | 110 | >30 | |
| SUDBURY PINES EXTENDED CARE | | 79 | >30 | 10 | WEBSTER PARK REHABILITATION AND HEALTHCARE CENTER WEDGEMERE HEALTHCARE | | 94 | | 15 9 |
| | MIDDLESEX | 92 | >30 | 13 | WEST NEWTON HEALTHCARE | BRISTOL | | >30 | - |
| SUNNY ACRES NURSING HOME | MIDDLESEX | 93 | | 25 | | MIDDLESEX | 123 | >30 | 13 |
| SUTTON HILL CENTER | ESSEX | 142 | >30 | 15 | WEST REVERE HEALTH CENTER | SUFFOLK | 119 | >30 | 12 |
| SWEET BROOK OF WILLIAMSTOWN REHABILITATION & N CTR*** | BERKSHIRE | 146 | 0 | 0 | WEST ROXBURY HEALTH & REHABILITATION CENTER | SUFFOLK | 76 | >30 | 9 |
| TERRACES ORLEANS (THE) | BARNSTABLE | 50 | 1-10 | 0 | WEST SIDE HOUSE LTC FACILITY | WORCESTER | 91 | >30 | 10 |
| THE LELAND HOME | MIDDLESEX | 40 | 1-10 | 0 | WESTBOROUGH HEALTHCARE | WORCESTER | 117 | >30 | 23 |
| THOMAS UPHAM HOUSE | NORFOLK | 42 | 1-10 | | WESTFIELD CENTER | HAMPDEN | 98 | 1-10 | 0 |
| | | | | 0 | WESTFIELD GARDENS NURSING AND REHAB | HAMPDEN | 80 | >30 | 12 |
| TIMBERLYN HEIGHTS NURSING AND REHABILITATION | BERKSHIRE | 71 | 1-10 | 0 | WESTFORD HOUSE | MIDDLESEX | 123 | >30 | 6 |
| TIMOTHY DANIELS HOUSE | MIDDLESEX | 40 | >30 | 1-4 | WESTVIEW REST HOME | PLYMOUTH | 20 | 1-10 | 0 |
| TOWN AND COUNTRY HEALTH CARE CENTER | MIDDLESEX | 80 | >30 | 12 | WHITTIER BRADFORD TRANSITIONAL CARE UNIT | ESSEX | 20 | 11-30 | 1-4 |
| TREMONT HEALTH CARE CENTER | PLYMOUTH | 104 | >30 | 15 | WHITTIER WESTBOROUGH TRANSITIONAL CARE UNIT | WORCESTER | 19 | 1-10 | 0 |
| TWIN OAKS REHAB AND NURSING | ESSEX | 101 | >30 | 11 | WILLIAMSTOWN COMMONS NURSING & REHAB | BERKSHIRE | 180 | >30 | 24 |
| VERO HEALTH & REHAB OF HAMPDEN | HAMPDEN | 100 | >30 | 17 | WILLIMANSETT CENTER EAST | HAMPDEN | 85 | 11-30 | 0 |
| VERO HEALTH & REHAB OF SOUTH HADLEY | HAMPSHIRE | 132 | >30 | 30 | WILLIMANSETT CENTER WEST | HAMPDEN | 103 | >30 | 7 |
| VERO HEALTH & REHAB OF WILBRAHAM | HAMPDEN | 135 | >30 | 22 | WILLOW MANOR | MIDDLESEX | 90 | >30 | 9 |
| VICTORIA HAVEN NURSING FACILITY | NORFOLK | 31 | 1-10 | 0 | WILLOWBROOK MANOR REST HOME | NORFOLK | 36 | 0 | 0 |
| VILLAGE REST HOME | BRISTOL | 14 | 1-10 | 0 | WILLOWS AT WORCESTER (THE) | WORCESTER | 28 | 1-10 | 0 |
| VILLAGE REST HOME | WORCESTER | 25 | 1-10 | 0 | WINCHESTER NURSING CENTER INC | MIDDLESEX | 121 | >30 | 1-4 |
| VILLAGE REST HOME II OF BROCKTON | PLYMOUTH | 16 | 1-10 | 0 | WINDEMERE NURSING & REHAB CTR ON MARTHAS VINEYARD | DUKES | 106 | 1-10 | 0 |
| WACHUSETT MANOR | WORCESTER | 96 | >30 | 14 | WINDSOR NURSING & RETIREMENT HOME | BARNSTABLE | 120 | >30 | 1-4 |
| WAKEFIELD CENTER | MIDDLESEX | 149 | >30 | 17 | WINGATE AT CHESTNUT HILL | NORFOLK | 135 | >30 | 13 |
| WALPOLE HEALTHCARE | NORFOLK | 90 | >30 | 11 | WINGATE AT HARWICH | BARNSTABLE | 135 | >30 | 21 |
| WAREHAM HEALTHCARE | PLYMOUTH | 175 | 1-10 | 0 | WINGATE AT HAVERHILL | ESSEX | 146 | >30 | 23 |
| WATERTOWN HEALTH CENTER | MIDDLESEX | 163 | >30 | 22 | | | | | |

*Staff and residents; **Cumulative COVID-19 deaths –includes residents only. ***Facility is closed. Data will continue to be included for completeness but will not change except for the result of data cleaning.PLEASE NOTE: This list includes nursing homes, rest homes, and skilled nursing facilities; reported COVID-19 cases to date represent both staff and residents. The number of cases for a facility relies on the amount of testing conducted; facilities not included on this list may have COVID-19 cases that have not yet been identified. As of May 25th 344 nursing homes reported that at least 90% of staff and 90% of residents had been tested. ALSO: Data on deaths is self-reported by each facility. In accordance with long-term care regulations, nursing homes and rest homes must report deaths due to any cause in any resident, either confirmed COVID-19 positive, or suspected to have COVID-19, even if the individual was never tested. When the number of deaths is between 1-4 residents, the number is suppressed and reported as 1-4, to protect possible resident identification. The Department of Public Health performs routine data quality reviews of the data it receives. This includes removing duplicate results and updating counts if needed. Also, occasional negative tests from nursing home residents result after being reported first as presumptive and are removed. As a result of this, the total of self-reported deaths may decrease to ensure accuracy. Sources: MAVEN for confirmed cases; Individual facilities reported resident deaths to DPH Bureau of Health Care Safety and Quality's Health Care Facility Reporting System.



Massachusetts Department of Public Health COVID-19 Dashboard - Thu COVID Cases and Facility-Reported Deaths in Long Term Care Facilities (9/9) Thursday, January 14, 2021

Cumulative data collected as of 1/12/2021

| Facility | County | Total licensed beds | Number of Cases* | COVID- 19 Deaths** |
|---|-----------|---------------------------|------------------|--------------------------|
| WINGATE AT NEEDHAM | NORFOLK | 142 | >30 | 23 |
| WINGATE AT NORTON | BRISTOL | 106 | >30 | 5 |
| WINGATE AT SHARON | NORFOLK | 66 | >30 | 16 |
| WINGATE AT SILVER LAKE | PLYMOUTH | 164 | >30 | 18 |
| WINGATE AT WESTON*** | MIDDLESEX | 160 | >30 | 22 |
| WINTER HILL REST HOME | WORCESTER | 15 | 0 | 0 |
| WOBURN NURSING CENTER INC | MIDDLESEX | 140 | >30 | 22 |
| WORCESTER HEALTH CENTER | WORCESTER | 160 | >30 | 9 |
| WORCESTER REHABILITATION & HEALTH CARE CENTER | WORCESTER | 160 | >30 | 12 |

^{*}Staff and residents; **Cumulative COVID-19 deaths -includes residents only. ***Facility is closed. Data will continue to be included for completeness but will not change except for the result of data cleaning. PLEASE NOTE: This list includes nursing homes, rest homes, and skilled nursing facilities; reported COVID-19 cases to date represent both staff and residents. The number of cases for a facility relies on the amount of testing conducted; facilities not included on this list may have COVID-19 cases that have not yet been identified. As of May 25th 344 nursing homes reported that at least 90% of residents had been tested. ALSO: Data on deaths is self-reported by each facility. In accordance with long-term care regulations, nursing homes and rest homes must report deaths due to any cause in any resident, either confirmed COVID-19 positive, or suspected to have COVID-19, even if the individual was never tested. When the number of deaths is between 1-4 residents, the number is suppressed and reported as 1-4, to protect possible resident identification. The Department of Public Health performs routine data quality reviews of the data it receives. This includes removing duplicate results and updating counts if needed. Also, occasional negative tests from nursing home residents result after being reported first as presumptive and are removed. As a result of this, the total of self-reported deaths may decrease to ensure accuracy. Sources: MAVEN for confirmed cases; Individual facilities reported resident deaths to DPH Bureau of Health Care Safety and Quality's Health Care Facility Reporting System.



Massachusetts Department of Public Health COVID-19 Dashboard

Long-Term Care Staff Surveillance Testing

- On June 30, the Commonwealth issued an evidence-based surveillance testing policy for long-term care facilities to further support the safe care of vulnerable residents in these settings. This testing policy has been updated to align with federal policy and as more is learned about COVID-19
- Nursing facilities and rest homes are required to comply with the surveillance testing regimen, and may be subject to financial sanctions for non-compliance
- Nursing facilities and rest homes were required to perform baseline testing of at least 90% of staff by July 19
- Facilities are required to conduct surveillance testing of all staff on a weekly basis
- This report includes information on the percentage of staff tested at each facility from the latest complete testing period, and whether a facility was in compliance with state requirements
- The state is supporting surveillance testing costs for nursing facilities and rest homes

| | Total facilities required to submit testing data | 425 |
|-----------------|---|-----|
| | In Compliance (Total facilities attesting to achieving testing threshold) | 408 |
| Testing Results | Not in Compliance (Total facilities not achieving testing threshold) | 11 |
| (Through 01/07) | Not in Compliance Incomplete Reporting (Total facilities that did not submit complete testing data) | 6 |



| Facility Name | City/Town | Facility Type | Testing Period | Percent of Staff Tested | Current Staff Testing Compliance |
|--|--------------|--------------------------------|----------------|----------------------------|----------------------------------|
| ABERJONA NURSING CENTER, INC. | WINCHESTER | Nursing Facility | 12/31 - 01/07 | 100% | In Compliance |
| ACADEMY MANOR | ANDOVER | Nursing Facility | 12/31 - 01/07 | 100% | In Compliance |
| ADVINIA CARE AT PROVINCETOWN | PROVINCETOWN | Nursing Facility | 12/31 - 01/07 | 100% | In Compliance |
| ADVOCATE HEALTHCARE OF EAST BOSTON | BOSTON | Nursing Facility | 12/31 - 01/07 | 100% | In Compliance |
| AGAWAM HEALTHCARE | AGAWAM | Nursing Facility | 12/31 - 01/07 | 100% | In Compliance |
| ALDEN COURT NURSING CARE & REHAB CTR | FAIRHAVEN | Nursing Facility | 12/31 - 01/07 | 98% | In Compliance |
| ALLIANCE HEALTH AT ABBOTT | LYNN | Nursing Facility | 12/31 - 01/07 | 98% | In Compliance |
| ALLIANCE HEALTH AT BALDWINVILLE | TEMPLETON | Nursing Facility | 12/31 - 01/07 | 100% | In Compliance |
| ALLIANCE HEALTH AT BRAINTREE | BRAINTREE | Nursing Facility | 12/31 - 01/07 | 98% | In Compliance |
| ALLIANCE HEALTH AT DEVEREUX | MARBLEHEAD | Nursing Facility | 12/31 - 01/07 | 100% | In Compliance |
| ALLIANCE HEALTH AT MARIE ESTHER | MARLBOROUGH | Nursing Facility and Rest Home | 12/31 - 01/07 | 100% | In Compliance |
| ALLIANCE HEALTH AT MARINA BAY | QUINCY | Nursing Facility | 12/31 - 01/07 | 95% | In Compliance |
| ALLIANCE HEALTH AT ROSEWOOD | PEABODY | Nursing Facility | 12/31 - 01/07 | 99% | In Compliance |
| ALLIANCE HEALTH AT WEST ACRES | BROCKTON | Nursing Facility | 12/31 - 01/07 | 94% | In Compliance |
| ANN'S REST HOME | DORCHESTER | Rest Home | 12/31 - 01/07 | 100% | In Compliance |
| APPLE VALLEY CENTER | AYER | Nursing Facility | 12/31 - 01/07 | 100% | In Compliance |
| APPLEWOOD A HOME FOR ELDERS | ATHOL | Rest Home | 12/31 - 01/07 | 100% | In Compliance |
| ARMENIAN NURSING & REHAB. CTR. | BOSTON | Nursing Facility | 12/31 - 01/07 | 100% | In Compliance |
| ATTLEBORO HEALTHCARE | ATTLEBORO | Nursing Facility | 12/31 - 01/07 | 100% | In Compliance |
| BAKER KATZ SKILLED NURSING & REHAB CTR | HAVERHILL | Nursing Facility | 12/31 - 01/07 | 100% | In Compliance |
| BAYPATH AT DUXBURY NURSING & REHAB | DUXBURY | Nursing Facility | 12/31 - 01/07 | 98% | In Compliance |
| BAYPOINTE REHAB CENTER | BROCKTON | Nursing Facility | 12/31 - 01/07 | 100% | In Compliance |
| BEAR HILL HEALTHCARE AND REHABILITATION CENTER | STONEHAM | Nursing Facility | 12/31 - 01/07 | 100% | In Compliance |
| BEAR MOUNTAIN AT ANDOVER | ANDOVER | Nursing Facility | 12/31 - 01/07 | 100% | In Compliance |
| BEAR MOUNTAIN AT READING | READING | Nursing Facility | 12/31 - 01/07 | 97% | In Compliance |
| BEAR MOUNTAIN AT SUDBURY | SUDBURY | Nursing Facility | 12/31 - 01/07 | 100% | In Compliance |



| Facility Name | City/Town | Facility Type | Testing Period | Percent of Staff Tested | Current Staff Testing Compliance |
|--|---------------------|--------------------------------|----------------|----------------------------|----------------------------------|
| BEAR MOUNTAIN AT WEST SPRINGFIELD | WEST SPRINGFIELD | Nursing Facility | 12/31 - 01/07 | 100% | In Compliance |
| BEAR MOUNTAIN AT WORCESTER | WORCESTER | Nursing Facility | 12/31 - 01/07 | 100% | In Compliance |
| BEAUMONT AT UNIVERSITY CAMPUS | WORCESTER | Nursing Facility | 12/31 - 01/07 | 99% | In Compliance |
| BEAUMONT REHAB & SKD NATICK | NATICK | Nursing Facility | 12/31 - 01/07 | 100% | In Compliance |
| BEAUMONT REHAB & SKD NORTHBOROUGH | NORTHBOROUGH | Nursing Facility | 12/31 - 01/07 | 96% | In Compliance |
| BEAUMONT REHAB & SKD NORTHBRIDGE | NORTHBRIDGE | Nursing Facility | 12/31 - 01/07 | 98% | In Compliance |
| BEAUMONT REHAB & SKD WESTBOROUGH | WESTBOROUGH | Nursing Facility | 12/31 - 01/07 | 99% | In Compliance |
| BEAVEN KELLY HOME | HOLYOKE | Rest Home | 12/31 - 01/07 | 100% | In Compliance |
| BELMONT MANOR NURSING HOME | BELMONT | Nursing Facility | 12/31 - 01/07 | 96% | In Compliance |
| BELVIDERE HEALTHCARE CENTER | LOWELL | Nursing Facility | 12/31 - 01/07 | 97% | In Compliance |
| BENJAMIN HEALTHCARE CENTER | BOSTON | Nursing Facility | 12/31 - 01/07 | 100% | In Compliance |
| BERKELEY RETIREMENT HOME | LAWRENCE | Nursing Facility and Rest Home | 12/31 - 01/07 | 100% | In Compliance |
| BERKSHIRE REHABILITATION & SKILLED CARE CENTER | SANDISFIELD | Nursing Facility | 12/31 - 01/07 | 96% | In Compliance |
| BETHANY SKILLED NURSING FACILITY | FRAMINGHAM | Nursing Facility and Rest Home | 12/31 - 01/07 | 98% | In Compliance |
| BLAIRE HOUSE LTCF MILFORD | MILFORD | Nursing Facility | 12/31 - 01/07 | 100% | In Compliance |
| BLAIRE HOUSE LTCF TEWKSBURY | TEWKSBURY | Nursing Facility | 12/31 - 01/07 | 100% | In Compliance |
| BLAIRE HOUSE LTCF WORCESTER | WORCESTER | Nursing Facility | 12/31 - 01/07 | 100% | In Compliance |
| BLUE HILLS HEALTH & REHAB | STOUGHTON | Nursing Facility | 12/31 - 01/07 | 100% | In Compliance |
| BLUEBERRY HILL REHAB & HEALTHCARE CTR | BEVERLY | Nursing Facility | 12/31 - 01/07 | 100% | In Compliance |
| BOSTON HOME | BOSTON | Nursing Facility | 12/31 - 01/07 | 92% | In Compliance |
| BOSTONIAN NURSING CARE & REHABILITATION CTR, THE | BOSTON | Nursing Facility | 12/31 - 01/07 | 100% | In Compliance |
| BOURNE MANOR EXT CARE FACILITY | BOURNE | Nursing Facility | 12/31 - 01/07 | 98% | In Compliance |
| BRAINTREE MANOR HEALTHCARE | BRAINTREE | Nursing Facility | 12/31 - 01/07 | 90% | In Compliance |
| BRANDON WOODS OF DARTMOUTH | DARTMOUTH | Nursing Facility | 12/31 - 01/07 | 100% | In Compliance |
| BRANDON WOODS OF NEW BEDFORD | NEW BEDFORD | Nursing Facility | 12/31 - 01/07 | 100% | In Compliance |
| BRENTWOOD REHAB & HEALTHCARE CTR | DANVERS | Nursing Facility | 12/31 - 01/07 | 100% | In Compliance |



| Facility Name | City/Town | Facility Type | Testing Period | Percent of Staff Tested | Current Staff Testing Compliance |
|--|--------------------|--------------------------------|----------------|----------------------------|----------------------------------|
| BRIARWOOD REHAB & HEALTHCARE CTR | NEEDHAM | Nursing Facility | 12/31 - 01/07 | 100% | In Compliance |
| BRIDGEWATER NURSING HOME | BRIDGEWATER | Nursing Facility | 12/31 - 01/07 | 100% | In Compliance |
| BRIGHAM HEALTH & REHAB CENTER LLC | NEWBURYPORT | Nursing Facility | 12/31 - 01/07 | 100% | In Compliance |
| BRIGHTON HOUSE REHAB & NURSING CTR | BOSTON | Nursing Facility | 12/31 - 01/07 | 100% | In Compliance |
| BROCKTON HEALTH CENTER | BROCKTON | Nursing Facility | 12/31 - 01/07 | 91% | In Compliance |
| BROOK HAVEN ASSISTED CARE, INC. | WEST BROOKFIELD | Rest Home | 12/31 - 01/07 | 100% | In Compliance |
| BROOKSIDE REHAB & HEALTHCARE CENTER | WEBSTER | Nursing Facility | 12/31 - 01/07 | 98% | In Compliance |
| BRUSH HILL CARE CENTER | MILTON | Nursing Facility | 12/31 - 01/07 | 92% | In Compliance |
| BUCKLEY-GREENFIELD HEALTHCARE CTR | GREENFIELD | Nursing Facility | 12/31 - 01/07 | 98% | In Compliance |
| BURGOYNE REST HOME | BOSTON | Rest Home | 12/31 - 01/07 | 100% | In Compliance |
| CALDWELL HOME - EXTENDED CARE | FITCHBURG | Rest Home | 12/31 - 01/07 | 100% | In Compliance |
| CAMBRIDGE REHAB & NURSING CTR | CAMBRIDGE | Nursing Facility | 12/31 - 01/07 | 100% | In Compliance |
| CAMPION HEALTH & WELLNESS, INC | WESTON | Nursing Facility and Rest Home | 12/31 - 01/07 | 98% | In Compliance |
| CAPE HERITAGE REHAB & HLTH CARE CTR | SANDWICH | Nursing Facility | 12/31 - 01/07 | 100% | In Compliance |
| CAPE REGENCY REHAB & HLTH CARE CTR | BARNSTABLE | Nursing Facility | 12/31 - 01/07 | 100% | In Compliance |
| CAPE WINDS REST HOME OF SANDWICH | SANDWICH | Rest Home | 12/31 - 01/07 | 100% | In Compliance |
| CAPE WINDS RH OF HYANNIS | BARNSTABLE | Rest Home | 12/31 - 01/07 | 100% | In Compliance |
| CARDIGAN NURSING & REHABILITATION CTR | SCITUATE | Nursing Facility | 12/31 - 01/07 | 100% | In Compliance |
| CARE ONE AT BROOKLINE | BROOKLINE | Nursing Facility | 12/31 - 01/07 | 100% | In Compliance |
| CARE ONE AT CONCORD | CONCORD | Nursing Facility | 12/31 - 01/07 | 96% | In Compliance |
| CARE ONE AT ESSEX PARK | BEVERLY | Nursing Facility | 12/31 - 01/07 | 100% | In Compliance |
| CARE ONE AT HOLYOKE | HOLYOKE | Nursing Facility | 12/31 - 01/07 | 100% | In Compliance |
| CARE ONE AT LEXINGTON | LEXINGTON | Nursing Facility | 12/31 - 01/07 | 100% | In Compliance |
| CARE ONE AT LOWELL | LOWELL | Nursing Facility | 12/31 - 01/07 | 98% | In Compliance |
| CARE ONE AT MILLBURY | MILLBURY | Nursing Facility | 12/31 - 01/07 | 100% | In Compliance |
| CARE ONE AT NEW BEDFORD | NEW BEDFORD | Nursing Facility | 12/31 - 01/07 | 98% | In Compliance |



| Facility Name | City/Town | Facility Type | Testing Period | Percent of Staff Tested | Current Staff Testing Compliance |
|---|--------------------|--------------------------------|----------------|----------------------------|----------------------------------|
| CARE ONE AT NEWTON | NEWTON | Nursing Facility | 12/31 - 01/07 | 100% | In Compliance |
| CARE ONE AT NORTHAMPTON | NORTHAMPTON | Nursing Facility | 12/31 - 01/07 | 100% | In Compliance |
| CARE ONE AT PEABODY | PEABODY | Nursing Facility | 12/31 - 01/07 | 100% | In Compliance |
| CARE ONE AT RANDOLPH | RANDOLPH | Nursing Facility | 12/31 - 01/07 | 100% | In Compliance |
| CARE ONE AT REDSTONE | EAST LONGMEADOW | Nursing Facility | 12/31 - 01/07 | 100% | In Compliance |
| CARE ONE AT WEYMOUTH | WEYMOUTH | Nursing Facility | 12/31 - 01/07 | 100% | In Compliance |
| CARE ONE AT WILMINGTON | WILMINGTON | Nursing Facility | 12/31 - 01/07 | 100% | In Compliance |
| CARLETON-WILLARD VILLAGE RETIREMENT & NURSING CTR | BEDFORD | Nursing Facility and Rest Home | 12/31 - 01/07 | 93% | In Compliance |
| CARLYLE HOUSE | FRAMINGHAM | Nursing Facility | 12/31 - 01/07 | 100% | In Compliance |
| CARVALHO GROVE HEALTH AND REHABILITATION CENTER | FALL RIVER | Nursing Facility | 12/31 - 01/07 | 100% | In Compliance |
| CASA DE RAMANA REHABILITATION CENTER | FRAMINGHAM | Nursing Facility | 12/31 - 01/07 | 100% | In Compliance |
| CATHOLIC MEMORIAL HOME | FALL RIVER | Nursing Facility | 12/31 - 01/07 | 99% | In Compliance |
| CEDAR VIEW REHAB & HEALTHCARE CTR | METHUEN | Nursing Facility | 12/31 - 01/07 | 100% | In Compliance |
| CEDARWOOD GARDENS | FRANKLIN | Nursing Facility | 12/31 - 01/07 | 100% | In Compliance |
| CENTER FOR EXTENDED CARE AT AMHERST | AMHERST | Nursing Facility | 12/31 - 01/07 | 100% | In Compliance |
| CHAPIN CENTER | SPRINGFIELD | Nursing Facility | 12/31 - 01/07 | 98% | In Compliance |
| CHARLENE MANOR EXT. CARE FAC. | GREENFIELD | Nursing Facility | 12/31 - 01/07 | 100% | In Compliance |
| CHARLTON MANOR RH, INC. | CHARLTON | Rest Home | 12/31 - 01/07 | 100% | In Compliance |
| CHESTNUT HILL OF EAST LONGMEADOW | EAST LONGMEADOW | Nursing Facility | 12/31 - 01/07 | 100% | In Compliance |
| CHESTNUT WOODS REHAB & HEALTHCARE CTR | SAUGUS | Nursing Facility | 12/31 - 01/07 | 82% | Not In Compliance |
| CHETWYNDE HEALTHCARE | NEWTON | Nursing Facility | 12/31 - 01/07 | 100% | In Compliance |
| CHICOPEE REHABILITATION AND NURSING CENTER | CHICOPEE | Nursing Facility | 12/31 - 01/07 | 100% | In Compliance |
| CHILTON HOUSE REST HOME | PLYMOUTH | Rest Home | 12/31 - 01/07 | 100% | In Compliance |
| CHRISTOPHER HOUSE OF WORCESTER | WORCESTER | Nursing Facility | 12/31 - 01/07 | 91% | In Compliance |
| CLIFTON REHABILITATIVE NURG. CTR | SOMERSET | Nursing Facility | 12/31 - 01/07 | 100% | In Compliance |
| COLEMAN HOUSE | NORTHBOROUGH | Nursing Facility | 12/31 - 01/07 | 100% | In Compliance |



| Facility Name | City/Town | Facility Type | Testing Period | Percent of Staff Tested | Current Staff Testing Compliance |
|---|--------------------|------------------|----------------|----------------------------|----------------------------------|
| COLONY CENTER HEALTH & REHAB | ABINGTON | Nursing Facility | 12/31 - 01/07 | 100% | In Compliance |
| CONTINUING CARE II AT BROOKSBY VILLAGE | PEABODY | Nursing Facility | 12/31 - 01/07 | 100% | In Compliance |
| COPLEY AT STOUGHTON NURG.CARE CTR | STOUGHTON | Nursing Facility | 12/31 - 01/07 | 100% | In Compliance |
| COUNTRY CENTER FOR HEALTH & REHAB | NEWBURYPORT | Nursing Facility | 12/31 - 01/07 | 100% | In Compliance |
| COUNTRY GARDENS HEALTH & REHAB CENTER | SWANSEA | Nursing Facility | 12/31 - 01/07 | 95% | In Compliance |
| COUNTRYSIDE HEALTH CARE OF MILFORD | MILFORD | Nursing Facility | 12/31 - 01/07 | 100% | In Compliance |
| COURTYARD NURSING CARE CENTER | MEDFORD | Nursing Facility | 12/31 - 01/07 | 100% | In Compliance |
| CRANEVILLE PLACE AT DALTON | DALTON | Nursing Facility | 12/31 - 01/07 | 100% | In Compliance |
| CRESCENT MANOR REST HOME | GRAFTON | Rest Home | 12/31 - 01/07 | 100% | In Compliance |
| CUSHING MANOR COMM.SUPP.FAC.,INC. | BOSTON | Rest Home | 12/31 - 01/07 | 100% | In Compliance |
| DAGGETT-CRANDALL NEWCOMB HOME | NORTON | Rest Home | 12/31 - 01/07 | 100% | In Compliance |
| DALTON REST HOME | WORCESTER | Rest Home | 12/31 - 01/07 | 100% | In Compliance |
| DARTMOUTH MANOR REST HOME | DARTMOUTH | Rest Home | 12/31 - 01/07 | 100% | In Compliance |
| DAUGHTERS OF ST. PAUL RESIDENTIAL CARE FACILITY | JAMAICA PLAIN | Rest Home | 12/31 - 01/07 | 100% | In Compliance |
| DAVENPORT MEMORIAL HOME | MALDEN | Rest Home | 12/31 - 01/07 | 100% | In Compliance |
| DAY BROOK VILLAGE SENIOR LIVING | HOLYOKE | Nursing Facility | 12/31 - 01/07 | 82% | Not In Compliance |
| DEDHAM HEALTHCARE | DEDHAM | Nursing Facility | 12/31 - 01/07 | 90% | In Compliance |
| DEN-MAR HEALTH AND REHABILITATION CENTER | ROCKPORT | Nursing Facility | 12/31 - 01/07 | 100% | In Compliance |
| DEXTER HOUSE HEALTHCARE | MALDEN | Nursing Facility | 12/31 - 01/07 | 90% | In Compliance |
| DODGE PARK REST HOME | WORCESTER | Rest Home | 12/31 - 01/07 | 100% | In Compliance |
| DONNA KAY REST HOME | WORCESTER | Rest Home | 12/31 - 01/07 | 100% | In Compliance |
| DWYER HOME | WEYMOUTH | Nursing Facility | 12/31 - 01/07 | 100% | In Compliance |
| D'YOUVILLE SENIOR CARE | LOWELL | Nursing Facility | 12/31 - 01/07 | 93% | In Compliance |
| EAST LONGMEADOW SKILLED NURSING CENTER | EAST LONGMEADOW | Nursing Facility | 12/31 - 01/07 | 100% | In Compliance |
| EASTPOINTE REHAB CENTER | CHELSEA | Nursing Facility | 12/31 - 01/07 | 100% | In Compliance |
| ELAINE CENTER AT HADLEY | HADLEY | Nursing Facility | 12/31 - 01/07 | 99% | In Compliance |
| ELIOT CENTER FOR HEALTH & REHABILITATION | NATICK | Nursing Facility | 12/31 - 01/07 | 100% | In Compliance |



| Facility Name | City/Town | Facility Type | Testing Period | Percent of Staff Tested | Current Staff Testing Compliance |
|--|---------------------|------------------|----------------|----------------------------|----------------------------------|
| ELIZABETH CATHERINE REST HOME | WEYMOUTH | Rest Home | 12/31 - 01/07 | 100% | In Compliance |
| ELIZABETH SETON | WELLESLEY | Nursing Facility | 12/31 - 01/07 | 95% | In Compliance |
| ELLEN RICE REST HOME | SPRINGFIELD | Rest Home | 12/31 - 01/07 | 100% | In Compliance |
| ELLIS NURSING HOME (THE) | NORWOOD | Nursing Facility | 12/31 - 01/07 | 100% | In Compliance |
| FAIRHAVEN HEALTHCARE CENTER | LOWELL | Nursing Facility | 12/31 - 01/07 | 98% | In Compliance |
| FAIRMOUNT REST HOME | HYDE PARK | Rest Home | 12/31 - 01/07 | 100% | In Compliance |
| FAIRVIEW COMMONS NURSING & REHABILITATION CENTER | GREAT BARRINGTON | Nursing Facility | 12/31 - 01/07 | 92% | In Compliance |
| FALL RIVER HEALTHCARE | FALL RIVER | Nursing Facility | 12/31 - 01/07 | 93% | In Compliance |
| FALL RIVER JEWISH HOME, INC | FALL RIVER | Nursing Facility | 12/31 - 01/07 | 100% | In Compliance |
| FARREN CARE CENTER | MONTAGUE | Nursing Facility | 12/31 - 01/07 | 100% | In Compliance |
| FITCH HOME, INC. (THE) | MELROSE | Rest Home | 12/31 - 01/07 | 100% | In Compliance |
| FITCHBURG HEALTHCARE | FITCHBURG | Nursing Facility | 12/31 - 01/07 | 100% | In Compliance |
| FITCHBURG REHABILITATION AND NURSING CENTER | FITCHBURG | Nursing Facility | 12/31 - 01/07 | 100% | In Compliance |
| FOREMOST AT SHARON | SHARON | Nursing Facility | 12/31 - 01/07 | 96% | In Compliance |
| FULLER HOUSE OF STONEHAM REST HOME | STONEHAM | Rest Home | 12/31 - 01/07 | 100% | In Compliance |
| GARDEN PLACE HEALTHCARE | ATTLEBORO | Nursing Facility | 12/31 - 01/07 | 100% | In Compliance |
| GARDNER REHABILITATION AND NURSING CENTER | GARDNER | Nursing Facility | 12/31 - 01/07 | 98% | In Compliance |
| GERMAN CENTER FOR EXTENDED CARE | BOSTON | Nursing Facility | 12/31 - 01/07 | 100% | In Compliance |
| GLEN RIDGE NURSING CARE CENTER | MEDFORD | Nursing Facility | 12/31 - 01/07 | 96% | In Compliance |
| GLOUCESTER HEALTHCARE | GLOUCESTER | Nursing Facility | 12/31 - 01/07 | 100% | In Compliance |
| GOVERNORS CENTER | WESTFIELD | Nursing Facility | 12/31 - 01/07 | 100% | In Compliance |
| GREENWOOD NURSING & REHABILITATION CENTER | WAKEFIELD | Nursing Facility | 12/31 - 01/07 | 100% | In Compliance |
| GUARDIAN CENTER (THE) | BROCKTON | Nursing Facility | 12/31 - 01/07 | 97% | In Compliance |
| HALCYON HOUSE | METHUEN | Rest Home | 12/31 - 01/07 | 100% | In Compliance |
| HALE-BARNARD CORPORATION | BOSTON | Rest Home | 12/31 - 01/07 | 100% | In Compliance |
| HANCOCK PARK REHABILITATION AND NURSING CENTER | QUINCY | Nursing Facility | 12/31 - 01/07 | 96% | In Compliance |



| Facility Name | City/Town | Facility Type | Testing Period | Percent of Staff Tested | Current Staff Testing Compliance |
|---|---------------|--------------------------------|----------------|-------------------------|----------------------------------|
| HANNAH B G SHAW HOME FOR THE AGED | MIDDLEBOROUGH | Nursing Facility and Rest Home | 12/31 - 01/07 | 100% | In Compliance |
| HANNAH DUSTON HEALTHCARE CENTER | HAVERHILL | Nursing Facility | 12/31 - 01/07 | 92% | In Compliance |
| HARBOR HOUSE NURSING & REHABILITATION CENTER | HINGHAM | Nursing Facility | 12/31 - 01/07 | 96% | In Compliance |
| HATHAWAY MANOR EXTENDED CARE | NEW BEDFORD | Nursing Facility | 12/31 - 01/07 | 97% | In Compliance |
| HATHORNE HILL | DANVERS | Nursing Facility | 12/31 - 01/07 | 100% | In Compliance |
| HAVENWOOD REST HOME | NEW BEDFORD | Rest Home | 12/31 - 01/07 | 100% | In Compliance |
| HEATHWOOD HEALTHCARE | NEWTON | Nursing Facility | 12/31 - 01/07 | 93% | In Compliance |
| HELLENIC NURSING & REHABILITATION CENTER | CANTON | Nursing Facility | 12/31 - 01/07 | 99% | In Compliance |
| HERITAGE HALL EAST | AGAWAM | Nursing Facility | 12/31 - 01/07 | 90% | In Compliance |
| HERITAGE HALL NORTH | AGAWAM | Nursing Facility | 12/31 - 01/07 | 100% | In Compliance |
| HERITAGE HALL SOUTH | AGAWAM | Nursing Facility | 12/31 - 01/07 | 99% | In Compliance |
| HERITAGE HALL WEST | AGAWAM | Nursing Facility | 12/31 - 01/07 | 100% | In Compliance |
| HERMITAGE HEALTHCARE (THE) | WORCESTER | Nursing Facility | 12/31 - 01/07 | 96% | In Compliance |
| HIGHLANDS, THE | FITCHBURG | Nursing Facility | 12/31 - 01/07 | 100% | In Compliance |
| HIGHVIEW OF NORTHAMPTON | NORTHAMPTON | Nursing Facility | 12/31 - 01/07 | 100% | In Compliance |
| HILLCREST COMMONS NURSING & REHABILITATION CENTER | PITTSFIELD | Nursing Facility | 12/31 - 01/07 | 97% | In Compliance |
| HILLSIDE REST HOME | AMESBURY | Rest Home | 12/31 - 01/07 | 100% | In Compliance |
| HOLDEN REHABILITATION & NURSING CENTER | HOLDEN | Nursing Facility | 12/31 - 01/07 | 100% | In Compliance |
| HOLY TRINITY EASTERN ORTHODOX N & R CENTER | WORCESTER | Nursing Facility | 12/31 - 01/07 | 100% | In Compliance |
| HOLYOKE HEALTHCARE CENTER | HOLYOKE | Nursing Facility | 12/31 - 01/07 | 99% | In Compliance |
| HOME FOR AGED WOMEN-BROOKHOUSE | SALEM | Rest Home | 12/31 - 01/07 | 100% | In Compliance |
| HOMESTEAD HALL | WORCESTER | Rest Home | 12/31 - 01/07 | 97% | In Compliance |
| HUNT NURSING & REHAB CENTER | DANVERS | Nursing Facility | 12/31 - 01/07 | 99% | In Compliance |
| IVY HILL COURT, INC | HAVERHILL | Rest Home | 12/31 - 01/07 | 100% | In Compliance |
| JEFFREY & SUSAN BRUDNICK CENTER FOR LIVING | PEABODY | Nursing Facility | 12/31 - 01/07 | 100% | In Compliance |
| JESMOND NURSING HOME | NAHANT | Nursing Facility | 12/31 - 01/07 | 100% | In Compliance |



| Facility Name | City/Town | Facility Type | Testing Period | Percent of Staff Tested | Current Staff Testing Compliance |
|---|-------------|--------------------------------|----------------|----------------------------|----------------------------------|
| JEWISH HEALTHCARE CENTER | WORCESTER | Nursing Facility | 12/31 - 01/07 | 92% | In Compliance |
| JML CARE CENTER INC | FALMOUTH | Nursing Facility | 12/31 - 01/07 | 100% | In Compliance |
| JOHN ADAMS HEALTHCARE CENTER | QUINCY | Nursing Facility | 12/31 - 01/07 | 99% | In Compliance |
| JOHN SCOTT HOUSE NURSING & REHABILITATION CENTER | BRAINTREE | Nursing Facility | 12/31 - 01/07 | 94% | In Compliance |
| JULIAN J LEVITT FAMILY NURSING HOME | LONGMEADOW | Nursing Facility | 12/31 - 01/07 | 100% | In Compliance |
| KATZMAN FAMILY CENTER FOR LIVING | CHELSEA | Nursing Facility | 12/31 - 01/07 | 98% | In Compliance |
| KEYSTONE CENTER | LEOMINSTER | Nursing Facility | 12/31 - 01/07 | 100% | In Compliance |
| KIMBALL FARMS NURSING CARE CENTER | LENOX | Nursing Facility | 12/31 - 01/07 | 100% | In Compliance |
| KNOLLWOOD NURSING CENTER | WORCESTER | Nursing Facility | 12/31 - 01/07 | 96% | In Compliance |
| LABELLE'S REST HOME | SHELBURNE | Rest Home | 12/31 - 01/07 | 100% | In Compliance |
| LAFAYETTE REHABILITATION & SKILLED NURSING FACILITY | MARBLEHEAD | Nursing Facility | 12/31 - 01/07 | 100% | In Compliance |
| LAKEVIEW HOUSE SKLD NRSG AND RESIDENTIAL CARE FAC | HAVERHILL | Nursing Facility and Rest Home | 12/31 - 01/07 | 100% | In Compliance |
| LANESSA EXTENDED CARE | WEBSTER | Nursing Facility | 12/31 - 01/07 | 100% | In Compliance |
| LATHROP HOME | NORTHAMPTON | Rest Home | 12/31 - 01/07 | 100% | In Compliance |
| LAUREL RIDGE REHAB AND SKILLED CARE CENTER | BOSTON | Nursing Facility | 12/31 - 01/07 | 93% | In Compliance |
| LEDGEWOOD REHABILITATION & SKILLED NURSING CENTER | BEVERLY | Nursing Facility | 12/31 - 01/07 | 100% | In Compliance |
| LEE HEALTHCARE | LEE | Nursing Facility | 12/31 - 01/07 | 93% | In Compliance |
| LELAND HOME* | WALTHAM | Rest Home | 12/31 - 01/07 | N/A | N/A |
| LEONARD FLORENCE CENTER FOR LIVING | CHELSEA | Nursing Facility | 12/31 - 01/07 | 94% | In Compliance |
| LIBERTY COMMONS | CHATHAM | Nursing Facility | 12/31 - 01/07 | 100% | In Compliance |
| LIFE CARE CENTER OF ACTON | ACTON | Nursing Facility | 12/31 - 01/07 | 92% | In Compliance |
| LIFE CARE CENTER OF ATTLEBORO | ATTLEBORO | Nursing Facility | 12/31 - 01/07 | 100% | In Compliance |
| LIFE CARE CENTER OF AUBURN | AUBURN | Nursing Facility | 12/31 - 01/07 | 78% | Not In Compliance |
| LIFE CARE CENTER OF LEOMINSTER | LEOMINSTER | Nursing Facility | 12/31 - 01/07 | 95% | In Compliance |
| LIFE CARE CENTER OF MERRIMACK VALLEY | BILLERICA | Nursing Facility | 12/31 - 01/07 | 100% | In Compliance |
| LIFE CARE CENTER OF NASHOBA VALLEY | LITTLETON | Nursing Facility | 12/31 - 01/07 | 100% | In Compliance |



| Facility Name | City/Town | Facility Type | Testing Period | Percent of Staff Tested | Current Staff Testing Compliance |
|---|---------------------|--------------------------------|----------------|----------------------------|----------------------------------|
| LIFE CARE CENTER OF PLYMOUTH | PLYMOUTH | Nursing Facility | 12/31 - 01/07 | 97% | In Compliance |
| LIFE CARE CENTER OF RAYNHAM | RAYNHAM | Nursing Facility | 12/31 - 01/07 | 100% | In Compliance |
| LIFE CARE CENTER OF STONEHAM | STONEHAM | Nursing Facility | 12/31 - 01/07 | 100% | In Compliance |
| LIFE CARE CENTER OF THE NORTH SHORE | LYNN | Nursing Facility | 12/31 - 01/07 | 94% | In Compliance |
| LIFE CARE CENTER OF THE SOUTH SHORE | SCITUATE | Nursing Facility | 12/31 - 01/07 | 100% | In Compliance |
| LIFE CARE CENTER OF WEST BRIDGEWATER | WEST BRIDGEWATER | Nursing Facility | 12/31 - 01/07 | 94% | In Compliance |
| LIFE CARE CENTER OF WILBRAHAM | WILBRAHAM | Nursing Facility | 12/31 - 01/07 | 100% | In Compliance |
| LIGHTHOUSE NURSING CARE CENTER | REVERE | Nursing Facility | 12/31 - 01/07 | 93% | In Compliance |
| LINCOLN HILL MANOR | SPENCER | Rest Home | 12/31 - 01/07 | 100% | In Compliance |
| LINDA MANOR EXTENDED CARE FACILITY | NORTHAMPTION | Nursing Facility | 12/31 - 01/07 | 100% | In Compliance |
| LINDEN PONDS | HINGHAM | Nursing Facility and Rest Home | 12/31 - 01/07 | 100% | In Compliance |
| LONGMEADOW OF TAUNTON | TAUNTON | Nursing Facility | 12/31 - 01/07 | 100% | In Compliance |
| LOOMIS LAKESIDE AT REEDS LANDING | SPRINGFIELD | Nursing Facility | 12/31 - 01/07 | 97% | In Compliance |
| LUTHERAN REHABILITATION & SKILLED CARE CENTER | WORCESTER | Nursing Facility and Rest Home | 12/31 - 01/07 | 92% | In Compliance |
| LYDIA TAFT HOUSE | UXBRIDGE | Nursing Facility | 12/31 - 01/07 | 100% | In Compliance |
| LYNN HOME FOR ELDERLY PERSONS | LYNN | Rest Home | 12/31 - 01/07 | 86% | Not In Compliance |
| LYNN SHORE REST HOME | LYNN | Rest Home | 12/31 - 01/07 | 100% | In Compliance |
| M I NURSING & RESTORATIVE CENTER | LAWRENCE | Nursing Facility | 12/31 - 01/07 | 97% | In Compliance |
| MADONNA MANOR NURSING HOME | NORTH ATTLEBORO | Nursing Facility | 12/31 - 01/07 | 99% | In Compliance |
| MAPLES REHABILITATION & NURSING CENTER | WRENTHAM | Nursing Facility | 12/31 - 01/07 | 99% | In Compliance |
| MAPLEWOOD REHAB AND NURSING | AMESBURY | Nursing Facility | 12/31 - 01/07 | 100% | In Compliance |
| MARIAN MANOR | BOSTON | Nursing Facility and Rest Home | 12/31 - 01/07 | 100% | In Compliance |
| MARIAN MANOR OF TAUNTON | TAUNTON | Nursing Facility | 12/31 - 01/07 | 99% | In Compliance |
| MARILLAC RESIDENCE | WELLESLEY | Rest Home | 12/31 - 01/07 | 98% | In Compliance |



| Facility Name | City/Town | Facility Type | Testing Period | Percent of Staff Tested | Current Staff Testing Compliance |
|---|---------------|--------------------------------|-----------------------|----------------------------|----------------------------------|
| MARISTHILL NURSING & REHABILITATION CENTER | WALTHAM | Nursing Facility | 12/31 - 01/07 | 100% | In Compliance |
| MARLBOROUGH HILLS REHABILITATION & HLTH CARE CTR | MARLBOROUGH | Nursing Facility | 12/31 - 01/07 | 100% | In Compliance |
| MARY ANN MORSE NURSING & REHABILITATION | NATICK | Nursing Facility | 12/31 - 01/07 | 92% | In Compliance |
| MARY'S MEADOW AT PROVIDENCE PLACE | HOLYOKE | Nursing Facility | 12/31 - 01/07 | 87% | Not In Compliance |
| MASCONOMET HEALTHCARE CENTER | TOPSFIELD | Nursing Facility | 12/31 - 01/07 | 100% | In Compliance |
| MATTAPAN HEALTH & REHABILITATION CENTER | BOSTON | Nursing Facility | 12/31 - 01/07 | 93% | In Compliance |
| MAYFLOWER PLACE NURSING & REHABILITATION CENTER | YARMOUTH | Nursing Facility | 12/31 - 01/07 | 91% | In Compliance |
| MEADOW GREEN NURSING AND REHABILITATION CENTER | WALTHAM | Nursing Facility | 12/31 - 01/07 | 94% | In Compliance |
| MEADOWS OF CENTRAL MASSACHUSETTS (THE) | LEICESTER | Nursing Facility | 12/31 - 01/07 | 100% | In Compliance |
| MEDFORD REHABILITATION AND NURSING CENTER | MEDFORD | Nursing Facility | 12/31 - 01/07 | 92% | In Compliance |
| MEDWAY COUNTRY MANOR SKILLED NURSING & REHABILITATION | MEDWAY | Nursing Facility | 12/31 - 01/07 | 100% | In Compliance |
| MELROSE HEALTHCARE | MELROSE | Nursing Facility | 12/31 - 01/07 | 90% | In Compliance |
| MERRIMACK VALLEY HEALTH CENTER | AMESBURY | Nursing Facility | 12/31 - 01/07 | 99% | In Compliance |
| MILFORD CENTER | MILFORD | Nursing Facility | 12/31 - 01/07 | 100% | In Compliance |
| MILL POND REST HOME | ASHLAND | Rest Home | 12/31 - 01/07 | 100% | In Compliance |
| MONT MARIE REHABILITATION & HEALTHCARE CENTER | HOLYOKE | Nursing Facility | 12/31 - 01/07 | 100% | In Compliance |
| MOUNT CARMEL CARE CENTER | LENOX | Nursing Facility | 12/31 - 01/07 | 100% | In Compliance |
| MOUNT IDA REST HOME | NEWTON | Rest Home | 12/31 - 01/07 | 100% | In Compliance |
| MOUNT SAINT VINCENT CARE CENTER | HOLYOKE | Nursing Facility | 12/31 - 01/07 | 97% | In Compliance |
| MT GREYLOCK EXTENDED CARE FACILITY | PITTSFIELD | Nursing Facility | 12/31 - 01/07 | 100% | In Compliance |
| MT. PLEASANT HOME | BOSTON | Rest Home | 12/31 - 01/07 | 100% | In Compliance |
| NEMASKET HEALTHCARE CENTER | MIDDLEBOROUGH | Nursing Facility | 12/31 - 01/07 | 100% | In Compliance |
| NEVILLE CENTER AT FRESH POND FOR NURSING & REHAB | CAMBRIDGE | Nursing Facility | 12/31 - 01/07 | 100% | In Compliance |
| NEVINS NURSING & REHABILITATION CENTER | METHUEN | Nursing Facility | 12/31 - 01/07 | 99% | In Compliance |
| NEW BEDFORD JEWISH CONVALESCENT HOME, INC | NEW BEDFORD | Nursing Facility | 12/31 - 01/07 | 100% | In Compliance |
| NEW ENGLAND HOMES FOR THE DEAF, INC | DANVERS | Nursing Facility and Rest Home | 12/31 - 01/07 | 100% | In Compliance |



| Facility Name | City/Town | Facility Type | Testing Period | Percent of Staff Tested | Current Staff Testing Compliance |
|---|---------------|--------------------------------|----------------|----------------------------|--|
| NEW ENGLAND PEDIATRIC CARE | BILLERICA | Nursing Facility | 12/31 - 01/07 | 97% | In Compliance |
| NEWBURYPORT SOCIETY - OF AGED MEN | NEWBURYPORT | Rest Home | 12/31 - 01/07 | 100% | In Compliance |
| NEWTON WELLESLEY CENTER FOR ALZHEIMER'S CARE | WELLESLEY | Nursing Facility | 12/31 - 01/07 | 100% | In Compliance |
| NORTH ADAMS COMMONS NURSING & REHABILITATION CENTER | NORTH ADAMS | Nursing Facility | 12/31 - 01/07 | 100% | In Compliance |
| NORTH END REHABILITATION AND HEALTHCARE CENTER | BOSTON | Nursing Facility | 12/31 - 01/07 | 100% | In Compliance |
| NORTHWOOD REHABILITATION & HEALTHCARE CENTER | LOWELL | Nursing Facility | 12/31 - 01/07 | 92% | In Compliance |
| NORWOOD HEALTHCARE | NORWOOD | Nursing Facility | 12/31 - 01/07 | 90% | In Compliance |
| NOTRE DAME LONG TERM CARE CENTER | WORCESTER | Nursing Facility | 12/31 - 01/07 | 96% | In Compliance |
| OAK KNOLL HEALTHCARE CENTER | FRAMINGHAM | Nursing Facility | 12/31 - 01/07 | 100% | In Compliance |
| OAKDALE REHABILITATION & SKILLED NURSING CENTER | WEST BOYLSTON | Nursing Facility | 12/31 - 01/07 | 95% | In Compliance |
| OAKHILL HEALTHCARE | MIDDLEBOROUGH | Nursing Facility | 12/31 - 01/07 | 100% | In Compliance |
| OAKS, THE | NEW BEDFORD | Nursing Facility | 12/31 - 01/07 | 100% | In Compliance |
| OASIS AT DODGE PARK | WORCESTER | Rest Home | 12/31 - 01/07 | 100% | In Compliance |
| ODD FELLOWS HOME OF MASSACHUSETTS | WORCESTER | Nursing Facility | 12/31 - 01/07 | 100% | In Compliance |
| OOSTERMAN'S MELROSE REST HOME, INC | MELROSE | Rest Home | 12/31 - 01/07 | 0% | Not In Compliance (Incomplete Reporting) |
| OUR ISLAND HOME | NANTUCKET | Nursing Facility | 12/31 - 01/07 | 98% | In Compliance |
| OUR LADYS HAVEN OF FAIRHAVEN INC | FAIRHAVEN | Nursing Facility | 12/31 - 01/07 | 93% | In Compliance |
| OVERLOOK MASONIC HEALTH CENTER | CHARLTON | Nursing Facility and Rest Home | 12/31 - 01/07 | 100% | In Compliance |
| OXFORD REHABILITATION & HEALTH CARE CENTER, THE | HAVERHILL | Nursing Facility | 12/31 - 01/07 | 96% | In Compliance |
| PALM SKILLED NRSING CR & CTR FOR REHAB EXCELLENCE | CHELMSFORD | Nursing Facility | 12/31 - 01/07 | 100% | In Compliance |
| PALMER HEALTHCARE CENTER | PALMER | Nursing Facility | 12/31 - 01/07 | 91% | In Compliance |
| PARK AVENUE HEALTH CENTER | ARLINGTON | Nursing Facility | 12/31 - 01/07 | 100% | In Compliance |
| PARK PLACE REHABILITATION & SKILLED CARE CENTER | BOSTON | Nursing Facility | 12/31 - 01/07 | 96% | In Compliance |
| PARKWAY HEALTH AND REHABILITATION CENTER | BOSTON | Nursing Facility | 12/31 - 01/07 | 0% | Not In Compliance (Incomplete Reporting) |
| PARSONS HILL REHABILITATION & HEALTH CARE CENTER | WORCESTER | Nursing Facility | 12/31 - 01/07 | 100% | In Compliance |



| Facility Name | City/Town | Facility Type | Testing Period | Percent of Staff Tested | Current Staff Testing Compliance |
|---|--------------------|--------------------------------|----------------|----------------------------|--|
| PAVILION, THE | BARNSTABLE | Nursing Facility | 12/31 - 01/07 | 100% | In Compliance |
| PENACOOK PLACE, INC | HAVERHILL | Nursing Facility | 12/31 - 01/07 | 100% | In Compliance |
| PENNY LANE | FITCHBURG | Rest Home | 12/31 - 01/07 | 38% | Not In Compliance |
| PETTEE HOUSE | NEWTON | Rest Home | 12/31 - 01/07 | 100% | In Compliance |
| PHILLIPS MANOR NURSING HOME | LYNN | Nursing Facility | 12/31 - 01/07 | 100% | In Compliance |
| PILGRIM REHABILITATION & SKILLED NURSING CENTER | PEABODY | Nursing Facility | 12/31 - 01/07 | 100% | In Compliance |
| PINE KNOLL NURSING CENTER | LEXINGTON | Nursing Facility | 12/31 - 01/07 | 100% | In Compliance |
| PLEASANT ACRES REST HOME LLC | WORCESTER | Rest Home | 12/31 - 01/07 | 100% | In Compliance |
| PLEASANT BAY OF BREWSTER REHAB CENTER | BREWSTER | Nursing Facility | 12/31 - 01/07 | 100% | In Compliance |
| PLEASANT STREET REST HOME | ATTLEBORO | Rest Home | 12/31 - 01/07 | 0% | Not In Compliance (Incomplete Reporting) |
| PLYMOUTH HARBORSIDE HEALTHCARE | PLYMOUTH | Nursing Facility | 12/31 - 01/07 | 100% | In Compliance |
| PLYMOUTH REHABILITATION & HEALTH CARE CENTER | PLYMOUTH | Nursing Facility | 12/31 - 01/07 | 100% | In Compliance |
| POET'S SEAT HEALTH CARE CENTER | GREENFIELD | Nursing Facility | 12/31 - 01/07 | 100% | In Compliance |
| POND HOME | WRENTHAM | Nursing Facility and Rest Home | 12/31 - 01/07 | 98% | In Compliance |
| POPE NURSING HOME | WEYMOUTH | Nursing Facility | 12/31 - 01/07 | 54% | Not In Compliance |
| PORT HEALTHCARE CENTER | NEWBURYPORT | Nursing Facility | 12/31 - 01/07 | 100% | In Compliance |
| PRESCOTT HOUSE | NORTH ANDOVER | Nursing Facility | 12/31 - 01/07 | 91% | In Compliance |
| PRESENTATION REHAB AND SKILLED CARE CENTER | BOSTON | Nursing Facility | 12/31 - 01/07 | 93% | In Compliance |
| PROVIDENCE HOUSE | KINGSTON | Rest Home | 12/31 - 01/07 | 100% | In Compliance |
| QUABBIN VALLEY HEALTHCARE | ATHOL | Nursing Facility | 12/31 - 01/07 | 100% | In Compliance |
| QUABOAG REHABILITATION & SKILLED CARE FACILITY | WEST BROOKFIELD | Nursing Facility | 12/31 - 01/07 | 100% | In Compliance |
| QUEEN ANNE NURSING HOME, INC | HINGHAM | Nursing Facility | 12/31 - 01/07 | 100% | In Compliance |
| QUINCY HEALTH AND REHABILITATION CENTER LLC | QUINCY | Nursing Facility | 12/31 - 01/07 | 90% | In Compliance |
| REHABILITATION & NURSING CENTER AT EVERETT (THE) | EVERETT | Nursing Facility | 12/31 - 01/07 | 98% | In Compliance |
| RESERVOIR CENTER FOR HEALTH & REHABILITATION, THE | MARLBOROUGH | Nursing Facility | 12/31 - 01/07 | 99% | In Compliance |
| REVOLUTION CHARLWELL | NORWOOD | Nursing Facility | 12/31 - 01/07 | 100% | In Compliance |



| Facility Name | City/Town | Facility Type | Testing Period | Percent of Staff Tested | Current Staff Testing Compliance |
|---|---------------------|--------------------------------|----------------|----------------------------|----------------------------------|
| REVOLUTION KIMWELL | FALL RIVER | Nursing Facility | 12/31 - 01/07 | 100% | In Compliance |
| RIVER TERRACE REHABILITATION AND HEALTHCARE CTR | LANCASTER | Nursing Facility | 12/31 - 01/07 | 100% | In Compliance |
| RIVER VALLEY REST HOME | NORTHAMPTON | Rest Home | 12/31 - 01/07 | 100% | In Compliance |
| RIVERBEND OF SOUTH NATICK | NATICK | Nursing Facility | 12/31 - 01/07 | 100% | In Compliance |
| RIVERCREST LONG TERM CARE | CONCORD | Nursing Facility and Rest Home | 12/31 - 01/07 | 100% | In Compliance |
| ROCKRIDGE/LAUREL PARK | NORTHAMPTON | Rest Home | 12/31 - 01/07 | 100% | In Compliance |
| ROSEWOOD MANOR REST HOME | HARWICH | Rest Home | 12/31 - 01/07 | 100% | In Compliance |
| ROYAL AT WAYLAND REHABILITATION & NURSING CENTER | WAYLAND | Nursing Facility | 12/31 - 01/07 | 100% | In Compliance |
| ROYAL BRAINTREE NURSING AND REHABILITATION CENTER | BRAINTREE | Nursing Facility | 12/31 - 01/07 | 100% | In Compliance |
| ROYAL CAPE COD NURSING & REHABILITATION CENTER | BOURNE | Nursing Facility | 12/31 - 01/07 | 100% | In Compliance |
| ROYAL MEADOW VIEW CENTER | NORTH READING | Nursing Facility | 12/31 - 01/07 | 100% | In Compliance |
| ROYAL MEGANSETT NURSING & REHABILITATION | FALMOUTH | Nursing Facility and Rest Home | 12/31 - 01/07 | 100% | In Compliance |
| ROYAL NORWELL NURSING & REHABILITATION CENTER LLC | NORWELL | Nursing Facility | 12/31 - 01/07 | 100% | In Compliance |
| ROYAL NURSING CENTER, LLC | FALMOUTH | Nursing Facility | 12/31 - 01/07 | 100% | In Compliance |
| ROYAL OF COTUIT | MASHPEE | Nursing Facility | 12/31 - 01/07 | 99% | In Compliance |
| ROYAL OF FAIRHAVEN NURSING CENTER | FAIRHAVEN | Nursing Facility and Rest Home | 12/31 - 01/07 | 100% | In Compliance |
| ROYAL WOOD MILL CENTER | LAWRENCE | Nursing Facility | 12/31 - 01/07 | 100% | In Compliance |
| SACHEM CENTER FOR HEALTH & REHABILITATION | EAST BRIDGEWATER | Nursing Facility | 12/31 - 01/07 | 100% | In Compliance |
| SACRED HEART NURSING HOME | NEW BEDFORD | Nursing Facility | 12/31 - 01/07 | 100% | In Compliance |
| SAINT LUKE'S HOME | SPRINGFIELD | Rest Home | 12/31 - 01/07 | 100% | In Compliance |
| SALEM REHAB CENTER | SALEM | Nursing Facility | 12/31 - 01/07 | 94% | In Compliance |
| SANCTA MARIA NURSING FACILITY | CAMBRIDGE | Nursing Facility | 12/31 - 01/07 | 90% | In Compliance |
| SARAH BRAYTON NURSING CARE CTR | FALL RIVER | Nursing Facility | 12/31 - 01/07 | 98% | In Compliance |
| SAUGUS REHAB AND NURSING | SAUGUS | Nursing Facility | 12/31 - 01/07 | 86% | Not In Compliance |



| Facility Name | City/Town | Facility Type | Testing Period | Percent of Staff Tested | Current Staff Testing Compliance |
|---|---------------|------------------|----------------|----------------------------|--|
| SAVOY NURSING & REHAB CTR | NEW BEDFORD | Nursing Facility | 12/31 - 01/07 | 100% | In Compliance |
| SEA VIEW CONVALESCENT AND NURSING HOME | ROWLEY | Nursing Facility | 12/31 - 01/07 | 92% | In Compliance |
| SEACOAST NURSING & REHABILITATION CENTER INC | GLOUCESTER | Nursing Facility | 12/31 - 01/07 | 0% | Not In Compliance (Incomplete Reporting) |
| SERENITY HILL NURSING CENTER | WRENTHAM | Nursing Facility | 12/31 - 01/07 | 100% | In Compliance |
| SERENITY REST HOME, LLC | MIDDLEBOROUGH | Rest Home | 12/31 - 01/07 | 100% | In Compliance |
| SETH MANN 2ND HME FOR AGED/INFI WOM | RANDOLPH | Rest Home | 12/31 - 01/07 | 100% | In Compliance |
| SEVEN HILLS PEDIATRIC CENTER | GROTON | Nursing Facility | 12/31 - 01/07 | 100% | In Compliance |
| SHERRILL HOUSE | BOSTON | Nursing Facility | 12/31 - 01/07 | 100% | In Compliance |
| SHREWSBURY NURSING & REHABILITATION CENTER | SHREWSBURY | Nursing Facility | 12/31 - 01/07 | 100% | In Compliance |
| SIPPICAN HEALTHCARE CENTER | MARION | Nursing Facility | 12/31 - 01/07 | 96% | In Compliance |
| SIXTEEN ACRES HEALTHCARE CENTER | SPRINGFIELD | Nursing Facility | 12/31 - 01/07 | 100% | In Compliance |
| SKILLED NURSING FACILITY AT NORTH HILL (THE) | NEEDHAM | Nursing Facility | 12/31 - 01/07 | 100% | In Compliance |
| SOMERSET RIDGE CENTER | SOMERSET | Nursing Facility | 12/31 - 01/07 | 100% | In Compliance |
| SOPHIA SNOW HOUSE, INC. | BOSTON | Rest Home | 12/31 - 01/07 | 100% | In Compliance |
| SOUTH COVE MANOR NURSING & REHABILITATION CENTER | QUINCY | Nursing Facility | 12/31 - 01/07 | 100% | In Compliance |
| SOUTH DENNIS HEALTHCARE | DENNIS | Nursing Facility | 12/31 - 01/07 | 100% | In Compliance |
| SOUTHBRIDGE REHABILITATION & HEALTH CARE CENTER | SOUTHBRIDGE | Nursing Facility | 12/31 - 01/07 | 100% | In Compliance |
| SOUTHEAST HEALTH CARE CENTER | EASTON | Nursing Facility | 12/31 - 01/07 | 99% | In Compliance |
| SOUTHPOINTE REHAB CENTER | FALL RIVER | Nursing Facility | 12/31 - 01/07 | 100% | In Compliance |
| SOUTHSHORE HEALTH CARE CENTER | ROCKLAND | Nursing Facility | 12/31 - 01/07 | 100% | In Compliance |
| SOUTHWOOD AT NORWELL NURSING CTR | NORWELL | Nursing Facility | 12/31 - 01/07 | 100% | In Compliance |
| SPAULDING NURSING & THERAPY CENTER - BRIGHTON | BOSTON | Nursing Facility | 12/31 - 01/07 | 97% | In Compliance |
| SPRINGSIDE REHABILITATION AND SKILLED CARE CENTER | PITTSFIELD | Nursing Facility | 12/31 - 01/07 | 100% | In Compliance |
| ST CAMILLUS HEALTH CENTER | NORTHBRIDGE | Nursing Facility | 12/31 - 01/07 | 100% | In Compliance |
| ST FRANCIS REHABILITATION & NURSING CENTER | WORCESTER | Nursing Facility | 12/31 - 01/07 | 100% | In Compliance |
| ST JOSEPH MANOR HEALTH CARE INC | BROCKTON | Nursing Facility | 12/31 - 01/07 | 100% | In Compliance |



| Facility Name | City/Town | Facility Type | Testing Period | Percent of Staff Tested | Current Staff Testing Compliance |
|---|---------------------|------------------|----------------|----------------------------|--|
| ST JOSEPH REHAB & NURSING CARE CENTER | BOSTON | Nursing Facility | 12/31 - 01/07 | 100% | In Compliance |
| ST MARY HEALTH CARE CENTER | WORCESTER | Nursing Facility | 12/31 - 01/07 | 91% | In Compliance |
| ST PATRICK'S MANOR | FRAMINGHAM | Nursing Facility | 12/31 - 01/07 | 98% | In Compliance |
| ST. CHRETIENNE RETIREMENT RES. | MARLBOROUGH | Rest Home | 12/31 - 01/07 | 100% | In Compliance |
| ST. JOSEPH'S ABBEY RES.CARE FAC INC. | SPENCER | Rest Home | 12/31 - 01/07 | 100% | In Compliance |
| ST. JULIE BILLIART RES. CARE CTR. | IPSWICH | Rest Home | 12/31 - 01/07 | 100% | In Compliance |
| STERLING VILLAGE | STERLING | Nursing Facility | 12/31 - 01/07 | 100% | In Compliance |
| STONE REHABILITATION AND SENIOR LIVING | NEWTON | Nursing Facility | 12/31 - 01/07 | 94% | In Compliance |
| STONEHEDGE HEALTH CARE CENTER | BOSTON | Nursing Facility | 12/31 - 01/07 | 98% | In Compliance |
| SUDBURY PINES EXTENDED CARE | SUDBURY | Nursing Facility | 12/31 - 01/07 | 100% | In Compliance |
| SUNNY ACRES NURSING HOME | CHELMSFORD | Nursing Facility | 12/31 - 01/07 | 100% | In Compliance |
| SUTTON HILL CENTER | NORTH ANDOVER | Nursing Facility | 12/31 - 01/07 | 100% | In Compliance |
| SWEET BROOK OF WILLIAMSTOWN REHABILITATION & N CTR* | WILLIAMSTOWN | Nursing Facility | 12/31 - 01/07 | N/A | N/A |
| THE GERMAN HOME | LAWRENCE | Rest Home | 12/31 - 01/07 | 0% | Not In Compliance (Incomplete Reporting) |
| THE WILLOWS AT WORCESTER | WORCESTER | Rest Home | 12/31 - 01/07 | 90% | In Compliance |
| THOMAS UPHAM HOUSE | MEDFIELD | Nursing Facility | 12/31 - 01/07 | 100% | In Compliance |
| TIMBERLYN HEIGHTS NURSING AND REHABILITATION | GREAT BARRINGTON | Nursing Facility | 12/31 - 01/07 | 100% | In Compliance |
| TIMOTHY DANIELS HOUSE | HOLLISTON | Nursing Facility | 12/31 - 01/07 | 95% | In Compliance |
| TOWN AND COUNTRY HEALTH CARE CENTER | LOWELL | Nursing Facility | 12/31 - 01/07 | 90% | In Compliance |
| TREMONT HEALTH CARE CENTER | WAREHAM | Nursing Facility | 12/31 - 01/07 | 100% | In Compliance |
| TWIN OAKS REHAB AND NURSING | DANVERS | Nursing Facility | 12/31 - 01/07 | 99% | In Compliance |
| VERO HEALTH & REHAB OF HAMPDEN | HAMPDEN | Nursing Facility | 12/31 - 01/07 | 100% | In Compliance |
| VERO HEALTH & REHAB OF SOUTH HADLEY | SOUTH HADLEY | Nursing Facility | 12/31 - 01/07 | 100% | In Compliance |
| VERO HEALTH & REHAB OF WILBRAHAM | WILBRAHAM | Nursing Facility | 12/31 - 01/07 | 100% | In Compliance |
| VICTORIA HAVEN NURSING FACILITY | NORWOOD | Nursing Facility | 12/31 - 01/07 | 98% | In Compliance |
| VILLAGE R.H. 2 OF BROCKTON | BROCKTON | Rest Home | 12/31 - 01/07 | 100% | In Compliance |



| Facility Name | City/Town | Facility Type | Testing Period | Percent of Staff Tested | Current Staff Testing Compliance |
|---|---------------------|--------------------------------|----------------|----------------------------|----------------------------------|
| VILLAGE REST HOME OF EASTON | EASTON | Rest Home | 12/31 - 01/07 | 100% | In Compliance |
| VILLAGE REST HOME OF LEOMINSTER | LEOMINSTER | Rest Home | 12/31 - 01/07 | 100% | In Compliance |
| VNA SENIOR LIVING - HIGHLAND AVENUE CAMPUS | SOMERVILLE | Nursing Facility and Rest Home | 12/31 - 01/07 | 97% | In Compliance |
| WACHUSETT MANOR | GARDNER | Nursing Facility | 12/31 - 01/07 | 100% | In Compliance |
| WAKEFIELD CENTER | WAKEFIELD | Nursing Facility | 12/31 - 01/07 | 12% | Not In Compliance |
| WALPOLE HEALTHCARE | WALPOLE | Nursing Facility | 12/31 - 01/07 | 91% | In Compliance |
| WAREHAM HEALTHCARE | WAREHAM | Nursing Facility | 12/31 - 01/07 | 100% | In Compliance |
| WATERTOWN HEALTH CENTER | WATERTOWN | Nursing Facility | 12/31 - 01/07 | 100% | In Compliance |
| WATERVIEW LODGE LLC, REHABILITATION & HEALTHCARE | ASHLAND | Nursing Facility | 12/31 - 01/07 | 100% | In Compliance |
| WEBSTER MANOR REHABILITATION & HEALTH CARE CENTER | WEBSTER | Nursing Facility | 12/31 - 01/07 | 100% | In Compliance |
| WEBSTER PARK REHABILITATION AND HEALTHCARE CENTER | ROCKLAND | Nursing Facility | 12/31 - 01/07 | 100% | In Compliance |
| WEDGEMERE HEALTHCARE | TAUNTON | Nursing Facility | 12/31 - 01/07 | 97% | In Compliance |
| WEST NEWTON HEALTHCARE | NEWTON | Nursing Facility | 12/31 - 01/07 | 100% | In Compliance |
| WEST REVERE HEALTH CENTER | REVERE | Nursing Facility | 12/31 - 01/07 | 100% | In Compliance |
| WEST ROXBURY HEALTH & REHABILITATION CENTER | BOSTON | Nursing Facility | 12/31 - 01/07 | 98% | In Compliance |
| WEST SIDE HOUSE LTC FACILITY | WORCESTER | Nursing Facility | 12/31 - 01/07 | 85% | Not In Compliance |
| WESTBOROUGH HEALTHCARE | WESTBOROUGH | Nursing Facility | 12/31 - 01/07 | 100% | In Compliance |
| WESTFIELD CENTER | WESTFIELD | Nursing Facility | 12/31 - 01/07 | 99% | In Compliance |
| WESTFIELD GARDENS NURSING AND REHAB | WESTFIELD | Nursing Facility | 12/31 - 01/07 | 100% | In Compliance |
| WESTFORD HOUSE | WESTFORD | Nursing Facility | 12/31 - 01/07 | 97% | In Compliance |
| WESTVIEW REST HOME | EAST BRIDGEWATER | Rest Home | 12/31 - 01/07 | 100% | In Compliance |
| WHITTIER BRADFORD TRANSITIONAL CARE UNIT | HAVERHILL | Nursing Facility | 12/31 - 01/07 | 100% | In Compliance |
| WHITTIER WESTBOROUGH TRANSITIONAL CARE UNIT | WESTBOROUGH | Nursing Facility | 12/31 - 01/07 | 100% | In Compliance |
| WILLIAMSTOWN COMMONS NURSING & REHAB | WILLIAMSTOWN | Nursing Facility | 12/31 - 01/07 | 100% | In Compliance |
| WILLIMANSETT CENTER EAST | CHICOPEE | Nursing Facility | 12/31 - 01/07 | 90% | In Compliance |



| Facility Name | City/Town | Facility Type | Testing Period | Percent of Staff | Current Staff Testing Compliance |
|---|------------|----------------------|-----------------------|------------------|----------------------------------|
| | | | | Tested | |
| WILLIMANSETT CENTER WEST | CHICOPEE | Nursing Facility | 12/31 - 01/07 | 90% | In Compliance |
| WILLOW MANOR | LOWELL | Nursing Facility | 12/31 - 01/07 | 95% | In Compliance |
| WILLOWBROOK MANOR REST HOME | MILLIS | Rest Home | 12/31 - 01/07 | 100% | In Compliance |
| WILMINGTON REHAB CENTER | WILMINGTON | Nursing Facility | 12/31 - 01/07 | 100% | In Compliance |
| WINCHESTER NURSING CENTER, INC | WINCHESTER | Nursing Facility | 12/31 - 01/07 | 100% | In Compliance |
| WINDEMERE NURSING & REHAB CTR ON MARTHAS | OAK BLUFFS | Nursing Facility and | 12/31 - 01/07 | 100% | In Compliance |
| VINEYARD | | Rest Home | | | |
| WINDSOR NURSING & RETIREMENT HOME | YARMOUTH | Nursing Facility | 12/31 - 01/07 | 100% | In Compliance |
| WINGATE AT CHESTNUT HILL | BROOKLINE | Nursing Facility | 12/31 - 01/07 | 100% | In Compliance |
| WINGATE AT HARWICH | HARWICH | Nursing Facility | 12/31 - 01/07 | 83% | Not In Compliance |
| WINGATE AT HAVERHILL | HAVERHILL | Nursing Facility | 12/31 - 01/07 | 100% | In Compliance |
| WINGATE AT NEEDHAM | NEEDHAM | Nursing Facility | 12/31 - 01/07 | 100% | In Compliance |
| WINGATE AT NORTON* | NORTON | Nursing Facility | 12/31 - 01/07 | N/A | N/A |
| WINGATE AT SILVER LAKE | KINGSTON | Nursing Facility | 12/31 - 01/07 | 100% | In Compliance |
| WINGATE AT WESTON* | WESTON | Nursing Facility | 12/31 - 01/07 | N/A | N/A |
| WINTER HILL REST HOME | WORCESTER | Rest Home | 12/31 - 01/07 | 100% | In Compliance |
| WOBURN NURSING CENTER, INC | WOBURN | Nursing Facility | 12/31 - 01/07 | 96% | In Compliance |
| WORCESTER HEALTH CENTER | WORCESTER | Nursing Facility | 12/31 - 01/07 | 95% | In Compliance |
| WORCESTER REHABILITATION & HEALTH CARE CENTER | WORCESTER | Nursing Facility | 12/31 - 01/07 | 0% | Not In Compliance (Incomplete |
| | | | | | Reporting) |



Massachusetts Department of Public Health COVID-19 Dashboard

Infection Control Surveys

DPH serves as the State Survey Agency (SA) that submits COVID-19 nursing home data on behalf of Massachusetts to the Centers for Medicare & Medicaid Services (CMS). As outlined in the <u>June 1st CMS memorandum</u> CMS updated its COVID-19 reporting requirements to ensure 100% of Medicare- and Medicaid-certified nursing homes receive on-site review to mitigate the spread of COVID-19. Reporting requirements apply *only* to Medicare- and Medicaid-certified nursing homes, not *all* facilities in the state.

Multiple Surveys Explained: CMS requires states perform COVID-19 survey activities in addition to completing the required Focused Infection Control surveys of 100% of Medicare- and Medicaid-certified nursing homes by July 31, 2020. Additionally, CMS requires states perform on-site infection control surveys within three-to-five days of identification of any nursing home with three or more new COVID-19 suspected and confirmed cases since their last National Healthcare Safety Network (NHSN) COVID-19 report or any nursing home in which one confirmed resident case is present in a facility that was previously COVID-free. As facilities may require a number of on-site infection control surveys, we show here the results of the five most recent surveys.

Deficiencies Explained:

- The **severity** level reflects the impact of the deficiency and is categorized by four levels of harm.
- The **scope** level of a deficiency reflects how many residents were affected by the deficiency.
- For each deficiency, the DPH survey team determines the level of harm (**severity**) to the resident or resident(s) involved and then determines the **scope** of the problem within the nursing home.
- The team assigns an alphabetical Severity and Scope value to the deficiency. In the report below, the alphabetical values are A
 through L. Values closer to A signify lower scope and severity. Values closer to L (i.e. G or higher) signify higher scope and severity.
- The key at the bottom of each page indicates the level of deficiencies reported, which corresponds to dots of different colors:
 Green = Survey with no infection control-related deficiencies;
 Yellow = D-level deficiency;
 Red = G or higher

372 facilities received a combined total of 1,463 Infection Control Surveys between June 1 and December 25. Between December 21-25, 2020, 38 new surveys were mailed to facilities. Of those 38 new surveys:

| New Surveys With 2+ Deficiencies | 3 Facilities |
|----------------------------------|---------------|
| New Surveys With 1 Deficiencies | 12 Facilities |
| New Surveys With 0 Deficiencies | 23 Facilities |

The Centers for Medicare and Medicaid Services (CMS) requires infection control surveys to be conducted at all Medicare- and Medicaid-certified nursing homes as defined in the following link: https://www.cms.gov/files/document/qso-20-31-all.pdf. DPH conducts these surveys on behalf of CMS.

Some facilities that meet certain CMS requirements have been surveyed more than once. Follow-up infection control surveys must be conducted within three-to-five days when: (1) one confirmed COVID-19 case is reported in a nursing home that previously did not have any COVID-19 cases, and (2) three or more new suspected and confirmed cases are reported in nursing homes in one week that had previously reported a case.

| Reflects surveys processed between June 1, 2020 and December 25, 2020 | | | KEY: Green = Survey with no infection control related deficiencies; Yellow = D-level deficiency; Pink = | | | | | | | |
|---|------------------|---|---|--------------------------|---|---|--|--|--|--|
| 1,463 Surveys completed and mailed as of Dece | - | | E/F-level deficiency; Red = G or higher | | | | | | | |
| Survey | Survey | | | Most Recent Survey First | | | | | | |
| Facility Name | Town | 1 | 2 | 3 | 4 | 5 | | | | |
| ABERJONA NURSING CENTER, INC | WINCHESTER | | | | | | | | | |
| ACADEMY MANOR | ANDOVER | | | | | | | | | |
| ADVINIA CARE AT PROVINCETOWN | PROVINCETOWN | | | | | | | | | |
| ADVOCATE HEALTHCARE OF EAST BOSTON, LLC | BOSTON | 0 | | | | | | | | |
| AGAWAM HEALTHCARE | AGAWAM | 0 | | | | | | | | |
| ALDEN COURT NURSING CARE & REHABILITATION CENTER | FAIRHAVEN | | | | | | | | | |
| ALLIANCE HEALTH AT ABBOTT | LYNN | | 0 | | | | | | | |
| ALLIANCE HEALTH AT BALDWINVILLE | TEMPLETON | | | | | | | | | |
| ALLIANCE HEALTH AT BRAINTREE | BRAINTREE | | | | | | | | | |
| ALLIANCE HEALTH AT DEVEREUX | MARBLEHEAD | | | | | | | | | |
| ALLIANCE HEALTH AT MARIE ESTHER | MARLBOROUGH | 0 | | | | | | | | |
| ALLIANCE HEALTH AT MARINA BAY | QUINCY | | | | | | | | | |
| ALLIANCE HEALTH AT ROSEWOOD | PEABODY | | | | | | | | | |
| ALLIANCE HEALTH AT WEST ACRES | BROCKTON | | | | | | | | | |
| APPLE VALLEY CENTER | AYER | | | | | | | | | |
| ARMENIAN NURSING & REHABILITATION CENTER | BOSTON | | | | | | | | | |
| ATTLEBORO HEALTHCARE | ATTLEBORO | | | | | | | | | |
| BAKER-KATZ SKILLED NURSING AND REHABILITATION CTR | HAVERHILL | | | | | | | | | |
| BAYPATH AT DUXBURY NURSING & REHABILITATION CTR | DUXBURY | | | | | | | | | |
| BAYPOINTE REHAB CENTER | BROCKTON | | | | | | | | | |
| BEAR HILL HEALTHCARE AND REHABILITATION CENTER | STONEHAM | | | | | | | | | |
| BEAR MOUNTAIN AT ANDOVER | ANDOVER | | | | | | | | | |
| BEAR MOUNTAIN AT READING | READING | | | | | | | | | |
| BEAR MOUNTAIN AT SUDBURY | SUDBURY | | | | | | | | | |
| BEAR MOUNTAIN AT WEST SPRINGFIELD | WEST SPRINGFIELD | | | | | | | | | |
| BEAR MOUNTAIN AT WORCESTER | WORCESTER | | | | | | | | | |
| BEAUMONT AT UNIVERSITY CAMPUS | WORCESTER | | | | | | | | | |
| BEAUMONT REHAB & SKILLED NURSING CTR - NATICK | NATICK | | | | | | | | | |
| BEAUMONT REHAB & SKILLED NURSING CTR - NORTHBORO | NORTHBOROUGH | | | | | | | | | |
| BEAUMONT REHAB & SKILLED NURSING CTR - NORTHBRIDGE | NORTHBRIDGE | | | | | | | | | |

| BELMONT REHAB & SKILLED NURSING CTR - WESTBORDO BELMONT MAND RUISING HOME, IN BELMONT BELMORER HEALTH-CARE CENTER LINCOLN BENHAMIN RUINING AT THE COMMONS IN LINCOLN SNF LINCOLN BENHAMIN RUINING AT THE COMMONS IN LINCOLN SNF LINCOLN BENHAMIN HEALTH-CARE CENTER BOSTON BERSHERE PLACE BERSHERE | _ | | | | | |
|--|---|-------------|---|---|------|--|
| BELVIDER HEALTHCARE CENTER BENCHMARK SINR LIVING AT THE COMMONS IN LINCOLN SNF BENCHMARK SINR LIVING AT THE COMMONS IN LINCOLN SNF BENLAMIN HEALTHCARE CENTER BENLAMIN HEALTHCARE CENTER BERSHAHE PLACE BLACKTONE VALLEY HEALTH AND REHABILITATION NORTHBRIDGE BLACKTONE VALLEY HEALTH AND REHABILITATION NORTHBRIDGE BLACKTONE VALLEY HEALTH AND REHABILITATION MILFORD BLACKTONE OF TEWNSBURY TEWNSBURY BLAIRE HOUSE OF FEWNSBURY TEWNSBURY BLAIRE HOUSE OF TEWNSBURY BLAIRE HOUSE OF TEWNSBURY TEWNSBURY BLAIRE HOUSE OF TEWNSBURY BLAIRE HOUSE OF TEWNSBURY BLAIRE HOUSE OF TEWNSBURY BLAIRE HOUSE OF WORKESTER WORCESTER WORCESTER BUSHIEL HEALTH AND REHABILITATION AND HEALTHCARE CITR BUSTON HOME, INCITHE) BOSTON HOME, INCITHE) BOSTON HOME, INCITHE BOSTON HOME, INCITHE BOSTON HOME, INCITHE) BOSTON HOME, INCITHE BOSTON HOME, AND HEALTHCARE CRITHE BRANDON WOODS OF DATEMOUTH DARTMOUTH BRANDON WOODS OF NEW BEFORD BRENTWOOD REHABILITATION AND HEALTHCARE CITR (THE) BRANDON WOODS OF NEW BEFORD BRENTWOOD REHABILITATION AND HEALTHCARE CITR (THE) BRANDON WOODS OF NEW BEFORD BRENTWOOD REHABILITATION AND HEALTHCARE CENTER BRANDON WOODS OF NEW BEFORD BRENTWOOD REHABILITATION AND HEALTHCARE CENTER BRANDON WOODS OF NEW BEFORD BRENTWOOD REHABILITATION AND HEALTHCARE CENTER BROWNING HEALTHCARE CENTER CAMPION HEALTHCARE CENTER BROWNING HEALTHCARE CENTER CARDINAL HEALTHCARE CENTER BROWNING HEALTHCARE CENTER BROWNING HEALTHCARE CENTER BROWNING HEALTHCARE CENTER BROWNING HEA | BEAUMONT REHAB & SKILLED NURSING CTR - WESTBORO | WESTBOROUGH | 0 | | | |
| BENCHMARK SRR LIVING AT THE COMMONS IN LINCOLN SNF BENJAMMI HEALTHCARE CENTER BENJAMMI HEALTHCARE CENTER BERSHIRE PLACE BERKSHIRE PLACE BERKSH | , | | 0 | | | |
| BENKELEY RETIREMENT HOME, THE BERKSHIRE PLACE BERKSHIRE PLACE BERKSHIRE PLACE BERKSHIRE PLACE BERKSHIRE REHABILITATION & SKILLED CARE CENTER SANDISHELD BERKSHIRE REHABILITATION & SKILLED CARE CENTER SANDISHELD BERKSHIRE REHABILITATION & SKILLED CARE CENTER SANDISHELD BERKSHIRE PLACE BERKSHIRE BERKSHIR | | | | | | |
| BERKEY RETIREMENT HOME, THE BERKSHIRE PLACE BERKSHIRE PLACE BERKSHIRE PLACE BERKSHIRE REHABILITATION & SKILLED CARE CENTER SANDISFIELD BETHANY SKILLED NURSING FACILITY FRAMINGHAM BLACKSTONE VALLEY HEALTH AND REHABILITATION NORTHBRIDGE BLAIRE HOUSE OF MILPORD BLAIRE HOUSE OF MILPORD BLAIRE HOUSE OF MILPORD BLAIRE HOUSE OF WILEDRO BLAIRE HOUSE OF WORKESTER BLUE HILLS HEALTH AND REHABILITATION CENTER STOUGHTON BLUEBERRY HILL RHABILITATION AND HEALTHCARE CTR BEVERLY BOSTON HOME, INC (THE) BOSTON HOME, INC (THE) BOSTON HOME, INC (THE) BOSTON HOME, INC THE) BOSTON HOME OR FARENTHOLD CARE FACILITY BOURNE MANOR EXETNDED CARE FACILITY BOURNE MANOR EXETNDED CARE FACILITY BOURNE MANOR EXETNDED CARE FACILITY BRAINTON WOODS OF DARTMOUTH DARTMOUTH BRANDON WOODS OF DARTMOUTH DARTMOUTH BRANDON WOODS OF DARTMOUTH BRANDON | | | | | | |
| BERKSHIRE PLACE BERKSHIRE REHABILITATION & SKILLED CARE CENTER BERKSHIRE REHABILITATION & SKILLED CARE CENTER SANDISFIELD BERKSHIRE REHABILITATION & SKILLED CARE CENTER SANDISFIELD BLACKSTONE VALLEY HEALTH AND REHABILITATION NORTHBRIDGE BLAIRE HOUSE OF MILFORD BLAIRE HOUSE OF MILFORD BLAIRE HOUSE OF MILFORD BLAIRE HOUSE OF TEWKSBURY BLAIRE HOUSE OF WORCESTER WORCESTER BUE HILLS HEALTH AND REHABILITATION CENTER STOUGHTON BLUEBERRY HILL REHABILITATION AND HEALTHCARE CTR BEVERLY BOSTON HOME, INC (THE) BOSTON HOME, INC (THE) BOSTON HOME, ROTHE) BOSTON BOSTONAN NURSING CARE & REHABILITATION CTR, THE BOSTON BOSTONAN NURSING CARE & REHABILITATION CTR, THE BOSTON BOSTON HOME EXTENDED CARE FACILITY BOURNE MANOR EXTENDED CARE FACILITY BOURNE MANOR SYMBOLITATION AND HEALTHCARE BRANDON WOODS OF DARTMOUTH DARTMOUTH BRANDON WOODS OF NEW BEDFORD BRENTWOOD REHABILITATION AND HEALTHCARE CTR (THE) BRENDEWATER NURSING HOME BRIGGEWATER BROCKTON | BENJAMIN HEALTHCARE CENTER | | | 0 | | |
| BERTSHIRE REHABILITATION & SKILLED CARE CENTER SANDISFIELD BETHARY SKILLED NURSING FACILITY FRAMINGHAM BLACKSTONE VALLEY HEALTH AND REHABILITATION NORTHBRIDGE BLACKSTONE VALLEY HEALTH AND REHABILITATION MILFORD BLAIRE HOUSE OF MILFORD MILFORD BLAIRE HOUSE OF MILFORD BLAIRE HOUSE OF TEWNSBURY BLAIRE HOUSE OF WORCESTER BLUE HILLS HEALTH AND REHABILITATION CENTER STOUGHTON BLUEBERRY HILL HEALTH AND REHABILITATION CONTER STOUGHTON BOSTON HOME, INC (THE) BOSTON HOME, INC (THE) BOSTON HOME, INC (THE) BOSTON HOME, INC (THE) BOSTON HOME STORE & BEHABILITATION CTR, THE BOSTON HOME MANOR EXTENDED CARE FACILITY BOURNE BRAINTREE MANOR HEALTHCARE BRANDON WOODS OF DARTHOUTH BRANDON WOODS OF DARTHOUTH BRANDON WOODS OF DARTHOUTH BRANDON WOODS OF HOME SEEPORD BRENTWOOD REHABILITATION AND HEALTHCARE CENTER BRIGGEWATER NURSHING HOME BRIGGEWATER NURSHING CENTER BOSTON BROCKTON HEABILITATION & HEALTHCARE CENTER BRIGGEWATER BROCKTON HEABILITATION AND HEALTHCARE CENTER BROCKTON HEABILITATION AND HEALTHCARE CENTER BROCKTON HEABILITATION AND HEALTHCARE CENTER BROCK HOME AND | · | | | | | |
| BETHANY SKILLED NURSING FACILITY BLACKSTONE VALLEY HEALTH AND REHABILITATION NORTHBRIDGE BLAIRE HOUSE OF MILEOND BLAIRE HOUSE OF MILEOND BLAIRE HOUSE OF WORCESTER BLUE HILLS HEALTH AND REHABILITATION CENTER STOUGHTON BLUEBERRY HILL REHABILITATION CENTER BOSTON HOME, INC (THE) BOSTON HOME BOSTON HOME, INC (THE) BOSTON HOME BRAINTREE BRAINTREE BRAINTREE BRAINTREE BRAINTREE BRAINTREE BRAINTREE BRAINTREE BRAINTREE BRANDOW WOODS OF DARTMOUTH DARTMOUTH DARTMOUTH DARTMOUTH BRANDOW WOODS OF DARTMOUTH DARTMOUTH BRANDOW HOODS OF HOME BEDFORD BRENTWOOD REHABILITATION AND HEALTHCARE CENTER NEEDHAM BRIGGEWATER NURSINGH HOME BRIGGEWATER BRIGGEWATER BRAINTRIAN BRIGHBILITATION ENTER NEEDHAM BRIGGEWATER BRIGGEWATER BROCKYTON HEALTH CENTER BROCKYTON HEALTH CENT | ==::::=:::=::=::=::=::=::=::=::=::=::=: | PITTSFIELD | | | | |
| BLAIRE HOUSE OF MILEORD BLAIRE HOUSE OF TEWRSBURY BLOWN CESTER WORCESTER WORCESTER BLUE HILLS HEALTH AND REHABILITATION CENTER STOUGHTON BLUEBERRY HILL REHABILITATION AND HEALTHCARE CTR BEVERLY BOSTON HOME, INC (THE) BRAINTREE HOME HOME BRAINTREE HOME HOME BRAINTREE HOME HOME BRAINTREE HOME HOME BRIGHANDON WOODS OF DARTMOUTH BRIGHANDON WOODS OF HABILITATION AND HEALTHCARE CETTER NEEDHAM BRIGHANDON WOODS OF HABILITATION AND HEALTHCARE CENTER BOSTON BRIGHANDON WOODS OF HABILITATION & NURSING CENTER BRIGHANDON WOODS OF HABILITATION & NURSING CENTER BROCKATON HEALTH CARE CENTER | BERKSHIRE REHABILITATION & SKILLED CARE CENTER | SANDISFIELD | | | | |
| BLAIRE HOUSE OF MILFORD BLAIRE HOUSE OF TEWKSBURY TEWKSB | BETHANY SKILLED NURSING FACILITY | FRAMINGHAM | | | | |
| BLAIRE HOUSE OF TEWKSBURY BLAIRE HOUSE OF WORCESTER WORCESTER BLUE HILLS HEALTH AND REHABILITATION CENTER STOUGHTON BLUEBERRY HILL REHABILITATION AND HEALTHCARE CTR BEVERLY BOSTON HOME, INC (THE) BOSTON HOME, INC (THE) BOSTON HOME, INC MAN BE ACKLITY BOURNE MANOR EXTENDED CARE FACILITY BOURNE MANOR EXTENDED CARE FACILITY BOURNE MANOR EXTENDED CARE FACILITY BRAINTREE MANOR HEALTHCARE BRANDON WOODS OF DARTMOUTH DARTMOUTH BRANDON WOODS OF NEW BEDFORD BRIANWOOD SO FEW BEDFORD BRIANWOOD REHABILITATION AND HEALTHCARE CTR (THE) BRIANWOOD REHABILITATION AND HEALTHCARE CTR (THE) BRIANWOOD REHABILITATION AND HEALTHCARE CTR (THE) BRIGHOM HEALTH HORE CENTER BRIGHAM HEALTH AND REHABILITATION CENTER BRIGHAM HEALTH AND REHABILITATION & NURSING CENTER BRIGHAM HEALTH AND REHABILITATION & NURSING CENTER BROCHAYEN AT LEXINGTON BROCKTON HEALTH CENTER BROCKHOWN AT LEXINGTON BROCKSIDE REHABILITATION AND HEALTHCARE CENTER BROCKHOWN AT LEXINGTON BROCKSIDE REHABILITATION AND HEALTHCARE CENTER BROCKHOWN AT LEXINGTON BROCKSIDE REHABILITATION AND HEALTHCARE CENTER BROCKHOWN BROCKTON BROCKSIDE REHABILITATION & NURSING CENTER CAMBRIDGE CAMPION HEALTH & WELLNESS, INC WESTON BROCKSIDE REHABILITATION & HEALTH CARE CENTER BROCKHOWN BROCKTON BROCKSIDE REHABILITATION & REHABILITATION & BROCKTON BROCKSIDE REHABILITATION & REHABILITATION & BROCKSION | BLACKSTONE VALLEY HEALTH AND REHABILITATION | NORTHBRIDGE | | | | |
| BLURE HOUSE OF WORCESTER BLUE HILLS HEALTH AND REHABILITATION CENTER BLUEBERRY HILL REHABILITATION AND HEALTHCARE CTR BUSTON BUSTON HOME, INC (THE) BOSTON HOME, INC (THE) BRAINDON WOODS OF LARTHOUTH HOME HEALTHCARE BRAINDON WOODS OF LARTHOUTH HOME HEALTHCARE CENTER BRANDON WOODS OF LARTHOUTH HOME HEALTHCARE CENTER HEEDHAM BRANDON WOODS OF LARTHOUTH HOME HEALTHCARE CENTER HEEDHAM BRIGGEWATER NURSING HOME BRIGGEWATER NURSING HOME BRIGGEWATER HOME BRIGGEWATER HOSHIGH HOME BRIGGEWATER HOME BROCKTON HEALTH (ENTER BROCKTON HEALTH CENTER BROCKTON HOME BRIGGEMATER BROCKTON HEALTH CENTER BROCKTON HOME BRIGGEMATER BROSH HILL CARE CENTER HOME HALTHCARE CENTER GREENFIELD BRUSH HILL CARE CENTER MILTON HEALTHCARE CENTER GREENFIELD CAMPION HEALTH CARE CENTER GREENFIELD CAMPION HEALTH CARE CENTER SANDWICH CAPE REAGENCY REHABILITATION & HEALTH CARE CENTER SANDWICH CAPE REGENCY REHABILITATION & HEALTH CARE CENTER BROCKLINE CARBIDGAN HALTH CARE CENTER BROCKLINE CARBONA AT BROOKLINE CARE ONE AT BROOKLINE | BLAIRE HOUSE OF MILFORD | MILFORD | | | | |
| BLUE HILLS HEALTH AND REHABILITATION CENTER BUSEBRRY HILL REHABILITATION AND HEALTHCARE CTR BOSTON | BLAIRE HOUSE OF TEWKSBURY | TEWKSBURY | | | | |
| BLUEBERRY HILL REHABILITATION AND HEALTHCARE CTR BEVERLY BOSTON HOME, INC (THE) BOSTONN DURSING CARE & REHABILITATION CTR, THE BRAINTREE MANOR HEALTHCARE BRAINTREE DURSING DURSING CONTROLL THE DESTON DURSING CONTROLL THE DURSING CONT | BLAIRE HOUSE OF WORCESTER | WORCESTER | | | | |
| BOSTON HOME, INC (THE) BOSTON NURSING CARE & REHABILITATION CTR, THE BOSTON BOURNE MANOR EXTENDED CARE FACILITY BOURNE MANOR EXTENDED CARE FACILITY BOURNE MANOR HEALTHCARE BRAINTREE BRANDON WOODS OF DARTMOUTH DARTMOUTH BRANDON WOODS OF DARTMOUTH BRANDON WOODS OF NEW BEDFORD NEW BEDFORD BRENTWOOD REHABILITATION AND HEALTHCARE CTR (THE) BRIGHAM FALTH CARE CENTER BRIGHAM BEALTH AND REHABILITATION CENTER BRIGHAM HEALTH AND REHABILITATION & NURSING CENTER BRIGHAM HEALTH AND REHABILITATION & NURSING CENTER BROCKTON HEALTH CENTER BROCKTON HEALTH CENTER BROOKSIDE REHABILITATION AND HEALTHCARE CENTER BROOKSIDE REHABILITATION AND HEALTHCARE CENTER BROOKSIDE REHABILITATION AND HEALTHCARE CENTER BROKETON BROOKSIDE REHABILITATION AND HEALTHCARE CENTER BROKETON BRICHETON BRICHETON BRICHETON BRICHTON BRICHET | BLUE HILLS HEALTH AND REHABILITATION CENTER | STOUGHTON | | | | |
| BOSTONIAN NURSING CARE & REHABILITATION CTR, THE BOURNE MANOR EXTENDED CARE FACILITY BOURNE MANOR EXTENDED CARE FACILITY BOURNE BRAINTREE MANOR HEALTHCARE BRAINTREE MANOR HEALTHCARE BRANDON WOODS OF DARTMOUTH DARTMOUTH BRANDON WOODS OF DARTMOUTH DARTMOUTH BRANDON WOODS OF NEW BEDFORD BRENTWOOD REHABILITATION AND HEALTHCARE CTR (THE) BRENTWOOD REHABILITATION & HEALTHCARE CENTER BRIARWOOD REHABILITATION & HEALTHCARE CENTER BRIARWOOD REHABILITATION & HEALTHCARE CENTER BRIGHAM HOUSE REHABILITATION CENTER BRIGHTON HOUSE REHABILITATION & NURSING CENTER BRIGHTON HOUSE REHABILITATION & NURSING CENTER BROCKTON HEALTH CENTER BROCKHAVEN AT LEXINGTON BROCKSTER BEHABILITATION AND HEALTHCARE CENTER WEBSTER BRUSH HILL CARE CENTER MILTON BUCKLEY-GREENFIELD HEALTHCARE CENTER GREENFIELD CAMBRIDGE REHABILITATION & NURSING CENTER CAMBRIDGE REHABILITATION & NEXISING CENTER CAMBRIDGE REHABILITATION & HEALTH CARE CENTER BROCKTON CAPE HERITAGE REHABILITATION & HEALTH CARE CENTER BROCKTON CAPE REGENCY REHABILITATION & HEALTH CARE CENTER BROCKTON CAPE REGENCY REHABILITATION & HEALTH CARE CENTER BROCKTON CAPE REBERDING REHABILITATION CENTER BROCKTON CAPE REBERD BROCKLINE CARE ONE AT CONCORD CARE ONE AT CONCORD CAPE ONE AT HOLYOKE | BLUEBERRY HILL REHABILITATION AND HEALTHCARE CTR | BEVERLY | | | | |
| BOURNE MANOR EXTENDED CARE FACILITY BRAINTREE MANOR HEALTHCARE BRAINTREE BRAINTREE BRANDON WOODS OF DARTMOUTH BRANDON WOODS OF NEW BEDFORD NEW BEDFORD BRENTWOOD REHABILITATION AND HEALTHCARE CTR (THE) BRIARWOOD REHABILITATION AND HEALTHCARE CENTER BRIDESWATER NURSING HOME BRIDGEWATER BRIGHAM HEALTH AND REHABILITATION & NURSING CENTER BRIGHAM HEALTH AND REHABILITATION & NURSING CENTER BROCKTON HEALTH CENTER BROCKTON HEALTH CENTER BROCKTON BROCKTON HEALTH CENTER BROCKTON BROOKSIDE REHABILITATION AND HEALTHCARE CENTER BRUSH HILL CARE CENTER BRUSH HILL CARE CENTER BRUSH HILL CARE CENTER BRUSH HILL CARE CENTER CAMBRIDGE REHABILITATION & NURSING CENTER BRUSH HILL CARE CENTER CAMBRIDGE REHABILITATION & NURSING CENTER BRUSH HILL CARE CENTER CAMBRIDGE REHABILITATION & NURSING CENTER BRUSH HILL CARE CENTER CAMBRIDGE REHABILITATION & NURSING CENTER CAMBRIDGE CAMBRIDGE REHABILITATION & HEALTH CARE CENTER BRASH HILL CARE CENTER CAMBRIDGE REHABILITATION & HEALTH CARE CENTER CARE OF A THORSON OF THE CAMBRIDGE CAPE REGROVE REHABILITATION & HEALTH CARE CENTER BRASH BRASHABLE CAPE REGROVE REHABILITATION & HEALTH CARE CENTER BROOKLINE BROOKLINE CARE ONE AT ENCOKLINE BROOKLINE CARE ONE AT ENCOKLINE CARE ONE AT EROOKLINE BROOKLINE CARE ONE AT ESSEX PARK BEVERLY CARE ONE AT HOLYOKE | BOSTON HOME, INC (THE) | BOSTON | | | | |
| BRAINTREE MANOR HEALTHCARE BRANDON WOODS OF DARTMOUTH BRANDON WOODS OF NEW BEDFORD NEW BEDFORD BRENTWOOD REHABILITATION & HEALTHCARE CTR (THE) BRIARWOOD REHABILITATION & HEALTHCARE CENTER BRIGGEWATER NURSING HOME BRIGGEWATER NURSING HOME BRIGGHAM HEALTH AND REHABILITATION & NURSING CENTER BRIGHTON HOUSE REHABILITATION & NURSING CENTER BROCKTON BROCKTON HEALTH CENTER BROCKTON BROCKSIDE REHABILITATION AND HEALTHCARE CENTER BROCKTON BROOKSIDE REHABILITATION AND HEALTHCARE CENTER BROCKTON BROOKSIDE REHABILITATION AND HEALTHCARE CENTER BRUSH HILL CARE CENTER MILTON BRUSH HILL CARE CENTER BUCKLEY-GREENFIELD HEALTHCARE CENTER GREENFIELD CAMBRIDGE REHABILITATION & NURSING CENTER CAPE HERBITAGE REHABILITATION & HEALTH CARE CENTER BROCKTON CAPE HERBITAGE REHABILITATION & HEALTH CARE CENTER BRONKICH CAPE HERITAGE REHABILITATION & HEALTH CARE CENTER BRONKLINE CAPE ARBONKLINE CARE ONE AT BROOKLINE CARE ONE AT HOLYOKE | BOSTONIAN NURSING CARE & REHABILITATION CTR, THE | BOSTON | | | | |
| BRANDON WOODS OF DARTMOUTH BRANDON WOODS OF NEW BEDFORD BRENTWOOD REHABILITATION AND HEALTHCARE CETTER BRIGHWOOD REHABILITATION & HEALTHCARE CENTER BRIDGEWATER NURSING HOME BRIDGEWATER NURSING HOME BRIGHAM HEALTH AND REHABILITATION CENTER BRIGHTON HOUSE REHABILITATION & NURSING CENTER BROCKTON BROCKTON HEALTH CENTER BROCKTON BROOKSIDE REHABILITATION AND HEALTHCARE CENTER BRUSH HILL CARE CENTER BRUSH HILL CARE CENTER BRUSH HILL CARE CENTER BRUSH HILL CARE CENTER CAMBRIDGE REHABILITATION & NURSING CENTER CAPE REGENCY REHABILITATION & HEALTH CARE CENTER BRONCH WESTON CAPE HERITAGE REHABILITATION & HEALTH CARE CENTER BRONCH WESTON CAPE REGENCY REHABILITATION & HEALTH CARE CENTER BRONCH WESTON CAPE REGENCY REHABILITATION & HEALTH CARE CENTER BRONCH WESTON CAPE REGENCY REHABILITATION & HEALTH CARE CENTER BRONCH WESTON CAPE REGENCY REHABILITATION & HEALTH CARE CENTER BRONCH WESTON CAPE REGENCY REHABILITATION & HEALTH CARE CENTER BRONCH WESTON CAPE REGENCY REHABILITATION & HEALTH CARE CENTER BRONCH WESTON CAPE ONE AT BROOKLINE BROOKLINE CARE ONE AT BROOKLINE CARE ONE AT BROOKLINE CARE ONE AT ESSEX PARK BEVERLY CARE ONE AT HOLYOKE | BOURNE MANOR EXTENDED CARE FACILITY | BOURNE | | | | |
| BRANDON WOODS OF NEW BEDFORD BRENTWOOD REHABILITATION AND HEALTHCARE CTR (THE) BRIARWOOD REHABILITATION & HEALTHCARE CENTER BRIARWOOD REHABILITATION & HEALTHCARE CENTER BRIDGEWATER NURSING HOME BRIDGEWATER NURSING HOME BRIGHAM HEALTH AND REHABILITATION & NURSING CENTER BRIGHAM HEALTH AND REHABILITATION & NURSING CENTER BRIGHAM HEALTH CENTER BROCKTON HEALTH CENTER BROCKTON HEALTH CENTER BROCKTON HEALTH CENTER BROOKSIDE REHABILITATION AND HEALTHCARE CENTER BROSTON BROOKSIDE REHABILITATION AND HEALTHCARE CENTER BRUSH HILL CARE CENTER MILTON BUCKLEY-GREENFIELD HEALTHCARE CENTER CAMBRIDGE REHABILITATION & NURSING CENTER CAMBRIDGE REHABILITATION & NURSING CENTER CAMBRIDGE REHABILITATION & HEALTH CARE CENTER CAMBRIDGE REHABILITATION & HEALTH CARE CENTER CAPE HERITAGE REHABILITATION & HEALTH CARE CENTER CAPE HERITAGE REHABILITATION & HEALTH CARE CENTER CAPE REGENCY REHABILITATION & HEALTH CARE CENTER BRONKINE CAPE ONE AT BROOKLINE BROOKLINE BROOKLINE CARE ONE AT BROOKLINE BROOKLINE CARE ONE AT ESSEX PARK BEVERLY CARE ONE AT HOLYOKE | BRAINTREE MANOR HEALTHCARE | BRAINTREE | | | | |
| BRIATIVOOD REHABILITATION AND HEALTHCARE CENTER BRIARWOOD REHABILITATION & HEALTHCARE CENTER BRIDGEWATER NURSING HOME BRIDGEWATER NURSING HOME BRIDGEWATER BRIGHTON HOUSE REHABILITATION & NURSING CENTER BRIGHTON HOUSE REHABILITATION & NURSING CENTER BROCKTON BROCKTON HEALTH CENTER BROCKTON BROCKHAVEN AT LEXINGTON BROOKSIDE REHABILITATION AND HEALTHCARE CENTER BRUSH HILL CARE CENTER MILTON BUCKLEY-GREENFIELD HEALTHCARE CENTER GREENFIELD CAMBRIDGE REHABILITATION & NURSING CENTER CAPE HERITAGE REHABILITATION & HEALTH CARE CENTER BARNSTABLE CAPE HERITAGE REHABILITATION & HEALTH CARE CENTER CAPE HERITAGE REHABILITATION & HEALTH CARE CENTER CAPE HERITAGE REHABILITATION & HEALTH CARE CENTER BARNSTABLE CARDIGAN NURSING & REHABILITATION CENTER CARE ONE AT BROOKLINE BROOKLINE BROOKLINE CARE ONE AT BROOKLINE BROOKLINE CARE ONE AT ESSEX PARK BEVERLY CARE ONE AT HOLYOKE | BRANDON WOODS OF DARTMOUTH | DARTMOUTH | | | | |
| BRIARWOOD REHABILITATION & HEALTHCARE CENTER BRIDGEWATER NURSING HOME BRIGHAM HEALTH AND REHABILITATION CENTER BRIGHAM HEALTH AND REHABILITATION & NURSING CENTER BRIGHTON HOUSE REHABILITATION & NURSING CENTER BROCKTON BROCKTON BROCKTON BROCKHAVEN AT LEXINGTON LEXINGTON BROOKSIDE REHABILITATION AND HEALTHCARE CENTER BRUSH HILL CARE CENTER BUSH HILL CARE CENTER CAMBRIDGE REHABILITATION & NURSING CENTER CAMBRIDGE REHABILITATION & NURSING CENTER CAMBRIDGE REHABILITATION & NURSING CENTER CAMBRIDGE CAMPION HEALTH & WELLNESS, INC WESTON CAPE HERITAGE REHABILITATION & HEALTH CARE CENTER BARNSTABLE CARDIGAN NURSING & REHABILITATION CENTER CARE ONE AT BROOKLINE CARE ONE AT TOONCORD CARE ONE AT CONCORD CARE ONE AT CONCORD CARE ONE AT HOLYOKE | BRANDON WOODS OF NEW BEDFORD | NEW BEDFORD | | | | |
| BRIDGEWATER NURSING HOME BRIGHAM HEALTH AND REHABILITATION CENTER RIGHTON HOUSE REHABILITATION & NURSING CENTER BROCKTON HEALTH CENTER BROCKTON HEALTH CENTER BROCKTON HEALTH CENTER BROCKHAVEN AT LEXINGTON BROCKSIDE REHABILITATION AND HEALTHCARE CENTER BROCKSIDE REHABILITATION AND HEALTHCARE CENTER BRUSH HILL CARE CENTER BUCKLEY-GREENFIELD HEALTHCARE CENTER GREENFIELD CAMBRIDGE REHABILITATION & NURSING CENTER CAMBRIDGE REHABILITATION & NURSING CENTER CAMBRIDGE CAMPION HEALTH & WELLNESS, INC CAPE HERITAGE REHABILITATION & HEALTH CARE CENTER SANDWICH CAPE REGENCY REHABILITATION & HEALTH CARE CENTER BARNSTABLE CARDIGAN NURSING & REHABILITATION CENTER CARE ONE AT BROOKLINE CARE ONE AT BROOKLINE CARE ONE AT CONCORD CARE ONE AT CONCORD CARE ONE AT CONCORD CARE ONE AT ESSEX PARK BEVERLY CARE ONE AT HOLYOKE | BRENTWOOD REHABILITATION AND HEALTHCARE CTR (THE) | DANVERS | | | | |
| BRIGHAM HEALTH AND REHABILITATION CENTER BRIGHTON HOUSE REHABILITATION & NURSING CENTER BROCKTON BROCKTON HEALTH CENTER BROCKTON BROCKSIDE REHABILITATION AND HEALTHCARE CENTER BRUSH HILL CARE CENTER BRUSH HILL CARE CENTER BUSH HILL CARE CENTER BUSH HILL CARE CENTER BUSH HILL CARE CENTER BUSH HILL CARE CENTER CAMBRIDGE REHABILITATION & NURSING CENTER CAMBRIDGE REHABILITATION & NURSING CENTER CAMBRIDGE REHABILITATION & NURSING CENTER CAMBRIDGE REHABILITATION & HEALTH CARE CENTER CAPE HERITAGE REHABILITATION & HEALTH CARE CENTER CAPE REGENCY REHABILITATION & HEALTH CARE CENTER CARDIGAN NURSING & REHABILITATION & HEALTH CARE CENTER CARDIGAN NURSING & REHABILITATION CENTER CARE ONE AT BROOKLINE CARE ONE AT CONCORD CARE ONE AT CONCORD CARE ONE AT HOLYOKE | BRIARWOOD REHABILITATION & HEALTHCARE CENTER | NEEDHAM | | | | |
| BRIGHTON HOUSE REHABILITATION & NURSING CENTER BROCKTON BROCKTON HEALTH CENTER BROCKTON BROOKSIDE REHABILITATION AND HEALTHCARE CENTER BRUSH HILL CARE CENTER BRUSH HILL CARE CENTER BUSH HILL CARE CENTER BUSH HILL CARE CENTER CAMBRIDGE REHABILITATION & NURSING CENTER CAMBRIDGE REHABILITATION & NURSING CENTER CAMBRIDGE REHABILITATION & HEALTH CARE CENTER CAMBRIDGE REHABILITATION & HEALTH CARE CENTER CAPE HERITAGE REHABILITATION & HEALTH CARE CENTER CAPE REGENCY REHABILITATION & HEALTH CARE CENTER CAPE REGENCY REHABILITATION & HEALTH CARE CENTER CARE ONE AT BROOKLINE BROOKLINE CARE ONE AT BROOKLINE CARE ONE AT CONCORD CARE ONE AT HOLYOKE BEVERLY CARE ONE AT HOLYOKE | BRIDGEWATER NURSING HOME | BRIDGEWATER | | | | |
| BROCKTON HEALTH CENTER BROOKHAVEN AT LEXINGTON BROOKSIDE REHABILITATION AND HEALTHCARE CENTER BRUSH HILL CARE CENTER BRUSH HILL CARE CENTER BRUSH HILL CARE CENTER BUCKLEY-GREENFIELD HEALTHCARE CENTER CAMBRIDGE REHABILITATION & NURSING CENTER CAMBRIDGE REHABILITATION & NURSING CENTER CAMPION HEALTH & WELLNESS, INC CAPE HERITAGE REHABILITATION & HEALTH CARE CENTER CAPE REGENCY REHABILITATION & HEALTH CARE CENTER BARNSTABLE CARDIGAN NURSING & REHABILITATION CENTER CARE ONE AT BROOKLINE BROOKLINE CARE ONE AT CONCORD CARE ONE AT ESSEX PARK BEVERLY CARE ONE AT HOLYOKE | BRIGHAM HEALTH AND REHABILITATION CENTER | NEWBURYPORT | | | | |
| BROOKHAVEN AT LEXINGTON BROOKSIDE REHABILITATION AND HEALTHCARE CENTER BRUSH HILL CARE CENTER MILTON BUCKLEY-GREENFIELD HEALTHCARE CENTER CAMBRIDGE REHABILITATION & NURSING CENTER CAMBRIDGE REHABILITATION & NURSING CENTER CAMBRIDGE REHABILITATION & HEALTH CARE CENTER CAMBRIDGE REHABILITATION & HEALTH CARE CENTER CAMBRIDGE CAPE HERITAGE REHABILITATION & HEALTH CARE CENTER CAPE REGENCY REHABILITATION & HEALTH CARE CENTER BARNSTABLE CARDIGAN NURSING & REHABILITATION CENTER CARE ONE AT BROOKLINE CARE ONE AT CONCORD CARE ONE AT CONCORD CARE ONE AT HOLYOKE HOLYOKE | BRIGHTON HOUSE REHABILITATION & NURSING CENTER | BOSTON | | | | |
| BROOKSIDE REHABILITATION AND HEALTHCARE CENTER BRUSH HILL CARE CENTER MILTON BUCKLEY-GREENFIELD HEALTHCARE CENTER GREENFIELD CAMBRIDGE REHABILITATION & NURSING CENTER CAMBRIDGE CAMPION HEALTH & WELLNESS, INC CAPE HERITAGE REHABILITATION & HEALTH CARE CENTER CAPE REGENCY REHABILITATION & HEALTH CARE CENTER BARNSTABLE CARDIGAN NURSING & REHABILITATION CENTER CARE ONE AT BROOKLINE CARE ONE AT CONCORD CARE ONE AT CONCORD CARE ONE AT HOLYOKE HOLYOKE | BROCKTON HEALTH CENTER | BROCKTON | | | | |
| BRUSH HILL CARE CENTER MILTON BUCKLEY-GREENFIELD HEALTHCARE CENTER CAMBRIDGE REHABILITATION & NURSING CENTER CAMBRIDGE REHABILITATION & NURSING CENTER CAMBRIDGE CAMPION HEALTH & WELLNESS, INC CAPE HERITAGE REHABILITATION & HEALTH CARE CENTER CAPE REGENCY REHABILITATION & HEALTH CARE CENTER BARNSTABLE CARDIGAN NURSING & REHABILITATION CENTER CARE ONE AT BROOKLINE CARE ONE AT CONCORD CARE ONE AT CONCORD CARE ONE AT HOLYOKE MILTON MESTON MESTON | BROOKHAVEN AT LEXINGTON | LEXINGTON | | | | |
| BUCKLEY-GREENFIELD HEALTHCARE CENTER CAMBRIDGE REHABILITATION & NURSING CENTER CAMBRIDGE CAMPION HEALTH & WELLNESS, INC CAPE HERITAGE REHABILITATION & HEALTH CARE CENTER CAPE REGENCY REHABILITATION & HEALTH CARE CENTER BARNSTABLE CARDIGAN NURSING & REHABILITATION CENTER CARE ONE AT BROOKLINE CARE ONE AT CONCORD CARE ONE AT ESSEX PARK BEVERLY CARE ONE AT HOLYOKE | BROOKSIDE REHABILITATION AND HEALTHCARE CENTER | WEBSTER | | | | |
| CAMBRIDGE REHABILITATION & NURSING CENTER CAMBRIDGE CAPCHONA CAMBRIDGE CAPCHONA CAMBRIDGE CAMBRIDGE CAMBRIDGE CAMBRIDGE CAMBRIDGE CAPCHONA CAMBRIDGE CAMBRIDGE CAPCHONA CAMBRIDGE CAMBRIDGE CAPCHONA CARDIGAN CAMBRIDGE CAPCHONA CARDIGAN CAMBRIDGE CAPCHONA CARDIGAN CARDIG | BRUSH HILL CARE CENTER | MILTON | | | | |
| CAMPION HEALTH & WELLNESS, INC CAPE HERITAGE REHABILITATION & HEALTH CARE CENTER CAPE REGENCY REHABILITATION & HEALTH CARE CENTER BARNSTABLE CARDIGAN NURSING & REHABILITATION CENTER CARE ONE AT BROOKLINE CARE ONE AT CONCORD CARE ONE AT ESSEX PARK BEVERLY CARE ONE AT HOLYOKE | BUCKLEY-GREENFIELD HEALTHCARE CENTER | GREENFIELD | | | | |
| CAPE HERITAGE REHABILITATION & HEALTH CARE CENTER CAPE REGENCY REHABILITATION & HEALTH CARE CENTER BARNSTABLE CARDIGAN NURSING & REHABILITATION CENTER CARE ONE AT BROOKLINE CARE ONE AT CONCORD CARE ONE AT ESSEX PARK BEVERLY CARE ONE AT HOLYOKE | CAMBRIDGE REHABILITATION & NURSING CENTER | CAMBRIDGE | | | | |
| CAPE REGENCY REHABILITATION & HEALTH CARE CENTER BARNSTABLE CARDIGAN NURSING & REHABILITATION CENTER SCITUATE CARE ONE AT BROOKLINE CARE ONE AT CONCORD CONCORD CARE ONE AT ESSEX PARK BEVERLY CARE ONE AT HOLYOKE | CAMPION HEALTH & WELLNESS, INC | WESTON | | | | |
| CARDIGAN NURSING & REHABILITATION CENTER CARE ONE AT BROOKLINE CARE ONE AT CONCORD CARE ONE AT ESSEX PARK BEVERLY CARE ONE AT HOLYOKE BROOKLINE CONCORD CONCORD BEVERLY CARE ONE AT HOLYOKE | CAPE HERITAGE REHABILITATION & HEALTH CARE CENTER | SANDWICH | | | | |
| CARE ONE AT BROOKLINE CARE ONE AT CONCORD CONCORD CARE ONE AT ESSEX PARK BEVERLY CARE ONE AT HOLYOKE HOLYOKE | CAPE REGENCY REHABILITATION & HEALTH CARE CENTER | BARNSTABLE | | | | |
| CARE ONE AT CONCORD CARE ONE AT ESSEX PARK BEVERLY CARE ONE AT HOLYOKE HOLYOKE | CARDIGAN NURSING & REHABILITATION CENTER | SCITUATE | | | | |
| CARE ONE AT ESSEX PARK CARE ONE AT HOLYOKE BEVERLY HOLYOKE | CARE ONE AT BROOKLINE | BROOKLINE | | | | |
| CARE ONE AT HOLYOKE HOLYOKE | CARE ONE AT CONCORD | CONCORD | | | | |
| | CARE ONE AT ESSEX PARK | BEVERLY | | | | |
| CARE ONE AT LEXINGTON LEXINGTON | CARE ONE AT HOLYOKE | HOLYOKE | | | | |
| | CARE ONE AT LEXINGTON | LEXINGTON | | | | |

| CARE ONE AT LOWELL | LOWELL | | | |
|--|---|---------------|--|--|
| CARE ONE AT HOWELL | MILLBURY | | | |
| CARE ONE AT NEW BEDFORD | NEW BEDFORD | | | |
| CARE ONE AT NEW BEDTOND | NEWTON | | | |
| CARE ONE AT NORTHAMPTON | NORTHAMPTON | | | |
| CARE ONE AT PEABODY | PEABODY | | | |
| CARE ONE AT PEABOD! | RANDOLPH | | | |
| CARE ONE AT REDSTONE | EAST LONGMEADOW | | | |
| CARE ONE AT WEYMOUTH | WEYMOUTH | | | |
| CARE ONE AT WEIMOOTH CARE ONE AT WILMINGTON | WILMINGTON | | | |
| CARLETON-WILLARD VILLAGE RETIREMENT & NURSING CTR | BEDFORD | | | |
| CARLYLE HOUSE | FRAMINGHAM | | | |
| CARVALHO GROVE HEALTH AND REHABILITATION CENTER | FALL RIVER | | | |
| CASA DE RAMANA REHABILITATION CENTER | FRAMINGHAM | | | |
| CATHOLIC MEMORIAL HOME | FALL RIVER | | | |
| CEDAR VIEW REHABILITATION AND HEALTHCARE CENTER | METHUEN | | | |
| CEDARWOOD GARDENS | FRANKLIN | | | |
| CENTER FOR EXTENDED CARE AT AMHERST | AMHERST | | | |
| CHAPIN CENTER | SPRINGFIELD | | | |
| CHARLENE MANOR EXTENDED CARE FACILITY | GREENFIELD | | | |
| CHESTNUT HILL OF EAST LONGMEADOW | EAST LONGMEADOW | | | |
| CHESTNUT WOODS REHABILITATION AND HEALTHCARE CTR | SAUGUS | | | |
| CHETWYNDE HEALTHCARE | NEWTON | | | |
| CHICOPEE REHABILITATION AND NURSING | CHICOPEE | | | |
| CHRISTOPHER HOUSE OF WORCESTER | WORCESTER | | | |
| CLIFTON REHABILITATION NURSING CENTER | SOMERSET | | | |
| COLEMAN HOUSE | NORTHBOROUGH | | | |
| COLONY CENTER FOR HEALTH & REHABILITATION | ABINGTON | | | |
| COMMONS RESIDENCE AT ORCHARD COVE | CANTON | | | |
| CONTINUING CARE AT BROOKSBY VILLAGE | PEABODY | | | |
| COPLEY AT STOUGHTON - BAYSTATE CONSOLIDATED PROPER | STOUGHTON | | | |
| COUNTRY CENTER FOR HEALTH & REHABILITATION | NEWBURYPORT | | | |
| COUNTRY GARDENS HEALTH AND REHABILITATION CENTER | SWANSEA | | | |
| COUNTRYSIDE HEALTH CARE OF MILFORD | MILFORD | | | |
| COURTYARD NURSING CARE CENTER | MEDFORD | | | |
| CRANEVILLE PLACE REHABILITATION & SKILLED CARE CT | DALTON | | | |
| DAY BROOK VILLAGE SENIOR LIVING | HOLYOKE | | | |
| DEDHAM HEALTHCARE | DEDHAM | | | |
| DEN-MAR HEALTH AND REHABILITATION CENTER | ROCKPORT | | | |
| DEXTER HOUSE HEALTHCARE | MALDEN | | | |
| DWYER HOME | WEYMOUTH | | | |
| Diff Ferriorie | 1************************************** | $\overline{}$ | | |

| D'YOUVILLE CARE FOR ADVANCED THERAPY | LOWELL | | | |
|---|------------------|---|---|--|
| D'YOUVILLE SENIOR CARE | LOWELL | | | |
| EAST LONGMEADOW SKILLED NURSING CENTER | EAST LONGMEADOW | | | |
| EASTPOINTE REHAB CENTER | CHELSEA | | | |
| ELAINE CENTER AT HADLEY | HADLEY | | | |
| ELIOT CENTER FOR HEALTH & REHABILITATION | NATICK | | | |
| ELIZABETH SETON | WELLESLEY | Ö | | |
| ELLIS NURSING HOME (THE) | NORWOOD | | | |
| ELMHURST HEALTHCARE (THE) | MELROSE | | | |
| EMERSON REHABILITATION & TRANSITIONAL CARE UNIT | CONCORD | | | |
| FAIRHAVEN HEALTHCARE CENTER | LOWELL | | | |
| FAIRVIEW COMMONS NURSING & REHABILITATION CENTER | GREAT BARRINGTON | | | |
| FALL RIVER HEALTHCARE | FALL RIVER | | | |
| FALL RIVER JEWISH HOME, INC | FALL RIVER | | | |
| FARREN CARE CENTER | MONTAGUE | | | |
| FITCHBURG HEALTHCARE | FITCHBURG | | | |
| FITCHBURG REHABILITATION AND NURSING CENTER | FITCHBURG | | 0 | |
| FOREMOST AT SHARON LLC | SHARON | | 0 | |
| GARDEN PLACE HEALTHCARE | ATTLEBORO | | | |
| GARDNER REHABILITATION AND NURSING CENTER | GARDNER | | 0 | |
| GERMAN CENTER FOR EXTENDED CARE | BOSTON | | | |
| GLEN RIDGE NURSING CARE CENTER | MEDFORD | | | |
| GLOUCESTER HEALTHCARE | GLOUCESTER | | | |
| GOVERNORS CENTER | WESTFIELD | | | |
| GREENWOOD NURSING & REHABILITATION CENTER | WAKEFIELD | | | |
| GUARDIAN CENTER (THE) | BROCKTON | | | |
| HANCOCK PARK REHABILITATION AND NURSING CENTER | QUINCY | | | |
| HANNAH B G SHAW HOME | MIDDLEBOROUGH | | | |
| HANNAH DUSTON HEALTHCARE CENTER | HAVERHILL | | | |
| HARBOR HOUSE NURSING & REHABILITATION CENTER | HINGHAM | | | |
| HATHAWAY MANOR EXTENDED CARE | NEW BEDFORD | | | |
| HATHORNE HILL | DANVERS | | | |
| HEATHWOOD HEALTHCARE | NEWTON | | | |
| HELLENIC NURSING & REHABILITATION CENTER | CANTON | | | |
| HERITAGE HALL NORTH | AGAWAM | | | |
| HERITAGE HALL SOUTH | AGAWAM | | | |
| HERITAGE HALL WEST | AGAWAM | | | |
| HERMITAGE HEALTHCARE (THE) | WORCESTER | | | |
| HIGHLANDS, THE | FITCHBURG | | | |
| HIGHVIEW OF NORTHAMPTON | NORTHAMPTON | | | |
| HILLCREST COMMONS NURSING & REHABILITATION CENTER | PITTSFIELD | | | |

| | | | | I.a. | | |
|--|------------------|---|---|------|---|--|
| HOLDEN REHABILITATION & NURSING CENTER | HOLDEN | | 0 | 0 | 0 | |
| HOLY TRINITY EASTERN ORTHODOX N & R CENTER | WORCESTER | 0 | | | | |
| HOLYOKE HEALTHCARE CENTER | HOLYOKE | 0 | | | | |
| HUNT NURSING & REHAB CENTER | DANVERS | | | | | |
| JEFFREY & SUSAN BRUDNICK CENTER FOR LIVING | PEABODY | | | | | |
| JESMOND NURSING HOME | NAHANT | | | | | |
| JEWISH HEALTHCARE CENTER | WORCESTER | | | | | |
| JML CARE CENTER INC | FALMOUTH | | | | | |
| JOHN ADAMS HEALTHCARE CENTER | QUINCY | | | | | |
| JOHN SCOTT HOUSE NURSING & REHABILITATION CENTER | BRAINTREE | | | | | |
| JULIAN J LEVITT FAMILY NURSING HOME | LONGMEADOW | | | | | |
| KATZMAN FAMILY CENTER FOR LIVING | CHELSEA | | | | | |
| KEYSTONE CENTER | LEOMINSTER | | | | | |
| KIMBALL FARMS NURSING CARE CENTER | LENOX | | | | | |
| KNOLLWOOD NURSING CENTER | WORCESTER | | | | | |
| LAFAYETTE REHABILITATION & SKILLED NURSING FACILIT | MARBLEHEAD | | | | | |
| LAKEVIEW HOUSE SKLD NRSG AND RESIDENTIAL CARE FAC | HAVERHILL | | | | | |
| LANESSA EXTENDED CARE | WEBSTER | | | | | |
| LASELL HOUSE | NEWTON | | | | | |
| LAUREL RIDGE REHAB AND SKILLED CARE CENTER | BOSTON | | | | | |
| LEDGEWOOD REHABILITATION & SKILLED NURSING CENTER | BEVERLY | | | | | |
| LEE HEALTHCARE | LEE | | | | | |
| LEONARD FLORENCE CENTER FOR LIVING | CHELSEA | | | | | |
| LIBERTY COMMONS | CHATHAM | | | | | |
| LIFE CARE CENTER OF ACTON | ACTON | | | | | |
| LIFE CARE CENTER OF ATTLEBORO | ATTLEBORO | | | | | |
| LIFE CARE CENTER OF AUBURN | AUBURN | | | | | |
| LIFE CARE CENTER OF LEOMINSTER | LEOMINSTER | | | | | |
| LIFE CARE CENTER OF MERRIMACK VALLEY | BILLERICA | | | | | |
| LIFE CARE CENTER OF NASHOBA VALLEY | LITTLETON | | | | | |
| LIFE CARE CENTER OF PLYMOUTH | PLYMOUTH | | | | | |
| LIFE CARE CENTER OF RAYNHAM | RAYNHAM | | | | | |
| LIFE CARE CENTER OF STONEHAM | STONEHAM | | | | | |
| LIFE CARE CENTER OF THE NORTH SHORE | LYNN | | 0 | | | |
| LIFE CARE CENTER OF THE SOUTH SHORE | SCITUATE | | | | | |
| LIFE CARE CENTER OF WEST BRIDGEWATER | WEST BRIDGEWATER | | | | | |
| LIFE CARE CENTER OF WILBRAHAM | WILBRAHAM | | | | | |
| LIGHTHOUSE NURSING CARE CENTER | REVERE | 0 | | | | |
| LINDA MANOR EXTENDED CARE FACILITY | NORTHAMPTON | | | | | |
| LINDEN PONDS | HINGHAM | | | Ō | | |
| LONGMEADOW OF TAUNTON | TAUNTON | | | | | |
| | _ · | | | • | | |

| LOOMIS LAKESIDE AT REEDS LANDING | SPRINGFIELD | | | | |
|--|-----------------|---|---|---|---|
| LUTHERAN REHABILITATION & SKILLED CARE CENTER | WORCESTER | | | | |
| LYDIA TAFT HOUSE | UXBRIDGE | | | | |
| M I NURSING & RESTORATIVE CENTER | LAWRENCE | | | | |
| MADONNA MANOR NURSING HOME | NORTH ATTLEBORO | | | | |
| MAPLES REHABILITATION & NURSING CENTER | WRENTHAM | | | | |
| MAPLEWOOD REHAB AND NURSING | AMESBURY | | | | |
| MARIAN MANOR | BOSTON | | | | |
| MARIAN MANOR OF TAUNTON | TAUNTON | | | | |
| MARISTHILL NURSING & REHABILITATION CENTER | WALTHAM | | 0 | | |
| MARLBOROUGH HILLS REHABILITATION & HLTH CARE CTR | MARLBOROUGH | | 0 | | |
| MARY ANN MORSE NURSING & REHABILITATION | NATICK | 0 | 0 | | |
| MARY'S MEADOW AT PROVIDENCE PLACE | HOLYOKE | Ö | 0 | 0 | |
| MASCONOMET HEALTHCARE CENTER | TOPSFIELD | | | O | 0 |
| MATTAPAN HEALTH & REHABILITATION CENTER | BOSTON | | | | |
| MAYFLOWER PLACE NURSING & REHABILITATION CENTER | YARMOUTH | | | | |
| MEADOW GREEN NURSING AND REHABILITATION CENTER | WALTHAM | | | | |
| MEADOWS OF CENTRAL MASSACHUSETTS (THE) | LEICESTER | | | | |
| MEADOWS, THE | NORTH ANDOVER | | | | |
| MEDFORD REHABILITATION AND NURSING CENTER | MEDFORD | | | | |
| MEDWAY COUNTRY MANOR SKILLED NURSING & REHABILITAT | MEDWAY | | | | |
| MELROSE HEALTHCARE | MELROSE | | | | |
| MEMORY SUPPORT OF HERITAGE HALL | AGAWAM | | | | |
| MILFORD CENTER | MILFORD | | | | |
| MONT MARIE REHABILITATION & HEALTHCARE CENTER | HOLYOKE | | | | |
| MOUNT CARMEL CARE CENTER | LENOX | | | | |
| MOUNT SAINT VINCENT CARE CENTER | HOLYOKE | | | | |
| MT GREYLOCK EXTENDED CARE FACILITY | PITTSFIELD | | | | |
| NEMASKET HEALTHCARE CENTER | MIDDLEBOROUGH | | | | |
| NEVILLE CENTER AT FRESH POND FOR NURSING & REHAB | CAMBRIDGE | | | | |
| NEVINS NURSING & REHABILITATION CENTER | METHUEN | | | | |
| NEW BEDFORD JEWISH CONVALESCENT HOME, INC | NEW BEDFORD | | | | |
| NEW ENGLAND HOMES FOR THE DEAF, INC | DANVERS | | | | |
| NEW ENGLAND PEDIATRIC CARE | BILLERICA | | | | |
| NEW ENGLAND SINAI HOSPITAL TRANSITIONAL CARE UNIT | STOUGHTON | | | | |
| NEWBRIDGE ON THE CHARLES SKILLED NURSING FACILITY | DEDHAM | | | | |
| NEWTON WELLESLEY CENTER FOR ALZHEIMER'S CARE | WELLESLEY | | | | |
| NORTH ADAMS COMMONS NURSING & REHABILITATION CENTE | NORTH ADAMS | | | | |
| NORTH END REHABILITATION AND HEALTHCARE CENTER | BOSTON | | | | |
| NORTHWOOD REHABILITATION & HEALTHCARE CENTER | LOWELL | 0 | 0 | | |
| NORWOOD HEALTHCARE | NORWOOD | | | | |

| NOTRE DAME LONG TERM CARE CENTER | WORCESTER | | | | |
|---|-----------------|---|---|---|---|
| OAK KNOLL HEALTHCARE CENTER | FRAMINGHAM | 0 | | 0 | |
| OAKDALE REHABILITATION & SKILLED NURSING CENTER | WEST BOYLSTON | | | | |
| OAKHILL HEALTHCARE | MIDDLEBOROUGH | | | | |
| OAKS, THE | NEW BEDFORD | | | | |
| ODD FELLOWS HOME OF MASSACHUSETTS | WORCESTER | | | 0 | 0 |
| OUR LADYS HAVEN OF FAIRHAVEN INC | FAIRHAVEN | | | O | Ö |
| OVERLOOK MASONIC HEALTH CENTER | CHARLTON | | | | |
| OXFORD REHABILITATION & HEALTH CARE CENTER, THE | HAVERHILL | | 0 | 0 | 0 |
| PALM SKILLED NRSING CR & CTR FOR REHAB EXCELLENCE | CHELMSFORD | | | | |
| PALMER HEALTHCARE CENTER | PALMER | | | | |
| PARK AVENUE HEALTH CENTER | ARLINGTON | | 0 | | |
| PARK PLACE REHABILITATION & SKILLED CARE CENTER | BOSTON | | | | |
| PARKWAY HEALTH AND REHABILITATION CENTER | BOSTON | | | | |
| PARSONS HILL REHABILITATION & HEALTH CARE CENTER | WORCESTER | 0 | | | |
| PAVILION , THE | BARNSTABLE | | | | |
| PENACOOK PLACE, INC | HAVERHILL | 0 | | | |
| PHILLIPS MANOR NURSING HOME | LYNN | | 0 | | |
| PILGRIM REHABILITATION & SKILLED NURSING CENTER | PEABODY | | | | |
| PINE KNOLL NURSING CENTER | LEXINGTON | 0 | 0 | | |
| PLEASANT BAY OF BREWSTER REHAB CENTER | BREWSTER | | | | |
| PLYMOUTH HARBORSIDE HEALTHCARE | PLYMOUTH | | | | |
| PLYMOUTH REHABILITATION & HEALTH CARE CENTER | PLYMOUTH | | | | |
| POET'S SEAT HEALTH CARE CENTER | GREENFIELD | | | | |
| POPE NURSING HOME | WEYMOUTH | 0 | 0 | | |
| PORT HEALTHCARE CENTER | NEWBURYPORT | | | | |
| PRESCOTT HOUSE | NORTH ANDOVER | | | | |
| PRESENTATION REHAB AND SKILLED CARE CENTER | BOSTON | | | | |
| QUABBIN VALLEY HEALTHCARE | ATHOL | | | | |
| QUABOAG REHABILITATION & SKILLED CARE FACILITY | WEST BROOKFIELD | | | | |
| QUEEN ANNE NURSING HOME, INC | HINGHAM | | | | |
| QUINCY HEALTH AND REHABILITATION CENTER LLC | QUINCY | | | | |
| RECUPERATIVE SERVICES UNIT-HEBREW REHAB CENTER | BOSTON | | | | |
| REHABILITATION & NURSING CENTER AT EVERETT (THE) | EVERETT | | | | |
| RENAISSANCE MANOR ON CABOT | HOLYOKE | | | | |
| RESERVOIR CENTER FOR HEALTH & REHABILITATION, THE | MARLBOROUGH | | | | |
| REVOLUTION CHARLWELL | NORWOOD | | | | |
| REVOLUTION KIMWELL | FALL RIVER | | | | |
| RIVER TERRACE REHABILITATION AND HEALTHCARE CTR | LANCASTER | | | | |
| RIVERBEND OF SOUTH NATICK | NATICK | | | | |
| RIVERCREST LONG TERM CARE | CONCORD | | | | |

| | | | | | 1 | |
|--|------------------|---|---|---|---|---|
| ROYAL AT WAYLAND REHABILITATION AND NURSING CENTER | WAYLAND | 0 | | | | |
| ROYAL BRAINTREE NURSING AND REHABILITATION CENTER | BRAINTREE | 0 | 0 | | | |
| ROYAL CAPE COD NURSING & REHABILITATION CENTER | BOURNE | | 0 | 0 | | |
| ROYAL MEADOW VIEW CENTER | NORTH READING | 0 | | | | |
| ROYAL MEGANSETT NURSING & REHABILITATION | FALMOUTH | | | | | |
| ROYAL NORWELL NURSING & REHABILITATION CENTER LLC | NORWELL | | 0 | | | |
| ROYAL NURSING CENTER, LLC | FALMOUTH | | | | | |
| ROYAL OF COTUIT | MASHPEE | | | | | |
| ROYAL OF FAIRHAVEN NURSING CENTER | FAIRHAVEN | | | | | |
| ROYAL WOOD MILL CENTER | LAWRENCE | | | | | |
| SACHEM CENTER FOR HEALTH & REHABILITATION | EAST BRIDGEWATER | | | | | |
| SACRED HEART NURSING HOME | NEW BEDFORD | | | | | |
| SALEM REHAB CENTER | SALEM | | | | | |
| SANCTA MARIA NURSING FACILITY | CAMBRIDGE | | | | | |
| SARAH BRAYTON NURSING CARE CTR | FALL RIVER | | | | | |
| SAUGUS REHAB AND NURSING | SAUGUS | | | | | |
| SAVOY NURSING & REHAB CTR | NEW BEDFORD | | | | | |
| SEA VIEW CONVALESCENT AND NURSING HOME | ROWLEY | | | | | |
| SEACOAST NURSING & REHABILITATION CENTER INC | GLOUCESTER | | | | | |
| SERENITY HILL NURSING CENTER | WRENTHAM | | | | | |
| SEVEN HILLS PEDIATRIC CENTER | GROTON | | | | | |
| SHERRILL HOUSE | BOSTON | | | | | |
| SHREWSBURY NURSING & REHABILITATION CENTER | SHREWSBURY | | | | | |
| SIPPICAN HEALTHCARE CENTER | MARION | | | | | |
| SIXTEEN ACRES HEALTHCARE CENTER | SPRINGFIELD | | | | | |
| SKILLED NURSING FACILITY AT NORTH HILL (THE) | NEEDHAM | | | | | |
| SOLDIERS HOME IN MASSACHUSETTS | CHELSEA | | | | | |
| SOMERSET RIDGE CENTER | SOMERSET | | 0 | | | |
| SOUTH COVE MANOR NURSING & REHABILITATION CENTER | QUINCY | | | | | |
| SOUTH DENNIS HEALTHCARE | DENNIS | | | | | |
| SOUTHBRIDGE REHABILITATION & HEALTH CARE CENTER | SOUTHBRIDGE | | 0 | | | |
| SOUTHEAST HEALTH CARE CENTER | EASTON | | 0 | | | |
| SOUTHPOINTE REHAB CENTER | FALL RIVER | | | | | |
| SOUTHSHORE HEALTH CARE CENTER | ROCKLAND | | | | | |
| SOUTHWOOD AT NORWELL NURSING CTR | NORWELL | | | | | |
| SPAULDING NURSING & THERAPY CENTER - BRIGHTON | BOSTON | | | | | |
| SPRINGSIDE REHABILITATION AND SKILLED CARE CENTER | PITTSFIELD | | | | O | Ō |
| ST FRANCIS REHABILITATION & NURSING CENTER | WORCESTER | 0 | Ŏ | Ŏ | Ŏ | Ō |
| ST JOSEPH MANOR HEALTH CARE INC | BROCKTON | Ō | | Ō | | |
| ST JOSEPH REHAB & NURSING CARE CENTER | BOSTON | Ö | Ŏ | | | |
| ST MARY HEALTH CARE CENTER | WORCESTER | | Ō | | | |
| t e e e e e e e e e e e e e e e e e e e | | | | | | |

| ST PATRICK'S MANOR | FRAMINGHAM | | | | | |
|---|------------------|---|---|---|---|---|
| STERLING VILLAGE | STERLING | | | | | |
| STONE REHABILITATION AND SENIOR LIVING | NEWTON | | | | | |
| STONEHEDGE HEALTH CARE CENTER | BOSTON | | | | | |
| SUDBURY PINES EXTENDED CARE | SUDBURY | | | | | |
| SUNNY ACRES NURSING HOME | CHELMSFORD | | | | | |
| SUTTON HILL CENTER | NORTH ANDOVER | | | | | |
| THOMAS UPHAM HOUSE | MEDFIELD | | | | | |
| TIMBERLYN HEIGHTS NURSING AND REHABILITATION | GREAT BARRINGTON | | | | | |
| TIMOTHY DANIELS HOUSE | HOLLISTON | | | | | |
| TOWN AND COUNTRY HEALTH CARE CENTER | LOWELL | | | | | |
| TREMONT HEALTH CARE CENTER | WAREHAM | | | | | |
| TWIN OAKS REHAB AND NURSING | DANVERS | | | | | |
| VERO HEALTH & REHAB OF AMESBURY | AMESBURY | | | | | |
| VERO HEALTH & REHAB OF HAMPDEN | HAMPDEN | | | | | |
| VERO HEALTH & REHAB OF REVERE | REVERE | | | | | |
| VERO HEALTH & REHAB OF SOUTH HADLEY | SOUTH HADLEY | | | | | |
| VERO HEALTH & REHAB OF WATERTOWN | WATERTOWN | | | | | |
| VERO HEALTH & REHAB OF WILBRAHAM | WILBRAHAM | | | | | |
| VERO HEALTH & REHAB OF WORCESTER | WORCESTER | | | | | |
| VICTORIA HAVEN NURSING FACILITY | NORWOOD | | | | | |
| VNA SENIOR LIVING - HIGHLAND AVENUE CAMPUS | SOMERVILLE | | | | | |
| WACHUSETT MANOR | GARDNER | | | | | |
| WAKEFIELD CENTER | WAKEFIELD | | | | | |
| WALPOLE HEALTHCARE | WALPOLE | | | | | |
| WAREHAM HEALTHCARE | WAREHAM | | | | | |
| WATERVIEW LODGE LLC, REHABILITATION & HEALTHCARE | ASHLAND | | | | | |
| WEBSTER MANOR REHABILITATION & HEALTH CARE CENTER | WEBSTER | | | | | |
| WEBSTER PARK REHABILITATION AND HEALTHCARE CENTER | ROCKLAND | | | | | |
| WEDGEMERE HEALTHCARE | TAUNTON | | | | | |
| WEST NEWTON HEALTHCARE | NEWTON | | | | | |
| WEST ROXBURY HEALTH & REHABILITATION CENTER | BOSTON | | Ö | | | |
| WEST SIDE HOUSE LTC FACILITY | WORCESTER | | | | | |
| WESTBOROUGH HEALTHCARE | WESTBOROUGH | | Ö | | | |
| WESTFIELD CENTER | WESTFIELD | | | | | |
| WESTFIELD GARDENS NURSING AND REHAB | WESTFIELD | Ö | Ö | Ŏ | Ö | 0 |
| WESTFORD HOUSE | WESTFORD | Ö | Ŏ | Ö | | |
| WHITTIER BRADFORD TRANSITIONAL CARE UNIT | HAVERHILL | Ö | | Ŏ | Ŏ | Ŏ |
| WHITTIER WESTBOROUGH TRANSITIONAL CARE UNIT | WESTBOROUGH | | Õ | Ó | Ŏ | Ō |
| WILLIAMSTOWN COMMONS NURSING & REHAB | WILLIAMSTOWN | 0 | | | | |
| WILLIMANSETT CENTER EAST | CHICOPEE | | | | | |
| | | | | | | |

| WILLIMANSETT CENTER WEST | CHICOPEE | | | |
|---|------------|--|--|--|
| WILLOW MANOR | LOWELL | | | |
| WILMINGTON REHAB CENTER | WILMINGTON | | | |
| WINCHESTER NURSING CENTER, INC | WINCHESTER | | | |
| WINDEMERE NURSING & REHAB CTR ON MARTHAS VINEYARD | OAK BLUFFS | | | |
| WINDSOR NURSING & RETIREMENT HOME | YARMOUTH | | | |
| WINGATE AT CHESTNUT HILL | BROOKLINE | | | |
| WINGATE AT HARWICH | HARWICH | | | |
| WINGATE AT HAVERHILL | HAVERHILL | | | |
| WINGATE AT NEEDHAM | NEEDHAM | | | |
| WINGATE AT NORTON | NORTON | | | |
| WINGATE AT SILVER LAKE | KINGSTON | | | |
| WOBURN NURSING CENTER, INC | WOBURN | | | |
| WORCESTER REHABILITATION & HEALTH CARE CENTER | WORCESTER | | | |



Massachusetts Department of Public Health COVID-19 Dashboard - COVID Cases in Assisted Living Residences (1/5)

Thursday, January 14, 2021

Cumulative data collected as of 1/13/2021 8:00am

| Facility | County | Maximum Capacity | Number of Confirmed Cases* | Facility | County | Maximum Capacity | Number of Confirmed Cases* |
|--|-------------------|---------------------|----------------------------|---|-------------------|---------------------|----------------------------|
| Adelaide of Newton Centre | Middlesex County | 61 | >30 | Benchmark Senior Living at Clapboardtree | Norfolk County | 115 | 11-30 |
| All American Assisted Living at Hanson | Plymouth County | 96 | >30 | Benchmark Senior Living at Forge Hill | Norfolk County | 109 | >30 |
| All American Assisted Living at Raynham | Bristol County | 112 | 11-30 | Benchmark Senior Living at Robbins Brook | Middlesex County | 89 | >30 |
| All American Assisted Living at Wareham | Plymouth County | 112 | >30 | Benchmark Senior Living at The Commons in Lincoln | Middlesex County | 81 | >30 |
| All American Assisted Living at Wrentham | Norfolk County | 122 | >30 | Benchmark Senior Living at Woburn | Middlesex County | 97 | 11-30 |
| Allerton House at Central Park | Norfolk County | 109 | >30 | Bertram House of Swampscott | Essex County | 70 | 11-30 |
| Allerton House at Harbor Park | Plymouth County | 78 | 1-10 | Bethany Homes - Merrivista | Essex County | 33 | 1-10 |
| Allerton House at Proprietors Green | Plymouth County | 110 | 11-30 | Billerica Crossings | Middlesex County | 78 | 1-10 |
| Allerton House at The Village at Duxbury | Plymouth County | 36 | 11-30 | Blaire House at Tewksbury Assisted Living | Middlesex County | 35 | 1-10 |
| American Inn at Sawmill Park | Hampden County | 18 | 1-10 | Blaire House of Milford | Worcester County | 50 | 11-30 |
| Armbrook Assisted Living | Hampden County | 84 | >30 | Bridges by EPOCH at Andover | Essex County | 72 | 11-30 |
| Artis Senior Living of Lexington | Middlesex County | 72 | 11-30 | Bridges by EPOCH at Hingham | Plymouth County | 54 | 1-10 |
| Artis Senior Living of Reading | Middlesex County | 64 | 11-30 | Bridges by EPOCH at Mashpee | Barnstable County | 60 | 11-30 |
| Artisan at Hudson | Middlesex County | 100 | 1-10 | Bridges by EPOCH at Pembroke | Plymouth County | 54 | 11-30 |
| Ashland Farms at North Andover | Essex County | 101 | >30 | Bridges by EPOCH at Sudbury | Middlesex County | 54 | >30 |
| Assisted Living Center of Salisbury | Essex County | 30 | 0 | Bridges by EPOCH at Westford | Middlesex County | 56 | >30 |
| Atria Draper Place | Worcester County | 70 | 11-30 | Bridges by EPOCH at Westwood | Norfolk County | 72 | >30 |
| Atria Fairhaven | Bristol County | 91 | >30 | Brigham House | Middlesex County | 62 | 1-10 |
| Atria Longmeadow Place | Middlesex County | 114 | 11-30 | Brightview Arlington | Middlesex County | 93 | 11-30 |
| Atria Maplewood Place | Middlesex County | 105 | 11-30 | Brightview Canton | Norfolk County | 69 | 11-30 |
| Atria Marina Place | Norfolk County | 130 | 11-30 | Brightview Concord River | Middlesex County | 93 | 11-30 |
| Atria Marland Place | Essex County | 136 | >30 | Brightview Danvers | Essex County | 84 | 11-30 |
| Atria Merrimack Place | Essex County | 139 | 11-30 | Brightview of North Andover | Essex County | 123 | >30 |
| Atria Woodbriar Park | Barnstable County | 108 | >30 | Brightview Wakefield | Middlesex County | 117 | >30 |
| Atria Woodbriar Place | Barnstable County | 149 | 11-30 | Broadview | Worcester County | 63 | >30 |
| Atrium at Cardinal Drive | Hampden County | 56 | 1-10 | Brookdale Attleboro | Bristol County | 151 | 1-10 |
| Atrium at Drum Hill | Middlesex County | 56 | 11-30 | Brookdale Cape Cod | Barnstable County | 118 | 11-30 |
| Atrium at Faxon Woods | Norfolk County | 60 | 11-30 | Brookdale Cushing Park | Middlesex County | 116 | >30 |
| Atrium at Veronica Drive | Essex County | 62 | 11-30 | Brookdale Eddy Pond East | Worcester County | 80 | 1-10 |
| Autumn Glen at Dartmouth | Bristol County | 87 | 11-30 | Brookdale Eddy Pond West | Worcester County | 111 | 11-30 |
| Avita of Needham | Norfolk County | 70 | 11-30 | Brookdale Quincy Bay | Norfolk County | 150 | 1-10 |
| Avita of Newburyport | Essex County | 76 | 11-30 | Brookside at Regency | Barnstable County | 31 | 0 |
| Bayberry at Emerald Court | Middlesex County | 119 | 1-10 | Cadbury Commons | Middlesex County | 80 | >30 |



Massachusetts Department of Public Health COVID-19 Dashboard -**COVID Cases in Assisted Living Residences (2/5)**

Thursday, January 14, 2021

Cumulative data collected as of 1/13/2021 8:00am

| (L) | | | (, - , | Cumulative data confected as of 1/13/2021 6.00 | | | | | |
|--|-----------------------|-----|----------------------------|--|-------------------|---------------------|----------------------------|--|--|
| Facility | County Maximu Capacit | | Number of Confirmed Cases* | Facility | County | Maximum Capacity | Number of Confirmed Cases* | | |
| Cambridge Homes | Middlesex County | 44 | 1-10 | Fenno House | Norfolk County | 53 | 1-10 | | |
| Cape Cod Senior Residences at Pocasset | Barnstable County | 60 | 11-30 | Fieldstone at The Overlook | Worcester County | 17 | 1-10 | | |
| Carmel Terrace | Middlesex County | 76 | 11-30 | Florence & Chafetz Home for Specialized Care | | 36 | 1-10 | | |
| Carriage House at Lee's Farm | Middlesex County | 63 | >30 | Forestdale Park Assisted Living | Middlesex County | 59 | 11-30 | | |
| Cedarbrook Village | Hampshire County | 97 | 1-10 | Gabriel House of Fall River | Bristol County | 110 | 11-30 | | |
| Chelmsford Crossings | Middlesex County | 74 | 11-30 | Gardens at Newbury Court | Middlesex County | 29 | 1-10 | | |
| Chestnut Knoll at Glenmeadow | Hampden County | 34 | 11-30 | Gery & Emil Eisenberg Residence | Worcester County | 80 | >30 | | |
| Chestnut Park at Cleveland Circle | Suffolk County | 88 | >30 | Giving Tree Senior Living LLC | Middlesex County | 54 | 0 | | |
| Christopher Heights of Attleboro | Bristol County | 81 | 11-30 | Glen at Grove Manor | Norfolk County | 20 | 1-10 | | |
| Christopher Heights of Belchertown | Hampshire County | 95 | 11-30 | Goddard House | Norfolk County | 119 | >30 | | |
| Christopher Heights of Marlborough | Middlesex County | 95 | 1-10 | Golden Pond Assisted Living | Middlesex County | 209 | >30 | | |
| Christopher Heights of Northampton | Hampshire County | 97 | 11-30 | Grace Morgan House | Essex County | 26 | 0 | | |
| Christopher Heights of Webster | Worcester County | 83 | 0 | Grove Manor Estates | Norfolk County | 70 | >30 | | |
| Christopher Heights of Worcester | Worcester County | 80 | >30 | Hampton Suites at Southgate | Worcester County | 117 | 11-30 | | |
| Clifton Assisted Living Community | Bristol County | 66 | 11-30 | Harbor Point at Centerville | Barnstable County | 68 | >30 | | |
| Cohen Florence Levine Estates | Suffolk County | 69 | 1-10 | Harriett and Ralph Kaplan Estates | Essex County | 133 | >30 | | |
| Coleman House | Worcester County | 22 | 11-30 | Haverhill Crossings | Essex County | 109 | >30 | | |
| Compass on the Bay | Suffolk County | 55 | >30 | Hearthstone at Choate | Middlesex County | 25 | 11-30 | | |
| Concord Park | Middlesex County | 86 | >30 | Hearthstone at New Horizons | Middlesex County | 45 | >30 | | |
| Connemara Senior Living Campello | Plymouth County | 109 | 1-10 | Heights Crossing | Plymouth County | 107 | >30 | | |
| Corcoran House | Worcester County | 42 | 0 | Henrietta Brewer House | Dukes County | 14 | 0 | | |
| Cornerstone at Canton | Norfolk County | 92 | 11-30 | Heritage at Falmouth | Barnstable County | 56 | 1-10 | | |
| Cornerstone at Milford | Worcester County | 90 | >30 | Heritage at Framingham | Middlesex County | 102 | >30 | | |
| Country Club Heights | Middlesex County | 107 | >30 | Heritage Woods | Hampden County | 1115 | 11-30 | | |
| Davis Manor | Worcester County | 11 | 1-10 | Herrick House | Essex County | 90 | >30 | | |
| Decatur House | Barnstable County | 28 | 1-10 | Heywood Wakefield Commons | Worcester County | 80 | 1-10 | | |
| Du Charme Estates Ltd. | Worcester County | 18 | 1-10 | John Bertram House | Essex County | 27 | 11-30 | | |
| Duxbury House at The Village Memory Care Residence | Plymouth County | 24 | 0 | Keystone Commons | Hampden County | 65 | >30 | | |
| East Village Place | Hampden County | 77 | 11-30 | Keystone Place at Buzzards Bay | Barnstable County | 102 | 1-10 | | |
| Edelweiss Village | Suffolk County | 65 | 1-10 | Landmark at Fall River | Bristol County | 91 | 11-30 | | |
| Elizabeth Calsey House | Essex County | 14 | 1-10 | Landmark at Longwood | Suffolk County | 107 | 11-30 | | |
| Elizabeth Calsey House at Lions Mouth Road | Essex County | 26 | 11-30 | Landmark at Monastery Heights | Hampden County | 120 | 11-30 | | |
| Evans Park at Newton Corner | Middlesex County | 115 | 1-10 | Landmark at Ocean View | Essex County | 91 | >30 | | |



Massachusetts Department of Public Health COVID-19 Dashboard - COVID Cases in Assisted Living Residences (3/5)

Thursday, January 14, 2021

| COVID Cases in A | County | Maximum Capacity | Number of Confirmed Cases* | Facility | County | Maximum Capacity | of 1/13/2021 8:00am Number of Confirmed Cases* |
|---|-------------------|---------------------|-------------------------------|---|------------------|---------------------|--|
| Laurel Ridge | Berkshire County | 11 | 0 | RiverCourt Residences | Middlesex County | 66 | 11-30 |
| Laurelwood at The Pinehills | Plymouth County | 83 | 11-30 | Robbie's Place | Middlesex County | 22 | 1-10 |
| Laurentide at Mashpee Commons | Barnstable County | 82 | 1-10 | Rockridge Retirement Community | Hampshire County | 68 | 1-10 |
| Leominster Crossings | Worcester County | 82 | >30 | Rogerson House | Suffolk County | 68 | 1-10 |
| Life Care Center of Stoneham | Middlesex County | 18 | 11-30 | Rosewood Homestyle Assisted Living | Berkshire County | 28 | 0 |
| Linda Manor Assisted Living | Hampshire County | 92 | 1-10 | Ruggles Assisted Living | Suffolk County | 43 | 11-30 |
| Loomis Lakeside at Reeds Landing | Hampden County | 15 | 11-30 | Ruth's House | Hampden County | 82 | 11-30 |
| Loomis Village | Hampshire County | 21 | 0 | Sarawood | Hampden County | 28 | 1-10 |
| Manor on the Hill | Worcester County | 92 | >30 | Scandinavian Living Center | Middlesex County | 40 | 11-30 |
| Maplewood at Brewster | Barnstable County | 153 | 11-30 | Seasons of Danvers | Essex County | 55 | 1-10 |
| Maplewood at Mayflower Place | Barnstable County | 45 | 11-30 | Shrewsbury Crossings | Worcester County | 74 | 11-30 |
| Maplewood at Weston | Middlesex County | 130 | 11-30 | Side By Side | Berkshire County | 45 | 0 |
| Marguerite's House | Essex County | 106 | 11-30 | Side by Side Assisted Living Residence Veterans Annex | Berkshire County | 20 | 0 |
| Mason Wright Assisted Living | Hampden County | 99 | >30 | Springhouse | Suffolk County | 85 | 11-30 |
| Methuen Village at Riverwalk Park | Essex County | 95 | >30 | Stafford Hill Assisted Living | Plymouth County | 89 | 11-30 |
| Mill Hill Residence | Barnstable County | 79 | >30 | Standish Village at Lower Mills | Suffolk County | 108 | >30 |
| Nashoba Park | Middlesex County | 73 | >30 | Stone Hill at Andover | Essex County | 109 | 1-10 |
| Neville Place | Middlesex County | 73 | 1-10 | Stonebridge at Burlington | Middlesex County | 119 | 1-10 |
| New Horizons at Choate | Middlesex County | 40 | 11-30 | Sugar Hill | Berkshire County | 49 | 1-10 |
| New Horizons at Marlborough | Middlesex County | 200 | 11-30 | Sunny Acres - Legacy Care | Middlesex County | 12 | 11-30 |
| New Pond Village | Norfolk County | 34 | 11-30 | Sunrise at Gardner Park | Essex County | 62 | >30 |
| NewBridge on the Charles | Norfolk County | 94 | 11-30 | Sunrise of Arlington | Middlesex County | 95 | >30 |
| Notre Dame du Lac | Worcester County | 166 | >30 | Sunrise of Braintree | Norfolk County | 79 | 11-30 |
| Orchard Hill | Middlesex County | 80 | 11-30 | Sunrise of Burlington | Middlesex County | 126 | >30 |
| Orchard Valley of Wilbraham | Hampden County | 66 | 11-30 | Sunrise of Cohasset | Norfolk County | 79 | 11-30 |
| Pine Hill at Kimball Farms | Berkshire County | 74 | 11-30 | Sunrise of Leominster | Worcester County | 85 | 11-30 |
| Plymouth Crossings | Plymouth County | 70 | >30 | Sunrise of Lynnfield | Essex County | 94 | >30 |
| Prospect House | Suffolk County | 116 | >30 | Sunrise of Norwood | Norfolk County | 88 | 11-30 |
| Prosper at Fall River | Bristol County | 91 | 0 | Sunrise of Plymouth Beach | Plymouth County | 102 | 11-30 |
| Prosper at Monestary Heights | Hampden County | 120 | 0 | Sunrise of Wayland | Middlesex County | 74 | 11-30 |
| Providence House | Suffolk County | 139 | >30 | Sunrise of Weston | Middlesex County | 34 | 1-10 |
| Putnam Farm at Danvers | Essex County | 84 | >30 | Susan Bailis Assisted Living Community | Suffolk County | 136 | 11-30 |
| River Mills Assisted Living at Chicopee Falls | · | 109 | 1-10 | Swan Brook | Bristol County | 29 | 1-10 |



Massachusetts Department of Public Health COVID-19 Dashboard - COVID Cases in Assisted Living Residences (4/5)

Thursday, January 14, 2021 Cumulative data collected as of 1/13/2021 8:00am

| Facility | County Maximum Number of Confirmed Capacity Cases* | | Facility | County | Maximum Capacity | Number of Confirmed Cases* | |
|--|--|-----|----------|--------------------------------------|---------------------|----------------------------|-------|
| Tatnuck Park at Worcester | Worcester County | 83 | 11-30 | The Residence at Riverbend | Essex County | 83 | 1-10 |
| The Arbors at Amherst | Hampshire County | 86 | 11-30 | The Residence at Valley Farm | Middlesex County | 82 | 11-30 |
| The Arbors at Chicopee | Hampden County | 92 | 1-10 | The Residence at Vinnin Square | Essex County | 88 | 11-30 |
| The Arbors at Dracut | Middlesex County | 84 | 11-30 | The Residence at Watertown Square | Middlesex County | 95 | 1-10 |
| The Arbors at Greenfield | Franklin County | 76 | 1-10 | The Residences at Sherburne Commons | Nantucket County | 54 | 1-10 |
| The Arbors at Stoneham | Middlesex County | 89 | 11-30 | The Rubin Home Assisted Living | Essex County | 16 | 1-10 |
| The Arbors at Stoughton | Norfolk County | 91 | >30 | The Saab Residence | Middlesex County | 62 | 11-30 |
| The Arbors at Taunton | Bristol County | 87 | >30 | The Wellington at Springfield | Hampden County | 108 | 1-10 |
| The Arbors at Westfield | Hampden County | 90 | 11-30 | The Woodlands Inn at Edgewood | Essex County | 40 | 1-10 |
| The Assisted Living Residences at Hancock Park | Norfolk County | 42 | 0 | Thirwood Place | Barnstable County | 95 | 1-10 |
| The Branches of Framingham | Middlesex County | 104 | 1-10 | Traditions of Dedham | Norfolk County | 96 | 1-10 |
| The Branches of Marlboro | Middlesex County | 104 | 11-30 | Traditions of Wayland | Middlesex County | 81 | >30 |
| The Branches of North Attleboro | Bristol County | 104 | 11-30 | Victorian Health of Chatham | Barnstable County | 40 | 1-10 |
| The Cottages at Dartmouth Village | Bristol County | 94 | 11-30 | Village at Willow Crossings | Bristol County | 118 | >30 |
| The Elms at Briarwood | Worcester County | 34 | 1-10 | Visiting Nurse Assisted Living | Middlesex County | 97 | 1-10 |
| The Enclave of Franklin | Norfolk County | 96 | >30 | Waltham Crossings | Middlesex County | 112 | >30 |
| The Evergreens | Worcester County | 12 | 1-10 | Waterstone at Wellesley | Norfolk County | 52 | 11-30 |
| The Falls at Cordingly Dam | Middlesex County | 93 | >30 | Whaler's Cove | Bristol County | 130 | 1-10 |
| The Gables at Winchester | Middlesex County | 141 | 11-30 | Whitcomb House | Worcester County | 87 | 11-30 |
| The Gables of Fitchburg | Worcester County | 70 | 1-10 | White Oak Cottages | Norfolk County | 24 | 1-10 |
| The Inn at Silver Lake | Plymouth County | 93 | 11-30 | Whitney Place at Natick | Middlesex County | 106 | 11-30 |
| The Landing at Laurel Lake | Berkshire County | 80 | 11-30 | Whitney Place at Northborough | Worcester County | 83 | 11-30 |
| The Linden at Danvers | Essex County | 116 | 11-30 | Whitney Place at Northbridge | Worcester County | 30 | 1-10 |
| The Linden at Dedham | Norfolk County | 113 | 11-30 | Whitney Place at Sharon | Norfolk County | 91 | 11-30 |
| The Parc at Harbor View Senior Living | Suffolk County | 73 | 1-10 | Whitney Place at Westborough | Worcester County | 85 | 1-10 |
| The Reserve at East Longmeadow | Hampden County | 126 | 1-10 | Whitney Suites at Westborough | Worcester County | 43 | 1-10 |
| The Residence at Cedar Dell | Bristol County | 80 | >30 | Winchester Mount Vernon House | Middlesex County | 17 | 1-10 |
| The Residence at Five Corners | Bristol County | 90 | 11-30 | Windrose at Weymouth | Norfolk County | 53 | >30 |
| The Residence at Freeman Lake | Middlesex County | 85 | 11-30 | Windrose at Woburn | Middlesex County | 33 | 11-30 |
| The Residence at Melrose Station | Middlesex County | 92 | 11-30 | Windsor Place of Wilmington | Middlesex County | 101 | 11-30 |
| The Residence at Orchard Grove | Worcester County | 60 | 11-30 | Wingate Residences at Boylston Place | Norfolk County | 48 | 1-10 |
| The Residence at Pearl Street | Middlesex County | 89 | >30 | Wingate Residences at Haverhill | Essex County | 69 | 11-30 |
| The Residence at Penniman Hill | Plymouth County | 92 | 1-10 | Wingate Residences at Melbourne | Berkshire County | 124 | >30 |



Massachusetts Department of Public Health COVID-19 Dashboard - COVID Cases in Assisted Living Residences (5/5)

Thursday, January 14, 2021

Cumulative data collected as of 1/13/2021 8:00am

| Facility | County | Maximum Capacity | Number of Confirmed Cases* |
|---|-------------------|---------------------|----------------------------|
| A | | | |
| Wingate Residences at Needham | Norfolk County | 101 | >30 |
| Wingate Residences at Norton | Bristol County | 82 | 1-10 |
| Winter Valley Residences | Norfolk County | 17 | 1-10 |
| Wood Haven Senior Living | Middlesex County | 58 | 11-30 |
| Woodbridge Assisted Living at The Cottages of Southwick | Hampden County | 18 | 0 |
| Woodlands at Pleasant Bay | Barnstable County | 59 | 0 |
| Youville House Assisted Living Residence, Inc. | Middlesex County | 143 | 11-30 |
| Youville Place | Middlesex County | 101 | >30 |
| Zelma Lacey House | Suffolk County | 83 | 1-10 |



Massachusetts Department of Public Health COVID-19 Dashboard - Thursday, January 14, 2021

PPE Distribution by Recipient Type and Geography

Cumulative PPE distribution as of 1/12/2021 at 3:00pm

PPE Distribution Summary - By Entity Type

| Entity | N95s/KN95s | Masks | Gloves | Gowns | Ventilators |
|--|------------|------------|------------|---------|-------------|
| Community health center | 75,090 | 107,450 | 103,600 | 21,249 | 0 |
| EMS (Private) | 38,500 | 47,900 | 65,600 | 3,748 | 0 |
| Hospital | 261,020 | 251,400 | 447,600 | 62,026 | 721 |
| Local BOH | 17,725 | 62,700 | 108,000 | 2,736 | 0 |
| Local Municipalities (e.g. Fire, Police, Public EMS) | 1,703,153 | 492,396 | 1,759,531 | 167,737 | 0 |
| Nursing home/Senior living | 446,235 | 987,650 | 1,510,400 | 250,494 | 0 |
| Other (e.g. home and pediatric care) | 9,114,072 | 10,218,073 | 4,263,643 | 225,261 | 0 |
| Public safety (30-day supply) | 167,325 | 0 | 0 | 0 | 0 |
| State agency | 2,757,385 | 1,491,136 | 3,980,297 | 138,436 | 0 |
| Total distributions | 14,580,505 | 13,658,705 | 12,238,671 | 871,687 | 721 |

PPE Distribution Summary - By Region

| Central Massachusetts | 1,610,599 | 1,509,767 | 1,240,118 | 113,309 | 103 |
|----------------------------|------------|------------|------------|---------|-----|
| Metro Boston | 474,771 | 516,600 | 884,462 | 54,691 | 204 |
| Metro West | 2,964,515 | 2,207,332 | 1,789,266 | 215,711 | 148 |
| Northeastern Massachusetts | 1,934,526 | 1,730,113 | 988,294 | 76,350 | 117 |
| Southeastern Massachusetts | 1,854,425 | 2,007,885 | 2,021,072 | 173,069 | 84 |
| State agency | 4,146,642 | 3,963,391 | 4,542,030 | 125,648 | 0 |
| Western Massachusetts | 1,595,027 | 1,723,617 | 773,429 | 112,909 | 65 |
| Total distributions | 14,580,505 | 13,658,705 | 12,238,671 | 871,687 | 721 |

Note: Total distributions include those from DPH and MEMA. Those state agencies which are not linked to specific geographies are tagged as state agencies. The "other" category includes all entities that cannot be classified as one of the 8 entity types.



Massachusetts Department of Public Health COVID-19 Dashboard - Thursday, January 14, 2021 PPE Distribution by Recipient Type and Geography

Cumulative PPE distribution as of 1/12/2021 at 3:00pm

| Region | Entity | N95s/KN95s | Masks | Gloves | Gowns | Ventilators | Region | Entity | N95s/KN95s | Masks | Gloves | Gowns | Ventilators |
|---------------|--|------------|-----------|-----------|---------|-------------|---------------|--|------------|-----------|---------|---------|-------------|
| Central | Community health center | 10,900 | 30,350 | 16,800 | 3,198 | 0 | Northeastern | Community health center | 2,760 | 3,300 | 9,000 | 546 | 0 |
| Massachusetts | EMS (Private) | 3,800 | 3,300 | 5,000 | 1,100 | 0 | Massachusetts | EMS (Private) | 2,000 | 6,900 | 10,200 | 120 | 0 |
| | Hospital | 27,440 | 27,600 | 50,200 | 5,106 | 103 | | Hospital | 32,970 | 35,800 | 41,600 | 5,822 | 117 |
| | Local BOH | 2,060 | 9,000 | 18,000 | 490 | 0 | | Local BOH | 2,720 | 6,000 | 9,200 | 80 | 0 |
| | Local Municipalities (e.g. Fire, Police, | 289,260 | 58,434 | 270,678 | 30,904 | 0 | | Local Municipalities (e.g. Fire, Police, | 289,486 | 56,708 | 284,612 | 15,356 | 0 |
| | Public EMS) | | | | | | | Public EMS) | | | | | |
| | Nursing home/Senior living | 64,600 | 144,000 | 167,400 | 39,069 | 0 | | Nursing home/Senior living | 62,205 | 135,900 | 241,600 | 29,036 | 0 |
| | Other (e.g. home and pediatric care) | 1,196,089 | 1,232,783 | 711,640 | 32,642 | 0 | | Other (e.g. home and pediatric care) | 1,509,565 | 1,485,505 | 392,082 | 24,990 | 0 |
| | Public safety (30-day supply) | 14,450 | 0 | 0 | 0 | 0 | | Public safety (30-day supply) | 32,820 | 0 | 0 | 0 | 0 |
| | State agency | 2,000 | 4,300 | 400 | 800 | 0 | | State agency | 0 | 0 | 0 | 400 | 0 |
| | Total | 1,610,599 | 1,509,767 | 1,240,118 | 113,309 | 103 | | Total | 1,934,526 | 1,730,113 | 988,294 | 76,350 | 117 |
| Metro Boston | Community health center | 9,960 | 19,200 | 22,900 | 4,230 | 0 | Southeastern | Community health center | 12,110 | 17,400 | 12,400 | 735 | 0 |
| | EMS (Private) | 5,000 | 0 | 0 | 0 | 0 | Massachusetts | EMS (Private) | 3,860 | 6,600 | 12,000 | 186 | 0 |
| | Hospital | 39,110 | 45,500 | 90,900 | 9,580 | 204 | | Hospital | 61,240 | 44,800 | 71,300 | 12,240 | 84 |
| | Local BOH | 3,720 | 1,000 | 6,000 | 300 | 0 | | Local BOH | 4,500 | 17,600 | 55,600 | 1,406 | 0 |
| | Local Municipalities (e.g. Fire, Police, | 125,551 | 29,200 | 309,336 | 13,670 | 0 | | Local Municipalities (e.g. Fire, Police, | 198,782 | 138,055 | 446,600 | 42,087 | 0 |
| | Public EMS) | | | | | | | Public EMS) | | | | | |
| | Nursing home/Senior living | 25,890 | 82,950 | 74,700 | 10,666 | 0 | | Nursing home/Senior living | 105,085 | 216,850 | 400,400 | 48,316 | 0 |
| | Other (e.g. home and pediatric care) | 257,765 | 336,400 | 346,826 | 14,997 | 0 | | Other (e.g. home and pediatric care) | 1,424,818 | 1,555,780 | 968,772 | 63,259 | 0 |
| | Public safety (30-day supply) | 6,455 | 0 | 0 | 0 | 0 | | Public safety (30-day supply) | 37,800 | 0 | 0 | 0 | 0 |
| | State agency | 1,320 | 2,350 | 33,800 | 1,248 | 0 | | State agency | 6,230 | 10,800 | 54,000 | 4,840 | 0 |
| | Total | 474,771 | 516,600 | 884,462 | 54,691 | 204 | | Total | 1,854,425 | | | 173,069 | 84 |
| Metro West | Community health center | 31,160 | 18,350 | 21,500 | 10,314 | 0 | Western | Community health center | 8,200 | 18,850 | 21,000 | 2,226 | 0 |
| | EMS (Private) | 14,440 | 16,600 | 4,000 | 1,240 | 0 | Massachusetts | EMS (Private) | 9,400 | 14,500 | 34,400 | 1,102 | 0 |
| | Hospital | 63,420 | 33,400 | 193,600 | 19,274 | 148 | | Hospital | 36,840 | 64,300 | 0 | 10,004 | 65 |
| | Local BOH | 1,920 | 17,500 | 14,200 | 160 | 0 | | Local BOH | 2,805 | 11,600 | 5,000 | 300 | 0 |
| | Local Municipalities (e.g. Fire, Police, | 516,541 | 104,302 | 245,184 | 30,688 | 0 | | Local Municipalities (e.g. Fire, Police, | 283,533 | 105,697 | 203,121 | 35,032 | 0 |
| | Public EMS) | | | | | | | Public EMS) | | | | | |
| | Nursing home/Senior living | 127,030 | 225,200 | 430,100 | 77,495 | 0 | | Nursing home/Senior living | 61,425 | 182,750 | 196,200 | 45,912 | 0 |
| | Other (e.g. home and pediatric care) | 2,161,566 | 1,784,280 | 824,882 | 71,150 | 0 | | Other (e.g. home and pediatric care) | 1,159,029 | 1,321,420 | 309,308 | 17,983 | 0 |
| | Public safety (30-day supply) | 42,785 | 0 | 0 | 0 | 0 | | Public safety (30-day supply) | 33,015 | 0 | 0 | 0 | 0 |
| | State agency | 5,653 | 7,700 | 55,800 | 5,390 | 0 | | State agency | 780 | 4,500 | 4,400 | 350 | 0 |
| | Total | 2,964,515 | 2,207,332 | 1,789,266 | 215,711 | 148 | | Total | 1,595,027 | 1,723,617 | 773,429 | 112,909 | 65 |

Note: Total distributions include those from DPH and MEMA. Those state agencies which are not linked to specific geographies are tagged as state agencies. The "other" category includes all entities that cannot be classified as one of the 8 entity types.



Massachusetts Department of Public Health COVID-19 Dashboard - Thursday, January 14, 2021

PPE Distribution by Recipient Type and Geography

Cumulative PPE distribution as of 1/12/2021 at 3:00pm

| Region | Entity | N95s/KN95s | Masks | Gloves | Gowns | Ventilators |
|---------------|---|------------|------------|------------|---------|-------------|
| State agency | Community health center | 0 | 0 | 0 | 0 | 0 |
| | EMS (Private) | 0 | 0 | 0 | 0 | 0 |
| | Hospital | 0 | 0 | 0 | 0 | 0 |
| | Local BOH | 0 | 0 | 0 | 0 | 0 |
| | Local Municipalities (e.g. Fire, Police, Public EMS) | 0 | 0 | 0 | 0 | 0 |
| | Nursing home/Senior living | 0 | 0 | 0 | 0 | 0 |
| | Other (e.g. home and pediatric care) | 1,405,240 | 2,501,905 | 710,133 | 240 | 0 |
| | Public safety (30-day supply) | 0 | 0 | 0 | 0 | 0 |
| | State agency | 2,741,402 | 1,461,486 | 3,831,897 | 125,408 | 0 |
| | Total | 4,146,642 | 3,963,391 | 4,542,030 | 125,648 | 0 |
| Massachusetts | | | | | | |
| | Community health center | 75,090 | 107,450 | 103,600 | 21,249 | 0 |
| | EMS (Private) | 38,500 | 47,900 | 65,600 | 3,748 | 0 |
| | Hospital | 261,020 | 251,400 | 447,600 | 62,026 | 721 |
| | Local BOH | 17,725 | 62,700 | 108,000 | 2,736 | 0 |
| | Local Municipalities (e.g. Fire, Police, Public EMS) | 1,703,153 | 492,396 | 1,759,531 | 167,737 | 0 |
| | Nursing home/Senior living | 446,235 | 987,650 | 1,510,400 | 250,494 | 0 |
| | Other (e.g. home and pediatric care) | 9,114,072 | 10,218,073 | 4,263,643 | 225,261 | 0 |
| | Public safety (30-day supply) | 167,325 | 0 | 0 | 0 | 0 |
| | State agency | 2,757,385 | 1,491,136 | 3,980,297 | 138,436 | 0 |
| | Total | 14,580,505 | 13,658,705 | 12,238,671 | 871,687 | 721 |