

Massachusetts Department of Public Health COVID-19 Dashboard -Wednesday, September 02, 2020 Weekly COVID-19 Public Health Report

> The Weekly COVID-19 Public Health Report includes enhanced, more granular information to be updated on a weekly, or biweekly basis, including town-by-town case and testing information, cases and deaths in Long Term Care Facilities, updates on nursing facility audit results, and more.





Massachusetts Department of Public Health COVID-19 Dashboard -Wednesday, September 02, 2020 Table of Contents

| Count and Rate of Confirmed COVID-19 Cases and Tests Performed in MA by City/Town |
|---|
| Count and Rate of Confirmed COVID-19 Cases and Tests Performed in MA by County |
| Map of Average Daily Incidence Rate (per 100,000, PCR only) for COVID-19 in MA by City/Town Over Last Two WeeksPage 24 |
| Map of Average Daily Testing Rate (per 100,000, PCR only) for COVID-19 in MA by City/Town Over Last Two WeeksPage 25 |
| Map of Percent Positivity (PCR only) among Tests Performed for COVID-19 in MA by City/Town Over Last Two WeeksPage 26 |
| Map of Rate (per 100,000) of New Confirmed COVID-19 Cases in Past 7 Days by Emergency Medical Services (EMS) RegionPage 27 |
| Massachusetts Residents Quarantined due to COVID-19Page 28 |
| Massachusetts Residents Isolated due to COVID-19Page 29 |
| MA Contact Tracing: Total Cases and Contacts and Percentage Outreach CompletedPage 30 |
| MA Contact Tracing: Case and Contact Outreach OutcomesPage 31 Cases and Case Rate by Age Group for Last Two WeeksPage 32 Cases and Case Rate by Sex for Last Two WeeksPage 33 |
| Cases and Case Rate by Age Group for Last Two WeeksPage 32 |
| Cases and Case Rate by Sex for Last Two WeeksPage 33 |
| Hospitalizations & Hospitalization Rate by Age Group for Last Two WeeksPage 34 |
| Deaths and Death Rate by Age Group for Last Two WeeksPage 35 |
| Deaths and Death Rate by County for Last Two WeeksPage 36 |
| COVID Cases and Facility-Reported Deaths in Long Term Care FacilitiesPage 37 |
| Long-Term Care Staff Surveillance TestingPage 45 |
| CMS Infection Control Surveys Conducted at Nursing HomesPage 65 |
| CMS Infection Control Surveys Conducted at Nursing HomesPage 65 COVID Cases in Assisted Living ResidencesPage 76 |
| PPE Distribution by Recipient Type and GeographyPage 81 |



Count and Rate of Confirmed COVID-19 Cases and Tests Performed in MA by City/Town, January 1, 2020 – September 2, 2020

| City/Town | Total Case Count | Case Count (Last 14 Days) | Average Daily Incidence Rate per 100,000 (Last 14 days) ¹ | Relative Change in Case Counts ² | Total Tests | Total Tests (Last 14 days) | Total Positive Tests (Last 14 days) | Percent Positivity (Last 14 days) | Change in Percent Positivity ³ |
|------------|---------------------|---------------------------------|---|---|----------------|-------------------------------|--|---|---|
| Abington | 267 | 15 | 6.0 | Higher | 4547 | 670 | 16 | 2.39% | Higher |
| Acton | 192 | 11 | 3.3 | Lower | 6768 | 1229 | 13 | 1.06% | No Change |
| Acushnet | 108 | <5 | 1.4 | Lower | 2388 | 338 | 2 | 0.59% | Lower |
| Adams | 40 | <5 | 3.5 | Higher | 1748 | 347 | 4 | 1.15% | Higher |
| Agawam | 535 | 17 | 4.2 | Higher | 10395 | 1489 | 26 | 1.75% | Higher |
| Alford | <5 | 0 | 0 | No Change | 56 | 10 | 0 | 0% | No Change |
| Amesbury | 198 | <5 | 0.4 | Higher | 4696 | 602 | 1 | 0.17% | Higher |
| Amherst | 139 | 20 | 3.5 | Higher | 23073 | 15202 | 21 | 0.14% | No Change |
| Andover | 354 | 9 | 1.8 | Higher | 11368 | 1860 | 10 | 0.54% | No Change |
| Aquinnah | <5 | 0 | 0 | No Change | 154 | 12 | 0 | 0% | No Change |
| Arlington | 337 | 10 | 1.6 | Higher | 13725 | 2601 | 13 | 0.50% | Higher |
| Ashburnham | 35 | 0 | 0 | No Change | 1767 | 255 | 0 | 0% | No Change |
| Ashby | 18 | <5 | 4.1 | Lower | 694 | 117 | 3 | 2.56% | Lower |
| Ashfield | <5 | 0 | 0 | No Change | 366 | 84 | 0 | 0% | No Change |
| Ashland | 284 | 15 | 5.5 | Higher | 5565 | 920 | 17 | 1.85% | Higher |
| Athol | 81 | <5 | 0.6 | Lower | 3846 | 572 | 2 | 0.35% | Lower |
| Attleboro | 744 | 26 | 4.0 | Higher | 11119 | 1615 | 28 | 1.73% | Higher |
| Auburn | 245 | 6 | 2.6 | Lower | 4939 | 781 | 8 | 1.02% | Lower |



Count and Rate of Confirmed COVID-19 Cases and Tests Performed in MA by City/Town, January 1, 2020 – September 2, 2020

| City/Town | Total Case Count | Case Count (Last 14 Days) | Average Daily Incidence Rate per 100,000 (Last 14 days) ¹ | Relative Change in Case Counts ² | Total Tests | Total Tests (Last 14 days) | Total Positive Tests (Last 14 days) | Percent Positivity (Last 14 days) | Change in Percent Positivity ³ |
|-------------|---------------------|---------------------------------|---|---|----------------|-------------------------------|--|---|---|
| Avon | 82 | 0 | 0 | Lower | 1367 | 182 | 0 | 0% | Lower |
| Ayer | 149 | <5 | 0.9 | Lower | 4828 | 510 | 1 | 0.20% | Lower |
| Barnstable | 439 | 28 | 4.5 | Higher | 11750 | 1522 | 31 | 2.04% | Higher |
| Barre | 63 | <5 | 1.3 | Higher | 1391 | 206 | 1 | 0.49% | Higher |
| Becket | 16 | 0 | 0 | No Change | 384 | 42 | 0 | 0% | No Change |
| Bedford | 258 | <5 | 1.4 | Higher | 8772 | 683 | 4 | 0.59% | No Change |
| Belchertown | 131 | <5 | 1.3 | Lower | 4258 | 1063 | 3 | 0.28% | Lower |
| Bellingham | 157 | <5 | 1.2 | Lower | 4068 | 626 | 4 | 0.64% | Lower |
| Belmont | 254 | 5 | 1.3 | Lower | 7726 | 1537 | 5 | 0.33% | Lower |
| Berkley | 82 | <5 | 4.2 | No Change | 1721 | 274 | 5 | 1.82% | Lower |
| Berlin | 22 | 0 | 0 | Lower | 893 | 111 | 0 | 0% | Lower |
| Bernardston | 8 | <5 | 3.4 | No Change | 557 | 122 | 1 | 0.82% | Lower |
| Beverly | 677 | 18 | 3.1 | Higher | 15902 | 4829 | 25 | 0.52% | Lower |
| Billerica | 619 | 17 | 2.8 | Higher | 11951 | 1661 | 18 | 1.08% | Higher |
| Blackstone | 68 | 5 | 3.9 | Higher | 2129 | 343 | 7 | 2.04% | Higher |
| Blandford | <5 | <5 | 5.9 | No Change | 198 | 44 | 2 | 4.55% | Higher |
| Bolton | 12 | 0 | 0 | No Change | 1481 | 299 | 0 | 0% | No Change |
| Boston | 16396 | 716 | 7.4 | Higher | 289627 | 60883 | 882 | 1.45% | Lower |



Count and Rate of Confirmed COVID-19 Cases and Tests Performed in MA by City/Town, January 1, 2020 – September 2, 2020

| City/Town | Total Case Count | Case Count (Last 14 Days) | Average Daily Incidence Rate per 100,000 (Last 14 days) ¹ | Relative Change in Case Counts ² | Total Tests | Total Tests (Last 14 days) | Total Positive Tests (Last 14 days) | Percent Positivity (Last 14 days) | Change in Percent Positivity ³ |
|-------------|---------------------|---------------------------------|---|---|----------------|-------------------------------|--|---|---|
| Bourne | 171 | <5 | 0.7 | Lower | 5756 | 911 | 2 | 0.22% | Lower |
| Boxborough | 28 | 0 | 0 | No Change | 1370 | 237 | 0 | 0% | No Change |
| Boxford | 53 | <5 | 3.7 | Higher | 2175 | 420 | 6 | 1.43% | Higher |
| Boylston | 24 | 0 | 0 | Lower | 1283 | 239 | 0 | 0% | Lower |
| Braintree | 859 | 16 | 2.9 | Higher | 12510 | 1831 | 18 | 0.98% | No Change |
| Brewster | 115 | 0 | 0 | No Change | 2796 | 356 | 0 | 0% | No Change |
| Bridgewater | 384 | 15 | 3.8 | Higher | 9932 | 2073 | 17 | 0.82% | Lower |
| Brimfield | 10 | <5 | 1.9 | Higher | 827 | 162 | 1 | 0.62% | Higher |
| Brockton | 4632 | 96 | 7.0 | Lower | 38694 | 4584 | 130 | 2.84% | Lower |
| Brookfield | 26 | 0 | 0 | Lower | 988 | 217 | 2 | 0.92% | Lower |
| Brookline | 451 | 19 | 2.1 | Higher | 18032 | 3636 | 22 | 0.61% | Higher |
| Buckland | 8 | 0 | 0 | No Change | 73 | 11 | 0 | 0% | No Change |
| Burlington | 284 | 5 | 1.3 | Higher | 7071 | 1083 | 6 | 0.55% | Higher |
| Cambridge | 1096 | 26 | 1.6 | Lower | 62607 | 17402 | 31 | 0.18% | Lower |
| Canton | 341 | 11 | 3.4 | Lower | 8521 | 1432 | 20 | 1.40% | Lower |
| Carlisle | 21 | 0 | 0 | Lower | 1301 | 224 | 0 | 0% | Lower |
| Carver | 69 | <5 | 2.3 | Higher | 2720 | 350 | 4 | 1.14% | Higher |
| Charlemont | <5 | 0 | 0 | No Change | 330 | 62 | 0 | 0% | No Change |



Count and Rate of Confirmed COVID-19 Cases and Tests Performed in MA by City/Town, January 1, 2020 – September 2, 2020

| City/Town | Total Case Count | Case Count (Last 14 Days) | Average Daily Incidence Rate per 100,000 (Last 14 days) ¹ | Relative Change in Case Counts ² | Total Tests | Total Tests (Last 14 days) | Total Positive Tests (Last 14 days) | Percent Positivity (Last 14 days) | Change in Percent Positivity ³ |
|--------------|---------------------|---------------------------------|---|---|----------------|-------------------------------|--|---|---|
| Charlton | 110 | <5 | 1.5 | Lower | 4331 | 772 | 5 | 0.65% | Lower |
| Chatham | 26 | <5 | 4.9 | Higher | 1608 | 171 | 4 | 2.34% | Higher |
| Chelmsford | 379 | 14 | 2.8 | Higher | 11628 | 1609 | 14 | 0.87% | No Change |
| Chelsea | 3388 | 155 | 29.4 | Lower | 23407 | 3061 | 180 | 5.88% | Lower |
| Cheshire | <5 | 0 | 0 | No Change | 739 | 140 | 0 | 0% | No Change |
| Chester | <5 | 0 | 0 | No Change | 231 | 37 | 0 | 0% | No Change |
| Chesterfield | 5 | 0 | 0 | Lower | 231 | 50 | 0 | 0% | Lower |
| Chicopee | 594 | 23 | 2.9 | Lower | 15033 | 2484 | 30 | 1.21% | Lower |
| Chilmark | <5 | 0 | 0 | No Change | 1118 | 151 | 0 | 0% | No Change |
| Clarksburg | 9 | <5 | 4.2 | Higher | 299 | 55 | 1 | 1.82% | Higher |
| Clinton | 283 | 13 | 6.6 | No Change | 4595 | 600 | 13 | 2.17% | No Change |
| Cohasset | 31 | <5 | 1.9 | Higher | 1746 | 365 | 2 | 0.55% | Higher |
| Colrain | <5 | 0 | 0 | No Change | 345 | 64 | 0 | 0% | No Change |
| Concord | 192 | <5 | 1.1 | Lower | 7718 | 1145 | 4 | 0.35% | No Change |
| Conway | <5 | 0 | 0 | No Change | 511 | 111 | 0 | 0% | No Change |
| Cummington | <5 | 0 | 0 | No Change | 231 | 44 | 0 | 0% | No Change |
| Dalton | 19 | <5 | 1.1 | No Change | 1619 | 231 | 1 | 0.43% | No Change |
| Danvers | 774 | 7 | 1.8 | Lower | 11467 | 1432 | 10 | 0.70% | Lower |



Count and Rate of Confirmed COVID-19 Cases and Tests Performed in MA by City/Town, January 1, 2020 – September 2, 2020

| City/Town | Total Case Count | Case Count (Last 14 Days) | Average Daily Incidence Rate per 100,000 (Last 14 days) ¹ | Relative Change in Case Counts ² | Total Tests | Total Tests (Last 14 days) | Total Positive Tests (Last 14 days) | Percent Positivity (Last 14 days) | Change in Percent Positivity ³ |
|------------------|---------------------|---------------------------------|---|---|----------------|-------------------------------|--|---|---|
| Dartmouth | 437 | 11 | 2.1 | Lower | 9899 | 1370 | 12 | 0.88% | Lower |
| Dedham | 459 | 16 | 4.2 | Lower | 8965 | 1350 | 16 | 1.19% | Lower |
| Deerfield | 17 | <5 | 1.3 | Lower | 1854 | 615 | 1 | 0.16% | Lower |
| Dennis | 101 | 0 | 0 | Lower | 3261 | 332 | 0 | 0% | Lower |
| Dighton | 71 | <5 | 0.9 | No Change | 1770 | 307 | 1 | 0.33% | No Change |
| Douglas | 54 | <5 | 3.0 | Higher | 1947 | 375 | 4 | 1.07% | Higher |
| Dover | 22 | 0 | 0 | No Change | 1542 | 337 | 0 | 0% | No Change |
| Dracut | 504 | 5 | 1.1 | Lower | 10953 | 1364 | 5 | 0.37% | Lower |
| Dudley | 104 | <5 | 1.2 | Higher | 4686 | 2190 | 3 | 0.14% | No Change |
| Dunstable | 10 | 0 | 0 | No Change | 685 | 118 | 0 | 0% | No Change |
| Duxbury | 124 | <5 | 0.9 | No Change | 4663 | 762 | 2 | 0.26% | No Change |
| East Bridgewater | 197 | <5 | 1.0 | Lower | 3525 | 452 | 2 | 0.44% | Lower |
| East Brookfield | 13 | 0 | 0 | No Change | 511 | 84 | 0 | 0% | No Change |
| East | | | | | | | | | |
| Longmeadow | 293 | <5 | 1.3 | Higher | 5003 | 914 | 5 | 0.55% | Higher |
| Eastham | 14 | 0 | 0 | No Change | 1063 | 137 | 0 | 0% | No Change |
| Easthampton | 122 | 13 | 5.7 | Higher | 6328 | 2303 | 19 | 0.83% | Lower |
| Easton | 324 | 14 | 4.2 | Lower | 11099 | 3889 | 18 | 0.46% | Lower |



Count and Rate of Confirmed COVID-19 Cases and Tests Performed in MA by City/Town, January 1, 2020 – September 2, 2020

| City/Town | Total Case Count | Case Count (Last 14 Days) | Average Daily Incidence Rate per 100,000 (Last 14 days) ¹ | Relative Change in Case Counts ² | Total Tests | Total Tests (Last 14 days) | Total Positive Tests (Last 14 days) | Percent Positivity (Last 14 days) | Change in Percent Positivity ³ |
|------------|---------------------|---------------------------------|---|---|----------------|-------------------------------|--|---|---|
| Edgartown | 11 | <5 | 3.5 | Higher | 2933 | 444 | 2 | 0.45% | Higher |
| Egremont | 7 | 0 | 0 | No Change | 225 | 52 | 0 | 0% | No Change |
| Erving | 6 | 0 | 0 | No Change | 436 | 109 | 0 | 0% | No Change |
| Essex | 24 | 0 | 0 | No Change | 845 | 140 | 0 | 0% | No Change |
| Everett | 2083 | 108 | 15.9 | Higher | 19453 | 2433 | 120 | 4.93% | Higher |
| Fairhaven | 257 | <5 | 1.3 | Lower | 5314 | 556 | 3 | 0.54% | Lower |
| Fall River | 1947 | 64 | 5.1 | Higher | 32926 | 4082 | 75 | 1.84% | Higher |
| Falmouth | 246 | <5 | 0.9 | Higher | 10819 | 1435 | 5 | 0.35% | No Change |
| Fitchburg | 860 | 14 | 2.4 | Lower | 13889 | 1723 | 19 | 1.10% | Lower |
| Florida | <5 | 0 | 0 | No Change | 113 | 19 | 0 | 0% | No Change |
| Foxborough | 151 | 13 | 5.1 | Higher | 8883 | 2270 | 17 | 0.75% | No Change |
| Framingham | 2024 | 114 | 10.9 | Higher | 23655 | 3523 | 122 | 3.46% | Higher |
| Franklin | 169 | 9 | 1.9 | Higher | 7902 | 1432 | 9 | 0.63% | No Change |
| Freetown | 117 | 5 | 3.9 | Higher | 2067 | 285 | 5 | 1.75% | Higher |
| Gardner | 207 | <5 | 0.4 | Lower | 8813 | 1056 | 2 | 0.19% | Lower |
| Georgetown | 71 | 0 | 0 | No Change | 2203 | 398 | 3 | 0.75% | No Change |
| Gill | <5 | 0 | 0 | No Change | 708 | 386 | 0 | 0% | No Change |
| Gloucester | 287 | 7 | 1.7 | No Change | 7347 | 952 | 7 | 0.74% | No Change |



Count and Rate of Confirmed COVID-19 Cases and Tests Performed in MA by City/Town, January 1, 2020 – September 2, 2020

| City/Town | Total Case Count | Case Count (Last 14 Days) | Average Daily Incidence Rate per 100,000 (Last 14 days) ¹ | Relative Change in Case Counts ² | Total Tests | Total Tests (Last 14 days) | Total Positive Tests (Last 14 days) | Percent Positivity (Last 14 days) | Change in Percent Positivity ³ |
|-------------------------|---------------------|---------------------------------|---|---|----------------|-------------------------------|--|---|---|
| Goshen | 5 | 0 | 0 | No Change | 124 | 28 | 0 | 0% | No Change |
| Gosnold | 5 | 0 | 0 | No Change | 108 | 4 | 0 | 0% | No Change |
| Grafton | 112 | 6 | 2.1 | No Change | 5054 | 1154 | 6 | 0.52% | Lower |
| Granby | 44 | <5 | 2.3 | No Change | 1572 | 383 | 3 | 0.78% | Higher |
| Granville | 12 | 0 | 0 | No Change | 376 | 65 | 0 | 0% | No Change |
| Great Barrington | 79 | <5 | 2.1 | Lower | 4169 | 1567 | 2 | 0.13% | Lower |
| Greenfield | 225 | 7 | 2.9 | Higher | 5904 | 1000 | 7 | 0.70% | Higher |
| Groton | 45 | <5 | 0.6 | No Change | 3002 | 525 | 1 | 0.19% | No Change |
| Groveland | 43 | <5 | 1.0 | No Change | 1674 | 289 | 1 | 0.35% | No Change |
| Hadley | 50 | 5 | 6.2 | Higher | 3227 | 823 | 6 | 0.73% | No Change |
| Halifax | 59 | 0 | 0 | No Change | 1804 | 234 | 0 | 0% | No Change |
| Hamilton | 46 | <5 | 1.9 | Lower | 2028 | 346 | 2 | 0.58% | Lower |
| Hampden | 101 | 0 | 0 | Lower | 1396 | 231 | 2 | 0.87% | Lower |
| Hancock | <5 | 0 | 0 | No Change | 62 | 10 | 0 | 0% | No Change |
| Hanover | 83 | <5 | 1.5 | Lower | 3128 | 516 | 4 | 0.78% | Lower |
| Hanson | 120 | <5 | 0.7 | Lower | 2578 | 375 | 3 | 0.80% | Lower |
| Hardwick | 10 | 0 | 0 | No Change | 505 | 89 | 0 | 0% | No Change |
| Harvard | 18 | 0 | 0 | No Change | 1511 | 289 | 0 | 0% | No Change |



Count and Rate of Confirmed COVID-19 Cases and Tests Performed in MA by City/Town, January 1, 2020 – September 2, 2020

| City/Town | Total Case Count | Case Count (Last 14 Days) | Average Daily Incidence Rate per 100,000 (Last 14 days) ¹ | Relative Change in Case Counts ² | Total Tests | Total Tests (Last 14 days) | Total Positive Tests (Last 14 days) | Percent Positivity (Last 14 days) | Change in Percent Positivity ³ |
|-------------|---------------------|---------------------------------|---|---|----------------|-------------------------------|--|---|---|
| Harwich | 145 | <5 | 1.1 | Higher | 3755 | 345 | 2 | 0.58% | Higher |
| Hatfield | 21 | <5 | 4.4 | No Change | 941 | 202 | 2 | 0.99% | Lower |
| Haverhill | 1361 | 43 | 4.7 | Higher | 21491 | 2800 | 46 | 1.64% | Higher |
| Hawley | 0 | 0 | 0 | No Change | 35 | 5 | 0 | 0% | No Change |
| Heath | 0 | 0 | 0 | No Change | 91 | 27 | 0 | 0% | No Change |
| Hingham | 298 | <5 | 0.9 | Lower | 6881 | 1081 | 4 | 0.37% | Lower |
| Hinsdale | 5 | 0 | 0 | No Change | 560 | 89 | 0 | 0% | No Change |
| Holbrook | 214 | 8 | 5.1 | Higher | 3174 | 409 | 8 | 1.96% | Higher |
| Holden | 148 | 13 | 4.9 | Higher | 6251 | 1185 | 13 | 1.10% | Higher |
| Holland | 12 | <5 | 2.8 | No Change | 565 | 126 | 2 | 1.59% | Higher |
| Holliston | 75 | 11 | 5.7 | Higher | 3916 | 798 | 12 | 1.50% | Higher |
| Holyoke | 1075 | 26 | 4.5 | Lower | 17121 | 2445 | 32 | 1.31% | Lower |
| Hopedale | 51 | <5 | 2.5 | Higher | 1942 | 262 | 2 | 0.76% | Higher |
| Hopkinton | 141 | 5 | 2.2 | No Change | 4928 | 913 | 5 | 0.55% | No Change |
| Hubbardston | 8 | 0 | 0 | No Change | 1059 | 180 | 0 | 0% | No Change |
| Hudson | 229 | 19 | 6.5 | Higher | 5615 | 879 | 21 | 2.39% | Higher |
| Hull | 67 | <5 | 2.2 | Higher | 2367 | 369 | 6 | 1.63% | Higher |
| Huntington | 16 | <5 | 3.2 | No Change | 569 | 100 | 1 | 1.00% | Lower |



Count and Rate of Confirmed COVID-19 Cases and Tests Performed in MA by City/Town, January 1, 2020 – September 2, 2020

| City/Town | Total Case Count | Case Count (Last 14 Days) | Average Daily Incidence Rate per 100,000 (Last 14 days) ¹ | Relative Change in Case Counts ² | Total Tests | Total Tests (Last 14 days) | Total Positive Tests (Last 14 days) | Percent Positivity (Last 14 days) | Change in Percent Positivity ³ |
|--------------|---------------------|---------------------------------|---|---|----------------|-------------------------------|--|---|---|
| Ipswich | 85 | <5 | 2.1 | No Change | 3924 | 577 | 4 | 0.69% | No Change |
| Kingston | 150 | 5 | 2.6 | Higher | 3925 | 522 | 7 | 1.34% | Higher |
| Lakeville | 71 | 5 | 3.2 | Lower | 2544 | 438 | 6 | 1.37% | Lower |
| Lancaster | 109 | 0 | 0 | No Change | 2296 | 344 | 0 | 0% | No Change |
| Lanesborough | 8 | 0 | 0 | No Change | 664 | 133 | 0 | 0% | No Change |
| Lawrence | 4151 | 184 | 14.9 | Higher | 38301 | 4489 | 207 | 4.61% | Higher |
| Lee | 22 | 0 | 0 | No Change | 1542 | 243 | 0 | 0% | No Change |
| Leicester | 171 | <5 | 1.9 | Lower | 3580 | 655 | 4 | 0.61% | Lower |
| Lenox | 19 | <5 | 2.9 | Higher | 1950 | 265 | 2 | 0.75% | Higher |
| Leominster | 753 | 9 | 1.6 | No Change | 14372 | 1821 | 13 | 0.71% | No Change |
| Leverett | <5 | 0 | 0 | Lower | 633 | 207 | 0 | 0% | Lower |
| Lexington | 343 | <5 | 0.8 | Higher | 8444 | 1496 | 5 | 0.33% | Higher |
| Leyden | 0 | 0 | 0 | No Change | 35 | 7 | 0 | 0% | No Change |
| Lincoln | 47 | <5 | 0.8 | Lower | 2185 | 336 | 1 | 0.30% | Lower |
| Littleton | 107 | <5 | 0.7 | Higher | 2997 | 539 | 1 | 0.19% | Higher |
| Longmeadow | 249 | <5 | 1.4 | Higher | 5080 | 967 | 6 | 0.62% | Higher |
| Lowell | 3157 | 69 | 4.2 | Higher | 44895 | 5320 | 80 | 1.50% | Higher |
| Ludlow | 153 | 10 | 3.4 | Higher | 5425 | 907 | 13 | 1.43% | Higher |



Count and Rate of Confirmed COVID-19 Cases and Tests Performed in MA by City/Town, January 1, 2020 – September 2, 2020

| City/Town | Total Case Count | Case Count (Last 14 Days) | Average Daily Incidence Rate per 100,000 (Last 14 days) ¹ | Relative Change in Case Counts ² | Total Tests | Total Tests (Last 14 days) | Total Positive Tests (Last 14 days) | Percent Positivity (Last 14 days) | Change in Percent Positivity ³ |
|--------------|---------------------|---------------------------------|---|---|----------------|-------------------------------|--|---|---|
| Lunenburg | 73 | <5 | 0.7 | No Change | 2879 | 455 | 1 | 0.22% | No Change |
| Lynn | 4507 | 171 | 12.1 | Lower | 42047 | 5185 | 259 | 5.00% | Lower |
| Lynnfield | 115 | 7 | 4.3 | Higher | 3754 | 702 | 7 | 1.00% | Higher |
| Malden | 1415 | 52 | 5.5 | Higher | 21349 | 3447 | 68 | 1.97% | Higher |
| Manchester | 21 | 0 | 0 | No Change | 1211 | 210 | 0 | 0% | No Change |
| Mansfield | 201 | 7 | 2.1 | Lower | 5839 | 1108 | 7 | 0.63% | Lower |
| Marblehead | 263 | <5 | 1.5 | Lower | 6629 | 1025 | 4 | 0.39% | Lower |
| Marion | 18 | <5 | 1.5 | Higher | 2780 | 833 | 1 | 0.12% | Higher |
| Marlborough | 1117 | 34 | 5.6 | Higher | 15517 | 1848 | 35 | 1.89% | No Change |
| Marshfield | 185 | 5 | 1.4 | Higher | 6295 | 984 | 5 | 0.51% | No Change |
| Mashpee | 78 | <5 | 0.5 | No Change | 4487 | 486 | 1 | 0.21% | Lower |
| Mattapoisett | 45 | <5 | 1.2 | Lower | 1519 | 257 | 1 | 0.39% | Lower |
| Maynard | 88 | 6 | 4.1 | Higher | 3226 | 500 | 6 | 1.20% | Higher |
| Medfield | 41 | 0 | 0 | Lower | 3273 | 702 | 0 | 0% | Lower |
| Medford | 1161 | 36 | 4.2 | Higher | 25243 | 6099 | 46 | 0.75% | No Change |
| Medway | 131 | 6 | 3.3 | Higher | 3479 | 671 | 6 | 0.89% | No Change |
| Melrose | 298 | 5 | 1.2 | No Change | 10795 | 1815 | 9 | 0.50% | No Change |
| Mendon | 33 | 0 | 0 | No Change | 1461 | 294 | 0 | 0% | No Change |



Count and Rate of Confirmed COVID-19 Cases and Tests Performed in MA by City/Town, January 1, 2020 – September 2, 2020

| City/Town | Total Case Count | Case Count (Last 14 Days) | Average Daily Incidence Rate per 100,000 (Last 14 days) ¹ | Relative Change in Case Counts ² | Total Tests | Total Tests (Last 14 days) | Total Positive Tests (Last 14 days) | Percent Positivity (Last 14 days) | Change in Percent Positivity ³ |
|---------------|---------------------|---------------------------------|---|---|----------------|-------------------------------|--|---|---|
| Merrimac | 37 | <5 | 1.1 | Higher | 1657 | 282 | 1 | 0.35% | Higher |
| Methuen | 1169 | 39 | 5.2 | Lower | 17363 | 2394 | 48 | 2.01% | Lower |
| Middleborough | 305 | 12 | 3.2 | Higher | 6767 | 866 | 13 | 1.50% | Higher |
| Middlefield | 0 | 0 | 0 | No Change | 40 | 9 | 0 | 0% | No Change |
| Middleton | 181 | <5 | 0.7 | No Change | 2726 | 390 | 1 | 0.26% | Lower |
| Milford | 713 | 19 | 4.6 | Lower | 10186 | 1421 | 21 | 1.48% | Lower |
| Millbury | 231 | <5 | 1.0 | No Change | 3855 | 560 | 2 | 0.36% | Lower |
| Millis | 55 | <5 | 1.8 | No Change | 2077 | 364 | 2 | 0.55% | No Change |
| Millville | 25 | 0 | 0 | No Change | 670 | 96 | 0 | 0% | No Change |
| Milton | 349 | 10 | 2.5 | Lower | 11642 | 3696 | 13 | 0.35% | Lower |
| Monroe | <5 | 0 | 0 | No Change | 18 | 2 | 0 | 0% | No Change |
| Monson | 48 | <5 | 1.7 | Higher | 1831 | 337 | 2 | 0.59% | Higher |
| Montague | 29 | 0 | 0 | No Change | 2273 | 413 | 0 | 0% | No Change |
| Monterey | <5 | 0 | 0 | No Change | 231 | 46 | 0 | 0% | No Change |
| Montgomery | 7 | <5 | 32.3 | Higher | 67 | 16 | 4 | 25.00% | Higher |
| Mount | | | | | | | | | |
| Washington | 0 | 0 | 0 | No Change | 9 | 3 | 0 | 0% | No Change |
| Nahant | 47 | <5 | 6.5 | Higher | 1126 | 163 | 3 | 1.84% | Higher |



Count and Rate of Confirmed COVID-19 Cases and Tests Performed in MA by City/Town, January 1, 2020 – September 2, 2020

| City/Town | Total Case Count | Case Count (Last 14 Days) | Average Daily Incidence Rate per 100,000 (Last 14 days) ¹ | Relative Change in Case Counts ² | Total Tests | Total Tests (Last 14 days) | Total Positive Tests (Last 14 days) | Percent Positivity (Last 14 days) | Change in Percent Positivity ³ |
|------------------|---------------------|---------------------------------|---|---|----------------|-------------------------------|--|---|---|
| Nantucket | 42 | 7 | 4.4 | Higher | 3940 | 660 | 9 | 1.36% | Higher |
| Natick | 460 | 9 | 1.8 | Lower | 10679 | 2169 | 10 | 0.46% | No Change |
| Needham | 374 | <5 | 1.0 | Lower | 10114 | 2080 | 7 | 0.34% | Lower |
| New Ashford | 0 | 0 | 0 | No Change | 39 | 15 | 0 | 0% | No Change |
| New Bedford | 2415 | 75 | 5.4 | Higher | 32406 | 3532 | 99 | 2.80% | Higher |
| New Braintree | <5 | 0 | 0 | No Change | 198 | 42 | 0 | 0% | No Change |
| New | | | | | | | | | |
| Marlborough | 9 | 0 | 0 | Lower | 233 | 52 | 0 | 0% | Lower |
| New Salem | <5 | 0 | 0 | No Change | 259 | 48 | 0 | 0% | No Change |
| Newbury | 20 | <5 | 4.3 | Higher | 1762 | 321 | 4 | 1.25% | Higher |
| Newburyport | 124 | 5 | 2.0 | No Change | 6325 | 892 | 5 | 0.56% | No Change |
| Newton | 896 | 35 | 2.7 | Lower | 40215 | 13929 | 39 | 0.28% | Lower |
| Norfolk | 40 | <5 | 1.2 | Higher | 4030 | 467 | 2 | 0.43% | Higher |
| North Adams | 56 | 5 | 2.7 | Higher | 3188 | 855 | 6 | 0.70% | Higher |
| North Andover | 389 | 11 | 2.6 | Higher | 15695 | 5902 | 11 | 0.19% | No Change |
| North | | | | | | | | | |
| Attleborough | 310 | 14 | 3.3 | Lower | 6255 | 1041 | 18 | 1.73% | Lower |
| North Brookfield | 24 | <5 | 1.5 | No Change | 1167 | 215 | 1 | 0.47% | No Change |



Count and Rate of Confirmed COVID-19 Cases and Tests Performed in MA by City/Town, January 1, 2020 – September 2, 2020

| City/Town | Total Case Count | Case Count (Last 14 Days) | Average Daily Incidence Rate per 100,000 (Last 14 days) ¹ | Relative Change in Case Counts ² | Total Tests | Total Tests (Last 14 days) | Total Positive Tests (Last 14 days) | Percent Positivity (Last 14 days) | Change in Percent Positivity ³ |
|---------------|---------------------|---------------------------------|---|---|----------------|-------------------------------|--|---|---|
| North Reading | 213 | 7 | 3.0 | Lower | 4579 | 914 | 11 | 1.20% | Lower |
| Northampton | 320 | 7 | 1.7 | Lower | 11883 | 2535 | 15 | 0.59% | Lower |
| Northborough | 231 | <5 | 1.0 | Higher | 4644 | 716 | 2 | 0.28% | Higher |
| Northbridge | 340 | 10 | 4.0 | Higher | 4940 | 624 | 12 | 1.92% | Higher |
| Northfield | <5 | 0 | 0 | No Change | 771 | 206 | 0 | 0% | No Change |
| Norton | 159 | <5 | 1.1 | Lower | 8429 | 4258 | 5 | 0.12% | Lower |
| Norwell | 134 | 5 | 3.3 | Higher | 2886 | 539 | 5 | 0.93% | Higher |
| Norwood | 636 | 28 | 6.6 | Higher | 10094 | 1486 | 31 | 2.09% | Higher |
| Oak Bluffs | 10 | <5 | 1.4 | No Change | 1934 | 306 | 1 | 0.33% | No Change |
| Oakham | 10 | 0 | 0 | No Change | 472 | 89 | 0 | 0% | No Change |
| Orange | 49 | 5 | 4.4 | Higher | 2326 | 354 | 5 | 1.41% | Higher |
| Orleans | 18 | 0 | 0 | No Change | 1287 | 175 | 0 | 0% | No Change |
| Otis | <5 | 0 | 0 | No Change | 291 | 53 | 0 | 0% | No Change |
| Oxford | 93 | 5 | 2.6 | Higher | 3386 | 593 | 5 | 0.84% | No Change |
| Palmer | 70 | <5 | 1.8 | Lower | 2883 | 519 | 3 | 0.58% | Lower |
| Paxton | 39 | <5 | 4.3 | No Change | 2525 | 1520 | 3 | 0.20% | Lower |
| Peabody | 1147 | 40 | 5.1 | No Change | 18728 | 2767 | 54 | 1.95% | Lower |
| Pelham | <5 | 0 | 0 | No Change | 264 | 31 | 0 | 0% | No Change |



Count and Rate of Confirmed COVID-19 Cases and Tests Performed in MA by City/Town, January 1, 2020 – September 2, 2020

| City/Town | Total Case Count | Case Count (Last 14 Days) | Average Daily Incidence Rate per 100,000 (Last 14 days) ¹ | Relative Change in Case Counts ² | Total Tests | Total Tests (Last 14 days) | Total Positive Tests (Last 14 days) | Percent Positivity (Last 14 days) | Change in Percent Positivity ³ |
|--------------|---------------------|---------------------------------|---|---|----------------|-------------------------------|--|---|---|
| Pembroke | 110 | 5 | 1.9 | Lower | 4090 | 624 | 6 | 0.96% | Lower |
| Pepperell | 62 | <5 | 1.2 | Higher | 2484 | 442 | 3 | 0.68% | Higher |
| Peru | <5 | 0 | 0 | No Change | 123 | 14 | 0 | 0% | No Change |
| Petersham | 8 | 0 | 0 | No Change | 303 | 42 | 0 | 0% | No Change |
| Phillipston | 19 | <5 | 4.2 | Lower | 372 | 54 | 1 | 1.85% | Lower |
| Pittsfield | 223 | 11 | 1.8 | Higher | 12786 | 1685 | 13 | 0.77% | Higher |
| Plainfield | <5 | 0 | 0 | No Change | 155 | 33 | 0 | 0% | No Change |
| Plainville | 78 | <5 | 0.8 | No Change | 2185 | 333 | 1 | 0.30% | Lower |
| Plymouth | 650 | 31 | 3.6 | Higher | 17298 | 2294 | 33 | 1.44% | Higher |
| Plympton | 12 | <5 | 2.4 | No Change | 641 | 95 | 1 | 1.05% | No Change |
| Princeton | 8 | 0 | 0 | No Change | 1024 | 190 | 0 | 0% | No Change |
| Provincetown | 29 | 0 | 0 | No Change | 1436 | 182 | 0 | 0% | No Change |
| Quincy | 1365 | 38 | 2.7 | Lower | 29257 | 4638 | 49 | 1.06% | Lower |
| Randolph | 1026 | 18 | 3.8 | Higher | 12875 | 1779 | 20 | 1.12% | Higher |
| Raynham | 251 | <5 | 1.9 | Higher | 4032 | 568 | 5 | 0.88% | Higher |
| Reading | 323 | 11 | 2.9 | Higher | 7846 | 1371 | 14 | 1.02% | No Change |
| Rehoboth | 77 | <5 | 1.1 | No Change | 2236 | 346 | 2 | 0.58% | No Change |
| Revere | 2354 | 178 | 20.9 | Lower | 25096 | 3964 | 228 | 5.75% | No Change |



Count and Rate of Confirmed COVID-19 Cases and Tests Performed in MA by City/Town, January 1, 2020 – September 2, 2020

| City/Town | Total Case Count | Case Count (Last 14 Days) | Average Daily Incidence Rate per 100,000 (Last 14 days) ¹ | Relative Change in Case Counts ² | Total Tests | Total Tests (Last 14 days) | Total Positive Tests (Last 14 days) | Percent Positivity (Last 14 days) | Change in Percent Positivity ³ |
|-------------|---------------------|---------------------------------|---|---|----------------|-------------------------------|--|---|---|
| Richmond | 5 | 0 | 0 | No Change | 332 | 51 | 0 | 0% | No Change |
| Rochester | 42 | 0 | 0 | Lower | 1219 | 177 | 0 | 0% | Lower |
| Rockland | 314 | 5 | 2.0 | Higher | 4656 | 584 | 5 | 0.86% | Higher |
| Rockport | 86 | <5 | 1.1 | Lower | 1725 | 229 | 1 | 0.44% | Lower |
| Rowe | 0 | 0 | 0 | No Change | 88 | 15 | 0 | 0% | No Change |
| Rowley | 68 | 0 | 0 | Lower | 2039 | 401 | 0 | 0% | Lower |
| Royalston | <5 | 0 | 0 | Lower | 286 | 28 | 0 | 0% | Lower |
| Russell | 22 | <5 | 3.8 | Higher | 356 | 57 | 2 | 3.51% | Higher |
| Rutland | 59 | <5 | 0.8 | Lower | 2356 | 481 | 1 | 0.21% | Lower |
| Salem | 778 | 31 | 4.9 | Lower | 17220 | 4087 | 53 | 1.30% | Lower |
| Salisbury | 65 | <5 | 3.2 | Higher | 2195 | 348 | 4 | 1.15% | Higher |
| Sandisfield | 7 | 0 | 0 | Lower | 412 | 57 | 0 | 0% | Lower |
| Sandwich | 106 | <5 | 0.7 | Higher | 4411 | 543 | 2 | 0.37% | Higher |
| Saugus | 659 | 25 | 6.3 | Lower | 9862 | 1550 | 34 | 2.19% | Lower |
| Savoy | <5 | 0 | 0 | No Change | 119 | 15 | 0 | 0% | No Change |
| Scituate | 208 | 8 | 3.2 | Higher | 4671 | 836 | 9 | 1.08% | Higher |
| Seekonk | 113 | 10 | 5.1 | Higher | 2727 | 403 | 10 | 2.48% | Higher |
| Sharon | 175 | 0 | 0 | Lower | 5285 | 981 | 1 | 0.10% | Lower |



Count and Rate of Confirmed COVID-19 Cases and Tests Performed in MA by City/Town, January 1, 2020 – September 2, 2020

| City/Town | Total Case Count | Case Count (Last 14 Days) | Average Daily Incidence Rate per 100,000 (Last 14 days) ¹ | Relative Change in Case Counts ² | Total Tests | Total Tests (Last 14 days) | Total Positive Tests (Last 14 days) | Percent Positivity (Last 14 days) | Change in Percent Positivity ³ |
|--------------|---------------------|---------------------------------|---|---|----------------|-------------------------------|--|---|---|
| Sheffield | 16 | 0 | 0 | No Change | 869 | 256 | 0 | 0% | No Change |
| Shelburne | 9 | <5 | 3.9 | Higher | 915 | 160 | 1 | 0.63% | Higher |
| Sherborn | 20 | <5 | 1.9 | Lower | 1191 | 217 | 1 | 0.46% | Lower |
| Shirley | 179 | 0 | 0 | No Change | 3758 | 244 | 0 | 0% | No Change |
| Shrewsbury | 374 | 9 | 1.6 | Higher | 11186 | 2033 | 10 | 0.49% | Lower |
| Shutesbury | <5 | 0 | 0 | No Change | 515 | 142 | 0 | 0% | No Change |
| Somerset | 228 | 6 | 2.3 | Higher | 5618 | 649 | 6 | 0.92% | Higher |
| Somerville | 1143 | 62 | 5.8 | Higher | 40042 | 8581 | 70 | 0.82% | No Change |
| South Hadley | 211 | 9 | 3.6 | Lower | 5291 | 1649 | 12 | 0.73% | Lower |
| Southampton | 36 | <5 | 2.4 | Higher | 1469 | 327 | 2 | 0.61% | Higher |
| Southborough | 44 | <5 | 0.7 | Higher | 2788 | 515 | 1 | 0.19% | Higher |
| Southbridge | 198 | <5 | 0.8 | Lower | 5021 | 872 | 5 | 0.57% | Lower |
| Southwick | 64 | 6 | 4.4 | Higher | 2276 | 380 | 7 | 1.84% | Higher |
| Spencer | 86 | 7 | 4.3 | Lower | 3217 | 579 | 9 | 1.55% | Lower |
| Springfield | 3238 | 56 | 2.5 | Lower | 48144 | 9374 | 80 | 0.85% | Lower |
| Sterling | 129 | <5 | 2.7 | No Change | 2786 | 408 | 5 | 1.23% | Higher |
| Stockbridge | 15 | 0 | 0 | No Change | 609 | 86 | 0 | 0% | No Change |
| Stoneham | 421 | 6 | 1.9 | Higher | 7951 | 1159 | 8 | 0.69% | Higher |



Count and Rate of Confirmed COVID-19 Cases and Tests Performed in MA by City/Town, January 1, 2020 – September 2, 2020

| City/Town | Total Case Count | Case Count (Last 14 Days) | Average Daily Incidence Rate per 100,000 (Last 14 days) ¹ | Relative Change in Case Counts ² | Total Tests | Total Tests (Last 14 days) | Total Positive Tests (Last 14 days) | Percent Positivity (Last 14 days) | Change in Percent Positivity ³ |
|--------------|---------------------|---------------------------------|---|---|----------------|-------------------------------|--|---|---|
| Stoughton | 640 | 7 | 1.8 | Lower | 8822 | 1212 | 9 | 0.74% | Lower |
| Stow | 28 | 0 | 0 | No Change | 2053 | 427 | 0 | 0% | No Change |
| Sturbridge | 52 | <5 | 0.7 | No Change | 2310 | 496 | 1 | 0.20% | No Change |
| Sudbury | 214 | <5 | 1.2 | No Change | 5628 | 890 | 3 | 0.34% | No Change |
| Sunderland | 10 | 0 | 0 | No Change | 1706 | 893 | 0 | 0% | No Change |
| Sutton | 69 | 9 | 7.2 | Lower | 2303 | 467 | 9 | 1.93% | Lower |
| Swampscott | 160 | 10 | 5.2 | Lower | 4954 | 713 | 11 | 1.54% | Lower |
| Swansea | 172 | 17 | 7.6 | Lower | 4230 | 613 | 17 | 2.77% | Lower |
| Taunton | 1073 | 23 | 2.9 | Lower | 18308 | 2482 | 30 | 1.21% | Lower |
| Templeton | 127 | <5 | 1.6 | Higher | 2546 | 373 | 2 | 0.54% | Higher |
| Tewksbury | 635 | 9 | 2.1 | Lower | 11707 | 1610 | 13 | 0.81% | Lower |
| Tisbury | 14 | <5 | 1.7 | No Change | 3592 | 505 | 2 | 0.40% | No Change |
| Tolland | <5 | 0 | 0 | No Change | 42 | 6 | 0 | 0% | No Change |
| Topsfield | 122 | 0 | 0 | Lower | 2393 | 368 | 1 | 0.27% | Lower |
| Townsend | 39 | <5 | 0.8 | No Change | 2210 | 374 | 3 | 0.80% | Lower |
| Truro | 11 | 0 | 0 | No Change | 592 | 131 | 0 | 0% | No Change |
| Tyngsborough | 112 | 6 | 3.6 | Higher | 3286 | 508 | 9 | 1.77% | Higher |
| Tyringham | <5 | 0 | 0 | No Change | 77 | 17 | 0 | 0% | No Change |



Count and Rate of Confirmed COVID-19 Cases and Tests Performed in MA by City/Town, January 1, 2020 – September 2, 2020

| City/Town | Total Case Count | Case Count (Last 14 Days) | Average Daily Incidence Rate per 100,000 (Last 14 days) ¹ | Relative Change in Case Counts ² | Total Tests | Total Tests (Last 14 days) | Total Positive Tests (Last 14 days) | Percent Positivity (Last 14 days) | Change in Percent Positivity ³ |
|------------|---------------------|---------------------------------|---|---|----------------|-------------------------------|--|---|---|
| Upton | 28 | 0 | 0 | No Change | 1672 | 337 | 0 | 0% | No Change |
| Uxbridge | 85 | 0 | 0 | Lower | 3390 | 546 | 0 | 0% | Lower |
| Wakefield | 344 | <5 | 1.1 | Higher | 9145 | 1307 | 4 | 0.31% | No Change |
| Wales | 5 | 0 | 0 | No Change | 366 | 76 | 0 | 0% | No Change |
| Walpole | 266 | 6 | 1.7 | Lower | 7736 | 1354 | 9 | 0.66% | Lower |
| Waltham | 1333 | 45 | 4.8 | Higher | 25667 | 7491 | 52 | 0.69% | Lower |
| Ware | 43 | <5 | 2.8 | No Change | 2491 | 477 | 4 | 0.84% | No Change |
| Wareham | 231 | 6 | 1.8 | Higher | 5470 | 640 | 6 | 0.94% | Higher |
| Warren | 29 | <5 | 4.0 | Higher | 1013 | 180 | 3 | 1.67% | Higher |
| Warwick | 0 | 0 | 0 | No Change | 172 | 32 | 0 | 0% | No Change |
| Washington | <5 | 0 | 0 | No Change | 91 | 12 | 0 | 0% | No Change |
| Watertown | 423 | 10 | 2.2 | Lower | 10978 | 2094 | 10 | 0.48% | Lower |
| Wayland | 116 | 0 | 0 | Lower | 4257 | 803 | 0 | 0% | Lower |
| Webster | 285 | <5 | 1.2 | Lower | 6300 | 871 | 4 | 0.46% | Lower |
| Wellesley | 271 | 9 | 2.2 | Higher | 13365 | 6792 | 9 | 0.13% | Lower |
| Wellfleet | 7 | <5 | 2.6 | Higher | 780 | 75 | 1 | 1.33% | Higher |
| Wendell | 0 | 0 | 0 | No Change | 244 | 64 | 0 | 0% | No Change |
| Wenham | 27 | <5 | 5.5 | Higher | 2476 | 1458 | 4 | 0.27% | No Change |



Count and Rate of Confirmed COVID-19 Cases and Tests Performed in MA by City/Town, January 1, 2020 – September 2, 2020

| City/Town | Total Case Count | Case Count (Last 14 Days) | Average Daily Incidence Rate per 100,000 (Last 14 days) ¹ | Relative Change in Case Counts ² | Total Tests | Total Tests (Last 14 days) | Total Positive Tests (Last 14 days) | Percent Positivity (Last 14 days) | Change in Percent Positivity ³ |
|------------------|---------------------|---------------------------------|---|---|----------------|-------------------------------|--|---|---|
| West Boylston | 65 | 0 | 0 | Lower | 2280 | 348 | 1 | 0.29% | Lower |
| West | | | | | | | | | |
| Bridgewater | 151 | 6 | 5.9 | Higher | 2592 | 389 | 6 | 1.54% | Higher |
| West Brookfield | 26 | 0 | 0 | Lower | 1573 | 250 | 0 | 0% | Lower |
| West Newbury | 16 | <5 | 3.5 | Higher | 1104 | 217 | 2 | 0.92% | Higher |
| West Springfield | 430 | 11 | 2.7 | Higher | 7703 | 1160 | 14 | 1.21% | No Change |
| West | | | | | | | | | |
| Stockbridge | 6 | 0 | 0 | Lower | 363 | 82 | 0 | 0% | Lower |
| West Tisbury | 14 | <5 | 2.5 | Lower | 1316 | 202 | 2 | 0.99% | No Change |
| Westborough | 368 | 7 | 2.7 | No Change | 5845 | 1032 | 7 | 0.68% | Lower |
| Westfield | 515 | 11 | 1.9 | Lower | 10532 | 1681 | 12 | 0.71% | No Change |
| Westford | 173 | 9 | 2.8 | Higher | 6523 | 1102 | 11 | 1.00% | Higher |
| Westhampton | 10 | 5 | 21.0 | Higher | 269 | 47 | 5 | 10.64% | Higher |
| Westminster | 37 | <5 | 1.9 | Higher | 2055 | 329 | 2 | 0.61% | Higher |
| Weston | 125 | <5 | 2.6 | Higher | 4292 | 839 | 6 | 0.72% | Higher |
| Westport | 125 | 14 | 6.0 | Higher | 4190 | 660 | 14 | 2.12% | Higher |
| Westwood | 157 | 11 | 5.3 | Higher | 4894 | 965 | 11 | 1.14% | No Change |
| Weymouth | 807 | 23 | 2.9 | Lower | 15729 | 2174 | 27 | 1.24% | Lower |



Count and Rate of Confirmed COVID-19 Cases and Tests Performed in MA by City/Town, January 1, 2020 – September 2, 2020

| City/Town | Total Case Count | Case Count (Last 14 Days) | Average Daily Incidence Rate per 100,000 (Last 14 days) ¹ | Relative Change in Case Counts ² | Total Tests | Total Tests (Last 14 days) | Total Positive Tests (Last 14 days) | Percent Positivity (Last 14 days) | Change in Percent Positivity ³ |
|----------------------|---------------------|---------------------------------|---|---|----------------|-------------------------------|--|---|---|
| Whately | 8 | 0 | 0 | Lower | 200 | 44 | 1 | 2.27% | Lower |
| Whitman | 209 | <5 | 1.9 | Lower | 3731 | 507 | 5 | 0.99% | Lower |
| Wilbraham | 245 | 8 | 3.9 | Higher | 4779 | 1344 | 12 | 0.89% | Higher |
| Williamsburg | 17 | <5 | 8.7 | Higher | 1092 | 218 | 3 | 1.38% | Higher |
| Williamstown | 88 | <5 | 3.9 | Higher | 3749 | 1953 | 4 | 0.20% | No Change |
| Wilmington | 361 | 10 | 2.9 | Higher | 6252 | 960 | 11 | 1.15% | Higher |
| Winchendon | 92 | 0 | 0 | No Change | 2868 | 410 | 2 | 0.49% | Higher |
| Winchester | 132 | <5 | 1.3 | Higher | 7724 | 1409 | 4 | 0.28% | No Change |
| Windsor | 0 | 0 | 0 | No Change | 179 | 33 | 0 | 0% | No Change |
| Winthrop | 370 | 22 | 8.3 | Lower | 7865 | 1924 | 29 | 1.51% | Lower |
| Woburn | 704 | 14 | 2.4 | Higher | 12739 | 2048 | 14 | 0.68% | Lower |
| Worcester | 5888 | 157 | 5.8 | Higher | 97177 | 25949 | 195 | 0.75% | Lower |
| Worthington | 0 | 0 | 0 | No Change | 284 | 52 | 0 | 0% | No Change |
| Wrentham | 222 | <5 | 1.3 | Lower | 4486 | 603 | 3 | 0.50% | Lower |
| Yarmouth | 129 | <5 | 1.2 | Higher | 6074 | 687 | 4 | 0.58% | Higher |
| Unknown ⁴ | 332 | 74 | * | * | 76039 | 10742 | 75 | * | * |
| State | 119426 | 4138 | 4.2 | Higher | 2478482 | 470762 | 5037 | 1.07% | Lower |

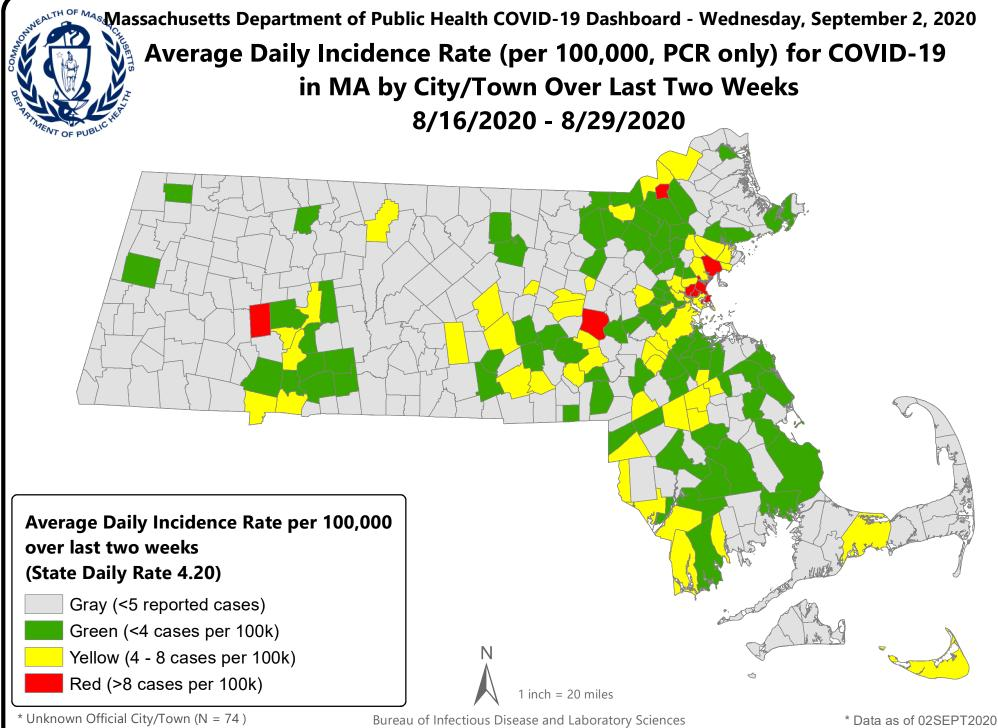
⁴Address information for these cases is currently being obtained.

Count and Rate of Confirmed COVID-19 Cases and Tests Performed in MA by County, January 1,

2020 – September 2, 2020

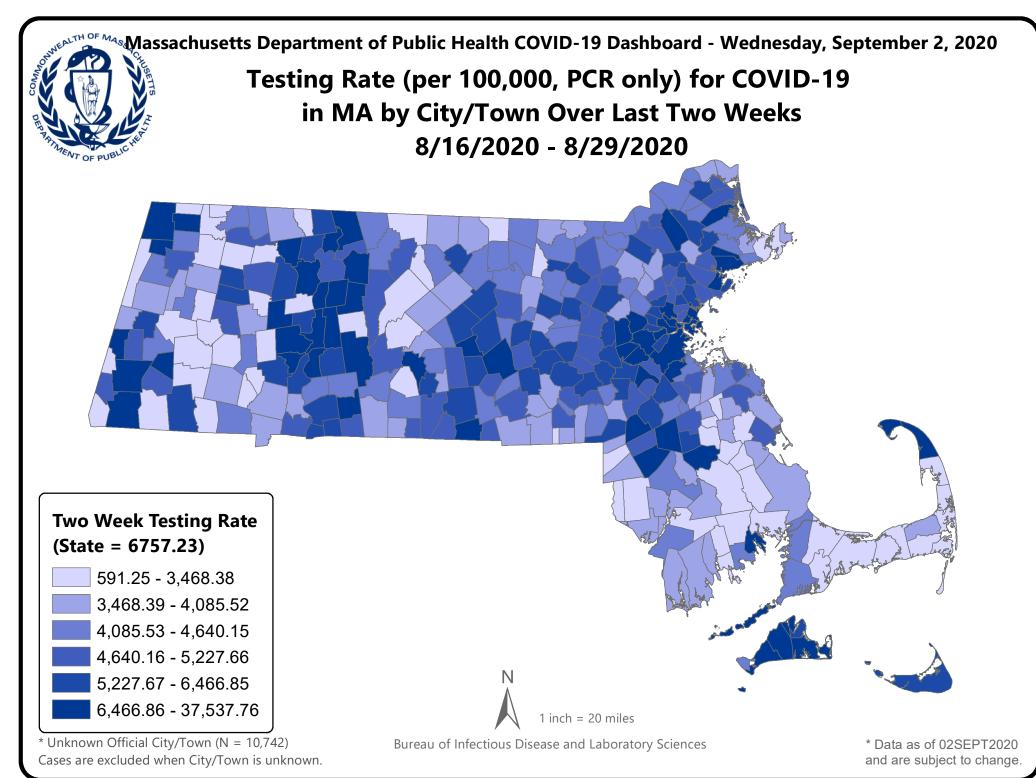
| County | Total Case Count | Case Count (Last 14 Days) | Average Daily Incidence Rate per 100,000 (Last 14 days) | Relative Change in Case Counts ¹ | Total Tests | Total Tests (Last 14 days) | Total Positive Tests (Last 14 days) | Percent Positivity (Last 14 days) | Change in Percent Positivity ² |
|---------------------------------|---------------------|------------------------------|---|--|----------------|----------------------------------|--|--|---|
| Barnstable County | 1635 | 48 | 1.6 | Higher | 59875 | 7488 | 52 | 0.69% | Higher |
| Berkshire County | 665 | 30 | 1.7 | Higher | 37830 | 8488 | 33 | 0.39% | Higher |
| Bristol County | 9211 | 305 | 3.8 | Higher | 172573 | 28376 | 362 | 1.28% | Lower |
| Dukes and Nantucket Counties | 98 | 12 | 3.0 | Higher | 15095 | 2284 | 16 | 0.70% | Higher |
| Essex County | 18125 | 643 | 5.8 | Higher | 286412 | 48738 | 829 | 1.70% | Lower |
| Franklin County | 392 | 15 | 1.5 | Higher | 21365 | 5183 | 16 | 0.31% | No Change |
| Hampden County | 7686 | 187 | 2.8 | Lower | 140629 | 24821 | 255 | 1.03% | Lower |
| Hampshire County | 1176 | 76 | 3.3 | Higher | 63792 | 25576 | 96 | 0.38% | Lower |
| Middlesex County | 25411 | 835 | 3.7 | Higher | 589788 | 113799 | 962 | 0.85% | No Change |
| Norfolk County | 9569 | 264 | 2.6 | Higher | 226053 | 44167 | 316 | 0.72% | Lower |
| Plymouth County | 9135 | 244 | 3.3 | Higher | 151923 | 22051 | 297 | 1.35% | Lower |
| Suffolk County | 22508 | 1071 | 9.4 | Lower | 345995 | 69832 | 1319 | 1.89% | Lower |
| Worcester County | 13483 | 334 | 2.8 | Higher | 291113 | 59217 | 409 | 0.69% | Lower |
| Unknown ³ | 332 | 74 | * | * | 76039 | 10742 | 75 | * | * |
| State | 119426 | 4138 | 4.2 | Higher | 2478482 | 470762 | 5037 | 1.07% | Lower |

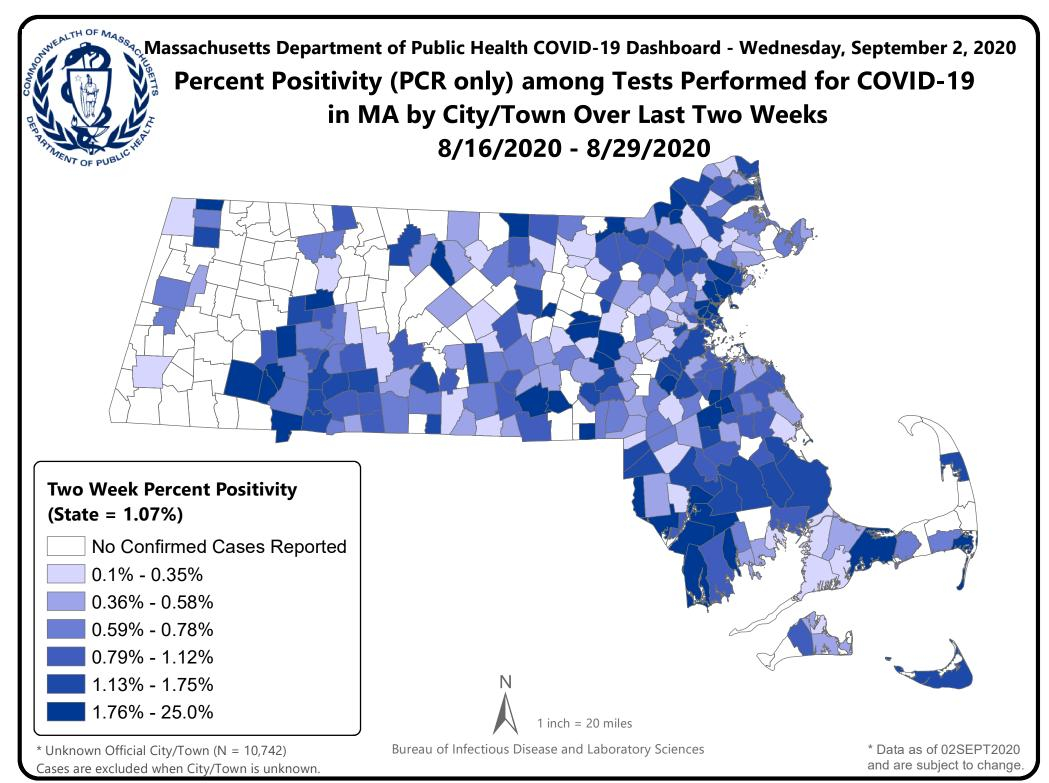
Data are current as of 10am on 9/2/2020; **For populations <50,000**, <5 cases are reported as such or suppressed for confidentiality purposes. ¹Number of new cases occurring over the current two-week period (8/16/2020 – 8/29/2020) compared to the previous two-week period (8/9/2020 – 8/22/2020). **Higher**=number of new cases in the current two-week period higher than the number of new cases during the last two-week period. **Lower**=number of new cases in the current two-week period. **Lower**=number of new cases during the last two-week period. **Lower**=number of new cases during the last two-week period. **Lower**=number of new cases during the last two-week period. **No change**=number of new cases in current two-week period is equal to the number of new cases during the last two-week period. ²Change in percent positivity compared to the previous week's (8/26/2020) report. **No Change**= <0.10% difference in the percent positivity. ³Address information for these cases is currently being obtained. DPH calculates rates per 100,000 population using denominators estimated by the University of Massachusetts Donahue Institute using a modified Hamilton-Perry model (Strate S, et al. Small Area Population Estimates for 2011 through 2020, report,Oct 2016.) **Please note**: Data for these tables are based on information available in the DPH surveillance database at a single point in time. Case counts for specific cities and towns change throughout the day as data cleaning occurs (removal of duplicate reports within the system) and new demographic information (assigning cases to their city or town of residence) is obtained.



Cases are excluded when City/Town is unknown.

* Data as of 02SEPT2020 and are subject to change.

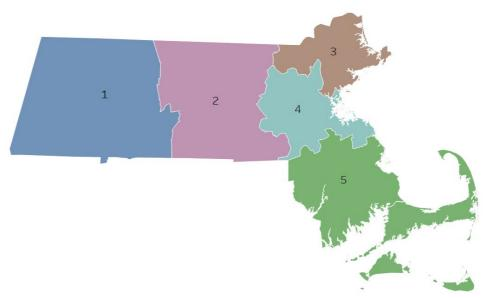




Rate (per 100,000) of New Confirmed COVID-19 Cases in Past 7 Days by Emergency Medical Services (EMS) Region

7 Day Total of New Cases Through August 26, 2020

| EMS Region | New Cases Per 100,000 |
|-------------------|-----------------------|
| 1 | 13 |
| 2 | 14 |
| 3 | 27 |
| 4 | 22 |
| 5 | 13 |



Notes

- (1) Massachusetts is divided into five geographical EMS regions. For more information, please see https://www.mass.gov/service-details/ems-regions-in-massachusetts.
- (2) Cases per 100,000 for each EMS region are calculated as the number of new cases within a region divided by that region's population multiplied by 100,000.
- (3) Data source: MAVEN and Umass Donahue Institute Population Estimates.
- (4) Congregate care testing surveillance guidance requires facilities to take different action if their regional transmission is above or below 40 new cases per 100,000 residents.



Massachusetts Department of Public Health COVID-19 Dashboard -Wednesday, September 02, 2020 Massachusetts Residents Quarantined due to COVID-19

Data are accurate as of 9/1/2020 at 5p.m.

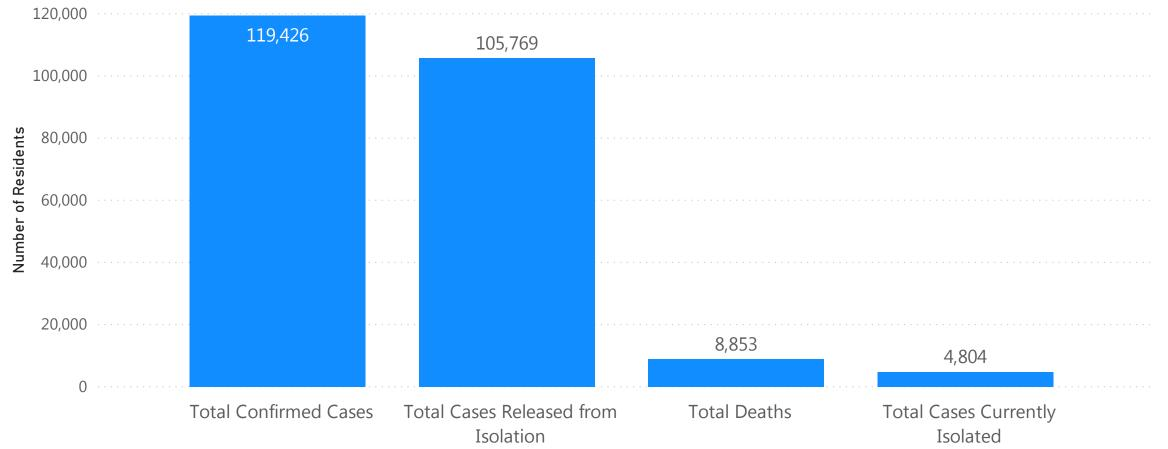
| Massachusetts Residents Subject to COVID-19 Quarantine by Current Status as of September 2, 2020 | Number of Residents |
|---|------------------------|
| Total of Individuals who have Completed Monitoring (no longer in Quarantine) | 79,532 |
| Total of Individuals Currently Undergoing Monitoring/Under Quarantine | 2,515 |
| Total of Individuals Subject to Quarantine | 82,047 |

Learn more about <u>quarantine or self monitoring</u>.



Massachusetts Department of Public Health COVID-19 Dashboard - Wednesday, September 02, 2020 Massachusetts Residents Isolated due to COVID-19





NOTE: Individuals who had a confirmed case of COVID-19 and are no longer in isolation are considered for purposes of this report to be recovered. As part of this definition, DPH is counting people as released from isolation after 21 days of illness or 21 days past the date of their test in all settings including nursing homes and state facilities.

MA Contact Tracing: Total Cases and Contacts and Percentage Outreach Completed

| Cases Identified for Outreach: | | |
|--------------------------------|----------------------------------|--|
| 97,061 | | |
| Apr. 10, 2020 – Aug. 29, 2020 | | |
| Local Health Departments: | Community Tracing Collaborative: | |
| 65,094 | 31,967 | |
| Cases Identified for Outreach | Cases Identified for Outreach | |

| Contacts Identified for Outreach: 64,073 Apr. 10, 2020 – Aug. 29, 2020 | | |
|---|----------------------------------|--|
| Local Health Departments: | Community Tracing Collaborative: | |
| 38,354 | 25,719 | |
| Contacts Identified for Outreach | Contacts Identified for Outreach | |

| Case Outreach Completed: 91.4% | | |
|---|--|--|
| Apr. 10, 2020 – Aug. 29, 2020 | | |
| Local Health Departments: 94.7% | Community Tracing Collaborative: 84.8% | |
| Cases with Outreach Completed | Cases with Outreach Completed | |

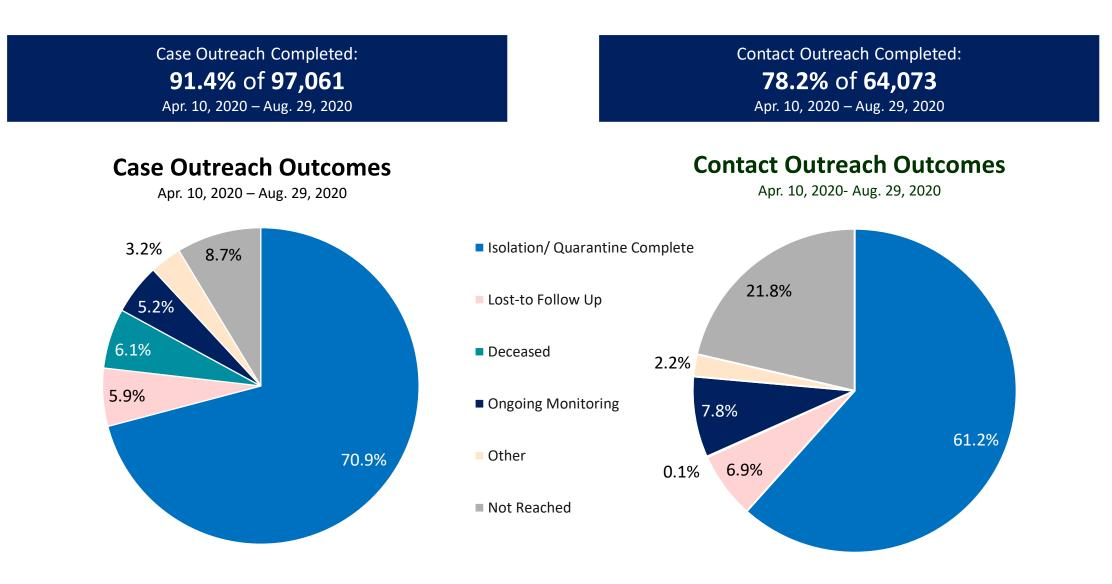
| Total Workforce (Sept. 1, 2020) | 1,861 |
|---------------------------------|-------|
| Local Health + MDPH | 1,200 |
| СТС | 661 |

Combined case investigation, contact tracing, and monitoring workforce

| Contact Outreach Completed: | | |
|----------------------------------|----------------------------------|--|
| 78.2% | | |
| Apr. 10, 2020 – Aug. 29, 2020 | | |
| Local Health Departments: | Community Tracing Collaborative: | |
| 70.5% | 89.8% | |
| Contacts with Outreach Completed | Contacts with Outreach Completed | |

<u>Note</u>: The COVID-19 Community Tracing Collaborative (CTC) began operation on April 10, 2020. Data in this dashboard reflects the combined contact tracing of Local Health Departments, Massachusetts Department of Public Health (MDPH) and the CTC since that date. Prior to April 10, 2020, all COVID-19 contact tracing in Massachusetts was conducted by Local Health Departments.

MA Contact Tracing: Case and Contact Outreach Outcomes



A REAL THOP MADE

Massachusetts Department of Public Health COVID-19 Dashboard -Wednesday, September 02, 2020

Cases and Case Rate by Age Group for Last Two Weeks

This data covers 8/16/2020 to 8/29/2020

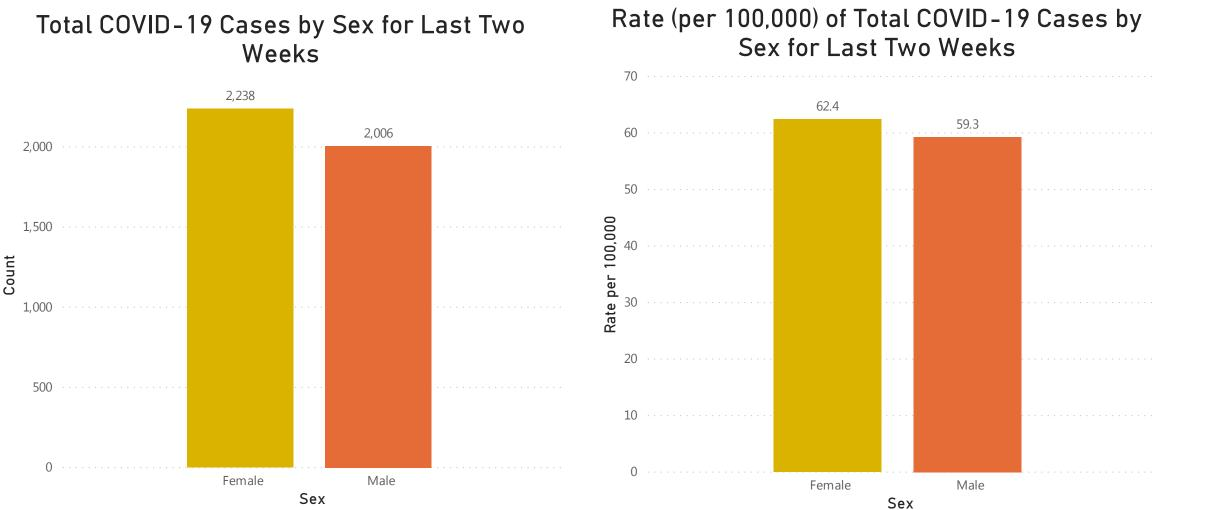
Rate (per 100,000) of Total COVID-19 Cases by Total COVID-19 Cases by Age Group for Last Age Group for Last Two Weeks Two Weeks 100 1,015 89.9 1,000 80 816 Average age of Total 70.9 800 751 COVID-19 Cases for 61.1 00,000 Last Two Weeks 604 593 600 Count 46.9 per 42.9 Rate 38.7 400 355 27.1 186 20 200 79 0 40-49 50-59 0-19 20-29 30-39 60-69 70-79 80 +0-19 20-29 30-39 40-49 50-59 70-79 80+ 60-69 Age Group Age Group

PLEASE NOTE: On August 6, the Council of State and Territorial Epidemiologists announced an updated COVID-19 national case definition recently endorsed by CDC. Today's dashboard includes updated data utilizing the new clinical criteria associated with COVID-19 and defining probable cases as individuals: with a positive antigen test, with COVID-19 listed as an underlying or contributing cause of death on a death certificate, or with appropriate symptoms and likely exposure.

Data Sources: COVID-19 Data provided by the Bureau of Infectious Disease and Laboratory Sciences, Population Estimates 2011-2018: Small Area Population Estimates 2011-2020, version 2018; Tables and Figures created by the Office of Population Health. Note: all data are current as of 8:00am on the date at the top of the page. Includes both probable and confirmed cases.

Cases and Case Rate by Sex for Last Two Weeks

This data covers 8/16/2020 to 8/29/2020



PLEASE NOTE: On August 6, the Council of State and Territorial Epidemiologists announced an updated COVID-19 national case definition recently endorsed by CDC. Today's dashboard includes updated data utilizing the new clinical criteria associated with COVID-19 and defining probable cases as individuals: with a positive antigen test, with COVID-19 listed as an underlying or contributing cause of death on a death certificate, or with appropriate symptoms and likely exposure.

Data Sources: COVID-19 Data provided by the Bureau of Infectious Disease and Laboratory Sciences, Population Estimates 2011-2018: Small Area Population Estimates 2011-2020, version 2018; Tables and Figures created by the Office of Population Health. Note: all data are current as of 8:00am on the date at the top of the page. Includes both probable and confirmed cases.

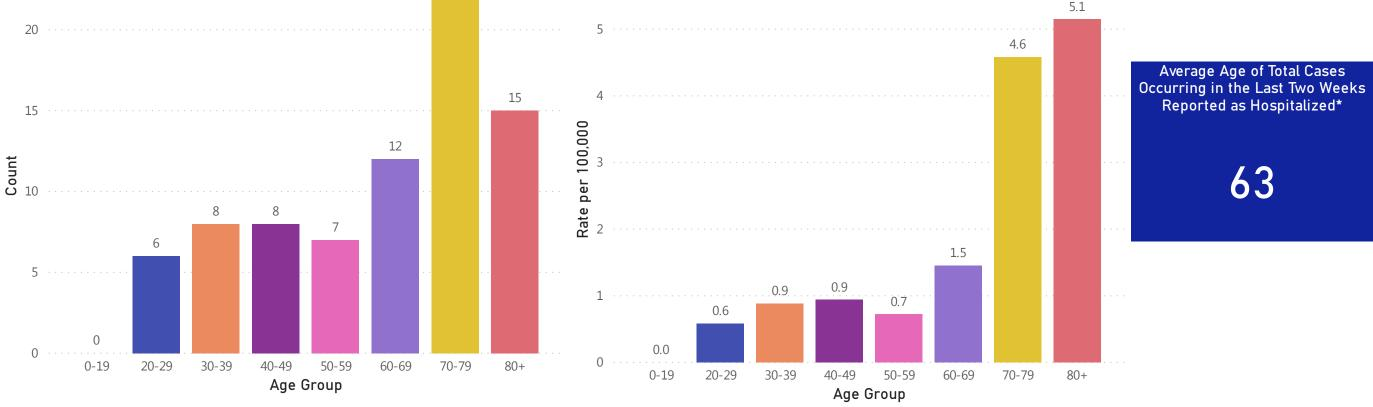


Hospitalizations & Hospitalization Rate by Age Group

for Last Two Weeks

Total COVID-19 Cases Occurring in the Last Two Weeks who were Reported as Hospitalized* by Age Group This data covers 8/16/2020 to 8/29/2020

Rate (per 100,000) of Total COVID-19 Cases Occurring in the Last Two Weeks who were Reported as Hospitalized* by Age Group



PLEASE NOTE: On August 6, the Council of State and Territorial Epidemiologists announced an updated COVID-19 national case definition recently endorsed by CDC. Today's dashboard includes updated data utilizing the new clinical criteria associated with COVID-19 and defining probable cases as individuals: with a positive antigen test, with COVID-19 listed as an underlying or contributing cause of death on a death certificate, or with appropriate symptoms and likely exposure.

Data Sources: COVID-19 Data provided by the Bureau of Infectious Disease and Laboratory Sciences; Population Estimates 2011-2018: Small Area Population Estimates 2011-2020, version 2018; Tables and Figures created by the Office of Population Health. Notes: all data are current as of 8:00am on the date at the top of the page; *Hospitalization refers to status at any point in time, not necessarily the current status of the patient, demographic data on hospitalized patients collected retrospectively; analysis does not include all hospitalized patients and may not add up to data totals from hospital surveys. Includes both probable and confirmed cases. 34

Massachusetts Department of Public Health COVID-19 Dashboard -Wednesday, September 02, 2020 **Deaths and Death Rate by Age Group for Last Two** This data cover Deaths by Age Group in Total COVID-19 for Last Rate (per 100,000) of Total COVID-19 Deaths by This data covers 8/16/2020 to 8/29/2020 Two Weeks Age Group for Last Two Weeks 42.2 Average Age of Deaths in 00,000 Total COVID-19 Cases for Count Last Two Weeks 80 Rate 15 21

PLEASE NOTE: On August 6, the Council of State and Territorial Epidemiologists announced an updated COVID-19 national case definition recently endorsed by CDC. Today's dashboard includes updated data utilizing the new clinical criteria associated with COVID-19 and defining probable cases as individuals: with a positive antigen test, with COVID-19 listed as an underlying or contributing cause of death on a death certificate, or with appropriate symptoms and likely exposure. Data Sources: COVID-19 Data provided by the Bureau of Infectious Disease and Laboratory Sciences and the Registry of Vital Records and Statistics; Population Estimates 2011-2018: Small Area Population Estimates 2011-2020, version 2018; Tables and Figures created by the Office of Population Health. Note: all data are current as of 8:00am on the date at the top of the page. Includes both probable and confirmed cases.

00

20-29

40-49

Age Group

30-39

50-59

2.5

60-69

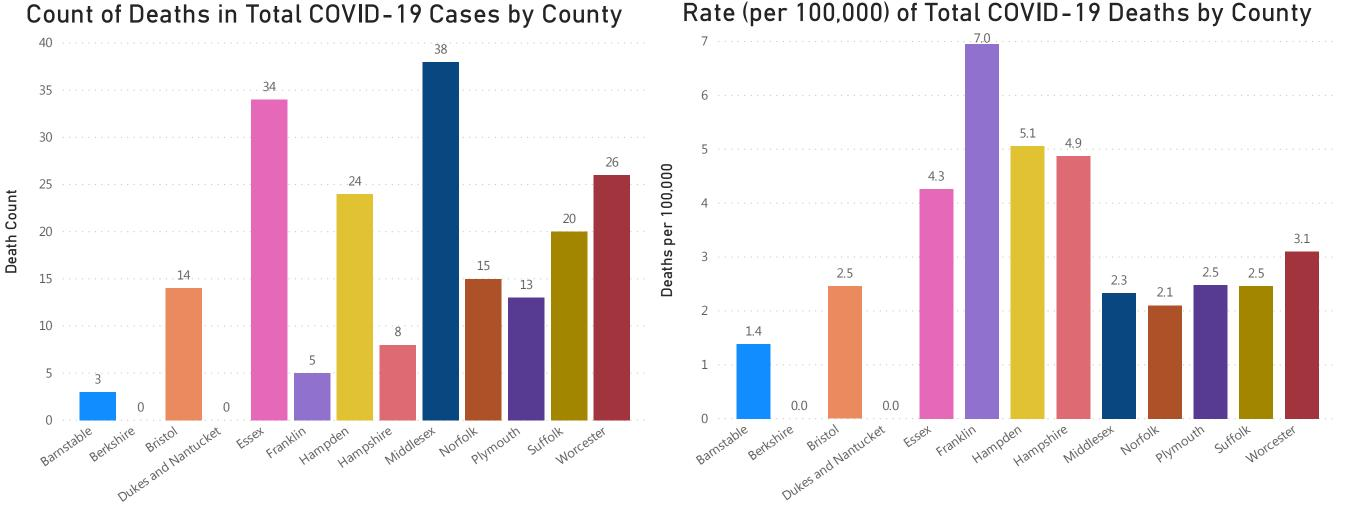
70-79

80 +



Massachusetts Department of Public Health COVID-19 Dashboard -Wednesday, September 02, 2020 Deaths and Death Rate by County for Last Two Weeks

This data covers 8/16/2020 to 8/29/2020



PLEASE NOTE: On August 6, the Council of State and Territorial Epidemiologists announced an updated COVID-19 national case definition recently endorsed by CDC. Today's dashboard includes updated data utilizing the new clinical criteria associated with COVID-19 and defining probable cases as individuals: with a positive antigen test, with COVID-19 listed as an underlying or contributing cause of death on a death certificate, or with appropriate symptoms and likely exposure.

Data Sources: COVID-19 Data provided by the Bureau of Infectious Disease and Laboratory Sciences; County Population Estimates 2011-2018: Small Area Population Estimates 2011-2020, version 2018, Massachusetts Department of Public Health, Bureau of Environmental Health; Tables and Figures created by the Office of Population Health. Note: all data are current as of 8:00am on the date at the top of the page. Includes both probable and confirmed cases.



Massachusetts Department of Public Health COVID-19 Dashboard - Wednesday, September 02, 2020 COVID Cases and Facility-Reported Deaths in Long Term Care Facilities (1/8) Cumulative data collected as of 9/1/2020

| Facility | County | Total licensed beds | Number of Cases* | COVID-19 Deaths** | Facility | County | Total licensed beds | Number of Cases* | COVID- 19 Deaths** |
|---|------------|---------------------------|------------------------|----------------------|--|------------|---------------------------|------------------------|--------------------------|
| | | | | | ▲ | | | | |
| 16 ACRES HEALTHCARE CENTER | HAMPDEN | 120 | > 30 | 16 | BEAR MOUNTAIN AT SUDBURY | MIDDLESEX | 142 | > 30 | 15 |
| ABERJONA NURSING CENTER INC | MIDDLESEX | 123 | > 30 | 6 | BEAR MOUNTAIN AT WEST SPRINGFIELD | HAMPDEN | 168 | > 30 | 16 |
| ACADEMY MANOR | ESSEX | 174 | > 30 | 25 | BEAR MOUNTAIN AT WORCESTER | WORCESTER | 173 | > 30 | 14 |
| ADVINIA CARE AT PROVINCETOWN | BARNSTABLE | 41 | 1-10 | 0 | BEAUMONT AT UNIVERSITY CAMPUS | WORCESTER | 164 | > 30 | 33 |
| ADVINIA CARE AT WILMINGTON | MIDDLESEX | 142 | > 30 | 31 | BEAUMONT REHAB & SKILLED NURSING CTR - NATICK | MIDDLESEX | 53 | > 30 | 10 |
| ADVOCATE HEALTHCARE OF EAST BOSTON LLC | SUFFOLK | 190 | > 30 | 17 | BEAUMONT REHAB & SKILLED NURSING CTR - NORTHBORO | WORCESTER | 96 | > 30 | 32 |
| AGAWAM HEALTHCARE | HAMPDEN | 176 | > 30 | 27 | BEAUMONT REHAB & SKILLED NURSING CTR - NORTHBRIDGE | WORCESTER | 154 | > 30 | 37 |
| ALDEN COURT NURSING CARE & REHABILITATION CENTER | BRISTOL | 142 | 11-30 | 1-4 | BEAUMONT REHAB & SKILLED NURSING CTR - WESTBORO | WORCESTER | 152 | > 30 | 31 |
| ALLIANCE HEALTH AT ABBOTT | ESSEX | 55 | 11-30 | 1-4 | BEAVEN KELLY HOME | HAMPDEN | 57 | 0 | 0 |
| ALLIANCE HEALTH AT BALDWINVILLE | WORCESTER | 94 | > 30 | 15 | BELMONT MANOR NURSING HOME IN | MIDDLESEX | 156 | > 30 | 56 |
| ALLIANCE HEALTH AT BRAINTREE | NORFOLK | 101 | > 30 | 23 | BELVIDERE HEALTHCARE CENTER | MIDDLESEX | 115 | > 30 | 12 |
| ALLIANCE HEALTH AT DEVEREUX | ESSEX | 64 | > 30 | 18 | BENCHMARK SNR LIVING AT THE COMMONS IN LINCOLN SNF | MIDDLESEX | 32 | 11-30 | 0 |
| ALLIANCE HEALTH AT MARIE ESTHER | MIDDLESEX | 78 | 1-10 | 0 | BENJAMIN HEALTHCARE CENTER | SUFFOLK | 205 | > 30 | 20 |
| ALLIANCE HEALTH AT MARINA BAY | NORFOLK | 167 | > 30 | 32 | BERKELEY RETIREMENT HOMETHE | ESSEX | 44 | 0 | 0 |
| ALLIANCE HEALTH AT ROSEWOOD | ESSEX | 135 | > 30 | 23 | BERKSHIRE PLACE | BERKSHIRE | 54 | 0 | 0 |
| ALLIANCE HEALTH AT WEST ACRES | PLYMOUTH | 130 | > 30 | 37 | BERKSHIRE REHABILITATION & SKILLED CARE CENTER | BERKSHIRE | 57 | 1-10 | 0 |
| ANN'S REST HOME | SUFFOLK | 13 | 0 | 0 | BETHANY SKILLED NURSING FACILITY | MIDDLESEX | 169 | > 30 | 19 |
| APPLE VALLEY CENTER | MIDDLESEX | 123 | > 30 | 1-4 | BLAIRE HOUSE OF MILFORD | WORCESTER | 73 | > 30 | 17 |
| APPLEWOOD-A HOME FOR ELDERS | WORCESTER | 32 | 0 | 0 | BLAIRE HOUSE OF TEWKSBURY | MIDDLESEX | 131 | > 30 | 23 |
| ARMENIAN NURSING & REHABILITATION CENTER | SUFFOLK | 83 | > 30 | 30 | BLAIRE HOUSE OF WORCESTER | WORCESTER | 75 | > 30 | 27 |
| ARNOLD HOUSE INC | MIDDLESEX | 22 | 11-30 | 0 | BLUE HILLS HEALTH AND REHABILITATION CENTER | NORFOLK | 92 | > 30 | 15 |
| ATTLEBORO HEALTHCARE | BRISTOL | 120 | > 30 | 15 | BLUEBERRY HILL REHABILITATION AND HEALTHCARE CTR | ESSEX | 132 | > 30 | 24 |
| BAKER-KATZ SKILLED NURSING AND REHABILITATION CTR | ESSEX | 77 | > 30 | 14 | BOSTON HOME INC (THE) | SUFFOLK | 96 | > 30 | 1-4 |
| BAYPATH AT DUXBURY NURSING & REHABILITATION CTR | PLYMOUTH | 120 | > 30 | 13 | BOSTONIAN NURSING CARE & REHABILITATION CTR THE | SUFFOLK | 121 | 11-30 | 10 |
| BAYPOINTE REHAB CENTER | PLYMOUTH | 169 | > 30 | 42 | BOURNE MANOR EXTENDED CARE FACILITY | BARNSTABLE | 142 | 1-10 | 0 |
| BEAR HILL HEALTHCARE AND REHABILITATION CENTER | MIDDLESEX | 169 | > 30 | 27 | BRAINTREE MANOR HEALTHCARE | NORFOLK | 177 | > 30 | 14 |
| BEAR MOUNTAIN AT ANDOVER | ESSEX | 135 | > 30 | 13 | BRANDON WOODS OF DARTMOUTH | BRISTOL | 118 | > 30 | 22 |
| BEAR MOUNTAIN AT READING | MIDDLESEX | 123 | > 30 | 32 | BRANDON WOODS OF NEW BEDFORD | BRISTOL | 135 | > 30 | 7 |



Massachusetts Department of Public Health COVID-19 Dashboard - Wednesday, September 02, 2020 COVID Cases and Facility-Reported Deaths in Long Term Care Facilities (2/8) Cumulative data collected as of 9/1/2020

| Facility | County | - Total licensed beds | Number of Cases* | COVID-19 Deaths** | Facility | County | Total licensed beds | Number of Cases* | COVID- 19 Deaths** |
|---|------------|--------------------------------|------------------------|----------------------|---|-----------|---------------------------|------------------------|--------------------------|
| BRENTWOOD REHABILITATION AND HEALTHCARE CTR (THE) | ESSEX | 159 | > 30 | 25 | CARE ONE AT NEW BEDFORD | BRISTOL | 154 | > 30 | 32 |
| BRIARWOOD REHABILITATION & HEALTHCARE CENTER | NORFOLK | 120 | > 30 | 31 | CARE ONE AT NEWTON | MIDDLESEX | 202 | > 30 | 32 |
| BRIDGEWATER NURSING HOME | PLYMOUTH | 43 | 0 | 0 | CARE ONE AT NORTHAMPTON | HAMPSHIRE | 125 | > 30 | 23 |
| BRIGHAM HEALTH AND REHABILITATION CENTER | ESSEX | 64 | 1-10 | 0 | CARE ONE AT PEABODY | ESSEX | 150 | > 30 | 27 |
| BRIGHTON HOUSE REHABILITATION & NURSING CENTER | SUFFOLK | 78 | > 30 | 18 | CARE ONE AT RANDOLPH | NORFOLK | 168 | > 30 | 41 |
| BROCKTON HEALTH CENTER | PLYMOUTH | 123 | > 30 | 21 | CARE ONE AT REDSTONE | HAMPDEN | 254 | > 30 | 15 |
| BROOK HAVEN ASSISTED LIVING LLC | WORCESTER | 34 | 0 | 0 | CARE ONE AT WEYMOUTH | NORFOLK | 154 | > 30 | 28 |
| BROOKHAVEN AT LEXINGTON | MIDDLESEX | 49 | 11-30 | 1-4 | CARE ONE AT WILMINGTON | MIDDLESEX | 132 | > 30 | 33 |
| BROOKHOUSE HOME FOR AGED WOMEN IN S | ESSEX | 36 | 1-10 | 0 | CARLETON-WILLARD VILLAGE RETIREMENT & NURSING CTR | MIDDLESEX | 179 | > 30 | 14 |
| BROOKSIDE REHABILITATION AND HEALTHCARE CENTER | WORCESTER | 81 | 0 | 0 | CARLYLE HOUSE | MIDDLESEX | 55 | > 30 | 10 |
| BRUSH HILL CARE CENTER | NORFOLK | 160 | > 30 | 5 | CARVALHO GROVE HEALTH AND REHABILITATION CENTER | BRISTOL | 112 | > 30 | 14 |
| BUCKLEY-GREENFIELD HEALTHCARE CENTER | FRANKLIN | 120 | > 30 | 24 | CASA DE RAMANA REHABILITATION CENTER | MIDDLESEX | 124 | > 30 | 9 |
| BURGOYNE REST HOME | SUFFOLK | 11 | 0 | 0 | CATHOLIC MEMORIAL HOME | BRISTOL | 300 | 11-30 | 0 |
| CALDWELL HOME - EXTENDED CARE | WORCESTER | 28 | 0 | 0 | CEDAR VIEW REHABILITATION AND HEALTHCARE CENTER | ESSEX | 106 | > 30 | 25 |
| CAMBRIDGE REHABILITATION & NURSING CENTER | MIDDLESEX | 83 | > 30 | 21 | CEDARWOOD GARDENS | NORFOLK | 82 | 1-10 | 1-4 |
| CAMPION HEALTH & WELLNESS INC | MIDDLESEX | 70 | 11-30 | 0 | CENTER FOR EXTENDED CARE AT AMHERST | HAMPSHIRE | 134 | > 30 | 24 |
| CAPE HERITAGE REHABILITATION & HEALTH CARE CENTER | BARNSTABLE | 123 | 1-10 | 0 | CHAPIN CENTER | HAMPDEN | 160 | > 30 | 24 |
| CAPE REGENCY REHABILITATION & HEALTH CARE CENTER | BARNSTABLE | 120 | > 30 | 17 | CHARLENE MANOR EXTENDED CARE FACILITY | FRANKLIN | 123 | 11-30 | 13 |
| CAPE WINDS REST HOME OF HYANNIS | BARNSTABLE | 37 | 0 | 0 | CHARLTON MANOR REST HOME | WORCESTER | 32 | 1-10 | 0 |
| CAPE WINDS REST HOME OF SANDWICH | BARNSTABLE | 20 | 0 | 0 | CHESTNUT HILL OF EAST LONGMEADOW | HAMPDEN | 135 | 0 | 0 |
| CARDIGAN NURSING & REHABILITATION CENTER | PLYMOUTH | 65 | 11-30 | 10 | CHESTNUT WOODS REHABILITATION AND HEALTHCARE CTR | ESSEX | 88 | > 30 | 19 |
| CARE ONE AT BROOKLINE | NORFOLK | 120 | > 30 | 28 | CHETWYNDE HEALTHCARE | MIDDLESEX | 75 | > 30 | 17 |
| CARE ONE AT CONCORD | MIDDLESEX | 135 | > 30 | 26 | CHICOPEE REHABILITATION AND NURSING CENTER | HAMPDEN | 68 | 11-30 | 1-4 |
| CARE ONE AT ESSEX PARK | ESSEX | 202 | > 30 | 33 | CHILTON HOUSE REST HOME (THE) | PLYMOUTH | 36 | 0 | 0 |
| CARE ONE AT HOLYOKE | HAMPDEN | 164 | > 30 | 20 | CHRISTOPHER HOUSE OF WORCESTER | WORCESTER | 156 | > 30 | 17 |
| CARE ONE AT LEXINGTON | MIDDLESEX | 211 | > 30 | 24 | CLIFTON REHABILITATION NURSING CENTER | BRISTOL | 142 | 1-10 | 0 |
| CARE ONE AT LOWELL | MIDDLESEX | 160 | > 30 | 20 | COLEMAN HOUSE | WORCESTER | 45 | > 30 | 17 |
| CARE ONE AT MILLBURY | WORCESTER | 154 | > 30 | 28 | COLONY CENTER FOR HEALTH & REHABILITATION | PLYMOUTH | 92 | > 30 | 19 |



Massachusetts Department of Public Health COVID-19 Dashboard - Wednesday, September 02, 2020 COVID Cases and Facility-Reported Deaths in Long Term Care Facilities (3/8)

| Facility | County | Total licensed beds | Number of Cases* | COVID-19 Deaths** | Facility | County | Total licensed beds | Number of Cases* | COVID- 19 Deaths** |
|--|-----------|---------------------------|------------------------|----------------------|--|-----------|---------------------------|------------------------|--------------------------|
| COMMONS RESIDENCE AT ORCHARD COVE | NORFOLK | 45 | > 30 | 12 | ELIZABETH CATHERINE REST HOME | NORFOLK | 26 | 0 | 0 |
| CONTINUING CARE AT BROOKSBY VILLAGE | ESSEX | 88 | 1-10 | 0 | ELIZABETH SETON | NORFOLK | 84 | > 30 | 17 |
| COPLEY AT STOUGHTON - BAYSTATE CONSOLIDATED PROPER | NORFOLK | 123 | > 30 | 15 | ELLEN RICE REST HOME INC. | HAMPDEN | 12 | 0 | 0 |
| COUNTRY CENTER FOR HEALTH & REHABILITATION | ESSEX | 111 | 11-30 | 0 | ELLIS NURSING HOME (THE) | NORFOLK | 191 | > 30 | 28 |
| COUNTRY GARDENS HEALTH AND REHABILITATION CENTER | BRISTOL | 86 | 1-10 | 1-4 | ELMHURST HEALTHCARE (THE) | MIDDLESEX | 45 | 11-30 | 1-4 |
| COUNTRYSIDE HEALTH CARE OF MILFORD | WORCESTER | 109 | > 30 | 9 | EMERSON REHABILITATION & TRANSITIONAL CARE UNIT | MIDDLESEX | 20 | 0 | 0 |
| COURTYARD NURSING CARE CENTER | MIDDLESEX | 224 | > 30 | 70 | FAIRHAVEN HEALTHCARE CENTER | MIDDLESEX | 169 | > 30 | 25 |
| CRANEVILLE PLACE REHABILITATION & SKILLED CARE CT | BERKSHIRE | 89 | 1-10 | 0 | FAIRMOUNT REST HOME INC. | SUFFOLK | 32 | 11-30 | 0 |
| CRESCENT MANOR REST HOME INC | WORCESTER | 58 | 1-10 | 0 | FAIRVIEW COMMONS NURSING & REHABILITATION CENTER | BERKSHIRE | 146 | 1-10 | 1-4 |
| CUSHING MANOR COMM SUPPORT FACILITY | SUFFOLK | 36 | 0 | 0 | FALL RIVER HEALTHCARE | BRISTOL | 176 | > 30 | 13 |
| DAGGETT-CRANDALL NEWCOMB HOME | BRISTOL | 30 | 0 | 0 | FALL RIVER JEWISH HOME INC | BRISTOL | 62 | 1-10 | 0 |
| DALTON REST HOME | WORCESTER | 34 | 0 | 0 | FARREN CARE CENTER | FRANKLIN | 122 | 0 | 0 |
| DARTMOUTH MANOR REST HOME | BRISTOL | 25 | 0 | 0 | FITCH HOME INC. (THE) | MIDDLESEX | 26 | 11-30 | 0 |
| DAVENPORT MEMORIAL HOME | MIDDLESEX | 18 | 0 | 0 | FITCHBURG HEALTHCARE | WORCESTER | 160 | > 30 | 23 |
| DAY BROOK VILLAGE SENIOR LIVING | HAMPDEN | 92 | > 30 | 27 | FITCHBURG REHABILITATION AND NURSING CENTER | WORCESTER | 36 | 1-10 | 0 |
| DEDHAM HEALTHCARE | NORFOLK | 145 | > 30 | 18 | FULLER HOUSE OF STONEHAM REST HOME | MIDDLESEX | 13 | 1-10 | 0 |
| DEN-MAR HEALTH AND REHABILITATION CENTER | ESSEX | 76 | > 30 | 13 | GARDEN PLACE HEALTHCARE | BRISTOL | 133 | > 30 | 14 |
| DEXTER HOUSE HEALTHCARE | MIDDLESEX | 130 | > 30 | 20 | GARDNER REHABILITATION AND NURSING CENTER | WORCESTER | 124 | 1-10 | 0 |
| DODGE PARK REST HOME INC. | WORCESTER | 60 | 11-30 | 1-4 | GERMAN CENTER FOR EXTENDED CARE | SUFFOLK | 133 | > 30 | 22 |
| DONNA KAY REST HOME | WORCESTER | 60 | 1-10 | 0 | GERMAN HOME THE | ESSEX | 31 | 0 | 0 |
| DOOLITTLE HOME THE | NORFOLK | 32 | 0 | 0 | GLEN RIDGE NURSING CARE CENTER | MIDDLESEX | 164 | > 30 | 26 |
| DWYER HOME | NORFOLK | 50 | 11-30 | 1-4 | GLOUCESTER HEALTHCARE | ESSEX | 101 | > 30 | 16 |
| D'YOUVILLE CENTER FOR ADVANCE THERAPY | MIDDLESEX | 33 | 1-10 | 1-4 | GOVERNORS CENTER | HAMPDEN | 100 | > 30 | 15 |
| D'YOUVILLE SENIOR CARE | MIDDLESEX | 208 | > 30 | 13 | GREENWOOD NURSING & REHABILITATION CENTER | MIDDLESEX | 36 | 11-30 | 5 |
| EAST LONGMEADOW SKILLED NURSING CENTER | HAMPDEN | 119 | > 30 | 24 | GUARDIAN CENTER (THE) | PLYMOUTH | 123 | > 30 | 17 |
| EASTPOINTE REHAB CENTER | SUFFOLK | 195 | > 30 | 64 | HALCYON HOUSE | ESSEX | 20 | 1-10 | 0 |
| ELAINE CENTER AT HADLEY | HAMPSHIRE | 154 | > 30 | 8 | HALE HOUSE | SUFFOLK | 60 | 0 | 0 |
| ELIOT CENTER FOR HEALTH & REHABILITATION | MIDDLESEX | 114 | > 30 | 9 | HANCOCK PARK REHABILITATION AND NURSING CENTER | NORFOLK | 142 | > 30 | 21 |



Massachusetts Department of Public Health COVID-19 Dashboard - Wednesday, September 02, 2020 COVID Cases and Facility-Reported Deaths in Long Term Care Facilities (4/8) Cumulative data collected as of 9/1/2020

| Facility | County | Total licensed beds | Number of Cases* | COVID-19 Deaths** | Facility | County | Total licensed beds | Number of Cases* | COVID- 19 Deaths** |
|---|------------|---------------------------|------------------------|----------------------|--|------------|---------------------------|------------------------|--------------------------|
| HANNAH B G SHAW HOME FOR THE AGED | PLYMOUTH | 107 | 0 | 0 | JOHN ADAMS HEALTHCARE CENTER | NORFOLK | 71 | 1-10 | 0 |
| HANNAH DUSTON HEALTHCARE CENTER | ESSEX | 128 | > 30 | 23 | JOHN SCOTT HOUSE NURSING & REHABILITATION CENTER | NORFOLK | 138 | > 30 | 26 |
| HARBOR HOUSE NURSING & REHABILITATION CENTER | PLYMOUTH | 142 | > 30 | 29 | JULIAN J LEVITT FAMILY NURSING HOME | HAMPDEN | 200 | > 30 | 66 |
| HATHAWAY MANOR EXTENDED CARE | BRISTOL | 142 | > 30 | 28 | KATZMAN FAMILY CENTER FOR LIVING | SUFFOLK | 120 | > 30 | 55 |
| HATHORNE HILL | ESSEX | 120 | > 30 | 7 | KEYSTONE CENTER | WORCESTER | 106 | 11-30 | 7 |
| HAVENWOOD REST HOME | BRISTOL | 41 | 0 | 0 | KIMBALL FARMS NURSING CARE CENTER | BERKSHIRE | 74 | 1-10 | 0 |
| HEATHWOOD HEALTHCARE | MIDDLESEX | 73 | > 30 | 12 | KNOLLWOOD NURSING CENTER | WORCESTER | 82 | 11-30 | 1-4 |
| HELLENIC NURSING & REHABILITATION CENTER | NORFOLK | 154 | > 30 | 30 | LABELLE'S REST HOME | FRANKLIN | 24 | 0 | 0 |
| HERITAGE HALL EAST | HAMPDEN | 123 | > 30 | 15 | LAFAYETTE REHABILITATION & SKILLED NURSING FACILIT | ESSEX | 65 | > 30 | 14 |
| HERITAGE HALL NORTH | HAMPDEN | 124 | > 30 | 7 | LAKEVIEW HOUSE SKLD NRSG AND RESIDENTIAL CARE FAC | ESSEX | 91 | 0 | 0 |
| HERITAGE HALL SOUTH | HAMPDEN | 122 | > 30 | 5 | LANESSA EXTENDED CARE | WORCESTER | 96 | 1-10 | 0 |
| HERITAGE HALL WEST | HAMPDEN | 164 | > 30 | 23 | LASELL HOUSE | MIDDLESEX | 44 | 0 | 0 |
| HERMITAGE HEALTHCARE (THE) | WORCESTER | 101 | > 30 | 12 | LATHROP HOME | HAMPSHIRE | 39 | 0 | 0 |
| HIGHLANDS THE | WORCESTER | 168 | > 30 | 31 | LAUREL RIDGE REHAB AND SKILLED CARE CENTER | SUFFOLK | 120 | > 30 | 18 |
| HIGHVIEW OF NORTHAMPTON | HAMPSHIRE | 120 | > 30 | 14 | LEDGEWOOD REHABILITATION & SKILLED NURSING CENTER | ESSEX | 123 | > 30 | 11 |
| HILLCREST COMMONS NURSING & REHABILITATION CENTER | BERKSHIRE | 265 | 0 | 0 | LEE HEALTHCARE | BERKSHIRE | 88 | 0 | 0 |
| HILLSIDE REST HOME | ESSEX | 28 | 0 | 0 | LEONARD FLORENCE CENTER FOR LIVING | SUFFOLK | 100 | 11-30 | 1-4 |
| HOLDEN REHABILITATION & NURSING CENTER | WORCESTER | 123 | 11-30 | 7 | LIBERTY COMMONS | BARNSTABLE | 132 | 1-10 | 0 |
| HOLY TRINITY EASTERN ORTHODOX N & R CENTER | WORCESTER | 113 | > 30 | 12 | LIFE CARE CENTER OF ACTON | MIDDLESEX | 155 | > 30 | 17 |
| HOLYOKE HEALTHCARE CENTER | HAMPDEN | 102 | > 30 | 15 | LIFE CARE CENTER OF ATTLEBORO | BRISTOL | 123 | > 30 | 15 |
| HOMESTEAD HALL | WORCESTER | 32 | 0 | 0 | LIFE CARE CENTER OF AUBURN | WORCESTER | 154 | > 30 | 34 |
| HUNT NURSING & REHAB CENTER | ESSEX | 120 | > 30 | 25 | LIFE CARE CENTER OF LEOMINSTER | WORCESTER | 133 | > 30 | 27 |
| IVY HILL COURT | ESSEX | 30 | 0 | 0 | LIFE CARE CENTER OF MERRIMACK VALLEY | MIDDLESEX | 124 | > 30 | 28 |
| JEANNE JUGAN RESIDENCE | MIDDLESEX | 84 | > 30 | 9 | LIFE CARE CENTER OF NASHOBA VALLEY | MIDDLESEX | 120 | > 30 | 27 |
| JEFFREY & SUSAN BRUDNICK CENTER FOR LIVING | ESSEX | 180 | > 30 | 46 | LIFE CARE CENTER OF PLYMOUTH | PLYMOUTH | 150 | > 30 | 25 |
| JESMOND NURSING HOME | ESSEX | 57 | 11-30 | 5 | LIFE CARE CENTER OF RAYNHAM | BRISTOL | 154 | > 30 | 37 |
| JEWISH HEALTHCARE CENTER | WORCESTER | 141 | > 30 | 23 | LIFE CARE CENTER OF STONEHAM | MIDDLESEX | 94 | > 30 | 16 |
| JML CARE CENTER INC | BARNSTABLE | 132 | 11-30 | 5 | LIFE CARE CENTER OF THE NORTH SHORE | ESSEX | 123 | > 30 | 26 |



Massachusetts Department of Public Health COVID-19 Dashboard - Wednesday, September 02, 2020

COVID Cases and Facility-Reported Deaths in Long Term Care Facilities (5/8)

Cumulative data collected as of 9/1/2020

| Facility | County | Total licensed beds | Number of Cases* | COVID-19 Deaths** | Facility | County | Total licensed beds | Number of Cases* | COVID- 19 Deaths** |
|--|------------|---------------------------|------------------------|----------------------|--|-----------|---------------------------|------------------------|--------------------------|
| LIFE CARE CENTER OF THE SOUTH SHORE | PLYMOUTH | 117 | > 30 | 21 | MEADOWS OF CENTRAL MASSACHUSETTS (THE) | WORCESTER | 135 | > 30 | 12 |
| LIFE CARE CENTER OF WEST BRIDGEWATER | PLYMOUTH | 150 | > 30 | 7 | MEADOWS THE | ESSEX | 60 | 11-30 | 5 |
| LIFE CARE CENTER OF WILBRAHAM | HAMPDEN | 123 | > 30 | 15 | MEDFORD REHABILITATION AND NURSING CENTER | MIDDLESEX | 142 | > 30 | 14 |
| LIGHTHOUSE NURSING CARE CENTER | SUFFOLK | 123 | > 30 | 24 | MEDWAY COUNTRY MANOR SKILLED NURSING & REHAB | NORFOLK | 123 | > 30 | 12 |
| LINCOLN HILL MANOR | WORCESTER | 30 | 0 | 0 | MELROSE HEALTHCARE | MIDDLESEX | 106 | > 30 | 12 |
| LINDA MANOR EXTENDED CARE FACILITY | HAMPSHIRE | 123 | > 30 | 0 | MERRIMACK VALLEY HEALTH CENTER | ESSEX | 203 | > 30 | 20 |
| LINDEN PONDS | PLYMOUTH | 132 | > 30 | 6 | MILFORD CENTER | WORCESTER | 135 | > 30 | 11 |
| LONGMEADOW OF TAUNTON | BRISTOL | 100 | > 30 | 11 | MILL POND REST HOME | MIDDLESEX | 27 | 0 | 0 |
| LOOMIS LAKESIDE AT REEDS LANDING | HAMPDEN | 42 | > 30 | 7 | MONT MARIE REHABILITATION & HEALTHCARE CENTER | HAMPDEN | 84 | > 30 | 6 |
| LUTHERAN REHABILITATION & SKILLED CARE CENTER | WORCESTER | 150 | > 30 | 22 | MOUNT CARMEL CARE CENTER | BERKSHIRE | 69 | 1-10 | 0 |
| LYDIA TAFT HOUSE | WORCESTER | 53 | 1-10 | 0 | MOUNT SAINT VINCENT CARE CENTER | HAMPDEN | 125 | > 30 | 13 |
| LYNN HOME FOR ELDERLY PERSONS | ESSEX | 37 | 1-10 | 0 | MT GREYLOCK EXTENDED CARE FACILITY | BERKSHIRE | 100 | 1-10 | 0 |
| LYNN SHORE REST HOME | ESSEX | 34 | 0 | 0 | MT. IDA REST HOME INC. | MIDDLESEX | 18 | 1-10 | 0 |
| M I NURSING & RESTORATIVE CENTER | ESSEX | 250 | > 30 | 58 | MT. PLEASANT HOME | SUFFOLK | 60 | 1-10 | 0 |
| MADONNA MANOR NURSING HOME | BRISTOL | 129 | > 30 | 24 | NEMASKET HEALTHCARE CENTER | PLYMOUTH | 102 | > 30 | 10 |
| MAPLES REHABILITATION & NURSING CENTER | NORFOLK | 144 | > 30 | 10 | NEVILLE CENTER AT FRESH POND FOR NURSING & REHAB | MIDDLESEX | 112 | > 30 | 31 |
| MAPLEWOOD REHAB AND NURSING | ESSEX | 120 | 11-30 | 0 | NEVINS NURSING & REHAB CENTER | ESSEX | 153 | > 30 | 14 |
| MARIAN MANOR | SUFFOLK | 355 | > 30 | 24 | NEW BEDFORD JEWISH CONVALESCENT HOME INC | BRISTOL | 80 | 1-10 | 0 |
| MARIAN MANOR OF TAUNTON | BRISTOL | 116 | > 30 | 5 | NEW ENGLAND HOMES FOR THE DEAF INC | ESSEX | 81 | > 30 | 5 |
| MARILLAC RESIDENCE | NORFOLK | 76 | 1-10 | 0 | NEW ENGLAND PEDIATRIC CARE | MIDDLESEX | 80 | 1-10 | 0 |
| MARISTHILL NURSING & REHABILITATION CENTER | MIDDLESEX | 123 | > 30 | 18 | NEW ENGLAND SINAI HOSPITAL TRANSITIONAL CARE UNIT | NORFOLK | 42 | 11-30 | 0 |
| MARLBOROUGH HILLS REHABILITATION & HLTH CARE CTR | MIDDLESEX | 196 | > 30 | 27 | NEWBRIDGE ON THE CHARLES SKILLED NURSING FACILITY | NORFOLK | 48 | > 30 | 1-4 |
| MARY ANN MORSE NURSING & REHABILITATION | MIDDLESEX | 124 | > 30 | 29 | NEWBURYPORT SOCIETY - OF AGED MEN | ESSEX | 9 | 0 | 0 |
| MARY'S MEADOW AT PROVIDENCE PLACE | HAMPDEN | 40 | 1-10 | 0 | NEWFIELD HOUSE CONVALESCENT HOME | PLYMOUTH | 100 | 11-30 | 7 |
| MASCONOMET HEALTHCARE CENTER | ESSEX | 123 | > 30 | 29 | NEWTON WELLESLEY CENTER FOR ALZHEIMER'S CARE | NORFOLK | 110 | > 30 | 20 |
| MATTAPAN HEALTH & REHABILITATION CENTER | SUFFOLK | 85 | > 30 | 8 | NORTH ADAMS COMMONS NURSING & REHABILITATION CENTE | BERKSHIRE | 119 | 0 | 0 |
| MAYFLOWER PLACE NURSING & REHABILITATION CENTER | BARNSTABLE | 72 | 1-10 | 1-4 | NORTH END REHABILITATION AND HEALTHCARE CENTER | SUFFOLK | 100 | 1-10 | 1-4 |
| MEADOW GREEN NURSING AND REHABILITATION CENTER | MIDDLESEX | 123 | > 30 | 22 | NORTHWOOD REHABILITATION & HEALTHCARE CENTER | MIDDLESEX | 123 | > 30 | 36 |



Massachusetts Department of Public Health COVID-19 Dashboard - Wednesday, September 02, 2020 COVID Cases and Facility-Reported Deaths in Long Term Care Facilities (6/8)

| Facility | County | Total licensed beds | Number of Cases* | COVID-19 Deaths** | Facility | County | Total licensed beds | Number of Cases* | COVID- 19 Deaths** |
|---|------------|---------------------------|------------------------|----------------------|---|------------|---------------------------|------------------------|--------------------------|
| | | Deus | Cases | | | | Deus | Cases | Deatils |
| NORWOOD HEALTHCARE | NORFOLK | 170 | > 30 | 31 | PLEASANT STREET REST HOME INC. | BRISTOL | 60 | 11-30 | 1-4 |
| NOTRE DAME LONG TERM CARE CENTER | WORCESTER | 123 | > 30 | 34 | PLYMOUTH HARBORSIDE HEALTHCARE | PLYMOUTH | 101 | > 30 | 17 |
| OAK KNOLL HEALTHCARE CENTER | MIDDLESEX | 123 | > 30 | 21 | PLYMOUTH REHABILITATION & HEALTH CARE CENTER | PLYMOUTH | 186 | 0 | 0 |
| OAKDALE REHABILITATION & SKILLED NURSING CENTER | WORCESTER | 92 | 1-10 | 0 | POET'S SEAT HEALTH CARE CENTER | FRANKLIN | 63 | > 30 | 16 |
| OAKHILL HEALTHCARE | PLYMOUTH | 123 | > 30 | 7 | POND HOME | NORFOLK | 43 | 11-30 | 0 |
| OAKS THE | BRISTOL | 122 | 1-10 | 0 | POPE NURSING HOME | NORFOLK | 49 | > 30 | 20 |
| OASIS AT DODGE PARK | WORCESTER | 82 | 1-10 | 0 | PORT HEALTHCARE CENTER | ESSEX | 123 | 1-10 | 0 |
| ODD FELLOWS HOME OF MASSACHUSETTS | WORCESTER | 100 | > 30 | 16 | PRESCOTT HOUSE | ESSEX | 126 | 11-30 | 1-4 |
| OOSTERMAN'S MELROSE REST HOME INC | MIDDLESEX | 25 | 0 | 0 | PRESENTATION REHAB AND SKILLED CARE CENTER | SUFFOLK | 122 | > 30 | 25 |
| OUR ISLAND HOME | NANTUCKET | 45 | 0 | 0 | QUABBIN VALLEY HEALTHCARE | WORCESTER | 142 | 1-10 | 0 |
| OUR LADYS HAVEN OF FAIRHAVEN INC | BRISTOL | 117 | > 30 | 26 | QUABOAG REHABILITATION & SKILLED CARE FACILITY | WORCESTER | 166 | > 30 | 0 |
| OVERLOOK MASONIC HEALTH CENTER | WORCESTER | 181 | 11-30 | 0 | QUEEN ANNE NURSING HOME INC | PLYMOUTH | 106 | > 30 | 20 |
| OXFORD REHABILITATION & HEALTH CARE CENTER THE | ESSEX | 120 | > 30 | 8 | QUINCY HEALTH AND REHABILITATION CENTER LLC | NORFOLK | 126 | > 30 | 42 |
| PALM SKILLED NRSING CR & CTR FOR REHAB EXCELLENCE | MIDDLESEX | 124 | > 30 | 31 | RECUPERATIVE SERVICES UNIT-HEBREW REHAB CENTER | SUFFOLK | 50 | > 30 | 0 |
| PALMER HEALTHCARE CENTER | HAMPDEN | 61 | 0 | 0 | REHABILITATION & NURSING CENTER AT EVERETT (THE) | MIDDLESEX | 183 | > 30 | 17 |
| PARK AVENUE HEALTH CENTER | MIDDLESEX | 89 | > 30 | 16 | RENAISSANCE MANOR ON CABOT | HAMPDEN | 61 | 1-10 | 0 |
| PARK PLACE REHABILITATION & SKILLED CARE CENTER | SUFFOLK | 53 | > 30 | 7 | RESERVOIR CENTER FOR HEALTH & REHABILITATION THE | MIDDLESEX | 144 | > 30 | 16 |
| PARKWAY HEALTH AND REHABILITATION CENTER | SUFFOLK | 141 | > 30 | 13 | REVOLUTION CHARLWELL | NORFOLK | 124 | > 30 | 22 |
| PARSONS HILL REHABILITATION & HEALTH CARE CENTER | WORCESTER | 162 | > 30 | 7 | REVOLUTION KIMWELL | BRISTOL | 124 | > 30 | 12 |
| PAVILION THE | BARNSTABLE | 82 | 1-10 | 0 | RIVER TERRACE REHABILITATION AND HEALTHCARE CTR | WORCESTER | 82 | > 30 | 22 |
| PENACOOK PLACE INC | ESSEX | 160 | > 30 | 15 | RIVER VALLEY REST HOME | HAMPSHIRE | 25 | 0 | 0 |
| PENNYLANE | WORCESTER | 26 | 1-10 | 0 | RIVERBEND OF SOUTH NATICK | MIDDLESEX | 55 | 1-10 | 1-4 |
| PETTEE HOUSE | MIDDLESEX | 24 | 0 | 0 | RIVERCREST LONG TERM CARE | MIDDLESEX | 42 | 11-30 | 12 |
| PHILLIPS MANOR NURSING HOME | ESSEX | 29 | 11-30 | 8 | ROCKRIDGE AT LAUREL PARK | HAMPSHIRE | 61 | 0 | 0 |
| PILGRIM REHABILITATION & SKILLED NURSING CENTER | ESSEX | 152 | > 30 | 16 | ROSEWOOD MANOR REST HOME | BARNSTABLE | 33 | 1-10 | 0 |
| PINE KNOLL NURSING CENTER | MIDDLESEX | 81 | > 30 | 18 | ROYAL AT WAYLAND REHABILITATION & NURSING CENTER | MIDDLESEX | 40 | > 30 | 11 |
| PLEASANT ACRES REST HOME LLC | WORCESTER | 14 | 0 | 0 | ROYAL BRAINTREE NURSING AND REHABILITATION CENTER | NORFOLK | 204 | > 30 | 33 |
| PLEASANT BAY OF BREWSTER REHAB CENTER | BARNSTABLE | 135 | > 30 | 19 | ROYAL CAPE COD NURSING & REHABILITATION CENTER | BARNSTABLE | 99 | > 30 | 18 |



Massachusetts Department of Public Health COVID-19 Dashboard - Wednesday, September 02, 2020 COVID Cases and Facility-Reported Deaths in Long Term Care Facilities (7/8) Cumulative data collected as of 9/1/2020

| Facility | County | Total licensed beds | Number of Cases* | COVID-19 Deaths** | Facility | County | Total licensed beds | Number of Cases* | COVID- 19 Deaths** |
|---|------------|---------------------------|------------------------|----------------------|---|------------|---------------------------|------------------------|--------------------------|
| ROYAL MEADOW VIEW CENTER | MIDDLESEX | 113 | > 30 | 13 | SOUTHBRIDGE REHABILITATION & HEALTH CARE CENTER | WORCESTER | 144 | > 30 | 11 |
| ROYAL MEGANSETT NURSING & REHABILITATION | BARNSTABLE | 90 | 11-30 | 0 | SOUTHEAST HEALTH CARE CENTER | BRISTOL | 171 | > 30 | 22 |
| ROYAL NORWELL NURSING & REHABILITATION CENTER LLC | PLYMOUTH | 86 | > 30 | 17 | SOUTHPOINTE REHAB CENTER | BRISTOL | 152 | > 30 | 19 |
| ROYAL NURSING CENTER LLC | BARNSTABLE | 121 | > 30 | 9 | SOUTHSHORE HEALTH CARE CENTER | PLYMOUTH | 96 | > 30 | 15 |
| ROYAL OF COTUIT | BARNSTABLE | 120 | 1-10 | 0 | SOUTHWOOD AT NORWELL NURSING CTR | PLYMOUTH | 142 | 11-30 | 23 |
| ROYAL OF FAIRHAVEN NURSING CENTER | BRISTOL | 107 | 1-10 | 0 | SPAULDING NURSING & THERAPY CENTER - BRIGHTON | SUFFOLK | 123 | 11-30 | 1-4 |
| ROYAL WOOD MILL CENTER | ESSEX | 94 | > 30 | 18 | SPRINGSIDE REHABILITATION AND SKILLED CARE CENTER | BERKSHIRE | 115 | 1-10 | 0 |
| SACHEM CENTER FOR HEALTH & REHABILITATION | PLYMOUTH | 111 | > 30 | 20 | ST CAMILLUS HEALTH CENTER | WORCESTER | 123 | > 30 | 19 |
| SACRED HEART NURSING HOME | BRISTOL | 217 | > 30 | 21 | ST FRANCIS REHABILITATION & NURSING CENTER | WORCESTER | 137 | > 30 | 25 |
| SALEM REHAB CENTER | ESSEX | 123 | > 30 | 23 | ST JOSEPH MANOR HEALTH CARE INC | PLYMOUTH | 118 | > 30 | 32 |
| SANCTA MARIA NURSING FACILITY | MIDDLESEX | 141 | > 30 | 19 | ST JOSEPH REHAB & NURSING CARE CENTER | SUFFOLK | 123 | > 30 | 27 |
| SARAH BRAYTON NURSING CARE CTR | BRISTOL | 183 | > 30 | 22 | ST LUKE'S HOME | HAMPDEN | 89 | 0 | 0 |
| SAUGUS REHAB AND NURSING | ESSEX | 80 | > 30 | 6 | ST MARY HEALTH CARE CENTER | WORCESTER | 172 | > 30 | 38 |
| SAVOY NURSING & REHAB CTR | BRISTOL | 39 | 1-10 | 0 | ST PATRICK'S MANOR | MIDDLESEX | 333 | > 30 | 40 |
| SEA VIEW CONVALESCENT AND NURSING HOME | ESSEX | 62 | 11-30 | 1-4 | STERLING VILLAGE | WORCESTER | 143 | > 30 | 12 |
| SEACOAST NURSING & REHABILITATION CENTER INC | ESSEX | 142 | 1-10 | 0 | STONE REHABILITATION AND SENIOR LIVING | MIDDLESEX | 82 | > 30 | 15 |
| SERENITY HILL NURSING CENTER | NORFOLK | 44 | 11-30 | 1-4 | STONEHEDGE HEALTH CARE CENTER | SUFFOLK | 79 | > 30 | 10 |
| SERENITY REST HOME LLC | PLYMOUTH | 24 | 1-10 | 0 | SUDBURY PINES EXTENDED CARE | MIDDLESEX | 92 | > 30 | 13 |
| SETH MANN 2ND HME FOR AGED/INFI WOM | NORFOLK | 5 | 0 | 0 | SUNNY ACRES NURSING HOME | MIDDLESEX | 93 | 11-30 | 1-4 |
| SEVEN HILLS PEDIATRIC CENTER | MIDDLESEX | 83 | 1-10 | 0 | SUTTON HILL CENTER | ESSEX | 142 | > 30 | 15 |
| SHERRILL HOUSE | SUFFOLK | 196 | > 30 | 32 | SWEET BROOK OF WILLIAMSTOWN REHABILITATION & N CTR*** | BERKSHIRE | 146 | 0 | 0 |
| SHREWSBURY NURSING & REHABILITATION CENTER | WORCESTER | 99 | > 30 | 20 | TERRACES ORLEANS (THE) | BARNSTABLE | 50 | 0 | 0 |
| SIPPICAN HEALTHCARE CENTER | PLYMOUTH | 123 | 1-10 | 0 | THE LELAND HOME | MIDDLESEX | 40 | 1-10 | 0 |
| SKILLED NURSING FACILITY AT NORTH HILL (THE) | NORFOLK | 72 | > 30 | 10 | THOMAS UPHAM HOUSE | NORFOLK | 42 | 1-10 | 0 |
| SOMERSET RIDGE CENTER | BRISTOL | 135 | > 30 | 14 | TIMBERLYN HEIGHTS NURSING AND REHABILITATION | BERKSHIRE | 71 | 1-10 | 0 |
| SOPHIA SNOW HOUSE | SUFFOLK | 36 | 0 | 0 | TIMOTHY DANIELS HOUSE | MIDDLESEX | 40 | 1-10 | 0 |
| SOUTH COVE MANOR NURSING & REHABILITATION CENTER | NORFOLK | 141 | 1-10 | 0 | TOWN AND COUNTRY HEALTH CARE CENTER | MIDDLESEX | 80 | > 30 | 11 |
| SOUTH DENNIS HEALTHCARE | BARNSTABLE | 128 | > 30 | 11 | TREMONT HEALTH CARE CENTER | PLYMOUTH | 104 | > 30 | 15 |



Massachusetts Department of Public Health COVID-19 Dashboard - Wednesday, September 02, 2020 COVID Cases and Facility-Reported Deaths in Long Term Care Facilities (8/8) Cumulative data collected as of 9/1/2020

| Facility | County | Total licensed beds | Number of Cases* | COVID-19 Deaths** | Facility | County | Total licensed beds | Number of Cases* | COVID- 19 Deaths** |
|---|-----------|---------------------------|------------------------|----------------------|---|------------|---------------------------|------------------------|--------------------------|
| | FCCFY | 101 | 20 | 11 | | DEDKCLIDE | 100 | 20 | 24 |
| TWIN OAKS REHAB AND NURSING | ESSEX | 101 | > 30 | 11 | WILLIAMSTOWN COMMONS NURSING & REHAB | BERKSHIRE | 180 | > 30 | 24 |
| VERO HEALTH & REHAB OF HAMPDEN | HAMPDEN | 100 | > 30 | 16 | WILLIMANSETT CENTER EAST | HAMPDEN | 85 | 0 | 0 |
| VERO HEALTH & REHAB OF SOUTH HADLEY | HAMPSHIRE | 132 | > 30 | 26 | WILLIMANSETT CENTER WEST | HAMPDEN | 103 | 0 | 0 |
| VERO HEALTH & REHAB OF WILBRAHAM | HAMPDEN | 135 | > 30 | 22 | WILLOW MANOR | MIDDLESEX | 90 | > 30 | 9 |
| VICTORIA HAVEN NURSING FACILITY | NORFOLK | 31 | 1-10 | 0 | WILLOWBROOK MANOR REST HOME | NORFOLK | 36 | 0 | 0 |
| VILLAGE REST HOME | BRISTOL | 14 | 1-10 | 1-4 | WILLOWS AT WORCESTER (THE) | WORCESTER | 28 | 0 | 0 |
| VILLAGE REST HOME | WORCESTER | 25 | 0 | 0 | WINCHESTER NURSING CENTER INC | MIDDLESEX | 121 | 11-30 | 1-4 |
| VILLAGE REST HOME II OF BROCKTON | PLYMOUTH | 16 | 0 | 0 | WINDEMERE NURSING & REHAB CTR ON MARTHAS VINEYARD | DUKES | 106 | 0 | 0 |
| WACHUSETT MANOR | WORCESTER | 96 | > 30 | 9 | WINDSOR NURSING & RETIREMENT HOME | BARNSTABLE | 120 | 11-30 | 1-4 |
| WAKEFIELD CENTER | MIDDLESEX | 149 | > 30 | 13 | WINGATE AT CHESTNUT HILL | NORFOLK | 135 | > 30 | 13 |
| WALPOLE HEALTHCARE | NORFOLK | 90 | > 30 | 11 | WINGATE AT HARWICH | BARNSTABLE | 135 | > 30 | 21 |
| WAREHAM HEALTHCARE | PLYMOUTH | 175 | 1-10 | 0 | WINGATE AT HAVERHILL | ESSEX | 146 | > 30 | 21 |
| WATERTOWN HEALTH CENTER | MIDDLESEX | 163 | > 30 | 18 | WINGATE AT NEEDHAM | NORFOLK | 142 | > 30 | 23 |
| WATERVIEW LODGE LLC REHABILITATION & HEALTHCARE | MIDDLESEX | 103 | > 30 | 12 | WINGATE AT NORTON | BRISTOL | 106 | 1-10 | 0 |
| WEBSTER MANOR REHABILITATION & HEALTH CARE CENTER | WORCESTER | 135 | > 30 | 13 | WINGATE AT SHARON | NORFOLK | 66 | > 30 | 9 |
| WEBSTER PARK REHABILITATION AND HEALTHCARE CENTER | PLYMOUTH | 110 | > 30 | 15 | WINGATE AT SILVER LAKE | PLYMOUTH | 164 | > 30 | 12 |
| WEDGEMERE HEALTHCARE | BRISTOL | 94 | > 30 | 9 | WINGATE AT WESTON*** | MIDDLESEX | 160 | > 30 | 22 |
| WEST NEWTON HEALTHCARE | MIDDLESEX | 123 | > 30 | 13 | WINTER HILL REST HOME | WORCESTER | 15 | 0 | 0 |
| WEST REVERE HEALTH CENTER | SUFFOLK | 119 | > 30 | 8 | WOBURN NURSING CENTER INC | MIDDLESEX | 140 | > 30 | 21 |
| WEST ROXBURY HEALTH & REHABILITATION CENTER | SUFFOLK | 76 | > 30 | 9 | WORCESTER HEALTH CENTER | WORCESTER | 160 | > 30 | 7 |
| WEST SIDE HOUSE LTC FACILITY | WORCESTER | 91 | > 30 | 10 | WORCESTER REHABILITATION & HEALTH CARE CENTER | WORCESTER | 160 | > 30 | 12 |
| WESTBOROUGH HEALTHCARE | WORCESTER | 117 | > 30 | 23 | | | | | |
| WESTFIELD CENTER | HAMPDEN | 98 | 1-10 | 0 | | | | | |
| WESTFIELD GARDENS NURSING AND REHAB | HAMPDEN | 80 | 0 | 0 | | | | | |
| WESTFORD HOUSE | MIDDLESEX | 123 | > 30 | 5 | | | | | |
| WESTVIEW REST HOME | PLYMOUTH | 20 | 0 | 0 | | | | | |
| WHITTIER BRADFORD TRANSITIONAL CARE UNIT | ESSEX | 20 | 1-10 | 0 | | | | | |
| WHITTIER WESTBOROUGH TRANSITIONAL CARE UNIT | WORCESTER | 19 | 1-10 | 0 | | | | | |



Massachusetts Department of Public Health COVID-19 Dashboard

Long-Term Care Staff Surveillance Testing

- On June 30, the Commonwealth issued an evidence-based surveillance testing policy for long-term care facilities to further support the safe care of vulnerable residents in these settings
- Nursing facilities and rest homes are required to comply with the surveillance testing regimen, and may be subject to financial sanctions for non-compliance
- To determine the cadence of surveillance testing, nursing facilities and rest homes were required to perform baseline testing of at least 90% of staff by July 19th
- Facilities are required to adhere to a surveillance testing regimen based on the results of the baseline testing and adapt such regimen based on the presence of new cases; specifically:
 - If there are new COVID+ cases, the facility must test all staff weekly until there are no new cases for two weeks
 - If there are no new COVID+ cases, the facility must either test all staff, or 30% of staff, bi-weekly, depending on the transmission rates in the facility's EMS region (included in this report)
- This report includes information on what staff surveillance testing regimen each facility is required to adhere to, and the percentage of staff tested during the latest complete testing period

| | Total facilities required to submit testing data | 428 |
|-----------------|--|-----|
| Testing Results | In Compliance (Total facilities attesting to achieving testing threshold) | 74 |
| (through 8/27) | Not in Compliance (Total facilities not achieving testing threshold) | 11 |
| (through 0/21) | Not in Compliance Incomplete Reporting (Total facilities that did not submit complete testing data) | 3 |
| | In progress (Total facilities that are currently in week 1 of a biweekly testing period) | 340 |



| Facility | City/Town | Facility Type | Testing Regimen | Testing Period | Staff Testing Percent | Compliance for Current Period |
|--|--------------|-----------------------------------|-----------------|----------------|--------------------------|----------------------------------|
| ABERJONA NURSING CENTER, INC. | WINCHESTER | Nursing Facility | Biweekly, 30% | 08/20 - 08/27 | In Progress | In Progress |
| ACADEMY MANOR | ANDOVER | Nursing Facility | Weekly, 90% | 08/20 - 08/27 | 98% | In Compliance |
| ADVINIA CARE AT PROVINCETOWN | PROVINCETOWN | Nursing Facility | Biweekly, 30% | 08/20 - 08/27 | In Progress | In Progress |
| ADVOCATE HEALTHCARE OF EAST BOSTON | BOSTON | Nursing Facility | Biweekly, 30% | 08/20 - 08/27 | In Progress | In Progress |
| AGAWAM HEALTHCARE | AGAWAM | Nursing Facility | Biweekly, 30% | 08/20 - 08/27 | In Progress | In Progress |
| ALDEN COURT NURSING CARE & REHAB CTR | FAIRHAVEN | Nursing Facility | Biweekly, 30% | 08/20 - 08/27 | In Progress | In Progress |
| ALLIANCE HEALTH AT ABBOTT | LYNN | Nursing Facility | Biweekly, 30% | 08/20 - 08/27 | In Progress | In Progress |
| ALLIANCE HEALTH AT BALDWINVILLE | TEMPLETON | Nursing Facility | Biweekly, 30% | 08/20 - 08/27 | In Progress | In Progress |
| ALLIANCE HEALTH AT BRAINTREE | BRAINTREE | Nursing Facility | Biweekly, 30% | 08/20 - 08/27 | In Progress | In Progress |
| ALLIANCE HEALTH AT DEVEREUX | MARBLEHEAD | Nursing Facility | Biweekly, 30% | 08/20 - 08/27 | In Progress | In Progress |
| ALLIANCE HEALTH AT MARIE ESTHER | MARLBOROUGH | Nursing Facility and Rest Home | Biweekly, 30% | 08/20 - 08/27 | In Progress | In Progress |
| ALLIANCE HEALTH AT MARINA BAY | QUINCY | Nursing Facility | Weekly, 90% | 08/20 - 08/27 | 94% | In Compliance |
| ALLIANCE HEALTH AT ROSEWOOD | PEABODY | Nursing Facility | Biweekly, 30% | 08/20 - 08/27 | In Progress | In Progress |
| ALLIANCE HEALTH AT WEST ACRES | BROCKTON | Nursing Facility | Biweekly, 30% | 08/20 - 08/27 | In Progress | In Progress |
| ANN'S REST HOME | DORCHESTER | Rest Home | Biweekly, 30% | 08/20 - 08/27 | In Progress | In Progress |
| APPLE VALLEY CENTER | AYER | Nursing Facility | Biweekly, 30% | 08/13 - 08/27 | 86% | In Compliance |
| APPLEWOOD A HOME FOR ELDERS | ATHOL | Rest Home | Biweekly, 30% | 08/20 - 08/27 | In Progress | In Progress |
| ARMENIAN NURSING & REHAB. CTR. | BOSTON | Nursing Facility | Biweekly, 30% | 08/20 - 08/27 | In Progress | In Progress |
| ATTLEBORO HEALTHCARE | ATTLEBORO | Nursing Facility | Biweekly, 30% | 08/20 - 08/27 | In Progress | In Progress |
| BAKER KATZ SKILLED NURSING & REHAB CTR | HAVERHILL | Nursing Facility | Biweekly, 30% | 08/20 - 08/27 | In Progress | In Progress |
| BAYPATH AT DUXBURY NURSING & REHAB | DUXBURY | Nursing Facility | Weekly, 90% | 08/20 - 08/27 | 92% | In Compliance |
| BAYPOINTE REHAB CENTER | BROCKTON | Nursing Facility | Biweekly, 30% | 08/20 - 08/27 | In Progress | In Progress |
| BEAR HILL HEALTHCARE AND REHABILITATION CENTER | STONEHAM | Nursing Facility | Biweekly, 30% | 08/20 - 08/27 | In Progress | In Progress |
| BEAR MOUNTAIN AT ANDOVER | ANDOVER | Nursing Facility | Biweekly, 30% | 08/20 - 08/27 | In Progress | In Progress |
| BEAR MOUNTAIN AT READING | READING | Nursing Facility | Weekly, 90% | 08/20 - 08/27 | 91% | In Compliance |
| BEAR MOUNTAIN AT SUDBURY | SUDBURY | Nursing Facility | Biweekly, 30% | 08/20 - 08/27 | In Progress | In Progress |



| Facility | City/Town | Facility Type | Testing Regimen | Testing Period | Staff Testing Percent | Compliance for Current Period |
|---|------------------|-----------------------------------|-----------------|----------------|--------------------------|--|
| BEAR MOUNTAIN AT WEST SPRINGFIELD | WEST SPRINGFIELD | Nursing Facility | Biweekly, 30% | 08/20 - 08/27 | In Progress | In Progress |
| BEAR MOUNTAIN AT WORCESTER | WORCESTER | Nursing Facility | Biweekly, 30% | 08/20 - 08/27 | In Progress | In Progress |
| BEAUMONT AT UNIVERSITY CAMPUS | WORCESTER | Nursing Facility | Biweekly, 30% | 08/20 - 08/27 | In Progress | In Progress |
| BEAUMONT REHAB & SKD NATICK | NATICK | Nursing Facility | Weekly, 90% | 08/20 - 08/27 | 0% | Not In Compliance (Incomplete Reporting) |
| BEAUMONT REHAB & SKD NORTHBOROUGH | NORTHBOROUGH | Nursing Facility | Biweekly, 30% | 08/20 - 08/27 | In Progress | In Progress |
| BEAUMONT REHAB & SKD NORTHBRIDGE | NORTHBRIDGE | Nursing Facility | Biweekly, 30% | 08/20 - 08/27 | In Progress | In Progress |
| BEAUMONT REHAB & SKD WESTBOROUGH | WESTBOROUGH | Nursing Facility | Biweekly, 30% | 08/20 - 08/27 | In Progress | In Progress |
| BEAVEN KELLY HOME | HOLYOKE | Rest Home | Biweekly, 30% | 08/20 - 08/27 | In Progress | In Progress |
| BELMONT MANOR NURSING HOME | BELMONT | Nursing Facility | Biweekly, 30% | 08/20 - 08/27 | In Progress | In Progress |
| BELVIDERE HEALTHCARE CENTER | LOWELL | Nursing Facility | Biweekly, 30% | 08/20 - 08/27 | In Progress | In Progress |
| BENJAMIN HEALTHCARE CENTER | BOSTON | Nursing Facility | Biweekly, 30% | 08/20 - 08/27 | In Progress | In Progress |
| BERKELEY RETIREMENT HOME | LAWRENCE | Nursing Facility and Rest Home | Biweekly, 30% | 08/20 - 08/27 | In Progress | In Progress |
| BERKSHIRE REHABILITATION & SKILLED CARE CENTER | SANDISFIELD | Nursing Facility | Biweekly, 30% | 08/20 - 08/27 | In Progress | In Progress |
| BETHANY SKILLED NURSING FACILITY | FRAMINGHAM | Nursing Facility and Rest Home | Biweekly, 30% | 08/13 - 08/27 | 38% | In Compliance |
| BLAIRE HOUSE LTCF MILFORD | MILFORD | Nursing Facility | Biweekly, 30% | 08/20 - 08/27 | In Progress | In Progress |
| BLAIRE HOUSE LTCF TEWKSBURY | TEWKSBURY | Nursing Facility | Biweekly, 30% | 08/20 - 08/27 | In Progress | In Progress |
| BLAIRE HOUSE LTCF WORCESTER | WORCESTER | Nursing Facility | Biweekly, 30% | 08/20 - 08/27 | In Progress | In Progress |
| BLUE HILLS HEALTH & REHAB | STOUGHTON | Nursing Facility | Biweekly, 30% | 08/13 - 08/27 | 100% | In Compliance |
| BLUEBERRY HILL REHAB & HEALTHCARE CTR | BEVERLY | Nursing Facility | Weekly, 90% | 08/20 - 08/27 | 100% | In Compliance |
| BOSTON HOME | BOSTON | Nursing Facility | Biweekly, 30% | 08/20 - 08/27 | In Progress | In Progress |
| BOSTONIAN NURSING CARE & REHABILITATION CTR, THE | BOSTON | Nursing Facility | Biweekly, 30% | 08/20 - 08/27 | In Progress | In Progress |
| BOURNE MANOR EXT CARE FACILITY | BOURNE | Nursing Facility | Biweekly, 30% | 08/20 - 08/27 | In Progress | In Progress |
| BRAINTREE MANOR HEALTHCARE | BRAINTREE | Nursing Facility | Biweekly, 30% | 08/20 - 08/27 | In Progress | In Progress |



| Facility | City/Town | Facility Type | Testing Regimen | Testing Period | Staff Testing Percent | Compliance for Current Period |
|--|-----------------|-----------------------------------|-----------------|----------------|--------------------------|----------------------------------|
| BRANDON WOODS OF DARTMOUTH | DARTMOUTH | Nursing Facility | Biweekly, 30% | 08/20 - 08/27 | In Progress | In Progress |
| BRANDON WOODS OF NEW BEDFORD | NEW BEDFORD | Nursing Facility | Biweekly, 30% | 08/20 - 08/27 | In Progress | In Progress |
| BRENTWOOD REHAB & HEALTHCARE CTR | DANVERS | Nursing Facility | Biweekly, 30% | 08/20 - 08/27 | In Progress | In Progress |
| BRIARWOOD REHAB & HEALTHCARE CTR | NEEDHAM | Nursing Facility | Biweekly, 30% | 08/13 - 08/27 | 100% | In Compliance |
| BRIDGEWATER NURSING HOME | BRIDGEWATER | Nursing Facility | Biweekly, 30% | 08/20 - 08/27 | In Progress | In Progress |
| BRIGHAM HEALTH & REHAB CENTER LLC | NEWBURYPORT | Nursing Facility | Biweekly, 30% | 08/20 - 08/27 | In Progress | In Progress |
| BRIGHTON HOUSE REHAB & NURSING CTR | BOSTON | Nursing Facility | Biweekly, 30% | 08/20 - 08/27 | In Progress | In Progress |
| BROCKTON HEALTH CENTER | BROCKTON | Nursing Facility | Weekly, 90% | 08/20 - 08/27 | 92% | In Compliance |
| BROOK HAVEN ASSISTED CARE, INC. | WEST BROOKFIELD | Rest Home | Biweekly, 30% | 08/20 - 08/27 | In Progress | In Progress |
| BROOKSIDE REHAB & HEALTHCARE CENTER | WEBSTER | Nursing Facility | Biweekly, 30% | 08/20 - 08/27 | In Progress | In Progress |
| BRUSH HILL CARE CENTER | MILTON | Nursing Facility | Biweekly, 30% | 08/20 - 08/27 | In Progress | In Progress |
| BUCKLEY-GREENFIELD HEALTHCARE CTR | GREENFIELD | Nursing Facility | Biweekly, 30% | 08/20 - 08/27 | In Progress | In Progress |
| BURGOYNE REST HOME | BOSTON | Rest Home | Biweekly, 30% | 08/20 - 08/27 | In Progress | In Progress |
| CALDWELL HOME - EXTENDED CARE | FITCHBURG | Rest Home | Biweekly, 30% | 08/20 - 08/27 | In Progress | In Progress |
| CAMBRIDGE REHAB & NURSING CTR | CAMBRIDGE | Nursing Facility | Biweekly, 30% | 08/20 - 08/27 | In Progress | In Progress |
| CAMPION HEALTH & WELLNESS, INC | WESTON | Nursing Facility and Rest Home | Biweekly, 30% | 08/20 - 08/27 | In Progress | In Progress |
| CAPE HERITAGE REHAB & HLTH CARE CTR | SANDWICH | Nursing Facility | Biweekly, 30% | 08/20 - 08/27 | In Progress | In Progress |
| CAPE REGENCY REHAB & HLTH CARE CTR | BARNSTABLE | Nursing Facility | Biweekly, 30% | 08/20 - 08/27 | In Progress | In Progress |
| CAPE WINDS REST HOME OF SANDWICH | SANDWICH | Rest Home | Biweekly, 30% | 08/20 - 08/27 | In Progress | In Progress |
| CAPE WINDS RH OF HYANNIS | BARNSTABLE | Rest Home | Biweekly, 30% | 08/20 - 08/27 | In Progress | In Progress |
| CARDIGAN NURSING & REHABILITATION CTR | SCITUATE | Nursing Facility | Biweekly, 30% | 08/20 - 08/27 | In Progress | In Progress |
| CARE ONE AT BROOKLINE | BROOKLINE | Nursing Facility | Biweekly, 30% | 08/20 - 08/27 | In Progress | In Progress |
| CARE ONE AT CONCORD | CONCORD | Nursing Facility | Biweekly, 30% | 08/20 - 08/27 | In Progress | In Progress |
| CARE ONE AT ESSEX PARK | BEVERLY | Nursing Facility | Biweekly, 30% | 08/20 - 08/27 | In Progress | In Progress |
| CARE ONE AT HOLYOKE | HOLYOKE | Nursing Facility | Weekly, 90% | 08/20 - 08/27 | 98% | In Compliance |
| CARE ONE AT LEXINGTON | LEXINGTON | Nursing Facility | Biweekly, 30% | 08/20 - 08/27 | In Progress | In Progress |



| Facility | City/Town | Facility Type | Testing Regimen | Testing Period | Staff Testing Percent | Compliance for Current Period |
|--|--------------------|-----------------------------------|-----------------|----------------|--------------------------|----------------------------------|
| CARE ONE AT LOWELL | LOWELL | Nursing Facility | Weekly, 90% | 08/20 - 08/27 | 33% | Not In Compliance |
| CARE ONE AT MILLBURY | MILLBURY | Nursing Facility | Biweekly, 30% | 08/20 - 08/27 | In Progress | In Progress |
| CARE ONE AT NEW BEDFORD | NEW BEDFORD | Nursing Facility | Weekly, 90% | 08/20 - 08/27 | 3% | Not In Compliance |
| CARE ONE AT NEWTON | NEWTON | Nursing Facility | Biweekly, 30% | 08/20 - 08/27 | In Progress | In Progress |
| CARE ONE AT NORTHAMPTON | NORTHAMPTON | Nursing Facility | Biweekly, 30% | 08/20 - 08/27 | In Progress | In Progress |
| CARE ONE AT PEABODY | PEABODY | Nursing Facility | Biweekly, 30% | 08/20 - 08/27 | In Progress | In Progress |
| CARE ONE AT RANDOLPH | RANDOLPH | Nursing Facility | Biweekly, 30% | 08/20 - 08/27 | In Progress | In Progress |
| CARE ONE AT REDSTONE | EAST LONGMEADOW | Nursing Facility | Weekly, 90% | 08/20 - 08/27 | 100% | In Compliance |
| CARE ONE AT WEYMOUTH | WEYMOUTH | Nursing Facility | Biweekly, 30% | 08/20 - 08/27 | In Progress | In Progress |
| CARE ONE AT WILMINGTON | WILMINGTON | Nursing Facility | Biweekly, 30% | 08/20 - 08/27 | In Progress | In Progress |
| CARLETON-WILLARD VILLAGE RETIREMENT & NURSING CTR | BEDFORD | Nursing Facility and Rest Home | Biweekly, 30% | 08/20 - 08/27 | In Progress | In Progress |
| CARLYLE HOUSE | FRAMINGHAM | Nursing Facility | Biweekly, 30% | 08/20 - 08/27 | In Progress | In Progress |
| CARVALHO GROVE HEALTH AND REHABILITATION CENTER | FALL RIVER | Nursing Facility | Biweekly, 30% | 08/20 - 08/27 | In Progress | In Progress |
| CASA DE RAMANA REHABILITATION CENTER | FRAMINGHAM | Nursing Facility | Weekly, 90% | 08/20 - 08/27 | 98% | In Compliance |
| CATHOLIC MEMORIAL HOME | FALL RIVER | Nursing Facility | Weekly, 90% | 08/20 - 08/27 | 91% | In Compliance |
| CEDAR VIEW REHAB & HEALTHCARE CTR | METHUEN | Nursing Facility | Biweekly, 30% | 08/20 - 08/27 | In Progress | In Progress |
| CEDARWOOD GARDENS | FRANKLIN | Nursing Facility | Biweekly, 30% | 08/20 - 08/27 | In Progress | In Progress |
| CENTER FOR EXTENDED CARE AT AMHERST | AMHERST | Nursing Facility | Weekly, 90% | 08/20 - 08/27 | 82% | Not In Compliance |
| CHAPIN CENTER | SPRINGFIELD | Nursing Facility | Weekly, 90% | 08/20 - 08/27 | 94% | In Compliance |
| CHARLENE MANOR EXT. CARE FAC. | GREENFIELD | Nursing Facility | Biweekly, 30% | 08/20 - 08/27 | In Progress | In Progress |
| CHARLTON MANOR RH, INC. | CHARLTON | Rest Home | Biweekly, 30% | 08/13 - 08/27 | 100% | In Compliance |
| CHESTNUT HILL OF EAST LONGMEADOW | EAST LONGMEADOW | Nursing Facility | Weekly, 90% | 08/20 - 08/27 | 100% | In Compliance |
| CHESTNUT WOODS REHAB & HEALTHCARE CTR | SAUGUS | Nursing Facility | Biweekly, 30% | 08/20 - 08/27 | In Progress | In Progress |
| CHETWYNDE HEALTHCARE | NEWTON | Nursing Facility | Biweekly, 30% | 08/20 - 08/27 | In Progress | In Progress |



| Facility | City/Town | Facility Type | Testing Regimen | Testing Period | Staff Testing Percent | Compliance for Current Period |
|--|---------------|------------------|-----------------|----------------|--------------------------|----------------------------------|
| CHICOPEE REHABILITATION AND NURSING CENTER | CHICOPEE | Nursing Facility | Weekly, 90% | 08/20 - 08/27 | 93% | In Compliance |
| CHILTON HOUSE REST HOME | PLYMOUTH | Rest Home | Biweekly, 30% | 08/20 - 08/27 | In Progress | In Progress |
| CHRISTOPHER HOUSE OF WORCESTER | WORCESTER | Nursing Facility | Biweekly, 30% | 08/13 - 08/27 | 45% | In Compliance |
| CLIFTON REHABILITATIVE NURG. CTR | SOMERSET | Nursing Facility | Biweekly, 30% | 08/13 - 08/27 | 39% | In Compliance |
| COLEMAN HOUSE | NORTHBOROUGH | Nursing Facility | Biweekly, 30% | 08/20 - 08/27 | In Progress | In Progress |
| COLONY CENTER HEALTH & REHAB | ABINGTON | Nursing Facility | Biweekly, 30% | 08/20 - 08/27 | In Progress | In Progress |
| CONTINUING CARE II AT BROOKSBY VILLAGE | PEABODY | Nursing Facility | Biweekly, 30% | 08/20 - 08/27 | In Progress | In Progress |
| COPLEY AT STOUGHTON NURG.CARE CTR | STOUGHTON | Nursing Facility | Biweekly, 30% | 08/20 - 08/27 | In Progress | In Progress |
| COUNTRY CENTER FOR HEALTH & REHAB | NEWBURYPORT | Nursing Facility | Biweekly, 30% | 08/20 - 08/27 | In Progress | In Progress |
| COUNTRY GARDENS HEALTH & REHAB CENTER | SWANSEA | Nursing Facility | Biweekly, 30% | 08/20 - 08/27 | In Progress | In Progress |
| COUNTRYSIDE HEALTH CARE OF MILFORD | MILFORD | Nursing Facility | Biweekly, 30% | 08/20 - 08/27 | In Progress | In Progress |
| COURTYARD NURSING CARE CENTER | MEDFORD | Nursing Facility | Biweekly, 30% | 08/20 - 08/27 | In Progress | In Progress |
| CRANEVILLE PLACE AT DALTON | DALTON | Nursing Facility | Biweekly, 30% | 08/20 - 08/27 | In Progress | In Progress |
| CRESCENT MANOR REST HOME | GRAFTON | Rest Home | Biweekly, 30% | 08/20 - 08/27 | In Progress | In Progress |
| CUSHING MANOR COMM.SUPP.FAC.,INC. | BOSTON | Rest Home | Biweekly, 30% | 08/20 - 08/27 | In Progress | In Progress |
| D'YOUVILLE SENIOR CARE | LOWELL | Nursing Facility | Biweekly, 30% | 08/20 - 08/27 | In Progress | In Progress |
| DAGGETT-CRANDALL NEWCOMB HOME | NORTON | Rest Home | Biweekly, 30% | 08/20 - 08/27 | In Progress | In Progress |
| DALTON REST HOME | WORCESTER | Rest Home | Biweekly, 30% | 08/20 - 08/27 | In Progress | In Progress |
| DARTMOUTH MANOR REST HOME | DARTMOUTH | Rest Home | Biweekly, 30% | 08/20 - 08/27 | In Progress | In Progress |
| DAUGHTERS OF ST. PAUL RESIDENTIAL CARE FACILITY | JAMAICA PLAIN | Rest Home | Biweekly, 30% | 08/20 - 08/27 | In Progress | In Progress |
| DAVENPORT MEMORIAL HOME | MALDEN | Rest Home | Weekly, 90% | 08/20 - 08/27 | 0% | Not In Compliance |
| DAY BROOK VILLAGE SENIOR LIVING | HOLYOKE | Nursing Facility | Weekly, 90% | 08/20 - 08/27 | 58% | Not In Compliance |
| DEDHAM HEALTHCARE | DEDHAM | Nursing Facility | Biweekly, 30% | 08/20 - 08/27 | In Progress | In Progress |
| DEN-MAR HEALTH AND REHABILITATION CENTER | ROCKPORT | Nursing Facility | Biweekly, 30% | 08/20 - 08/27 | In Progress | In Progress |
| DEXTER HOUSE HEALTHCARE | MALDEN | Nursing Facility | Biweekly, 30% | 08/20 - 08/27 | In Progress | In Progress |
| DODGE PARK REST HOME | WORCESTER | Rest Home | Biweekly, 30% | 08/20 - 08/27 | In Progress | In Progress |
| DONNA KAY REST HOME | WORCESTER | Rest Home | Biweekly, 30% | 08/20 - 08/27 | In Progress | In Progress |



| Facility | City/Town | Facility Type | Testing Regimen | Testing Period | Staff Testing Percent | Compliance for Current Period |
|---|---------------------|------------------|-----------------|----------------|--------------------------|----------------------------------|
| DWYER HOME | WEYMOUTH | Nursing Facility | Weekly, 90% | 08/20 - 08/27 | 19% | Not In Compliance |
| EAST LONGMEADOW SKILLED NURSING CENTER | EAST LONGMEADOW | Nursing Facility | Biweekly, 30% | 08/20 - 08/27 | In Progress | In Progress |
| EASTPOINTE REHAB CENTER | CHELSEA | Nursing Facility | Biweekly, 30% | 08/20 - 08/27 | In Progress | In Progress |
| ELAINE CENTER AT HADLEY | HADLEY | Nursing Facility | Biweekly, 30% | 08/20 - 08/27 | In Progress | In Progress |
| ELIOT CENTER FOR HEALTH & REHABILITATION | NATICK | Nursing Facility | Biweekly, 30% | 08/20 - 08/27 | In Progress | In Progress |
| ELIZABETH CATHERINE REST HOME | WEYMOUTH | Rest Home | Biweekly, 30% | 08/20 - 08/27 | In Progress | In Progress |
| ELIZABETH SETON | WELLESLEY | Nursing Facility | Biweekly, 30% | 08/13 - 08/27 | 38% | In Compliance |
| ELLEN RICE REST HOME | SPRINGFIELD | Rest Home | Biweekly, 30% | 08/20 - 08/27 | In Progress | In Progress |
| ELLIS NURSING HOME (THE) | NORWOOD | Nursing Facility | Biweekly, 30% | 08/20 - 08/27 | In Progress | In Progress |
| FAIRHAVEN HEALTHCARE CENTER | LOWELL | Nursing Facility | Biweekly, 30% | 08/20 - 08/27 | In Progress | In Progress |
| FAIRMOUNT REST HOME | HYDE PARK | Rest Home | Biweekly, 30% | 08/20 - 08/27 | In Progress | In Progress |
| FAIRVIEW COMMONS NURSING & REHABILITATION CENTER | GREAT BARRINGTON | Nursing Facility | Biweekly, 30% | 08/20 - 08/27 | In Progress | In Progress |
| FALL RIVER HEALTHCARE | FALL RIVER | Nursing Facility | Weekly, 90% | 08/20 - 08/27 | 91% | In Compliance |
| FALL RIVER JEWISH HOME, INC | FALL RIVER | Nursing Facility | Weekly, 90% | 08/20 - 08/27 | 92% | In Compliance |
| FARREN CARE CENTER | MONTAGUE | Nursing Facility | Biweekly, 30% | 08/20 - 08/27 | In Progress | In Progress |
| FITCH HOME, INC. (THE) | MELROSE | Rest Home | Biweekly, 30% | 08/20 - 08/27 | In Progress | In Progress |
| FITCHBURG HEALTHCARE | FITCHBURG | Nursing Facility | Biweekly, 30% | 08/20 - 08/27 | In Progress | In Progress |
| FITCHBURG REHABILITATION AND NURSING CENTER | FITCHBURG | Nursing Facility | Biweekly, 30% | 08/20 - 08/27 | In Progress | In Progress |
| FULLER HOUSE OF STONEHAM REST HOME | STONEHAM | Rest Home | Biweekly, 30% | 08/20 - 08/27 | In Progress | In Progress |
| GARDEN PLACE HEALTHCARE | ATTLEBORO | Nursing Facility | Biweekly, 30% | 08/20 - 08/27 | In Progress | In Progress |
| GARDNER REHABILITATION AND NURSING CENTER | GARDNER | Nursing Facility | Biweekly, 30% | 08/20 - 08/27 | In Progress | In Progress |
| GERMAN CENTER FOR EXTENDED CARE | BOSTON | Nursing Facility | Biweekly, 30% | 08/20 - 08/27 | In Progress | In Progress |
| GLEN RIDGE NURSING CARE CENTER | MEDFORD | Nursing Facility | Biweekly, 30% | 08/20 - 08/27 | In Progress | In Progress |
| GLOUCESTER HEALTHCARE | GLOUCESTER | Nursing Facility | Biweekly, 30% | 08/20 - 08/27 | In Progress | In Progress |
| GOVERNORS CENTER | WESTFIELD | Nursing Facility | Biweekly, 30% | 08/20 - 08/27 | In Progress | In Progress |



| Facility | City/Town | Facility Type | Testing Regimen | Testing Period | Staff Testing Percent | Compliance for Current Period |
|--|---------------|-----------------------------------|-----------------|----------------|--------------------------|----------------------------------|
| GREENWOOD NURSING & REHABILITATION CENTER | WAKEFIELD | Nursing Facility | Biweekly, 30% | 08/20 - 08/27 | In Progress | In Progress |
| GUARDIAN CENTER (THE) | BROCKTON | Nursing Facility | Biweekly, 30% | 08/20 - 08/27 | In Progress | In Progress |
| HALCYON HOUSE | METHUEN | Rest Home | Weekly, 90% | 08/20 - 08/27 | 100% | In Compliance |
| HALE-BARNARD CORPORATION | BOSTON | Rest Home | Biweekly, 30% | 08/20 - 08/27 | In Progress | In Progress |
| HANCOCK PARK REHABILITATION AND NURSING CENTER | QUINCY | Nursing Facility | Biweekly, 30% | 08/20 - 08/27 | In Progress | In Progress |
| HANNAH B G SHAW HOME FOR THE AGED | MIDDLEBOROUGH | Nursing Facility and Rest Home | Biweekly, 30% | 08/20 - 08/27 | In Progress | In Progress |
| HANNAH DUSTON HEALTHCARE CENTER | HAVERHILL | Nursing Facility | Biweekly, 30% | 08/20 - 08/27 | In Progress | In Progress |
| HARBOR HOUSE NURSING & REHABILITATION CENTER | HINGHAM | Nursing Facility | Biweekly, 30% | 08/20 - 08/27 | In Progress | In Progress |
| HATHAWAY MANOR EXTENDED CARE | NEW BEDFORD | Nursing Facility | Biweekly, 30% | 08/20 - 08/27 | In Progress | In Progress |
| HATHORNE HILL | DANVERS | Nursing Facility | Biweekly, 30% | 08/20 - 08/27 | In Progress | In Progress |
| HAVENWOOD REST HOME | NEW BEDFORD | Rest Home | Biweekly, 30% | 08/20 - 08/27 | In Progress | In Progress |
| HEATHWOOD HEALTHCARE | NEWTON | Nursing Facility | Biweekly, 30% | 08/20 - 08/27 | In Progress | In Progress |
| HELLENIC NURSING & REHABILITATION CENTER | CANTON | Nursing Facility | Biweekly, 30% | 08/20 - 08/27 | In Progress | In Progress |
| HERITAGE HALL EAST | AGAWAM | Nursing Facility | Biweekly, 30% | 08/20 - 08/27 | In Progress | In Progress |
| HERITAGE HALL NORTH | AGAWAM | Nursing Facility | Weekly, 90% | 08/20 - 08/27 | 100% | In Compliance |
| HERITAGE HALL SOUTH | AGAWAM | Nursing Facility | Weekly, 90% | 08/20 - 08/27 | 98% | In Compliance |
| HERITAGE HALL WEST | AGAWAM | Nursing Facility | Biweekly, 30% | 08/20 - 08/27 | In Progress | In Progress |
| HERMITAGE HEALTHCARE (THE) | WORCESTER | Nursing Facility | Biweekly, 30% | 08/20 - 08/27 | In Progress | In Progress |
| HIGHLANDS, THE | FITCHBURG | Nursing Facility | Biweekly, 30% | 08/20 - 08/27 | In Progress | In Progress |
| HIGHVIEW OF NORTHAMPTON | NORTHAMPTON | Nursing Facility | Weekly, 90% | 08/20 - 08/27 | 100% | In Compliance |
| HILLCREST COMMONS NURSING & REHABILITATION CENTER | PITTSFIELD | Nursing Facility | Biweekly, 30% | 08/20 - 08/27 | In Progress | In Progress |
| HILLSIDE REST HOME | AMESBURY | Rest Home | Biweekly, 30% | 08/20 - 08/27 | In Progress | In Progress |
| HOLDEN REHABILITATION & NURSING CENTER | HOLDEN | Nursing Facility | Biweekly, 30% | 08/20 - 08/27 | In Progress | In Progress |
| HOLY TRINITY EASTERN ORTHODOX N & R CENTER | WORCESTER | Nursing Facility | Biweekly, 30% | 08/20 - 08/27 | In Progress | In Progress |



| Facility | City/Town | Facility Type | Testing Regimen | Testing Period | Staff Testing Percent | Compliance for Current Period |
|--|-------------|-----------------------------------|-----------------|----------------|--------------------------|----------------------------------|
| HOLYOKE HEALTHCARE CENTER | HOLYOKE | Nursing Facility | Weekly, 90% | 08/20 - 08/27 | 75% | Not In Compliance |
| HOME FOR AGED WOMEN-BROOKHOUSE | SALEM | Rest Home | Biweekly, 30% | 08/20 - 08/27 | In Progress | In Progress |
| HOMESTEAD HALL | WORCESTER | Rest Home | Biweekly, 30% | 08/20 - 08/27 | In Progress | In Progress |
| HUNT NURSING & REHAB CENTER | DANVERS | Nursing Facility | Biweekly, 30% | 08/20 - 08/27 | In Progress | In Progress |
| IVY HILL COURT, INC | HAVERHILL | Rest Home | Biweekly, 30% | 08/20 - 08/27 | In Progress | In Progress |
| JEANNE JUGAN RESIDENCE | SOMERVILLE | Nursing Facility and Rest Home | Biweekly, 30% | 08/20 - 08/27 | In Progress | In Progress |
| JEFFREY & SUSAN BRUDNICK CENTER FOR LIVING | PEABODY | Nursing Facility | Weekly, 90% | 08/20 - 08/27 | 95% | In Compliance |
| JESMOND NURSING HOME | NAHANT | Nursing Facility | Biweekly, 30% | 08/20 - 08/27 | In Progress | In Progress |
| JEWISH HEALTHCARE CENTER | WORCESTER | Nursing Facility | Biweekly, 30% | 08/20 - 08/27 | In Progress | In Progress |
| JML CARE CENTER INC | FALMOUTH | Nursing Facility | Biweekly, 30% | 08/20 - 08/27 | In Progress | In Progress |
| JOHN ADAMS HEALTHCARE CENTER | QUINCY | Nursing Facility | Biweekly, 30% | 08/13 - 08/27 | 69% | In Compliance |
| JOHN SCOTT HOUSE NURSING & REHABILITATION CENTER | BRAINTREE | Nursing Facility | Biweekly, 30% | 08/20 - 08/27 | In Progress | In Progress |
| JULIAN J LEVITT FAMILY NURSING HOME | LONGMEADOW | Nursing Facility | Biweekly, 30% | 08/13 - 08/27 | 100% | In Compliance |
| KATZMAN FAMILY CENTER FOR LIVING | CHELSEA | Nursing Facility | Biweekly, 30% | 08/20 - 08/27 | In Progress | In Progress |
| KEYSTONE CENTER | LEOMINSTER | Nursing Facility | Biweekly, 30% | 08/20 - 08/27 | In Progress | In Progress |
| KIMBALL FARMS NURSING CARE CENTER | LENOX | Nursing Facility | Biweekly, 30% | 08/20 - 08/27 | In Progress | In Progress |
| KNOLLWOOD NURSING CENTER | WORCESTER | Nursing Facility | Weekly, 90% | 08/20 - 08/27 | 93% | In Compliance |
| LABELLE'S REST HOME | SHELBURNE | Rest Home | Biweekly, 30% | 08/20 - 08/27 | In Progress | In Progress |
| LAFAYETTE REHABILITATION & SKILLED NURSING FACILITY | MARBLEHEAD | Nursing Facility | Biweekly, 30% | 08/20 - 08/27 | In Progress | In Progress |
| LAKEVIEW HOUSE SKLD NRSG AND RESIDENTIAL CARE FAC | HAVERHILL | Nursing Facility and Rest Home | Biweekly, 30% | 08/20 - 08/27 | In Progress | In Progress |
| LANESSA EXTENDED CARE | WEBSTER | Nursing Facility | Biweekly, 30% | 08/20 - 08/27 | In Progress | In Progress |
| LATHROP HOME | NORTHAMPTON | Rest Home | Biweekly, 30% | 08/20 - 08/27 | In Progress | In Progress |
| LAUREL RIDGE REHAB AND SKILLED CARE CENTER | BOSTON | Nursing Facility | Weekly, 90% | 08/20 - 08/27 | 99% | In Compliance |



| Facility | City/Town | Facility Type | Testing Regimen | Testing Period | Staff Testing Percent | Compliance for Current Period |
|--|---------------------|-----------------------------------|-----------------|----------------|--------------------------|----------------------------------|
| LEDGEWOOD REHABILITATION & SKILLED NURSING CENTER | BEVERLY | Nursing Facility | Biweekly, 30% | 08/20 - 08/27 | In Progress | In Progress |
| LEE HEALTHCARE | LEE | Nursing Facility | Biweekly, 30% | 08/20 - 08/27 | In Progress | In Progress |
| LELAND HOME | WALTHAM | Rest Home | Biweekly, 30% | 08/20 - 08/27 | In Progress | In Progress |
| LEONARD FLORENCE CENTER FOR LIVING | CHELSEA | Nursing Facility | Weekly, 90% | 08/20 - 08/27 | 91% | In Compliance |
| LIBERTY COMMONS | CHATHAM | Nursing Facility | Weekly, 90% | 08/20 - 08/27 | 93% | In Compliance |
| LIFE CARE CENTER OF ACTON | ACTON | Nursing Facility | Biweekly, 30% | 08/20 - 08/27 | In Progress | In Progress |
| LIFE CARE CENTER OF ATTLEBORO | ATTLEBORO | Nursing Facility | Biweekly, 30% | 08/20 - 08/27 | In Progress | In Progress |
| LIFE CARE CENTER OF AUBURN | AUBURN | Nursing Facility | Biweekly, 30% | 08/20 - 08/27 | In Progress | In Progress |
| LIFE CARE CENTER OF LEOMINSTER | LEOMINSTER | Nursing Facility | Weekly, 90% | 08/20 - 08/27 | 95% | In Compliance |
| LIFE CARE CENTER OF MERRIMACK VALLEY | BILLERICA | Nursing Facility | Biweekly, 30% | 08/20 - 08/27 | In Progress | In Progress |
| LIFE CARE CENTER OF NASHOBA VALLEY | LITTLETON | Nursing Facility | Biweekly, 30% | 08/20 - 08/27 | In Progress | In Progress |
| LIFE CARE CENTER OF PLYMOUTH | PLYMOUTH | Nursing Facility | Weekly, 90% | 08/20 - 08/27 | 100% | In Compliance |
| LIFE CARE CENTER OF RAYNHAM | RAYNHAM | Nursing Facility | Biweekly, 30% | 08/20 - 08/27 | In Progress | In Progress |
| LIFE CARE CENTER OF STONEHAM | STONEHAM | Nursing Facility | Biweekly, 30% | 08/20 - 08/27 | In Progress | In Progress |
| LIFE CARE CENTER OF THE NORTH SHORE | LYNN | Nursing Facility | Biweekly, 30% | 08/20 - 08/27 | In Progress | In Progress |
| LIFE CARE CENTER OF THE SOUTH SHORE | SCITUATE | Nursing Facility | Weekly, 90% | 08/20 - 08/27 | 96% | In Compliance |
| LIFE CARE CENTER OF WEST BRIDGEWATER | WEST BRIDGEWATER | Nursing Facility | Weekly, 90% | 08/20 - 08/27 | 94% | In Compliance |
| LIFE CARE CENTER OF WILBRAHAM | WILBRAHAM | Nursing Facility | Biweekly, 30% | 08/20 - 08/27 | In Progress | In Progress |
| LIGHTHOUSE NURSING CARE CENTER | REVERE | Nursing Facility | Biweekly, 30% | 08/20 - 08/27 | In Progress | In Progress |
| LINCOLN HILL MANOR | SPENCER | Rest Home | Biweekly, 30% | 08/20 - 08/27 | In Progress | In Progress |
| LINDA MANOR EXTENDED CARE FACILITY | NORTHAMPTION | Nursing Facility | Weekly, 90% | 08/20 - 08/27 | 92% | In Compliance |
| LINDEN PONDS | HINGHAM | Nursing Facility and Rest Home | Biweekly, 30% | 08/20 - 08/27 | In Progress | In Progress |
| LONGMEADOW OF TAUNTON | TAUNTON | Nursing Facility | Biweekly, 30% | 08/20 - 08/27 | In Progress | In Progress |
| LOOMIS LAKESIDE AT REEDS LANDING | SPRINGFIELD | Nursing Facility | Weekly, 90% | 08/20 - 08/27 | 92% | In Compliance |



| Facility | City/Town | Facility Type | Testing Regimen | Testing Period | Staff Testing Percent | Compliance for Current Period |
|---|--------------------|-----------------------------------|-----------------|----------------|--------------------------|----------------------------------|
| LUTHERAN REHABILITATION & SKILLED CARE CENTER | WORCESTER | Nursing Facility and Rest Home | Weekly, 90% | 08/20 - 08/27 | 99% | In Compliance |
| LYDIA TAFT HOUSE | UXBRIDGE | Nursing Facility | Biweekly, 30% | 08/20 - 08/27 | In Progress | In Progress |
| LYNN HOME FOR ELDERLY PERSONS | LYNN | Rest Home | Weekly, 90% | 08/20 - 08/27 | 100% | In Compliance |
| LYNN SHORE REST HOME | LYNN | Rest Home | Biweekly, 30% | 08/20 - 08/27 | In Progress | In Progress |
| M I NURSING & RESTORATIVE CENTER | LAWRENCE | Nursing Facility | Weekly, 90% | 08/20 - 08/27 | 0% | Not In Compliance |
| MADONNA MANOR NURSING HOME | NORTH ATTLEBORO | Nursing Facility | Biweekly, 30% | 08/20 - 08/27 | In Progress | In Progress |
| MAPLES REHABILITATION & NURSING CENTER | WRENTHAM | Nursing Facility | Weekly, 90% | 08/20 - 08/27 | 92% | In Compliance |
| MAPLEWOOD REHAB AND NURSING | AMESBURY | Nursing Facility | Biweekly, 30% | 08/20 - 08/27 | In Progress | In Progress |
| MARIAN MANOR | BOSTON | Nursing Facility and Rest Home | Biweekly, 30% | 08/20 - 08/27 | In Progress | In Progress |
| MARIAN MANOR OF TAUNTON | TAUNTON | Nursing Facility | Biweekly, 30% | 08/20 - 08/27 | In Progress | In Progress |
| MARILLAC RESIDENCE | WELLESLEY | Rest Home | Biweekly, 30% | 08/20 - 08/27 | In Progress | In Progress |
| MARISTHILL NURSING & REHABILITATION CENTER | WALTHAM | Nursing Facility | Biweekly, 30% | 08/20 - 08/27 | In Progress | In Progress |
| MARLBOROUGH HILLS REHABILITATION & HLTH CARE CTR | MARLBOROUGH | Nursing Facility | Biweekly, 30% | 08/20 - 08/27 | In Progress | In Progress |
| MARY'S MEADOW AT PROVIDENCE PLACE | HOLYOKE | Nursing Facility | Biweekly, 30% | 08/20 - 08/27 | In Progress | In Progress |
| MARY ANN MORSE NURSING & REHABILITATION | NATICK | Nursing Facility | Biweekly, 30% | 08/20 - 08/27 | In Progress | In Progress |
| MASCONOMET HEALTHCARE CENTER | TOPSFIELD | Nursing Facility | Biweekly, 30% | 08/20 - 08/27 | In Progress | In Progress |
| MATTAPAN HEALTH & REHABILITATION CENTER | BOSTON | Nursing Facility | Biweekly, 30% | 08/20 - 08/27 | In Progress | In Progress |
| MAYFLOWER PLACE NURSING & REHABILITATION CENTER | YARMOUTH | Nursing Facility | Biweekly, 30% | 08/20 - 08/27 | In Progress | In Progress |
| MEADOW GREEN NURSING AND REHABILITATION CENTER | WALTHAM | Nursing Facility | Biweekly, 30% | 08/20 - 08/27 | In Progress | In Progress |
| MEADOWS OF CENTRAL MASSACHUSETTS (THE) | LEICESTER | Nursing Facility | Biweekly, 30% | 08/20 - 08/27 | In Progress | In Progress |
| MEDFORD REHABILITATION AND NURSING CENTER | MEDFORD | Nursing Facility | Biweekly, 30% | 08/13 - 08/27 | 100% | In Compliance |



| Facility | City/Town | Facility Type | Testing Regimen | Testing Period | Staff Testing Percent | Compliance for Current Period |
|--|---------------|-----------------------------------|-----------------|----------------|--------------------------|----------------------------------|
| MEDWAY COUNTRY MANOR SKILLED NURSING & REHABILITATION | MEDWAY | Nursing Facility | Biweekly, 30% | 08/20 - 08/27 | In Progress | In Progress |
| MELROSE HEALTHCARE | MELROSE | Nursing Facility | Biweekly, 30% | 08/20 - 08/27 | In Progress | In Progress |
| MERRIMACK VALLEY HEALTH CENTER | AMESBURY | Nursing Facility | Biweekly, 30% | 08/20 - 08/27 | In Progress | In Progress |
| MILFORD CENTER | MILFORD | Nursing Facility | Biweekly, 30% | 08/20 - 08/27 | In Progress | In Progress |
| MILL POND REST HOME | ASHLAND | Rest Home | Biweekly, 30% | 08/20 - 08/27 | In Progress | In Progress |
| MONT MARIE REHABILITATION & HEALTHCARE CENTER | HOLYOKE | Nursing Facility | Biweekly, 30% | 08/20 - 08/27 | In Progress | In Progress |
| MOUNT CARMEL CARE CENTER | LENOX | Nursing Facility | Biweekly, 30% | 08/20 - 08/27 | In Progress | In Progress |
| MOUNT IDA REST HOME | NEWTON | Rest Home | Biweekly, 30% | 08/20 - 08/27 | In Progress | In Progress |
| MOUNT SAINT VINCENT CARE CENTER | HOLYOKE | Nursing Facility | Biweekly, 30% | 08/20 - 08/27 | In Progress | In Progress |
| MT GREYLOCK EXTENDED CARE FACILITY | PITTSFIELD | Nursing Facility | Biweekly, 30% | 08/20 - 08/27 | In Progress | In Progress |
| MT. PLEASANT HOME | BOSTON | Rest Home | Biweekly, 30% | 08/20 - 08/27 | In Progress | In Progress |
| NEMASKET HEALTHCARE CENTER | MIDDLEBOROUGH | Nursing Facility | Biweekly, 30% | 08/20 - 08/27 | In Progress | In Progress |
| NEVILLE CENTER AT FRESH POND FOR NURSING & REHAB | CAMBRIDGE | Nursing Facility | Biweekly, 30% | 08/20 - 08/27 | In Progress | In Progress |
| NEVINS NURSING & REHABILITATION CENTER | METHUEN | Nursing Facility | Biweekly, 30% | 08/20 - 08/27 | In Progress | In Progress |
| NEW BEDFORD JEWISH CONVALESCENT HOME, INC | NEW BEDFORD | Nursing Facility | Biweekly, 30% | 08/20 - 08/27 | In Progress | In Progress |
| NEW ENGLAND HOMES FOR THE DEAF, INC | DANVERS | Nursing Facility and Rest Home | Biweekly, 30% | 08/20 - 08/27 | In Progress | In Progress |
| NEW ENGLAND PEDIATRIC CARE | BILLERICA | Nursing Facility | Biweekly, 30% | 08/20 - 08/27 | In Progress | In Progress |
| NEWBURYPORT SOCIETY - OF AGED MEN | NEWBURYPORT | Rest Home | Biweekly, 30% | 08/20 - 08/27 | In Progress | In Progress |
| NEWTON WELLESLEY CENTER FOR ALZHEIMER'S CARE | WELLESLEY | Nursing Facility | Biweekly, 30% | 08/13 - 08/27 | 40% | In Compliance |
| NORTH ADAMS COMMONS NURSING & REHABILITATION CENTER | NORTH ADAMS | Nursing Facility | Biweekly, 30% | 08/20 - 08/27 | In Progress | In Progress |
| NORTH END REHABILITATION AND HEALTHCARE CENTER | BOSTON | Nursing Facility | Weekly, 90% | 08/20 - 08/27 | 93% | In Compliance |



| Facility | City/Town | Facility Type | Testing Regimen | Testing Period | Staff Testing Percent | Compliance for Current Period |
|--|---------------|-----------------------------------|-----------------|----------------|--------------------------|----------------------------------|
| NORTHWOOD REHABILITATION & HEALTHCARE CENTER | LOWELL | Nursing Facility | Biweekly, 30% | 08/20 - 08/27 | In Progress | In Progress |
| NORWOOD HEALTHCARE | NORWOOD | Nursing Facility | Biweekly, 30% | 08/20 - 08/27 | In Progress | In Progress |
| NOTRE DAME LONG TERM CARE CENTER | WORCESTER | Nursing Facility | Biweekly, 30% | 08/13 - 08/27 | 54% | In Compliance |
| OAK KNOLL HEALTHCARE CENTER | FRAMINGHAM | Nursing Facility | Biweekly, 30% | 08/20 - 08/27 | In Progress | In Progress |
| OAKDALE REHABILITATION & SKILLED NURSING CENTER | WEST BOYLSTON | Nursing Facility | Weekly, 90% | 08/20 - 08/27 | 92% | In Compliance |
| OAKHILL HEALTHCARE | MIDDLEBOROUGH | Nursing Facility | Biweekly, 30% | 08/20 - 08/27 | In Progress | In Progress |
| OAKS, THE | NEW BEDFORD | Nursing Facility | Weekly, 90% | 08/20 - 08/27 | 94% | In Compliance |
| OASIS AT DODGE PARK | WORCESTER | Rest Home | Biweekly, 30% | 08/20 - 08/27 | In Progress | In Progress |
| ODD FELLOWS HOME OF MASSACHUSETTS | WORCESTER | Nursing Facility | Biweekly, 30% | 08/20 - 08/27 | In Progress | In Progress |
| OOSTERMAN'S MELROSE REST HOME, INC | MELROSE | Rest Home | Biweekly, 30% | 08/20 - 08/27 | In Progress | In Progress |
| OUR ISLAND HOME | NANTUCKET | Nursing Facility | Biweekly, 30% | 08/20 - 08/27 | In Progress | In Progress |
| OUR LADYS HAVEN OF FAIRHAVEN INC | FAIRHAVEN | Nursing Facility | Biweekly, 30% | 08/20 - 08/27 | In Progress | In Progress |
| OVERLOOK MASONIC HEALTH CENTER | CHARLTON | Nursing Facility and Rest Home | Weekly, 90% | 08/20 - 08/27 | 94% | In Compliance |
| OXFORD REHABILITATION & HEALTH CARE CENTER, THE | HAVERHILL | Nursing Facility | Weekly, 90% | 08/20 - 08/27 | 96% | In Compliance |
| PALM SKILLED NRSING CR & CTR FOR REHAB EXCELLENCE | CHELMSFORD | Nursing Facility | Biweekly, 30% | 08/20 - 08/27 | In Progress | In Progress |
| PALMER HEALTHCARE CENTER | PALMER | Nursing Facility | Biweekly, 30% | 08/20 - 08/27 | In Progress | In Progress |
| PARK AVENUE HEALTH CENTER | ARLINGTON | Nursing Facility | Biweekly, 30% | 08/20 - 08/27 | In Progress | In Progress |
| PARK PLACE REHABILITATION & SKILLED CARE CENTER | BOSTON | Nursing Facility | Biweekly, 30% | 08/20 - 08/27 | In Progress | In Progress |
| PARKWAY HEALTH AND REHABILITATION CENTER | BOSTON | Nursing Facility | Biweekly, 30% | 08/20 - 08/27 | In Progress | In Progress |
| PARSONS HILL REHABILITATION & HEALTH CARE CENTER | WORCESTER | Nursing Facility | Weekly, 90% | 08/20 - 08/27 | 91% | In Compliance |
| PAVILION , THE | BARNSTABLE | Nursing Facility | Biweekly, 30% | 08/20 - 08/27 | In Progress | In Progress |
| PENACOOK PLACE, INC | HAVERHILL | Nursing Facility | Biweekly, 30% | 08/20 - 08/27 | In Progress | In Progress |



| Facility | City/Town | Facility Type | Testing Regimen | Testing Period | Staff Testing Percent | Compliance for Current Period |
|---|-----------------|------------------|-----------------|----------------|--------------------------|--|
| PENNY LANE | FITCHBURG | Rest Home | Weekly, 90% | 08/20 - 08/27 | 0% | Not In Compliance (Incomplete Reporting) |
| PETTEE HOUSE | NEWTON | Rest Home | Weekly, 90% | 08/20 - 08/27 | 91% | In Compliance |
| PHILLIPS MANOR NURSING HOME | LYNN | Nursing Facility | Weekly, 90% | 08/20 - 08/27 | 13% | Not In Compliance |
| PILGRIM REHABILITATION & SKILLED NURSING CENTER | PEABODY | Nursing Facility | Biweekly, 30% | 08/20 - 08/27 | In Progress | In Progress |
| PINE KNOLL NURSING CENTER | LEXINGTON | Nursing Facility | Biweekly, 30% | 08/20 - 08/27 | In Progress | In Progress |
| PLEASANT ACRES REST HOME LLC | WORCESTER | Rest Home | Biweekly, 30% | 08/20 - 08/27 | In Progress | In Progress |
| PLEASANT BAY OF BREWSTER REHAB CENTER | BREWSTER | Nursing Facility | Biweekly, 30% | 08/20 - 08/27 | In Progress | In Progress |
| PLEASANT STREET REST HOME | ATTLEBORO | Rest Home | Biweekly, 30% | 08/20 - 08/27 | In Progress | In Progress |
| PLYMOUTH HARBORSIDE HEALTHCARE | PLYMOUTH | Nursing Facility | Biweekly, 30% | 08/20 - 08/27 | In Progress | In Progress |
| PLYMOUTH REHABILITATION & HEALTH CARE CENTER | PLYMOUTH | Nursing Facility | Biweekly, 30% | 08/20 - 08/27 | In Progress | In Progress |
| POET'S SEAT HEALTH CARE CENTER | GREENFIELD | Nursing Facility | Biweekly, 30% | 08/20 - 08/27 | In Progress | In Progress |
| POND HOME | WRENTHAM | Rest Home | Weekly, 90% | 08/20 - 08/27 | 93% | In Compliance |
| POPE NURSING HOME | WEYMOUTH | Nursing Facility | Biweekly, 30% | 08/20 - 08/27 | In Progress | In Progress |
| PORT HEALTHCARE CENTER | NEWBURYPORT | Nursing Facility | Biweekly, 30% | 08/20 - 08/27 | In Progress | In Progress |
| PRESCOTT HOUSE | NORTH ANDOVER | Nursing Facility | Biweekly, 30% | 08/20 - 08/27 | In Progress | In Progress |
| PRESENTATION REHAB AND SKILLED CARE CENTER | BOSTON | Nursing Facility | Weekly, 90% | 08/20 - 08/27 | 94% | In Compliance |
| PROVIDENCE HOUSE | KINGSTON | Rest Home | Biweekly, 30% | 08/20 - 08/27 | In Progress | In Progress |
| QUABBIN VALLEY HEALTHCARE | ATHOL | Nursing Facility | Biweekly, 30% | 08/13 - 08/27 | 100% | In Compliance |
| QUABOAG REHABILITATION & SKILLED CARE FACILITY | WEST BROOKFIELD | Nursing Facility | Weekly, 90% | 08/20 - 08/27 | 93% | In Compliance |
| QUEEN ANNE NURSING HOME, INC | HINGHAM | Nursing Facility | Biweekly, 30% | 08/20 - 08/27 | In Progress | In Progress |
| QUINCY HEALTH AND REHABILITATION CENTER LLC | QUINCY | Nursing Facility | Biweekly, 30% | 08/20 - 08/27 | In Progress | In Progress |
| REHABILITATION & NURSING CENTER AT EVERETT (THE) | EVERETT | Nursing Facility | Biweekly, 30% | 08/20 - 08/27 | In Progress | In Progress |
| RESERVOIR CENTER FOR HEALTH & REHABILITATION, THE | MARLBOROUGH | Nursing Facility | Biweekly, 30% | 08/20 - 08/27 | In Progress | In Progress |



| Facility | City/Town | Facility Type | Testing Regimen | Testing Period | Staff Testing Percent | Compliance for Current Period |
|--|---------------------|-----------------------------------|-----------------|----------------|--------------------------|----------------------------------|
| REVOLUTION CHARLWELL | NORWOOD | Nursing Facility | Biweekly, 30% | 08/20 - 08/27 | In Progress | In Progress |
| REVOLUTION KIMWELL | FALL RIVER | Nursing Facility | Biweekly, 30% | 08/20 - 08/27 | In Progress | In Progress |
| RIVER TERRACE REHABILITATION AND HEALTHCARE | LANCASTER | Nursing Facility | Biweekly, 30% | 08/20 - 08/27 | In Progress | In Progress |
| RIVER VALLEY REST HOME | NORTHAMPTON | Rest Home | Biweekly, 30% | 08/20 - 08/27 | In Progress | In Progress |
| RIVERBEND OF SOUTH NATICK | NATICK | Nursing Facility | Weekly, 90% | 08/20 - 08/27 | 94% | In Compliance |
| RIVERCREST LONG TERM CARE | CONCORD | Nursing Facility and Rest Home | Biweekly, 30% | 08/20 - 08/27 | In Progress | In Progress |
| ROCKRIDGE/LAUREL PARK | NORTHAMPTON | Rest Home | Biweekly, 30% | 08/20 - 08/27 | In Progress | In Progress |
| ROSEWOOD MANOR REST HOME | HARWICH | Rest Home | Biweekly, 30% | 08/20 - 08/27 | In Progress | In Progress |
| ROYAL AT WAYLAND REHABILITATION & NURSING CENTER | WAYLAND | Nursing Facility | Biweekly, 30% | 08/20 - 08/27 | In Progress | In Progress |
| ROYAL BRAINTREE NURSING AND REHABILITATION CENTER | BRAINTREE | Nursing Facility | Biweekly, 30% | 08/20 - 08/27 | In Progress | In Progress |
| ROYAL CAPE COD NURSING & REHABILITATION CENTER | BOURNE | Nursing Facility | Biweekly, 30% | 08/20 - 08/27 | In Progress | In Progress |
| ROYAL MEADOW VIEW CENTER | NORTH READING | Nursing Facility | Biweekly, 30% | 08/20 - 08/27 | In Progress | In Progress |
| ROYAL MEGANSETT NURSING & REHABILITATION | FALMOUTH | Nursing Facility and Rest Home | Biweekly, 30% | 08/13 - 08/27 | 44% | In Compliance |
| ROYAL NORWELL NURSING & REHABILITATION CENTER LLC | NORWELL | Nursing Facility | Biweekly, 30% | 08/20 - 08/27 | In Progress | In Progress |
| ROYAL NURSING CENTER, LLC | FALMOUTH | Nursing Facility | Biweekly, 30% | 08/20 - 08/27 | In Progress | In Progress |
| ROYAL OF COTUIT | MASHPEE | Nursing Facility | Biweekly, 30% | 08/20 - 08/27 | In Progress | In Progress |
| ROYAL OF FAIRHAVEN NURSING CENTER | FAIRHAVEN | Nursing Facility and Rest Home | Biweekly, 30% | 08/20 - 08/27 | In Progress | In Progress |
| ROYAL WOOD MILL CENTER | LAWRENCE | Nursing Facility | Biweekly, 30% | 08/20 - 08/27 | In Progress | In Progress |
| SACHEM CENTER FOR HEALTH & REHABILITATION | EAST BRIDGEWATER | Nursing Facility | Biweekly, 30% | 08/20 - 08/27 | In Progress | In Progress |



| Facility | City/Town | Facility Type | Testing Regimen | Testing Period | Staff Testing Percent | Compliance for Current Period |
|--|---------------|------------------|----------------------------|----------------|--------------------------|--|
| SACRED HEART NURSING HOME | NEW BEDFORD | Nursing Facility | Weekly, 90% | 08/20 - 08/27 | 96% | In Compliance |
| SAINT LUKE'S HOME | SPRINGFIELD | Rest Home | Biweekly, 30% | 08/20 - 08/27 | In Progress | In Progress |
| SALEM REHAB CENTER | SALEM | Nursing Facility | Weekly, 90% | 08/20 - 08/27 | 0% | Not In Compliance (Incomplete Reporting) |
| SANCTA MARIA NURSING FACILITY | CAMBRIDGE | Nursing Facility | Biweekly, 30% | 08/20 - 08/27 | In Progress | In Progress |
| SARAH BRAYTON NURSING CARE CTR | FALL RIVER | Nursing Facility | Weekly, 90% | 08/20 - 08/27 | 94% | In Compliance |
| SAUGUS REHAB AND NURSING | SAUGUS | Nursing Facility | DPH Input Required, 30% | 08/20 - 08/27 | In Progress | In Progress |
| SAVOY NURSING & REHAB CTR | NEW BEDFORD | Nursing Facility | Biweekly, 30% | 08/20 - 08/27 | In Progress | In Progress |
| SEA VIEW CONVALESCENT AND NURSING HOME | ROWLEY | Nursing Facility | Biweekly, 30% | 08/20 - 08/27 | In Progress | In Progress |
| SEACOAST NURSING & REHABILITATION CENTER INC | GLOUCESTER | Nursing Facility | Biweekly, 30% | 08/20 - 08/27 | In Progress | In Progress |
| SERENITY HILL NURSING CENTER | WRENTHAM | Nursing Facility | Biweekly, 30% | 08/20 - 08/27 | In Progress | In Progress |
| SERENITY REST HOME, LLC | MIDDLEBOROUGH | Rest Home | Biweekly, 30% | 08/20 - 08/27 | In Progress | In Progress |
| SETH MANN 2ND HME FOR AGED/INFI WOM | RANDOLPH | Rest Home | Biweekly, 30% | 08/20 - 08/27 | In Progress | In Progress |
| SEVEN HILLS PEDIATRIC CENTER | GROTON | Nursing Facility | Biweekly, 30% | 08/20 - 08/27 | In Progress | In Progress |
| SHERRILL HOUSE | BOSTON | Nursing Facility | Biweekly, 30% | 08/20 - 08/27 | In Progress | In Progress |
| SHREWSBURY NURSING & REHABILITATION CENTER | SHREWSBURY | Nursing Facility | Biweekly, 30% | 08/20 - 08/27 | In Progress | In Progress |
| SIPPICAN HEALTHCARE CENTER | MARION | Nursing Facility | Biweekly, 30% | 08/20 - 08/27 | In Progress | In Progress |
| SIXTEEN ACRES HEALTHCARE CENTER | SPRINGFIELD | Nursing Facility | Biweekly, 30% | 08/20 - 08/27 | In Progress | In Progress |
| SKILLED NURSING FACILITY AT NORTH HILL (THE) | NEEDHAM | Nursing Facility | Biweekly, 30% | 08/20 - 08/27 | In Progress | In Progress |
| SOMERSET RIDGE CENTER | SOMERSET | Nursing Facility | Biweekly, 30% | 08/13 - 08/27 | 33% | In Compliance |
| SOPHIA SNOW HOUSE, INC. | BOSTON | Rest Home | Biweekly, 30% | 08/20 - 08/27 | In Progress | In Progress |
| SOUTH COVE MANOR NURSING & REHABILITATION CENTER | QUINCY | Nursing Facility | Weekly, 90% | 08/20 - 08/27 | 100% | In Compliance |
| SOUTH DENNIS HEALTHCARE | DENNIS | Nursing Facility | Biweekly, 30% | 08/20 - 08/27 | In Progress | In Progress |
| SOUTHBRIDGE REHABILITATION & HEALTH CARE CENTER | SOUTHBRIDGE | Nursing Facility | Weekly, 90% | 08/20 - 08/27 | 100% | In Compliance |



| Facility | City/Town | Facility Type | Testing Regimen | Testing Period | Staff Testing Percent | Compliance for Current Period |
|--|---------------|------------------|-----------------|----------------|--------------------------|----------------------------------|
| SOUTHEAST HEALTH CARE CENTER | EASTON | Nursing Facility | Biweekly, 30% | 08/20 - 08/27 | In Progress | In Progress |
| SOUTHPOINTE REHAB CENTER | FALL RIVER | Nursing Facility | Biweekly, 30% | 08/20 - 08/27 | In Progress | In Progress |
| SOUTHSHORE HEALTH CARE CENTER | ROCKLAND | Nursing Facility | Biweekly, 30% | 08/20 - 08/27 | In Progress | In Progress |
| SOUTHWOOD AT NORWELL NURSING CTR | NORWELL | Nursing Facility | Biweekly, 30% | 08/20 - 08/27 | In Progress | In Progress |
| SPAULDING NURSING & THERAPY CENTER - BRIGHTON | BOSTON | Nursing Facility | Weekly, 90% | 08/20 - 08/27 | 96% | In Compliance |
| SPRINGSIDE REHABILITATION AND SKILLED CARE CENTER | PITTSFIELD | Nursing Facility | Biweekly, 30% | 08/20 - 08/27 | In Progress | In Progress |
| ST CAMILLUS HEALTH CENTER | NORTHBRIDGE | Nursing Facility | Biweekly, 30% | 08/20 - 08/27 | In Progress | In Progress |
| ST FRANCIS REHABILITATION & NURSING CENTER | WORCESTER | Nursing Facility | Weekly, 90% | 08/20 - 08/27 | 97% | In Compliance |
| ST JOSEPH MANOR HEALTH CARE INC | BROCKTON | Nursing Facility | Biweekly, 30% | 08/20 - 08/27 | In Progress | In Progress |
| ST JOSEPH REHAB & NURSING CARE CENTER | BOSTON | Nursing Facility | Biweekly, 30% | 08/20 - 08/27 | In Progress | In Progress |
| ST MARY HEALTH CARE CENTER | WORCESTER | Nursing Facility | Biweekly, 30% | 08/20 - 08/27 | In Progress | In Progress |
| ST PATRICK'S MANOR | FRAMINGHAM | Nursing Facility | Weekly, 90% | 08/20 - 08/27 | 87% | Not In Compliance |
| ST. CHRETIENNE RETIREMENT RES. | MARLBOROUGH | Rest Home | Biweekly, 30% | 08/20 - 08/27 | In Progress | In Progress |
| ST. JOSEPH'S ABBEY RES.CARE FAC INC. | SPENCER | Rest Home | Biweekly, 30% | 08/20 - 08/27 | In Progress | In Progress |
| ST. JULIE BILLIART RES. CARE CTR. | IPSWICH | Rest Home | Biweekly, 30% | 08/20 - 08/27 | In Progress | In Progress |
| STERLING VILLAGE | STERLING | Nursing Facility | Weekly, 90% | 08/20 - 08/27 | 92% | In Compliance |
| STONE REHABILITATION AND SENIOR LIVING | NEWTON | Nursing Facility | Weekly, 90% | 08/20 - 08/27 | 93% | In Compliance |
| STONEHEDGE HEALTH CARE CENTER | BOSTON | Nursing Facility | Weekly, 90% | 08/20 - 08/27 | 86% | Not In Compliance |
| SUDBURY PINES EXTENDED CARE | SUDBURY | Nursing Facility | Biweekly, 30% | 08/20 - 08/27 | In Progress | In Progress |
| SUNNY ACRES NURSING HOME | CHELMSFORD | Nursing Facility | Biweekly, 30% | 08/20 - 08/27 | In Progress | In Progress |
| SUTTON HILL CENTER | NORTH ANDOVER | Nursing Facility | Weekly, 90% | 08/20 - 08/27 | 93% | In Compliance |
| SWEET BROOK OF WILLIAMSTOWN REHABILITATION & N CTR* | WILLIAMSTOWN | Nursing Facility | N/A | N/A | N/A | N/A |
| THE GERMAN HOME | LAWRENCE | Rest Home | Biweekly, 30% | 08/20 - 08/27 | In Progress | In Progress |
| THE WILLOWS AT WORCESTER | WORCESTER | Rest Home | Biweekly, 30% | 08/20 - 08/27 | In Progress | In Progress |
| THOMAS UPHAM HOUSE | MEDFIELD | Nursing Facility | Biweekly, 30% | 08/20 - 08/27 | In Progress | In Progress |



| Facility | City/Town | Facility Type | Testing Regimen | Testing Period | Staff Testing Percent | Compliance for Current Period |
|--|---------------------|------------------|-----------------|----------------|--------------------------|----------------------------------|
| TIMBERLYN HEIGHTS NURSING AND REHABILITATION | GREAT BARRINGTON | Nursing Facility | Weekly, 90% | 08/20 - 08/27 | 100% | In Compliance |
| TIMOTHY DANIELS HOUSE | HOLLISTON | Nursing Facility | Biweekly, 30% | 08/20 - 08/27 | In Progress | In Progress |
| TOWN AND COUNTRY HEALTH CARE CENTER | LOWELL | Nursing Facility | Biweekly, 30% | 08/20 - 08/27 | In Progress | In Progress |
| TREMONT HEALTH CARE CENTER | WAREHAM | Nursing Facility | Biweekly, 30% | 08/20 - 08/27 | In Progress | In Progress |
| TWIN OAKS REHAB AND NURSING | DANVERS | Nursing Facility | Biweekly, 30% | 08/20 - 08/27 | In Progress | In Progress |
| VERO HEALTH & REHAB OF HAMPDEN | HAMPDEN | Nursing Facility | Weekly, 90% | 08/20 - 08/27 | 90% | In Compliance |
| VERO HEALTH & REHAB OF SOUTH HADLEY | SOUTH HADLEY | Nursing Facility | Weekly, 90% | 08/20 - 08/27 | 91% | In Compliance |
| VERO HEALTH & REHAB OF WILBRAHAM | WILBRAHAM | Nursing Facility | Biweekly, 30% | 08/20 - 08/27 | In Progress | In Progress |
| VICTORIA HAVEN NURSING FACILITY | NORWOOD | Nursing Facility | Biweekly, 30% | 08/20 - 08/27 | In Progress | In Progress |
| VILLAGE R.H. 2 OF BROCKTON | BROCKTON | Rest Home | Biweekly, 30% | 08/20 - 08/27 | In Progress | In Progress |
| VILLAGE REST HOME OF EASTON | EASTON | Rest Home | Biweekly, 30% | 08/20 - 08/27 | In Progress | In Progress |
| VILLAGE REST HOME OF LEOMINSTER | LEOMINSTER | Rest Home | Biweekly, 30% | 08/20 - 08/27 | In Progress | In Progress |
| WACHUSETT MANOR | GARDNER | Nursing Facility | Biweekly, 30% | 08/20 - 08/27 | In Progress | In Progress |
| WAKEFIELD CENTER | WAKEFIELD | Nursing Facility | Biweekly, 30% | 08/20 - 08/27 | In Progress | In Progress |
| WALPOLE HEALTHCARE | WALPOLE | Nursing Facility | Biweekly, 30% | 08/20 - 08/27 | In Progress | In Progress |
| WAREHAM HEALTHCARE | WAREHAM | Nursing Facility | Biweekly, 30% | 08/20 - 08/27 | In Progress | In Progress |
| WATERTOWN HEALTH CENTER | WATERTOWN | Nursing Facility | Biweekly, 30% | 08/20 - 08/27 | In Progress | In Progress |
| WATERVIEW LODGE LLC, REHABILITATION & HEALTHCARE | ASHLAND | Nursing Facility | Biweekly, 30% | 08/20 - 08/27 | In Progress | In Progress |
| WEBSTER MANOR REHABILITATION & HEALTH CARE CENTER | WEBSTER | Nursing Facility | Biweekly, 30% | 08/20 - 08/27 | In Progress | In Progress |
| WEBSTER PARK REHABILITATION AND HEALTHCARE CENTER | ROCKLAND | Nursing Facility | Biweekly, 30% | 08/20 - 08/27 | In Progress | In Progress |
| WEDGEMERE HEALTHCARE | TAUNTON | Nursing Facility | Biweekly, 30% | 08/20 - 08/27 | In Progress | In Progress |
| WEST NEWTON HEALTHCARE | NEWTON | Nursing Facility | Weekly, 90% | 08/20 - 08/27 | 98% | In Compliance |
| WEST REVERE HEALTH CENTER | REVERE | Nursing Facility | Biweekly, 30% | 08/20 - 08/27 | In Progress | In Progress |
| WEST ROXBURY HEALTH & REHABILITATION CENTER | BOSTON | Nursing Facility | Biweekly, 30% | 08/20 - 08/27 | In Progress | In Progress |



| Facility | City/Town | Facility Type | Testing Regimen | Testing Period | Staff Testing Percent | Compliance for Current Period |
|--|---------------------|-----------------------------------|-----------------|----------------|--------------------------|----------------------------------|
| WEST SIDE HOUSE LTC FACILITY | WORCESTER | Nursing Facility | Biweekly, 30% | 08/20 - 08/27 | In Progress | In Progress |
| WESTBOROUGH HEALTHCARE | WESTBOROUGH | Nursing Facility | Biweekly, 30% | 08/20 - 08/27 | In Progress | In Progress |
| WESTFIELD CENTER | WESTFIELD | Nursing Facility | Biweekly, 30% | 08/20 - 08/27 | In Progress | In Progress |
| WESTFIELD GARDENS NURSING AND REHAB | WESTFIELD | Nursing Facility | Biweekly, 30% | 08/20 - 08/27 | In Progress | In Progress |
| WESTFORD HOUSE | WESTFORD | Nursing Facility | Biweekly, 30% | 08/20 - 08/27 | In Progress | In Progress |
| WESTVIEW REST HOME | EAST BRIDGEWATER | Rest Home | Biweekly, 30% | 08/20 - 08/27 | In Progress | In Progress |
| WHITTIER BRADFORD TRANSITIONAL CARE UNIT | HAVERHILL | Nursing Facility | Biweekly, 30% | 08/20 - 08/27 | In Progress | In Progress |
| WHITTIER WESTBOROUGH TRANSITIONAL CARE UNIT | WESTBOROUGH | Nursing Facility | Biweekly, 30% | 08/20 - 08/27 | In Progress | In Progress |
| WILLIAMSTOWN COMMONS NURSING & REHAB | WILLIAMSTOWN | Nursing Facility | Biweekly, 30% | 08/20 - 08/27 | In Progress | In Progress |
| WILLIMANSETT CENTER EAST | CHICOPEE | Nursing Facility | Biweekly, 30% | 08/20 - 08/27 | In Progress | In Progress |
| WILLIMANSETT CENTER WEST | CHICOPEE | Nursing Facility | Biweekly, 30% | 08/13 - 08/27 | 39% | In Compliance |
| WILLOW MANOR | LOWELL | Nursing Facility | Biweekly, 30% | 08/20 - 08/27 | In Progress | In Progress |
| WILLOWBROOK MANOR REST HOME | MILLIS | Rest Home | Biweekly, 30% | 08/20 - 08/27 | In Progress | In Progress |
| WILMINGTON REHAB CENTER | WILMINGTON | Nursing Facility | Biweekly, 30% | 08/20 - 08/27 | In Progress | In Progress |
| WINCHESTER NURSING CENTER, INC | WINCHESTER | Nursing Facility | Biweekly, 30% | 08/20 - 08/27 | In Progress | In Progress |
| WINDEMERE NURSING & REHAB CTR ON MARTHAS VINEYARD | OAK BLUFFS | Nursing Facility and Rest Home | Biweekly, 30% | 08/20 - 08/27 | In Progress | In Progress |
| WINDSOR NURSING & RETIREMENT HOME | YARMOUTH | Nursing Facility | Biweekly, 30% | 08/20 - 08/27 | In Progress | In Progress |
| WINGATE AT CHESTNUT HILL | BROOKLINE | Nursing Facility | Biweekly, 30% | 08/20 - 08/27 | In Progress | In Progress |
| WINGATE AT HARWICH | HARWICH | Nursing Facility | Biweekly, 30% | 08/20 - 08/27 | In Progress | In Progress |
| WINGATE AT HAVERHILL | HAVERHILL | Nursing Facility | Biweekly, 30% | 08/20 - 08/27 | In Progress | In Progress |
| WINGATE AT NEEDHAM | NEEDHAM | Nursing Facility | Biweekly, 30% | 08/13 - 08/27 | 57% | In Compliance |
| WINGATE AT NORTON | NORTON | Nursing Facility | Biweekly, 30% | 08/20 - 08/27 | In Progress | In Progress |
| WINGATE AT SHARON | SHARON | Nursing Facility | Biweekly, 30% | 08/20 - 08/27 | In Progress | In Progress |
| WINGATE AT SILVER LAKE | KINGSTON | Nursing Facility | Biweekly, 30% | 08/20 - 08/27 | In Progress | In Progress |
| WINGATE AT WESTON* | WESTON | Nursing Facility | N/A | N/A | N/A | N/A |



| Facility | City/Town | Facility Type | Testing Regimen | Testing Period | Staff Testing Percent | Compliance for Current Period |
|---|-----------|------------------|-----------------|----------------|--------------------------|----------------------------------|
| WINTER HILL REST HOME | WORCESTER | Rest Home | Biweekly, 30% | 08/20 - 08/27 | In Progress | In Progress |
| WOBURN NURSING CENTER, INC | WOBURN | Nursing Facility | Biweekly, 30% | 08/20 - 08/27 | In Progress | In Progress |
| WORCESTER HEALTH CENTER | WORCESTER | Nursing Facility | Biweekly, 30% | 08/20 - 08/27 | In Progress | In Progress |
| WORCESTER REHABILITATION & HEALTH CARE CENTER | WORCESTER | Nursing Facility | Biweekly, 30% | 08/20 - 08/27 | In Progress | In Progress |



Massachusetts Department of Public Health COVID-19 Dashboard Infection Control Surveys

DPH serves as the State Survey Agency (SA) that submits COVID-19 nursing home data on behalf of Massachusetts to the Centers for Medicare & Medicaid Services (CMS). As outlined in the <u>June 1st CMS memorandum</u> CMS updated its COVID-19 reporting requirements to ensure 100% of Medicare- and Medicaid-certified nursing homes receive on-site review to mitigate the spread of COVID-19. Reporting requirements apply *only* to Medicare- and Medicaid-certified nursing homes, not *all* facilities in the state.

Multiple Surveys Explained: CMS requires states perform COVID-19 survey activities in addition to completing the required Focused Infection Control surveys of 100% of Medicare- and Medicaid-certified nursing homes by July 31, 2020. In addition, CMS requires states perform on-site infection control surveys within three-to-five days of identification of any nursing home with three or more new COVID-19 suspected and confirmed cases since their last National Healthcare Safety Network (NHSN) COVID-19 report or any nursing home in which one confirmed resident case is present in a facility that was previously COVID-free.

Deficiencies Explained:

- The **severity** level reflects the impact of the deficiency and is categorized by four levels of harm.
- The **scope** level of a deficiency reflects how many residents were affected by the deficiency.
- For each deficiency, the DPH survey team determines the level of harm (**severity**) to the resident or resident(s) involved and then determines the **scope** of the problem within the nursing home.
- The team assigns an alphabetical Severity and Scope value to the deficiency. In the report below, the alphabetical values are A
 through L. Values closer to A signify lower scope and severity. Values closer to L (i.e. G or higher) signify higher scope and severity.
- The key at the bottom of each page indicates the level of deficiencies reported, which corresponds to dots of different colors:
 Green = Deficiency-free survey; Yellow = D-level deficiency; Pink = E/F-level deficiency; Red = G or higher

371 facilities received a combined total of 633 Infection Control Surveys between June 1 and August 14. Between August 7-14, 2020, 56 new surveys were mailed to facilities. Of those 56 new surveys:

| New Surveys With 2 Deficiencies | 0 Facilities |
|---------------------------------|---------------|
| New Surveys With 1 Deficiencies | 23 Facilities |
| New Surveys With 0 Deficiencies | 33 Facilities |

The Centers for Medicare and Medicaid Services (CMS) requires infection control surveys to be conducted at all Medicare- and Medicaid-certified nursing homes as defined in the following link: https://www.cms.gov/files/document/qso-20-31-all.pdf. DPH conducts these surveys on behalf of CMS.

Some facilities that meet certain CMS requirements have been surveyed more than once. Follow-up infection control surveys must be conducted within three-to-five days when: (1) one confirmed COVID-19 case is reported in a nursing home that previously did not have any COVID-19 cases, and (2) three or more new suspected and confirmed cases are reported in nursing homes in one week that had previously reported a case.

| Reflects surveys processed between June 1, 2020 a | | KEY: Green = [| Deficiency-free survey | ; Yellow = D-level deficie | ency; Pink = E/F-level | deficiency; Red = G c | | |
|---|------------------|--------------------------|------------------------|----------------------------|------------------------|-----------------------|--|--|
| 633 Surveys completed and mailed as of Aug | gust 14, 2020 | | | higher | | | | |
| Survey | | Most Recent Survey First | | | | | | |
| Facility Name | Town | 1 | 2 | 3 | 4 | 5 | | |
| ABERJONA NURSING CENTER, INC | WINCHESTER | | | | | | | |
| ACADEMY MANOR | ANDOVER | | | | | | | |
| ADVINIA CARE AT PROVINCETOWN | PROVINCETOWN | | | | | | | |
| ADVOCATE HEALTHCARE OF EAST BOSTON, LLC | BOSTON | | | | | | | |
| AGAWAM HEALTHCARE | AGAWAM | | | | | | | |
| ALDEN COURT NURSING CARE & REHABILITATION CENTER | FAIRHAVEN | | | | | | | |
| ALLIANCE HEALTH AT ABBOTT | LYNN | | | | | | | |
| ALLIANCE HEALTH AT BALDWINVILLE | TEMPLETON | | | | | | | |
| ALLIANCE HEALTH AT BRAINTREE | BRAINTREE | | | | | | | |
| ALLIANCE HEALTH AT DEVEREUX | MARBLEHEAD | | | | | | | |
| ALLIANCE HEALTH AT MARIE ESTHER | MARLBOROUGH | | | | | | | |
| ALLIANCE HEALTH AT MARINA BAY | QUINCY | | | | | | | |
| ALLIANCE HEALTH AT ROSEWOOD | PEABODY | | | | | | | |
| ALLIANCE HEALTH AT WEST ACRES | BROCKTON | | | | | | | |
| APPLE VALLEY CENTER | AYER | | | | | | | |
| ARMENIAN NURSING & REHABILITATION CENTER | BOSTON | | | | | | | |
| ATTLEBORO HEALTHCARE | ATTLEBORO | | | | | | | |
| BAKER-KATZ SKILLED NURSING AND REHABILITATION CTR | HAVERHILL | | | | | | | |
| BAYPATH AT DUXBURY NURSING & REHABILITATION CTR | DUXBURY | | | | | | | |
| BAYPOINTE REHAB CENTER | BROCKTON | | | | | | | |
| BEAR HILL HEALTHCARE AND REHABILITATION CENTER | STONEHAM | | | | | | | |
| BEAR MOUNTAIN AT ANDOVER | ANDOVER | | | | | | | |
| BEAR MOUNTAIN AT READING | READING | | | | | | | |
| BEAR MOUNTAIN AT SUDBURY | SUDBURY | | | | | | | |
| BEAR MOUNTAIN AT WEST SPRINGFIELD | WEST SPRINGFIELD | | | | | | | |
| BEAR MOUNTAIN AT WORCESTER | WORCESTER | | | | | | | |
| BEAUMONT AT UNIVERSITY CAMPUS | WORCESTER | | | | | | | |
| BEAUMONT REHAB & SKILLED NURSING CTR - NATICK | NATICK | | 0 | | | | | |
| BEAUMONT REHAB & SKILLED NURSING CTR - NORTHBORO | NORTHBOROUGH | | | | | | | |

| BEAUMONT REHAB & SKILLED NURSING CTR - NORTHBRIDGE | NORTHBRIDGE | | | | |
|--|-------------|------------|---|--|--|
| BEAUMONT REHAB & SKILLED NURSING CTR - WESTBORO | WESTBOROUGH | | | | |
| BELMONT MANOR NURSING HOME, IN | BELMONT | | | | |
| BELVIDERE HEALTHCARE CENTER | LOWELL | | | | |
| BENCHMARK SNR LIVING AT THE COMMONS IN LINCOLN SNF | LINCOLN | | | | |
| BENJAMIN HEALTHCARE CENTER | BOSTON | Ŏ | | | |
| BERKELEY RETIREMENT HOME, THE | LAWRENCE | Ŏ | | | |
| BERKSHIRE PLACE | PITTSFIELD | | | | |
| BERKSHIRE REHABILITATION & SKILLED CARE CENTER | SANDISFIELD | | | | |
| BETHANY SKILLED NURSING FACILITY | FRAMINGHAM | Ŏ | | | |
| BLAIRE HOUSE OF MILFORD | MILFORD | Ŏ | | | |
| BLAIRE HOUSE OF TEWKSBURY | TEWKSBURY | | | | |
| BLAIRE HOUSE OF WORCESTER | WORCESTER | Ŏ | Ŏ | | |
| BLUE HILLS HEALTH AND REHABILITATION CENTER | STOUGHTON | Ŏ | | | |
| BLUEBERRY HILL REHABILITATION AND HEALTHCARE CTR | BEVERLY | | | | |
| BOSTON HOME, INC (THE) | BOSTON | | | | |
| BOSTONIAN NURSING CARE & REHABILITATION CTR, THE | BOSTON | | 0 | | |
| BOURNE MANOR EXTENDED CARE FACILITY | BOURNE | \bigcirc | | | |
| BRAINTREE MANOR HEALTHCARE | BRAINTREE | \bigcirc | | | |
| BRANDON WOODS OF DARTMOUTH | DARTMOUTH | \bigcirc | | | |
| BRANDON WOODS OF NEW BEDFORD | NEW BEDFORD | \bigcirc | | | |
| BRENTWOOD REHABILITATION AND HEALTHCARE CTR (THE) | DANVERS | \bigcirc | | | |
| BRIARWOOD REHABILITATION & HEALTHCARE CENTER | NEEDHAM | \bigcirc | | | |
| BRIDGEWATER NURSING HOME | BRIDGEWATER | \bigcirc | | | |
| BRIGHAM HEALTH AND REHABILITATION CENTER | NEWBURYPORT | \bigcirc | | | |
| BRIGHTON HOUSE REHABILITATION & NURSING CENTER | BOSTON | \bigcirc | | | |
| BROCKTON HEALTH CENTER | BROCKTON | \bigcirc | | | |
| BROOKHAVEN AT LEXINGTON | LEXINGTON | \bigcirc | | | |
| BROOKSIDE REHABILITATION AND HEALTHCARE CENTER | WEBSTER | \bigcirc | | | |
| BRUSH HILL CARE CENTER | MILTON | | | | |
| BUCKLEY-GREENFIELD HEALTHCARE CENTER | GREENFIELD | \bigcirc | | | |
| CAMBRIDGE REHABILITATION & NURSING CENTER | CAMBRIDGE | | | | |
| CAMPION HEALTH & WELLNESS, INC | WESTON | | | | |
| CAPE HERITAGE REHABILITATION & HEALTH CARE CENTER | SANDWICH | \bigcirc | | | |
| CAPE REGENCY REHABILITATION & HEALTH CARE CENTER | BARNSTABLE | | | | |
| CARDIGAN NURSING & REHABILITATION CENTER | SCITUATE | | | | |
| CARE ONE AT BROOKLINE | BROOKLINE | | | | |
| CARE ONE AT CONCORD | CONCORD | | | | |
| CARE ONE AT ESSEX PARK | BEVERLY | | | | |
| CARE ONE AT HOLYOKE | HOLYOKE | | | | |
| CARE ONE AT LEXINGTON | LEXINGTON | | | | |

| CARE ONE AT LOWELL | LOWELL | \bigcirc | | | | |
|--|-----------------|------------|---|------------|------------|--|
| CARE ONE AT MILLBURY | MILLBURY | | | | | |
| CARE ONE AT NEW BEDFORD | NEW BEDFORD | 0 | 0 | | | |
| CARE ONE AT NEWTON | NEWTON | | | | | |
| CARE ONE AT NORTHAMPTON | NORTHAMPTON | | | | | |
| CARE ONE AT PEABODY | PEABODY | \bigcirc | | | | |
| CARE ONE AT RANDOLPH | RANDOLPH | | | | | |
| CARE ONE AT REDSTONE | EAST LONGMEADOW | | | | | |
| CARE ONE AT WEYMOUTH | WEYMOUTH | | | | | |
| CARE ONE AT WILMINGTON | WILMINGTON | | | | | |
| CARLETON-WILLARD VILLAGE RETIREMENT & NURSING CTR | BEDFORD | | 0 | | \bigcirc | |
| CARLYLE HOUSE | FRAMINGHAM | \bigcirc | | | \bigcirc | |
| CARVALHO GROVE HEALTH AND REHABILITATION CENTER | FALL RIVER | | | | | |
| CASA DE RAMANA REHABILITATION CENTER | FRAMINGHAM | \bigcirc | | | | |
| CATHOLIC MEMORIAL HOME | FALL RIVER | \bigcirc | | | \bigcirc | |
| CEDAR VIEW REHABILITATION AND HEALTHCARE CENTER | METHUEN | \bigcirc | | | | |
| CEDARWOOD GARDENS | FRANKLIN | \bigcirc | | | | |
| CENTER FOR EXTENDED CARE AT AMHERST | AMHERST | | | | \bigcirc | |
| CHAPIN CENTER | SPRINGFIELD | | | | | |
| CHARLENE MANOR EXTENDED CARE FACILITY | GREENFIELD | \bigcirc | | | | |
| CHESTNUT HILL OF EAST LONGMEADOW | EAST LONGMEADOW | | | | | |
| CHESTNUT WOODS REHABILITATION AND HEALTHCARE CTR | SAUGUS | | | | | |
| CHETWYNDE HEALTHCARE | NEWTON | \bigcirc | | | | |
| CHICOPEE REHABILITATION AND NURSING CENTER | CHICOPEE | | | | | |
| CHRISTOPHER HOUSE OF WORCESTER | WORCESTER | | | \bigcirc | | |
| CLIFTON REHABILITATION NURSING CENTER | SOMERSET | | | \bigcirc | | |
| COLEMAN HOUSE | NORTHBOROUGH | | | | | |
| COLONY CENTER FOR HEALTH & REHABILITATION | ABINGTON | | | | | |
| COMMONS RESIDENCE AT ORCHARD COVE | CANTON | | | \bigcirc | | |
| CONTINUING CARE AT BROOKSBY VILLAGE | PEABODY | | | | \bigcirc | |
| COPLEY AT STOUGHTON - BAYSTATE CONSOLIDATED PROPER | STOUGHTON | | | \bigcirc | | |
| COUNTRY CENTER FOR HEALTH & REHABILITATION | NEWBURYPORT | | | \bigcirc | \bigcirc | |
| COUNTRYSIDE HEALTH CARE OF MILFORD | MILFORD | | | | | |
| COURTYARD NURSING CARE CENTER | MEDFORD | | | | | |
| CRANEVILLE PLACE REHABILITATION & SKILLED CARE CT | DALTON | | | | | |
| DAY BROOK VILLAGE SENIOR LIVING | HOLYOKE | | | | | |
| DEDHAM HEALTHCARE | DEDHAM | \bigcirc | | | | |
| DEN-MAR HEALTH AND REHABILITATION CENTER | ROCKPORT | | | | \bigcirc | |
| DEXTER HOUSE HEALTHCARE | MALDEN | \bigcirc | | | | |
| DWYER HOME | WEYMOUTH | | | | | |
| D'YOUVILLE CENTER FOR ADVANCE THERAPY | LOWELL | | | | | |

| D'YOUVILLE SENIOR CARE | LOWELL | | | | |
|---|------------------|------------|------------|------------|--|
| EAST LONGMEADOW SKILLED NURSING CENTER | EAST LONGMEADOW | | | | |
| EASTPOINTE REHAB CENTER | CHELSEA | | Ŏ | | |
| ELAINE CENTER AT HADLEY | HADLEY | | | | |
| ELIOT CENTER FOR HEALTH & REHABILITATION | NATICK | ŏ | | | |
| ELIZABETH SETON | WELLESLEY | | | | |
| ELLIS NURSING HOME (THE) | NORWOOD | | | | |
| ELMHURST HEALTHCARE (THE) | MELROSE | Ŏ | | | |
| EMERSON REHABILITATION & TRANSITIONAL CARE UNIT | CONCORD | Ŏ | | | |
| FAIRHAVEN HEALTHCARE CENTER | LOWELL | Ŏ | | | |
| FAIRVIEW COMMONS NURSING & REHABILITATION CENTER | GREAT BARRINGTON | 0 | 0 | | |
| FALL RIVER HEALTHCARE | FALL RIVER | | | | |
| FALL RIVER JEWISH HOME, INC | FALL RIVER | | | | |
| FARREN CARE CENTER | MONTAGUE | | | | |
| FITCHBURG HEALTHCARE | FITCHBURG | | | | |
| FITCHBURG REHABILITATION AND NURSING CENTER | FITCHBURG | | | | |
| GARDEN PLACE HEALTHCARE | ATTLEBORO | | | | |
| GARDNER REHABILITATION AND NURSING CENTER | GARDNER | | | | |
| GERMAN CENTER FOR EXTENDED CARE | BOSTON | | | | |
| GLEN RIDGE NURSING CARE CENTER | MEDFORD | \bigcirc | | | |
| GLOUCESTER HEALTHCARE | GLOUCESTER | \bigcirc | | | |
| GOVERNORS CENTER | WESTFIELD | \bigcirc | \bigcirc | | |
| GREENWOOD NURSING & REHABILITATION CENTER | WAKEFIELD | | | | |
| GUARDIAN CENTER (THE) | BROCKTON | | | | |
| HANCOCK PARK REHABILITATION AND NURSING CENTER | QUINCY | | | | |
| HANNAH B G SHAW HOME | MIDDLEBOROUGH | | | | |
| HANNAH DUSTON HEALTHCARE CENTER | HAVERHILL | | | | |
| HARBOR HOUSE NURSING & REHABILITATION CENTER | HINGHAM | | | \bigcirc | |
| HATHAWAY MANOR EXTENDED CARE | NEW BEDFORD | | | | |
| HATHORNE HILL | DANVERS | | | | |
| HEATHWOOD HEALTHCARE | NEWTON | | | | |
| HELLENIC NURSING & REHABILITATION CENTER | CANTON | | | | |
| HERITAGE HALL EAST | AGAWAM | | | | |
| HERITAGE HALL NORTH | AGAWAM | \bigcirc | | | |
| HERITAGE HALL SOUTH | AGAWAM | | | | |
| HERITAGE HALL WEST | AGAWAM | | | | |
| HERMITAGE HEALTHCARE (THE) | WORCESTER | | | | |
| HIGHLANDS, THE | FITCHBURG | | | | |
| HIGHVIEW OF NORTHAMPTON | NORTHAMPTON | <u> </u> | | | |
| HILLCREST COMMONS NURSING & REHABILITATION CENTER | PITTSFIELD | | | | |
| HOLDEN REHABILITATION & NURSING CENTER | HOLDEN | | \bigcirc | | |

| HOLY TRINITY EASTERN ORTHODOX N & R CENTER | WORCESTER | | | T | 1 |
|--|------------------|------------|------------|---|---|
| HOLYOKE HEALTHCARE CENTER | HOLYOKE | Ŏ | | | |
| HUNT NURSING & REHAB CENTER | DANVERS | Ŏ | | | |
| JEANNE JUGAN RESIDENCE | SOMERVILLE | Ŏ | Ŏ | | |
| JEFFREY & SUSAN BRUDNICK CENTER FOR LIVING | PEABODY | Ŏ | Ŏ | | |
| JESMOND NURSING HOME | NAHANT | Ŏ | | | |
| JEWISH HEALTHCARE CENTER | WORCESTER | | | | |
| JML CARE CENTER INC | FALMOUTH | 0 | | 0 | |
| JOHN ADAMS HEALTHCARE CENTER | QUINCY | Ō | 0 | | |
| JOHN SCOTT HOUSE NURSING & REHABILITATION CENTER | BRAINTREE | | 0 | | |
| JULIAN J LEVITT FAMILY NURSING HOME | LONGMEADOW | | 0 | | |
| KATZMAN FAMILY CENTER FOR LIVING | CHELSEA | | | | |
| KEYSTONE CENTER | LEOMINSTER | | | | |
| KIMBALL FARMS NURSING CARE CENTER | LENOX | <u> </u> | | | |
| KNOLLWOOD NURSING CENTER | WORCESTER | | | | |
| LAFAYETTE REHABILITATION & SKILLED NURSING FACILIT | MARBLEHEAD | \bigcirc | | | |
| LAKEVIEW HOUSE SKLD NRSG AND RESIDENTIAL CARE FAC | HAVERHILL | | | | |
| LANESSA EXTENDED CARE | WEBSTER | | | | |
| LASELL HOUSE | NEWTON | | | | |
| LAUREL RIDGE REHAB AND SKILLED CARE CENTER | BOSTON | \bigcirc | | | |
| LEDGEWOOD REHABILITATION & SKILLED NURSING CENTER | BEVERLY | \bigcirc | | | |
| LEE HEALTHCARE | LEE | \bigcirc | | | |
| LEONARD FLORENCE CENTER FOR LIVING | CHELSEA | | \bigcirc | | |
| LIBERTY COMMONS | СНАТНАМ | | | | |
| LIFE CARE CENTER OF ACTON | ACTON | | | | |
| LIFE CARE CENTER OF ATTLEBORO | ATTLEBORO | \bigcirc | | | |
| LIFE CARE CENTER OF AUBURN | AUBURN | | | | |
| LIFE CARE CENTER OF LEOMINSTER | LEOMINSTER | | \bigcirc | | |
| LIFE CARE CENTER OF MERRIMACK VALLEY | BILLERICA | | | | |
| LIFE CARE CENTER OF NASHOBA VALLEY | LITTLETON | \bigcirc | | | |
| LIFE CARE CENTER OF PLYMOUTH | PLYMOUTH | | | | |
| LIFE CARE CENTER OF RAYNHAM | RAYNHAM | | | | |
| LIFE CARE CENTER OF STONEHAM | STONEHAM | | | | |
| LIFE CARE CENTER OF THE NORTH SHORE | LYNN | | | | |
| LIFE CARE CENTER OF THE SOUTH SHORE | SCITUATE | | | | |
| LIFE CARE CENTER OF WEST BRIDGEWATER | WEST BRIDGEWATER | | | | |
| LIFE CARE CENTER OF WILBRAHAM | WILBRAHAM | | | | |
| LIGHTHOUSE NURSING CARE CENTER | REVERE | | | | |
| LINDA MANOR EXTENDED CARE FACILITY | NORTHAMPTON | | | | |
| LINDEN PONDS | HINGHAM | | | | |
| LONGMEADOW OF TAUNTON | TAUNTON | | | | |

| LOOMIS LAKESIDE AT REEDS LANDING | SPRINGFIELD | | | |
|--|-----------------|----------|------|--|
| LUTHERAN REHABILITATION & SKILLED CARE CENTER | WORCESTER | | | |
| LYDIA TAFT HOUSE | UXBRIDGE | | | |
| M I NURSING & RESTORATIVE CENTER | LAWRENCE | | | |
| MADONNA MANOR NURSING HOME | NORTH ATTLEBORO | | | |
| MAPLES REHABILITATION & NURSING CENTER | WRENTHAM | | | |
| MAPLEWOOD REHABILITATION & NORSING CENTER | AMESBURY | | | |
| MARIAN MANOR | BOSTON | | | |
| MARIAN MANOR OF TAUNTON | TAUNTON | | | |
| MARISTHILL NURSING & REHABILITATION CENTER | WALTHAM | | | |
| MARLBOROUGH HILLS REHABILITATION & HLTH CARE CTR | MARLBOROUGH | | | |
| MARY ANN MORSE NURSING & REHABILITATION | NATICK | | | |
| MARY'S MEADOW AT PROVIDENCE PLACE | HOLYOKE | | | |
| MARTS MEADOW AT FROMEINCE FEACE | TOPSFIELD | | | |
| MASCONOMET HEALTHEAKE CENTER | BOSTON | | | |
| MAYFLOWER PLACE NURSING & REHABILITATION CENTER | YARMOUTH | | | |
| MATTLOWER FLACE NORSING & REHABILITATION CENTER | WALTHAM | | | |
| MEADOW GREEN NORSING AND REHABILITATION CENTER MEADOWS OF CENTRAL MASSACHUSETTS (THE) | LEICESTER | | | |
| MEADOWS OF CENTRAL MASSACHOSETTS (THE) | NORTH ANDOVER | | | |
| MEDFORD REHABILITATION AND NURSING CENTER | MEDFORD | | | |
| MEDI OKD KEHABIEITATION AND NOKSING CENTER | MEDIORD | | | |
| MELROSE HEALTHCARE | MELROSE | | | |
| MERRIMACK VALLEY HEALTH CENTER | AMESBURY | | | |
| MILFORD CENTER | MILFORD | | | |
| MONT MARIE REHABILITATION & HEALTHCARE CENTER | HOLYOKE | | | |
| MOUNT CARMEL CARE CENTER | LENOX | | | |
| | HOLYOKE | | | |
| MOONT SAINT VINCENT CARE CENTER | PITTSFIELD | | | |
| | MIDDLEBOROUGH | | | |
| NEVILLE CENTER AT FRESH POND FOR NURSING & REHAB | | | | |
| NEVINS NURSING & REHABILITATION CENTER | METHUEN | | | |
| NEW BEDFORD JEWISH CONVALESCENT HOME, INC | NEW BEDFORD | | | |
| NEW ENGLAND HOMES FOR THE DEAF, INC | DANVERS | | | |
| NEW ENGLAND PEDIATRIC CARE | BILLERICA | | | |
| NEW ENGLAND FEDIATRIC CARE | STOUGHTON | | | |
| NEWBRIDGE ON THE CHARLES SKILLED NURSING FACILITY | DEDHAM | | | |
| NEWTON WELLESLEY CENTER FOR ALZHEIMER'S CARE | WELLESLEY | | | |
| NORTH ADAMS COMMONS NURSING & REHABILITATION CENTE | NORTH ADAMS | _ | | |
| NORTH ADAMS COMMONS NORSING & REHABILITATION CENTE | BOSTON | | | |
| NORTH END REHABILITATION AND HEALTHCARE CENTER | LOWELL | | | |
| | - | | | |
| NORWOOD HEALTHCARE | NORWOOD | | | |

| NOTRE DAME LONG TERM CARE CENTER | WORCESTER | | | | |
|---|-----------------|------------|------------|------------|--|
| OAK KNOLL HEALTHCARE CENTER | FRAMINGHAM | Ŏ | | | |
| OAKDALE REHABILITATION & SKILLED NURSING CENTER | WEST BOYLSTON | Ŏ | | | |
| OAKHILL HEALTHCARE | MIDDLEBOROUGH | | | | |
| OAKS, THE | NEW BEDFORD | | | | |
| ODD FELLOWS HOME OF MASSACHUSETTS | WORCESTER | | | | |
| OUR LADYS HAVEN OF FAIRHAVEN INC | FAIRHAVEN | | | | |
| OVERLOOK MASONIC HEALTH CENTER | CHARLTON | | | | |
| OXFORD REHABILITATION & HEALTH CARE CENTER, THE | HAVERHILL | \bigcirc | | | |
| PALM SKILLED NRSING CR & CTR FOR REHAB EXCELLENCE | CHELMSFORD | \bigcirc | | | |
| PALMER HEALTHCARE CENTER | PALMER | \bigcirc | | | |
| PARK AVENUE HEALTH CENTER | ARLINGTON | | | | |
| PARK PLACE REHABILITATION & SKILLED CARE CENTER | BOSTON | \bigcirc | | | |
| PARKWAY HEALTH AND REHABILITATION CENTER | BOSTON | \bigcirc | \bigcirc | | |
| PARSONS HILL REHABILITATION & HEALTH CARE CENTER | WORCESTER | | | | |
| PAVILION , THE | BARNSTABLE | | | | |
| PENACOOK PLACE, INC | HAVERHILL | \bigcirc | \bigcirc | | |
| PHILLIPS MANOR NURSING HOME | LYNN | | \bigcirc | | |
| PILGRIM REHABILITATION & SKILLED NURSING CENTER | PEABODY | | | | |
| PINE KNOLL NURSING CENTER | LEXINGTON | | | | |
| PLEASANT BAY OF BREWSTER REHAB CENTER | BREWSTER | | | | |
| PLYMOUTH HARBORSIDE HEALTHCARE | PLYMOUTH | | | | |
| PLYMOUTH REHABILITATION & HEALTH CARE CENTER | PLYMOUTH | | | | |
| POET'S SEAT HEALTH CARE CENTER | GREENFIELD | | | | |
| POPE NURSING HOME | WEYMOUTH | | | | |
| PORT HEALTHCARE CENTER | NEWBURYPORT | \bigcirc | \bigcirc | \bigcirc | |
| PRESCOTT HOUSE | NORTH ANDOVER | | | | |
| PRESENTATION REHAB AND SKILLED CARE CENTER | BOSTON | \bigcirc | | | |
| QUABBIN VALLEY HEALTHCARE | ATHOL | \bigcirc | | | |
| QUABOAG REHABILITATION & SKILLED CARE FACILITY | WEST BROOKFIELD | \bigcirc | | | |
| QUEEN ANNE NURSING HOME, INC | HINGHAM | | | | |
| QUINCY HEALTH AND REHABILITATION CENTER LLC | QUINCY | \bigcirc | | | |
| RECUPERATIVE SERVICES UNIT-HEBREW REHAB CENTER | BOSTON | \bigcirc | | | |
| REHABILITATION & NURSING CENTER AT EVERETT (THE) | EVERETT | | | | |
| RENAISSANCE MANOR ON CABOT | HOLYOKE | | | | |
| RESERVOIR CENTER FOR HEALTH & REHABILITATION, THE | MARLBOROUGH | | | | |
| REVOLUTION CHARLWELL | NORWOOD | | | | |
| REVOLUTION KIMWELL | FALL RIVER | | | | |
| RIVER TERRACE REHABILITATION AND HEALTHCARE CTR | LANCASTER | | | | |
| RIVERBEND OF SOUTH NATICK | NATICK | | | | |
| RIVERCREST LONG TERM CARE | CONCORD | \bigcirc | | | |

| ROYAL AT WAYLAND REHABILITATION AND NURSING CENTER | WAYLAND | | | | | |
|--|------------------|------------|------------|------------|------------|--|
| ROYAL BRAINTREE NURSING AND REHABILITATION CENTER | BRAINTREE | | | | | |
| ROYAL CAPE COD NURSING & REHABILITATION CENTER | BOURNE | | | | | |
| ROYAL MEADOW VIEW CENTER | NORTH READING | | | | | |
| ROYAL MEGANSETT NURSING & REHABILITATION | FALMOUTH | | | | | |
| ROYAL NORWELL NURSING & REHABILITATION CENTER LLC | NORWELL | | | | | |
| ROYAL NURSING CENTER, LLC | FALMOUTH | | | | | |
| ROYAL OF COTUIT | MASHPEE | | | | | |
| ROYAL OF FAIRHAVEN NURSING CENTER | FAIRHAVEN | Ŏ | | | | |
| ROYAL WOOD MILL CENTER | LAWRENCE | Ŏ | | | | |
| SACHEM CENTER FOR HEALTH & REHABILITATION | EAST BRIDGEWATER | Ŏ | | | | |
| SACRED HEART NURSING HOME | NEW BEDFORD | 0 | | | | |
| SALEM REHAB CENTER | SALEM | Ŏ | | | | |
| SANCTA MARIA NURSING FACILITY | CAMBRIDGE | | Ō | | | |
| SARAH BRAYTON NURSING CARE CTR | FALL RIVER | | 0 | | | |
| SAUGUS REHAB AND NURSING | SAUGUS | | | | | |
| SAVOY NURSING & REHAB CTR | NEW BEDFORD | Ō | | | | |
| SEA VIEW CONVALESCENT AND NURSING HOME | ROWLEY | | | | | |
| SEACOAST NURSING & REHABILITATION CENTER INC | GLOUCESTER | | | | | |
| SERENITY HILL NURSING CENTER | WRENTHAM | | | | | |
| SEVEN HILLS PEDIATRIC CENTER | GROTON | | | \bigcirc | | |
| SHERRILL HOUSE | BOSTON | | | | | |
| SHREWSBURY NURSING & REHABILITATION CENTER | SHREWSBURY | | | | | |
| SIPPICAN HEALTHCARE CENTER | MARION | | | \bigcirc | \bigcirc | |
| SIXTEEN ACRES HEALTHCARE CENTER | SPRINGFIELD | | | | | |
| SKILLED NURSING FACILITY AT NORTH HILL (THE) | NEEDHAM | | \bigcirc | | | |
| SOLDIERS HOME IN MASSACHUSETTS | CHELSEA | | | | \bigcirc | |
| SOMERSET RIDGE CENTER | SOMERSET | | \bigcirc | | | |
| SOUTH COVE MANOR NURSING & REHABILITATION CENTER | QUINCY | | | | | |
| SOUTH DENNIS HEALTHCARE | DENNIS | | | | | |
| SOUTHBRIDGE REHABILITATION & HEALTH CARE CENTER | SOUTHBRIDGE | | | | | |
| SOUTHEAST HEALTH CARE CENTER | EASTON | | | | | |
| SOUTHPOINTE REHAB CENTER | FALL RIVER | | | | | |
| SOUTHSHORE HEALTH CARE CENTER | ROCKLAND | | | | | |
| SOUTHWOOD AT NORWELL NURSING CTR | NORWELL | | | | | |
| SPAULDING NURSING & THERAPY CENTER - BRIGHTON | BOSTON | | | | | |
| SPRINGSIDE REHABILITATION AND SKILLED CARE CENTER | PITTSFIELD | | | | | |
| ST CAMILLUS HEALTH CENTER | NORTHBRIDGE | | | | | |
| ST FRANCIS REHABILITATION & NURSING CENTER | WORCESTER | \bigcirc | | | | |
| ST JOSEPH MANOR HEALTH CARE INC | BROCKTON | | | | | |
| ST JOSEPH REHAB & NURSING CARE CENTER | BOSTON | \bigcirc | | | | |

| ST MARY HEALTH CARE CENTER | WORCESTER | | | | 1 | |
|---|------------------|------------|------------|------------|---|--|
| ST PATRICK'S MANOR | FRAMINGHAM | Ŏ | | | | |
| STERLING VILLAGE | STERLING | <u> </u> | | | | |
| STONE REHABILITATION AND SENIOR LIVING | NEWTON | Ŏ | | | | |
| STONEHEDGE HEALTH CARE CENTER | BOSTON | Ŏ | | | | |
| SUDBURY PINES EXTENDED CARE | SUDBURY | Ŏ | | | | |
| SUNNY ACRES NURSING HOME | CHELMSFORD | Ŏ | | | | |
| SUTTON HILL CENTER | NORTH ANDOVER | <u> </u> | | | | |
| THOMAS UPHAM HOUSE | MEDFIELD | | | | | |
| TIMBERLYN HEIGHTS NURSING AND REHABILITATION | GREAT BARRINGTON | | | | | |
| TIMOTHY DANIELS HOUSE | HOLLISTON | | | | | |
| TOWN AND COUNTRY HEALTH CARE CENTER | LOWELL | \bigcirc | \bigcirc | | | |
| TREMONT HEALTH CARE CENTER | WAREHAM | | | | | |
| TWIN OAKS REHAB AND NURSING | DANVERS | | | | | |
| VERO HEALTH & REHAB OF HAMPDEN | HAMPDEN | | \bigcirc | \bigcirc | | |
| VERO HEALTH & REHAB OF SOUTH HADLEY | SOUTH HADLEY | \bigcirc | \bigcirc | | | |
| VERO HEALTH & REHAB OF WILBRAHAM | WILBRAHAM | | \bigcirc | 0 | | |
| VICTORIA HAVEN NURSING FACILITY | NORWOOD | | | | | |
| WACHUSETT MANOR | GARDNER | \bigcirc | | | | |
| WAKEFIELD CENTER | WAKEFIELD | | | | | |
| WALPOLE HEALTHCARE | WALPOLE | | | | | |
| WAREHAM HEALTHCARE | WAREHAM | | | | | |
| WATERTOWN HEALTH CENTER | WATERTOWN | | | | | |
| WATERVIEW LODGE LLC, REHABILITATION & HEALTHCARE | ASHLAND | | | | | |
| WEBSTER MANOR REHABILITATION & HEALTH CARE CENTER | WEBSTER | \bigcirc | | | | |
| WEBSTER PARK REHABILITATION AND HEALTHCARE CENTER | ROCKLAND | \bigcirc | \bigcirc | | | |
| WEDGEMERE HEALTHCARE | TAUNTON | | | | | |
| WEST NEWTON HEALTHCARE | NEWTON | | | | | |
| WEST REVERE HEALTH CENTER | REVERE | \bigcirc | | | | |
| WEST ROXBURY HEALTH & REHABILITATION CENTER | BOSTON | | | | | |
| WEST SIDE HOUSE LTC FACILITY | WORCESTER | \bigcirc | | | | |
| WESTBOROUGH HEALTHCARE | WESTBOROUGH | \bigcirc | \bigcirc | | | |
| WESTFIELD CENTER | WESTFIELD | | | | | |
| WESTFIELD GARDENS NURSING AND REHAB | WESTFIELD | | | | | |
| WESTFORD HOUSE | WESTFORD | | | | | |
| WHITTIER BRADFORD TRANSITIONAL CARE UNIT | HAVERHILL | | \bigcirc | | | |
| WHITTIER WESTBOROUGH TRANSITIONAL CARE UNIT | WESTBOROUGH | | | | | |
| WILLIAMSTOWN COMMONS NURSING & REHAB | WILLIAMSTOWN | | | | | |
| WILLIMANSETT CENTER EAST | CHICOPEE | | | | | |
| WILLIMANSETT CENTER WEST | CHICOPEE | | | | | |
| WILLOW MANOR | LOWELL | | | | | |

| WILMINGTON REHAB CENTER | WILMINGTON | | | | |
|---|------------|------------|------------|--|--|
| WINCHESTER NURSING CENTER, INC | WINCHESTER | \bigcirc | \bigcirc | | |
| WINDEMERE NURSING & REHAB CTR ON MARTHAS VINEYARD | OAK BLUFFS | \bigcirc | | | |
| WINDSOR NURSING & RETIREMENT HOME | YARMOUTH | \bigcirc | | | |
| WINGATE AT CHESTNUT HILL | BROOKLINE | \bigcirc | | | |
| WINGATE AT HARWICH | HARWICH | \bigcirc | | | |
| WINGATE AT HAVERHILL | HAVERHILL | \bigcirc | | | |
| WINGATE AT NEEDHAM | NEEDHAM | | | | |
| WINGATE AT NORTON | NORTON | \bigcirc | | | |
| WINGATE AT SHARON | SHARON | | | | |
| WINGATE AT SILVER LAKE | KINGSTON | \bigcirc | | | |
| WOBURN NURSING CENTER, INC | WOBURN | \bigcirc | | | |
| WORCESTER HEALTH CENTER | WORCESTER | | | | |
| WORCESTER REHABILITATION & HEALTH CARE CENTER | WORCESTER | | | | |



Massachusetts Department of Public Health COVID-19 Dashboard - Wednesday, September 02, 2020 **COVID** Cases in Assisted Living Residences (1/5) Cumulative data collected as of 9/2/2020 8:00am

| Facility | County | Maximum Capacity | Number of Confirmed Cases* | Facility | County | Maximum Capacity | Number of Confirmed Cases* |
|--|-------------------|---------------------|----------------------------------|---|-------------------|---------------------|----------------------------------|
| | | | | | | | |
| Adelaide of Newton Centre | Middlesex County | 61 | 1-10 | Avita of Newburyport | Essex County | 76 | 0 |
| All American Assisted Living at Hanson | Plymouth County | 96 | > 30 | Bayberry at Emerald Court | Middlesex County | 119 | 1-10 |
| All American Assisted Living at Raynham | Bristol County | 112 | 1-10 | Benchmark Senior Living at Clapboardtree | Norfolk County | 115 | 11-30 |
| All American Assisted Living at Wareham | Plymouth County | 112 | 1-10 | Benchmark Senior Living at Forge Hill | Norfolk County | 109 | 1-10 |
| All American Assisted Living at Wrentham | Norfolk County | 122 | 11-30 | Benchmark Senior Living at Robbins Brook | Middlesex County | 89 | 11-30 |
| Allerton House at Central Park | Norfolk County | 109 | 1-10 | Benchmark Senior Living at The Commons in | Middlesex County | 81 | 11-30 |
| Allerton House at Harbor Park | Plymouth County | 78 | 1-10 | Lincoln | | | |
| Allerton House at Proprietors Green | Plymouth County | 110 | 1-10 | Benchmark Senior Living at Woburn | Middlesex County | 97 | 11-30 |
| Allerton House at The Village at Duxbury | Plymouth County | 36 | 11-30 | Bertram House of Swampscott | Essex County | 70 | 1-10 |
| American Inn at Sawmill Park | Hampden County | 18 | 0 | Bethany Homes - Merrivista | Essex County | 33 | 0 |
| Armbrook Assisted Living | Hampden County | 84 | > 30 | Billerica Crossings | Middlesex County | 78 | 1-10 |
| Artis Senior Living of Lexington | Middlesex County | 72 | 0 | Blaire House at Tewksbury Assisted Living | Middlesex County | 35 | 1-10 |
| Artis Senior Living of Reading | Middlesex County | 64 | 1-10 | Blaire House of Milford | Worcester County | 50 | 1-10 |
| Ashland Farms at North Andover | Essex County | 101 | 1-10 | Bridges by EPOCH at Andover | Essex County | 72 | 1-10 |
| Assisted Living Center of Salisbury | Essex County | 30 | 0 | Bridges by EPOCH at Hingham | Plymouth County | 54 | 1-10 |
| Atria Draper Place | Worcester County | 70 | 1-10 | Bridges by EPOCH at Mashpee | Barnstable County | 60 | 0 |
| Atria Fairhaven | Bristol County | 91 | 11-30 | Bridges by EPOCH at Pembroke | Plymouth County | 54 | 11-30 |
| Atria Longmeadow Place | Middlesex County | 114 | 11-30 | Bridges by EPOCH at Sudbury | Middlesex County | 54 | > 30 |
| Atria Maplewood Place | Middlesex County | 105 | 1-10 | Bridges by EPOCH at Westford | Middlesex County | 56 | 11-30 |
| Atria Marina Place | Norfolk County | 130 | 1-10 | Bridges by EPOCH at Westwood | Norfolk County | 72 | 11-30 |
| Atria Marland Place | Essex County | 136 | 1-10 | Brigham House | Middlesex County | 62 | 1-10 |
| Atria Merrimack Place | Essex County | 139 | 11-30 | Brightview Arlington | Middlesex County | 93 | 11-30 |
| Atria Woodbriar Park | Barnstable County | 108 | 0 | Brightview Canton | Norfolk County | 69 | 11-30 |
| Atria Woodbriar Place | Barnstable County | 149 | 1-10 | Brightview Concord River | Middlesex County | 93 | 1-10 |
| Atrium at Cardinal Drive | Hampden County | 56 | 0 | Brightview Danvers | Essex County | 84 | 11-30 |
| Atrium at Drum Hill | Middlesex County | 56 | 0 | Brightview of North Andover | Essex County | 123 | > 30 |
| Atrium at Faxon Woods | Norfolk County | 60 | 11-30 | Brightview Wakefield | Middlesex County | 117 | 1-10 |
| Atrium at Veronica Drive | Essex County | 62 | 11-30 | Broadview | Worcester County | 63 | 11-30 |
| Autumn Glen at Dartmouth | Bristol County | 87 | 11-30 | Brookdale Attleboro | Bristol County | 151 | 1-10 |
| Avita of Needham | Norfolk County | 70 | 11-30 | Brookdale Cape Cod | Barnstable County | 118 | 11-30 |
| | | | 00 | Brookdale Cushing Park | Middlesex County | 116 | 11-30 |

Data Source: Self-Reported Data from ALRs to Office of Elder Affairs; * Includes staff and residents; Note: This list includes all Assisted Living Residences and their reported COVID-19 cases to date (staff and residents). The number of cases for a facility relies on the amount of testing conducted; facilities not included on this may have COVID-19 cases that have not yet been identified. Some facilities have tested some or all residents only; some have also tested staff. A low number of cases may reflect that not all residents and staff have not been tested, not necessarily low prevalence



Massachusetts Department of Public Health COVID-19 Dashboard - Wednesday, September 02, 2020 **COVID** Cases in Assisted Living Residences (2/5)

Cumulative data collected as of 9/2/2020 8:00am

| Facility | County | Maximum Capacity | Number of Confirmed Cases* | Facility | County | Maximum Capacity | Number of Confirmed Cases* | |
|--|-------------------|---------------------|----------------------------------|--|-------------------|---------------------|----------------------------------|--|
| Brookdale Eddy Pond East | Worcester County | 80 | 1-10 | Du Charme Estates Ltd. | Worcester County | 18 | 1-10 | |
| Brookdale Eddy Pond West | Worcester County | 111 | 1-10 | East Village Place | Hampden County | 77 | 11-30 | |
| Brookdale Quincy Bay | Norfolk County | 150 | 1-10 | Edelweiss Village | Suffolk County | 65 | 1-10 | |
| Brookside at Regency | Barnstable County | 31 | 0 | Elizabeth Calsey House | Essex County | 14 | 1-10 | |
| Cadbury Commons | Middlesex County | 80 | >30 | Elizabeth Calsey House at Lions Mouth Road | Essex County | 26 | 11-30 | |
| Cambridge Homes | Middlesex County | 44 | 1-10 | Evans Park at Newton Corner | Middlesex County | 115 | 1-10 | |
| Cape Cod Senior Residences at Pocasset | Barnstable County | 60 | 11-30 | Fenno House | Norfolk County | 53 | 0 | |
| Carmel Terrace | Middlesex County | 76 | 1-10 | Fieldstone at The Overlook | Worcester County | 17 | 0 | |
| Carriage House at Lee's Farm | Middlesex County | 63 | 11-30 | Florence & Chafetz Home for Specialized Care | Suffolk County | 36 | 1-10 | |
| Chelmsford Crossings | Middlesex County | 74 | 0 | Forestdale Park Assisted Living | Middlesex County | 59 | 11-30 | |
| Chestnut Knoll at Glenmeadow | Hampden County | 34 | 1-10 | Gabriel House of Fall River | Bristol County | 110 | 1-10 | |
| Chestnut Park at Cleveland Circle | Suffolk County | 88 | 11-30 | Gardens at Newbury Court | Middlesex County | 29 | 1-10 | |
| Christopher Heights of Attleboro | Bristol County | 81 | 11-30 | Gery & Emil Eisenberg Residence | Worcester County | 80 | > 30 | |
| Christopher Heights of Belchertown | Hampshire County | 95 | 1-10 | Giving Tree Senior Living LLC | Middlesex County | 54 | 0 | |
| Christopher Heights of Marlborough | Middlesex County | 95 | 1-10 | Glen at Grove Manor | Norfolk County | 20 | 1-10 | |
| Christopher Heights of Northampton | Hampshire County | 97 | 0 | Goddard House | Norfolk County | 119 | 11-30 | |
| Christopher Heights of Webster | Worcester County | 83 | 0 | Golden Pond Assisted Living | Middlesex County | 209 | > 30 | |
| Christopher Heights of Worcester | Worcester County | 80 | 11-30 | Grace Morgan House | Essex County | 26 | 0 | |
| Clifton Assisted Living Community | Bristol County | 66 | 1-10 | Grove Manor Estates | Norfolk County | 70 | > 30 | |
| Cohen Florence Levine Estates | Suffolk County | 69 | 1-10 | Hampton Suites at Southgate | Worcester County | 117 | 1-10 | |
| Coleman House | Worcester County | 22 | 1-10 | Harbor Point at Centerville | Barnstable County | 68 | 11-30 | |
| Compass on the Bay | Suffolk County | 55 | > 30 | Harriett and Ralph Kaplan Estates | Essex County | 133 | > 30 | |
| Concord Park | Middlesex County | 86 | 1-10 | Haverhill Crossings | Essex County | 109 | 11-30 | |
| Connemara Senior Living Campello | Plymouth County | 109 | 1-10 | Hearthstone at Choate | Middlesex County | 25 | 11-30 | |
| Corcoran House | Worcester County | 42 | 0 | Hearthstone at New Horizons | Middlesex County | 45 | > 30 | |
| Cornerstone at Canton | Norfolk County | 92 | 11-30 | Heights Crossing | Plymouth County | 107 | > 30 | |
| Cornerstone at Milford | Worcester County | 90 | 11-30 | Henrietta Brewer House | Dukes County | 14 | 0 | |
| Country Club Heights | Middlesex County | 107 | > 30 | Heritage at Falmouth | Barnstable County | 56 | 1-10 | |
| Davis Manor | Worcester County | 11 | 0 | Heritage at Framingham | Middlesex County | 102 | 1-10 | |
| Decatur House | Barnstable County | 28 | 0 | Heritage Woods | Hampden County | 1115 | 1-10 | |

Data Source: Self-Reported Data from ALRs to Office of Elder Affairs; * Includes staff and residents; Note: This list includes all Assisted Living Residences and their reported COVID-19 cases to date (staff and residents). The number of cases for a facility relies on the amount of testing conducted; facilities not included on this may have COVID-19 cases that have not yet been identified. Some facilities have tested some or all residents only; some have also tested staff. A low number of cases may reflect that not all residents and staff have not been tested, not necessarily low prevalence



Massachusetts Department of Public Health COVID-19 Dashboard - Wednesday, September 02, 2020 COVID Cases in Assisted Living Residences (3/5) Cumulative data collected as of 9/2/2020 8:00am

| Facility | County | Maximum Capacity | Number of Confirmed Cases* | Facility | County | Maximum Capacity | Number of Confirmed Cases* |
|-----------------------------------|-------------------|---------------------|----------------------------------|---|------------------|---------------------|----------------------------------|
| Herrick House | Essex County | 90 | 11-30 | NewBridge on the Charles | Norfolk County | 94 | 1-10 |
| Heywood Wakefield Commons | Worcester County | 80 | 1-10 | Notre Dame du Lac | Worcester County | 166 | > 30 |
| John Bertram House | Essex County | 27 | 1-10 | Orchard Hill | Middlesex County | 80 | 11-30 |
| Keystone Commons | Hampden County | 65 | 1-10 | Orchard Valley of Wilbraham | Hampden County | 66 | 1-10 |
| Keystone Place at Buzzards Bay | Barnstable County | 102 | 0 | Pine Hill at Kimball Farms | Berkshire County | 74 | 0 |
| Landmark at Fall River | Bristol County | 91 | 0 | Plymouth Crossings | Plymouth County | 70 | > 30 |
| Landmark at Longwood | Suffolk County | 107 | 1-10 | Prospect House | Suffolk County | 116 | 1-10 |
| Landmark at Monastery Heights | Hampden County | 120 | 11-30 | Providence House | Suffolk County | 139 | > 30 |
| Landmark at Ocean View | Essex County | 91 | > 30 | Putnam Farm at Danvers | Essex County | 84 | > 30 |
| Laurel Ridge | Berkshire County | 11 | 0 | River Mills Assisted Living at Chicopee Falls | Hampden County | 109 | 0 |
| Laurelwood at The Pinehills | Plymouth County | 83 | 1-10 | RiverCourt Residences | Middlesex County | 66 | 11-30 |
| Laurentide at Mashpee Commons | Barnstable County | 82 | 0 | Robbie's Place | Middlesex County | 22 | 1-10 |
| Leominster Crossings | Worcester County | 82 | 1-10 | Rockridge Retirement Community | Hampshire County | 68 | 0 |
| Life Care Center of Stoneham | Middlesex County | 18 | 1-10 | Rogerson House | Suffolk County | 68 | 1-10 |
| Linda Manor Assisted Living | Hampshire County | 92 | 1-10 | Rosewood Homestyle Assisted Living | Berkshire County | 28 | 0 |
| Loomis Lakeside at Reeds Landing | Hampden County | 15 | 11-30 | Ruggles Assisted Living | Suffolk County | 43 | 1-10 |
| Loomis Village | Hampshire County | 21 | 0 | Ruth's House | Hampden County | 82 | 11-30 |
| Manor on the Hill | Worcester County | 92 | 1-10 | Sarawood | Hampden County | 28 | 0 |
| Maplewood at Brewster | Barnstable County | 153 | 11-30 | Scandinavian Living Center | Middlesex County | 40 | 1-10 |
| Maplewood at Mayflower Place | Barnstable County | 45 | 1-10 | Seasons of Danvers | Essex County | 55 | 1-10 |
| Maplewood at Weston | Middlesex County | 130 | 11-30 | Shrewsbury Crossings | Worcester County | 74 | 1-10 |
| Marguerite's House | Essex County | 106 | 1-10 | Side By Side | Berkshire County | 45 | 0 |
| Mason Wright Assisted Living | Hampden County | 99 | > 30 | Side by Side Assisted Living Residence Veterans Annex | Berkshire County | 20 | 0 |
| Methuen Village at Riverwalk Park | Essex County | 95 | 11-30 | Springhouse | Suffolk County | 85 | 11-30 |
| Mill Hill Residence | Barnstable County | 79 | 0 | Stafford Hill Assisted Living | Plymouth County | 89 | 11-30 |
| Nashoba Park | Middlesex County | 73 | 0 | Standish Village at Lower Mills | Suffolk County | 108 | > 30 |
| Neville Place | Middlesex County | 73 | 1-10 | Stone Hill at Andover | Essex County | 109 | 1-10 |
| New Horizons at Choate | Middlesex County | 40 | 1-10 | Stonebridge at Burlington | Middlesex County | 119 | 1-10 |
| New Horizons at Marlborough | Middlesex County | 200 | 1-10 | Sugar Hill | Berkshire County | 49 | 0 |
| New Pond Village | Norfolk County | 34 | 1-10 | Sunny Acres - Legacy Care | Middlesex County | 12 | 1-10 |

Data Source: Self-Reported Data from ALRs to Office of Elder Affairs; * Includes staff and residents; Note: This list includes all Assisted Living Residences and their reported COVID-19 cases to date (staff and residents). The number of cases for a facility relies on the amount of testing conducted; facilities not included on this may have COVID-19 cases that have not yet been identified. Some facilities have tested some or all residents only; some have also tested staff. A low number of cases may reflect that not all residents and staff have not been tested, not necessarily low prevalence



Massachusetts Department of Public Health COVID-19 Dashboard - Wednesday, September 02, 2020 COVID Cases in Assisted Living Residences (4/5) Cumulative data collected as of 9/2/2020 8:00am

| Facility | County | Maximum Capacity | Number of Confirmed Cases* | , , , , , , , , , , , , , , , , , , , | | Maximum Capacity | Number of Confirmed Cases* |
|--|------------------|---------------------|----------------------------------|---------------------------------------|-------------------|---------------------|----------------------------------|
| ▲ | | | | | | | |
| Sunrise at Gardner Park | Essex County | 62 | 1-10 | The Falls at Cordingly Dam | Middlesex County | 93 | > 30 |
| Sunrise of Arlington | Middlesex County | 95 | > 30 | The Gables at Winchester | Middlesex County | 141 | 1-10 |
| Sunrise of Braintree | Norfolk County | 79 | 11-30 | The Gables of Fitchburg | Worcester County | 70 | 1-10 |
| Sunrise of Burlington | Middlesex County | 126 | 11-30 | The Inn at Silver Lake | Plymouth County | 93 | 11-30 |
| Sunrise of Cohasset | Norfolk County | 79 | 1-10 | The Landing at Laurel Lake | Berkshire County | 80 | 0 |
| Sunrise of Leominster | Worcester County | 85 | 11-30 | The Linden at Danvers | Essex County | 116 | 1-10 |
| Sunrise of Lynnfield | Essex County | 94 | 11-30 | The Linden at Dedham | Norfolk County | 113 | 1-10 |
| Sunrise of Norwood | Norfolk County | 88 | 11-30 | The Parc at Harbor View Senior Living | Suffolk County | 73 | 1-10 |
| Sunrise of Plymouth Beach | Plymouth County | 102 | 0 | The Reserve at East Longmeadow | Hampden County | 126 | 1-10 |
| Sunrise of Wayland | Middlesex County | 74 | 11-30 | The Residence at Cedar Dell | Bristol County | 80 | 1-10 |
| Sunrise of Weston | Middlesex County | 34 | 1-10 | The Residence at Five Corners | Bristol County | 90 | 1-10 |
| Susan Bailis Assisted Living Community | Suffolk County | 136 | 1-10 | The Residence at Freeman Lake | Middlesex County | 85 | 1-10 |
| Swan Brook | Bristol County | 29 | 1-10 | The Residence at Melrose Station | Middlesex County | 92 | 1-10 |
| Tatnuck Park at Worcester | Worcester County | 83 | 1-10 | The Residence at Orchard Grove | Worcester County | 60 | 0 |
| The Arbors at Amherst | Hampshire County | 86 | 1-10 | The Residence at Pearl Street | Middlesex County | 89 | > 30 |
| The Arbors at Chicopee | Hampden County | 92 | 0 | The Residence at Penniman Hill | Plymouth County | 92 | 0 |
| The Arbors at Dracut | Middlesex County | 84 | 1-10 | The Residence at Riverbend | Essex County | 83 | 1-10 |
| The Arbors at Greenfield | Franklin County | 76 | 0 | The Residence at Valley Farm | Middlesex County | 82 | 11-30 |
| The Arbors at Stoneham | Middlesex County | 89 | 11-30 | The Residence at Vinnin Square | Essex County | 88 | 11-30 |
| The Arbors at Stoughton | Norfolk County | 91 | > 30 | The Residence at Watertown Square | Middlesex County | 95 | 1-10 |
| The Arbors at Taunton | Bristol County | 87 | > 30 | The Residences at Sherburne Commons | Nantucket County | 54 | 0 |
| The Arbors at Westfield | Hampden County | 90 | 11-30 | The Rubin Home Assisted Living | Essex County | 16 | 1-10 |
| The Assisted Living Residences at Hancock Park | Norfolk County | 42 | 0 | The Saab Residence | Middlesex County | 62 | 11-30 |
| The Branches of Framingham | Middlesex County | 104 | 1-10 | The Wellington at Springfield | Hampden County | 108 | 0 |
| The Branches of Marlboro | Middlesex County | 104 | 11-30 | The Woodlands Inn at Edgewood | Essex County | 40 | 1-10 |
| The Branches of North Attleboro | Bristol County | 104 | 1-10 | Thirwood Place | Barnstable County | 95 | 0 |
| The Cottages at Dartmouth Village | Bristol County | 94 | 1-10 | Traditions of Dedham | Norfolk County | 96 | 0 |
| The Elms at Briarwood | Worcester County | 34 | 0 | Traditions of Wayland | Middlesex County | 81 | 11-30 |
| The Enclave of Franklin | Norfolk County | 96 | 1-10 | Victorian Health of Chatham | Barnstable County | 40 | 0 |
| The Evergreens | Worcester County | 12 | 0 | Village at Willow Crossings | Bristol County | 118 | >30 |

Data Source: Self-Reported Data from ALRs to Office of Elder Affairs; * Includes staff and residents; Note: This list includes all Assisted Living Residences and their reported COVID-19 cases to date (staff and residents). The number of cases for a facility relies on the amount of testing conducted; facilities not included on this may have COVID-19 cases that have not yet been identified. Some facilities have tested some or all residents only; some have also tested staff. A low number of cases may reflect that not all residents and staff have not been tested, not necessarily low prevalence



Massachusetts Department of Public Health COVID-19 Dashboard - Wednesday, September 02, 2020 COVID Cases in Assisted Living Residences (5/5)

| Facility | County | Maximum Capacity | Number of Confirmed Cases* |
|--|-------------------|---------------------|----------------------------------|
| Visiting Nurse Assisted Living | Middlesex County | 97 | 0 |
| Waltham Crossings | Middlesex County | 112 | > 30 |
| Waterstone at Wellesley | Norfolk County | 52 | 1-10 |
| Whaler's Cove | Bristol County | 130 | 1-10 |
| Whitcomb House | Worcester County | 87 | 0 |
| White Oak Cottages | Norfolk County | 24 | 1-10 |
| Whitney Place at Natick | Middlesex County | 106 | 11-30 |
| Whitney Place at Northborough | Worcester County | 83 | 1-10 |
| Whitney Place at Northbridge | Worcester County | 30 | 1-10 |
| Whitney Place at Sharon | Norfolk County | 91 | 11-30 |
| Whitney Place at Westborough | Worcester County | 85 | 1-10 |
| Whitney Suites at Westborough | Worcester County | 43 | 1-10 |
| Winchester Mount Vernon House | Middlesex County | 17 | 0 |
| Windrose at Weymouth | Norfolk County | 53 | 11-30 |
| Windrose at Woburn | Middlesex County | 33 | 11-30 |
| Windsor Place of Wilmington | Middlesex County | 101 | 11-30 |
| Wingate Residences at Boylston Place | Norfolk County | 48 | 1-10 |
| Wingate Residences at Haverhill | Essex County | 69 | 11-30 |
| Wingate Residences at Melbourne | Berkshire County | 124 | 0 |
| Wingate Residences at Needham | Norfolk County | 101 | > 30 |
| Wingate Residences at Norton | Bristol County | 82 | 1-10 |
| Winter Valley Residences | Norfolk County | 17 | 0 |
| Wood Haven Senior Living | Middlesex County | 58 | 11-30 |
| Woodlands at Pleasant Bay | Barnstable County | 59 | 0 |
| Youville House Assisted Living Residence, Inc. | Middlesex County | 143 | 11-30 |
| Youville Place | Middlesex County | 101 | > 30 |
| Zelma Lacey House | Suffolk County | 83 | 1-10 |

Data Source: Self-Reported Data from ALRs to Office of Elder Affairs; * Includes staff and residents; Note: This list includes all Assisted Living Residences and their reported COVID-19 cases to date (staff and residents). The number of cases for a facility relies on the amount of testing conducted; facilities not included on this may have COVID-19 cases that have not yet been identified. Some facilities have tested some or all residents only; some have also tested staff. A low number of cases may reflect that not all residents and staff have not been tested, not necessarily low prevalence



Massachusetts Department of Public Health COVID-19 Dashboard -Wednesday, September 02, 2020

PPE Distribution by Recipient Type and Geography

Cumulative PPE distribution as of 9/1/2020 at 3:00pm

| | Entity | N95s/KN95s | Masks | Gloves | Gowns | Ventilators |
|-------------------------|--|------------|------------|------------|---------|-------------|
| | Community health center | 74,370 | 107,450 | 103,600 | 21,249 | 0 |
| | EMS (Private) | 38,500 | 47,900 | 63,600 | 3,548 | 0 |
| PPE Distribution | Hospital | 251,580 | 234,400 | 307,200 | 58,446 | 679 |
| | Local BOH | 17,085 | 60,700 | 96,000 | 2,436 | 0 |
| Summary - By | Local Municipalities (e.g. Fire, Police, Public EMS) | 525,913 | 465,896 | 1,654,907 | 164,602 | 0 |
| Entity Type | Nursing home/Senior living | 403,090 | 942,850 | 1,171,600 | 175,524 | 0 |
| | Other (e.g. home and pediatric care) | 7,063,347 | 9,361,663 | 3,435,345 | 204,126 | 0 |
| | Public safety (30-day supply) | 167,325 | 0 | 0 | 0 | 0 |
| | State agency | 2,653,785 | 1,323,836 | 3,695,697 | 122,656 | 0 |
| | Total distributions | 11,194,995 | 12,544,695 | 10,527,949 | 752,587 | 679 |
| | Central Massachusetts | 1,091,759 | 1,374,767 | 1,076,802 | 95,904 | 83 |
| | Metro Boston | 384,701 | 489,450 | 789,742 | 54,111 | 204 |
| PPE Distribution | Metro West | 1,759,850 | 2,100,982 | 1,439,806 | 184,681 | 136 |
| | Northeastern Massachusetts | 1,292,996 | 1,648,613 | 783,952 | 56,770 | 117 |
| Summary - By | Southeastern Massachusetts | 1,369,795 | 1,887,235 | 1,703,276 | 155,474 | 79 |
| Region | State agency | 3,995,552 | 3,402,151 | 4,126,430 | 111,648 | 0 |
| | Western Massachusetts | 1,300,342 | 1,641,497 | 607,941 | 93,999 | 60 |
| | Total distributions | 11,194,995 | 12,544,695 | 10,527,949 | 752,587 | 679 |

Note: Total distributions include those from DPH and MEMA. Those state agencies which are not linked to specific geographies are tagged as state agencies. The "other" category includes all entities that cannot be classified as one of the 8 entity types.



Massachusetts Department of Public Health COVID-19 Dashboard -Wednesday, September 02, 2020 PPE Distribution by Recipient Type and Geography

Cumulative PPE distribution as of 9/1/2020 at 3:00pm

| Region | Entity | N95s/KN95s | Masks | Gloves | Gowns | Ventilators | Region | Entity | N95s/KN95s | Masks | Gloves | Gowns | Ventilators |
|---------------|---|------------|-----------|-----------|---------|-------------|---------------|---|------------|-----------|-----------|---------|-------------|
| Central | Community health center | 10,900 | 30,350 | 16,800 | 3,198 | 0 | Northeastern | Community health center | 2,760 | 3,300 | 9,000 | 546 | 0 |
| Massachusetts | EMS (Private) | 3,800 | 3,300 | 5,000 | 900 | 0 | Massachusetts | EMS (Private) | 2,000 | 6,900 | 10,200 | 120 | 0 |
| | Hospital | 23,120 | 13,600 | 18,200 | 5,106 | 83 | | Hospital | 29,730 | 32,800 | 11,600 | 2,242 | 117 |
| | Local BOH | 2,060 | 9,000 | 18,000 | 490 | 0 | | Local BOH | 2,720 | 6,000 | 9,200 | 80 | 0 |
| | Local Municipalities (e.g. Fire, Police, Public EMS) | 92,570 | 57,884 | 252,650 | 30,254 | 0 | | Local Municipalities (e.g. Fire, Police, Public EMS) | 48,636 | 56,708 | 278,300 | 15,356 | 0 |
| | Nursing home/Senior living | 57,880 | 141,000 | 132,200 | 26,469 | 0 | | Nursing home/Senior living | 49,905 | 127,900 | 155,600 | 15,686 | 0 |
| | Other (e.g. home and pediatric care) | 884,979 | 1,115,333 | 633,552 | 28,687 | 0 | | Other (e.g. home and pediatric care) | 1,124,425 | 1,415,005 | 310,052 | 22,340 | 0 |
| | Public safety (30-day supply) | 14,450 | 0 | 0 | 0 | 0 | | Public safety (30-day supply) | 32,820 | 0 | 0 | 0 | 0 |
| | State agency | 2,000 | 4,300 | 400 | 800 | 0 | | State agency | 0 | 0 | 0 | 400 | 0 |
| | Total | 1,091,759 | 1,374,767 | 1,076,802 | 95,904 | 83 | | Total | 1,292,996 | 1,648,613 | 783,952 | 56,770 | 117 |
| Metro Boston | Community health center | 9,960 | 19,200 | 22,900 | 4,230 | 0 | Southeastern | Community health center | 11,390 | 17,400 | 12,400 | 735 | 0 |
| | EMS (Private) | 5,000 | 0 | 0 | 0 | 0 | Massachusetts | EMS (Private) | 3,860 | 6,600 | 12,000 | 186 | 0 |
| | Hospital | 39,110 | 45,500 | 90,900 | 9,580 | 204 | | Hospital | 59,800 | 44,800 | 71,300 | 12,240 | 79 |
| | Local BOH | 3,720 | 1,000 | 6,000 | 300 | 0 | | Local BOH | 3,860 | 15,600 | 43,600 | 1,106 | 0 |
| F | Local Municipalities (e.g. Fire, Police, Public EMS) | 53,151 | 28,200 | 309,120 | 13,670 | 0 | | Local Municipalities (e.g. Fire, Police, Public EMS) | 107,132 | 118,005 | 418,320 | 41,632 | 0 |
| | Nursing home/Senior living | 25,890 | 82,950 | 52,700 | 10,666 | 0 | | Nursing home/Senior living | 97,325 | 207,850 | 333,400 | 37,556 | 0 |
| | Other (e.g. home and pediatric care) | 240,215 | 311,550 | 283,722 | 14,997 | 0 | - | Other (e.g. home and pediatric care) | 1,044,758 | 1,470,180 | 780,856 | 58,279 | 0 |
| | Public safety (30-day supply) | 6,455 | 0 | 0 | 0 | 0 | | Public safety (30-day supply) | 37,800 | 0 | 0 | 0 | 0 |
| | State agency | 1,200 | 1,050 | 24,400 | 668 | 0 | | State agency | 3,870 | 6,800 | 31,400 | 3,740 | 0 |
| | Total | 384,701 | 489,450 | 789,742 | 54,111 | 204 | | Total | 1,369,795 | 1,887,235 | 1,703,276 | 155,474 | 79 |
| Metro West | Community health center | 31,160 | 18,350 | 21,500 | 10,314 | 0 | Western | Community health center | 8,200 | 18,850 | 21,000 | 2,226 | 0 |
| | EMS (Private) | 14,440 | 16,600 | 4,000 | 1,240 | 0 | Massachusetts | EMS (Private) | 9,400 | 14,500 | 32,400 | 1,102 | 0 |
| | Hospital | 63,420 | 33,400 | 115,200 | 19,274 | 136 | | Hospital | 36,400 | 64,300 | 0 | 10,004 | 60 |
| | Local BOH | 1,920 | 17,500 | 14,200 | 160 | 0 | | Local BOH | 2,805 | 11,600 | 5,000 | 300 | 0 |
| | Local Municipalities (e.g. Fire, Police, Public EMS) | 125,391 | 102,402 | 218,324 | 29,208 | 0 | | Local Municipalities (e.g. Fire, Police, Public EMS) | 99,033 | 102,697 | 178,193 | 34,482 | 0 |
| | Nursing home/Senior living | 116,230 | 216,000 | 365,100 | 56,395 | 0 | | Nursing home/Senior living | 55,860 | 167,150 | 132,600 | 28,752 | 0 |
| | Other (e.g. home and pediatric care) | 1,360,821 | 1,689,530 | 662,382 | 62,800 | 0 |) | Other (e.g. home and pediatric care) | 1,054,849 | 1,257,900 | 234,348 | 16,783 | 0 |
| | Public safety (30-day supply) | 42,785 | 0 | 0 | 0 | 0 | | Public safety (30-day supply) | 33,015 | 0 | 0 | 0 | 0 |
| | State agency | 3,683 | 7,200 | 39,100 | 5,290 | 0 | | State agency | 780 | 4,500 | 4,400 | 350 | 0 |
| | Total | 1,759,850 | 2,100,982 | 1,439,806 | 184,681 | 136 | | Total | 1,300,342 | 1,641,497 | 607,941 | 93,999 | 60 |

Note: Total distributions include those from DPH and MEMA. Those state agencies which are not linked to specific geographies are tagged as state agencies. The "other" category includes all entities that cannot be classified as one of the 8 entity types.



Massachusetts Department of Public Health COVID-19 Dashboard - Wednesday, September 02, 2020 PPE Distribution by Recipient Type and Geography

Cumulative PPE distribution as of 9/1/2020 at 3:00pm

| Region | Entity | N95s/KN95s | Masks | Gloves | Gowns | Ventilators |
|---------------|---|------------|------------|------------|---------|-------------|
| State agency | Community health center | 0 | 0 | 0 | 0 | 0 |
| | EMS (Private) | 0 | 0 | 0 | 0 | 0 |
| | Hospital | 0 | 0 | 0 | 0 | 0 |
| | Local BOH | 0 | 0 | 0 | 0 | 0 |
| | Local Municipalities (e.g. Fire, Police, Public EMS) | 0 | 0 | 0 | 0 | 0 |
| | Nursing home/Senior living | 0 | 0 | 0 | 0 | 0 |
| | Other (e.g. home and pediatric care) | 1,353,300 | 2,102,165 | 530,433 | 240 | 0 |
| | Public safety (30-day supply) | 0 | 0 | 0 | 0 | 0 |
| | State agency | 2,642,252 | 1,299,986 | 3,595,997 | 111,408 | 0 |
| | Total | 3,995,552 | 3,402,151 | 4,126,430 | 111,648 | 0 |
| Massachusetts | Community health center | 74,370 | 107,450 | 103,600 | 21,249 | 0 |
| | EMS (Private) | 38,500 | 47,900 | 63,600 | 3,548 | 0 |
| | Hospital | 251,580 | 234,400 | 307,200 | 58,446 | 679 |
| | Local BOH | 17,085 | 60,700 | 96,000 | 2,436 | 0 |
| | Local Municipalities (e.g. Fire, Police, Public EMS) | 525,913 | 465,896 | 1,654,907 | 164,602 | 0 |
| | Nursing home/Senior living | 403,090 | 942,850 | 1,171,600 | 175,524 | 0 |
| | Other (e.g. home and pediatric care) | 7,063,347 | 9,361,663 | 3,435,345 | 204,126 | 0 |
| | Public safety (30-day supply) | 167,325 | 0 | 0 | 0 | 0 |
| | State agency | 2,653,785 | 1,323,836 | 3,695,697 | 122,656 | 0 |
| | Total | 11,194,995 | 12,544,695 | 10,527,949 | 752,587 | 679 |

Note: Total distributions include those from DPH and MEMA. Those state agencies which are not linked to specific geographies are tagged as state agencies. The "other" category includes all entities that cannot be classified as one of the 8 entity types.