

# Mpox Cases and People Vaccinated by Age, Sex and Race/Ethnicity

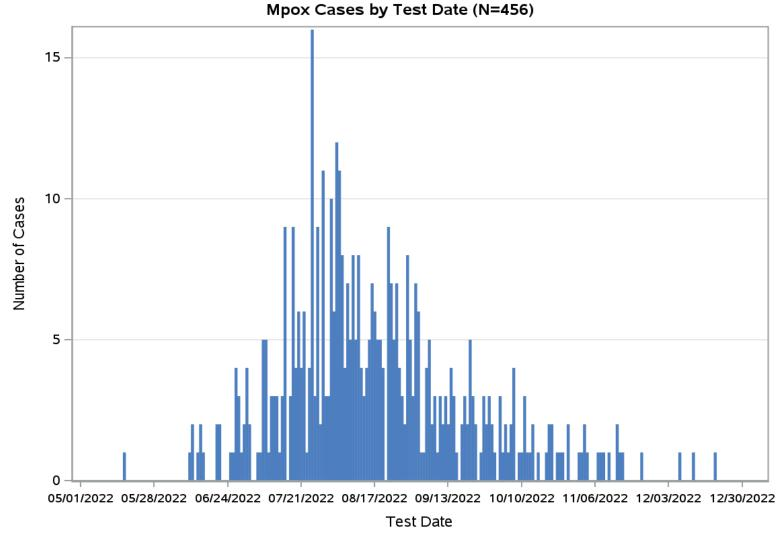
The Mpox Cases and People Vaccinated by Age, Sex and Race/Ethnicity Report is updated weekly and posted on Thursday

All data included in this report are preliminary and subject to change. Data on demographics of cases is obtained through electronic reports by healthcare providers and laboratories and from cases during case interviews and entered into the Massachusetts Electronic Disease Surveillance System (MAVEN). Data on demographics of people vaccinated is obtained through provider reports into the Massachusetts Immunization Information System (MIIS).

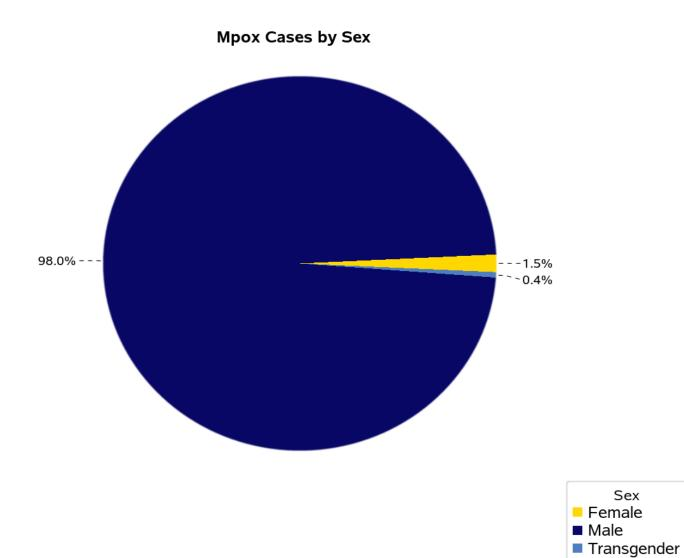


#### **Mpox Cases – Epidemic Curve**

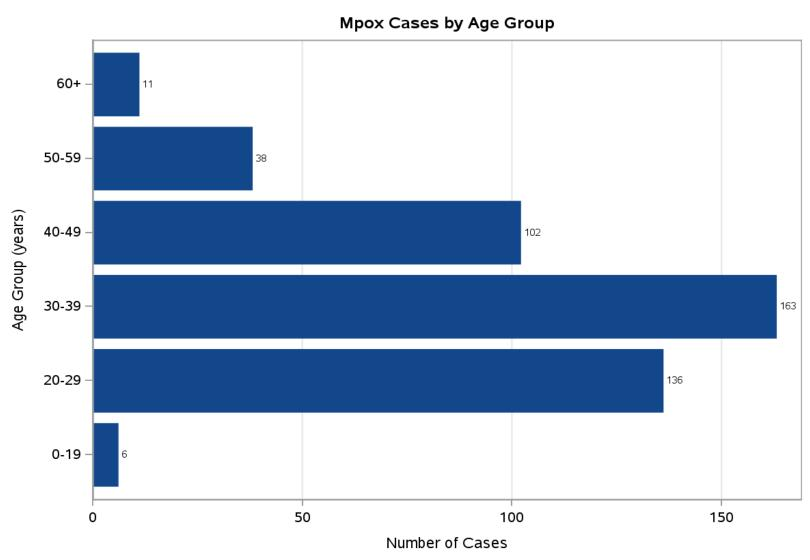
- 456 confirmed and probable cases of mpox have been reported in MA as of 1/5/2023
- There has been **0** new cases since the last report on 12/29/2022



# **Mpox Cases by Sex**

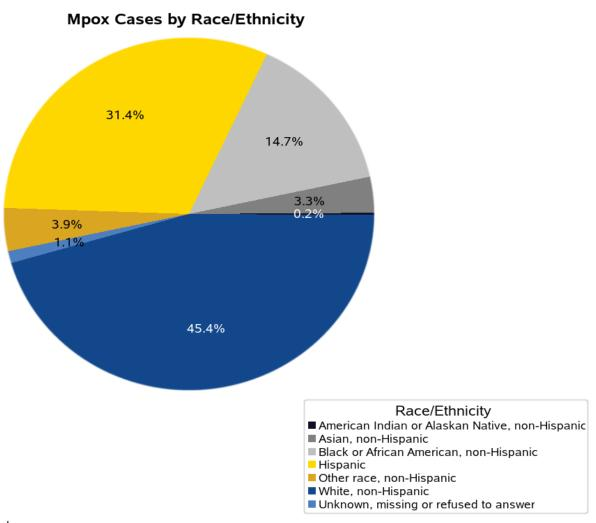


## **Mpox Cases by Age Group**



Data as of 01/05/2023 and subject to change.

### **Mpox Cases by Race/Ethnicity**



#### **Mpox Vaccines**

- Since June 1, 2022, **33,999** JYNNEOS vaccine doses have been administered to **20,199** people.
- 6,407 people have received only one dose of vaccine and 13,792 have received two doses.

		Percentage of Total Vaccinated	
SEX			
Male	18,550	92%	
Female	1,571	8%	
Other	40	0%	
Unknown	38	0%	
AGE GROUP			
0-19	208	1%	
20-29	5,167	26%	
30-39	6,053	30%	
40-49	3,172	16%	
50-59	3,149	16%	
60+	2,450	12%	
RACE/ETHNICITY			
American Indian or Alaskan Native, non-Hispanic	21	0%	
Asian, non-Hispanic	1,270	6%	
Black or African American, non-Hispanic	1,028	5%	
Hispanic	2,650	13%	
Native Hawaiian or Pacific Islander, non-Hispanic	14	0%	
Other race, non-Hispanic*	1,345	7%	
White, non-Hispanic	12,602	62%	
Unknown, missing or refused to answer	1,269	6%	

#### **TPOXX**

- Since June 1, 2022, providers have reported treating **210\*** people with TPOXX to the Department of Public Health.
- TPOXX is a prescription antiviral medication that may help treat monkeypox virus infection.
- Not everyone with mpox should be treated but it may help reduce severe disease.

	Number of People Treated with TPOXX	Percentage of Total Treated		
SEX				
Male	202			
Female	7	3%		
Other	1	<1%		
Unknown				
AGE GROUP				
0-19	4	2%		
20-29	49	24%		
30-39	83	40%		
40-49	48	23%		
50-59	19	9%		
60+	7	3%		
RACE/ETHNICITY				
American Indian or Alaskan Native, non-Hispanic	0	0%		
Asian, non-Hispanic	4	2%		
Black or African American, non-Hispanic	26	13%		
Hispanic	68	32%		
Native Hawaiian or Pacific Islander, non-Hispanic	0	0%		
Other race, non-Hispanic*	5	2%		
White, non-Hispanic	100	48%		
Unknown, missing or refused to answer	7	3%		

<sup>\*</sup>Includes out of state residents not included in Massachusetts case counts and presumptive treatment of patients prior to testing in accordance with CDC guidelines.