Weymouth

20%

15% 10%

5%

15

16

17

18

807 Broad Street Weymouth, MA 02189 Phone: 781-331-8721 Fax: 781-331-3005

Board Members

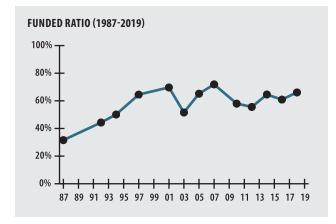
Patrice Cook, Greg Hargadon, Joseph Davis*, Richard Hayes, Barbara Costa *indicates Chairperson

Board Administrator

Edward Masterson

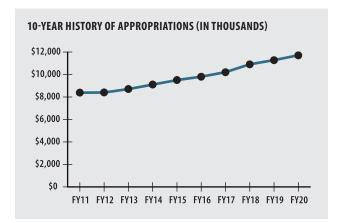
Board Meeting

Generally the 3rd Monday of each month at 9:00 am



INVESTMENT RETURN (2015-2019, 5 YEAR AND 35 YEAR AVERAGES)

15-19 85-19

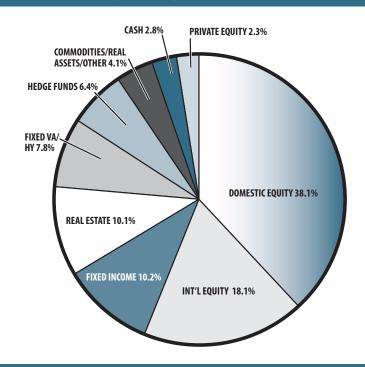


INVESTMENT RETURN HISTORY 35 years 2019 34 years 2018 33 years 2017 9.73% 9.49% 9.95% 10 years 2019 10 years 2017 10 years 2018 8.78% 9.13% 6.11% 5 years 2019 5 years 2018 5 years 2017 7.36% 5.12% 9.73%

ACTUARIAL

► Funded Ratio		66.1%
Date of Last Valuation		1/1/18
► Actuary		Stone
Assumed Rate of Return		7.50%
▶ Funding Schedule		2.88% Increasing
► Year Fully Funded		2035
▶ Unfunded Liability		\$102.2 M
► Total Pension Appropriation (Fiscal 2020)		\$11.7 M
	ACTIVE	RETIRED
Number of Members	854	635
► Total Payroll/Benefit	\$41.5 M	\$18.4 M
Average Salary/Benefit	\$48,600	\$28,900
► Average Age	49	73
Average Service	11.2 years	NA

ASSET ALLOCATION (12/31/19)



EARNED INCOME OF DISABILITY RETIREES (2018)

nber of Disability Retirees	78
nber Who Reported Earnings	24
nber of Excess Earners	0
l Amount of Refund Due	\$0.00
nber of Excess Earners	0

▶ 2019 Return	17.99%
▶ 2019 Market Value	\$214.2 M
▶ 2015-2019 (Annualized)	7.36%
▶ 1985-2019 (Annualized)	9.73%