Massachusetts Fires in 2017

27,895 Fires - Down 13% From 2016

56 Civilian Deaths
2 Fire Service Deaths
269 Civilian Injuries
434 Fire Service Injuries
\$390.4 Million in Property Damage
671 Reported Arsons





Structure Fires

17,098 Fires - Down less than 1%
49 Civilian Deaths
2 Fire Service Deaths
210 Civilian Injuries
382 Fire Service Injuries
\$364.7 Million in Property Damage
187 Arsons Reported



Motor Vehicle Fires

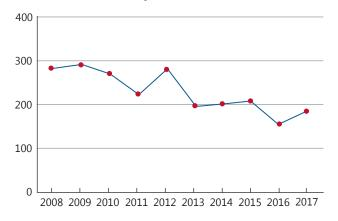
2,367 Fires - Down 1%
7 Civilian Deaths
19 Civilian Injuries
19 Fire Service Injuries
\$21.2 Million in Property Damage
68 Arsons Reported



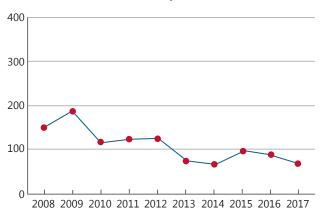
Other Fires

8,430 Fires - Down 34%
0 Civilian Deaths
40 Civilian Injuries
33 Fire Service Injuries
\$4.6 Million in Property Damage
416 Arsons Reported

Structure Arson by Year



Motor Vehicle Arson by Year



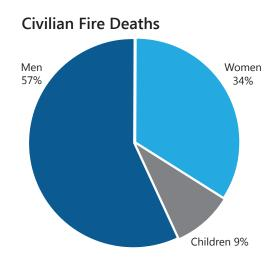
Structure arson increased by 19% and motor vehicle arson decreased 25% from 2016 to 2017. Since 1985, motor vehicle arson has fallen 98.7%. For statistical purposes, a fire is considered arson when the cause is listed as intentional & age is not a factor or the person involved was over 18. This definition excludes undetermined and juvenile-set fires.

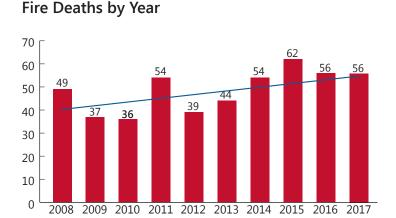


Department of Fire Services

Division of Fire Safety • www.mass.gov/dfs • (978) 567-3380

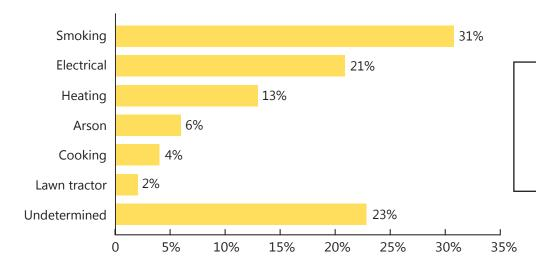
Massachusetts Fire Deaths in 2017





- 43 fatal fires killed 56 civilians 32 men, 19 women and five people under age 18.
- 2 firefighters died in fire-related incidents.
- Forty-one percent (41%) of fatal fire victims were older adults (over 65).
- Fire deaths remained the same with 56 deaths reported in both 2016 and 2017.
- Eighty-six percent (86%) of the civilian fire victims died in their homes.
- In 2017, smoking fires were the leading cause of residential fire deaths; smoking fires caused 15, or 31% of home fire deaths.

Causes of Residential Structure Fire Deaths



Test your smoke alarm and plan your escape! Fire doesn't wait!



Division of Fire Safety • www.mass.gov/dfs • 978-567-3380